UNIVERSITY OF NEW SOUTH WALES CRICKET CLUB

ANNUAL REPORT

2002/03

CONTENTS

Past Office Bearers	4
Office Bearers 02/03	6
Award Winners	7
Club Honours	11
Premiership Winning Teams	12
President's Report	14
2002/03 Captains' Statistics	15
Coaching Report	16
First Grade Report	17
Second Grade Report	30
Third Grade Report	39
Fourth Grade Report	47
Fifth Grade Report	56
Sixth Grade Report	64
Poidevin-Gray Shield Report	72
A.W. Green Shield Report	80
Combined Club Statistics	85
Ladies Team Report	95
Career Statistics	96
Club Records	110
Partnership Records	115
Treasurer's Report 2003	115





PAST OFFICE BEARERS

PATRON

Prof RH Myers 1973-81 Prof M Birt 1981-85

Hon G Samuels AC, QC 1985-94 (Life Patron 1994)

Sir Anthony Mason AC 1994-

PRESIDENT


Major Wilthew	1951-53	Mr Y Marshall	1976-77
Prof AE Alexander	1953-57	Mr A Epstein	1977-79
Prof EB Smyth	1957-61	Dr J Ingleson	1979-86
Prof HJ Oliver	1961-63	Mr D Meagher	1986-90
Prof SE Livingstone	1963-64	Mr G Clark	1990-91
Dr EC Watton	1964-66	Mr C Chapman	1991-01
Mr CH Barrington	1966-76	Mr P Jourdain	2001-

HONORARY SECRETARY

Mr V Turner	1951-53	Mr JR Wegner	1969-72
Mr J Brooks	1953-54	Dr JP Barford	1972-75
Mr C Davis	1954	Mr RP Zabell	1975-76
Dr EC Watton	1954-55	Mr GF Mullins	1976-77
Dr B Frawley	1955-56	Ms J Ratcliffe	1977-79
Mr JR Beard	1956-58	Mr AN McMaster	1979-83
Mr R Warroner	1958-59	Mr S Campbell	1983-84
Mr MJ Reidy	1959-60	Mr L Darmody	1984-87
Mr CH Barrington	1960-62	Mr P Godber	1987-93
Mr D Lacey	1962-63	Mr JO Carmichael	1993-96
Mr GM Garland	1963-65	Mr AC Jones	1996-97
Mr MJ Gosling	1965-66	Mr C Vonwiller	1997-98
Dr PJ Schofield	1966-67	Mr M Sanders	1998-
Mr JE Pratley	1967-69		

HONORARY TREASURER

Mr R Emerson	1954-56	Mr PC Emery	1970-71
Mr G Wilton	1956-57	Mr HW Hopkins	1971-74
Mr W Dwyer	1957-60	Mr RW Merrell	1974-79
Mr J MckMiddleton	1960-61	Mr PE James	1979-80
Mr JT Hall	1961-64	Mr MT Sample	1980-86
Mr J Chegwyn	1964-66	Mr P Jourdain	1986-97
Mr A Conomos	1966-67	Mr D Quinlin	1997-01
Mr GJ Cole	1967-69	Mr T Buckett	2001-02
Mr D Wills	1969-70	Mr T Hoare	2002-



Our two new life members – Dave Lemon (above) and Tom Boyce (below). Long Overdue recognition for lengthy and valuable contributions as Scorer/Managers.



OFFICE BEARERS 2002/03

PRESIDENT Peter Jourdain

HONORARY SECRETARY Matt Sanders

CHAIRMAN OF SELECTORS Jim Dixon

HONORARY TREASURER Todd Hoare

HONORARY AUDITOR J.T. Hall

MANAGEMENT COMMITTEE

P Jourdain (Chairman) C Vonwiller M Plunkett-Cole

J DixonJ HargraveP SerovG LawsonG ClarkM SandersG ConnollyJ Plunkett-ColeD Jebb

D Sue J Bedi

LIFE MEMBERS

J BeardHC BundyMJ ReidyPr SE LivingstoneJ Mck MiddletonDr EC WattonCH BarringtonGN GarlandA TaylorRW MerrellA EpsteinJ MartelL BoggersM PayID MacFaylane

J RogersM RayJD MacFarlanePE JamesPr J BarfordG LawsonG LivingstoneJG RobsonG RobinsonD MeagherJ DixonM SlaterC ChapmanG ClarkM Sanders

D Lemon T Boyce

UNSW SPORTS ASSOCIATION LIFE MEMBERSHIP

J Martel G Lawson

SELECTION COMMITTEE

J Dixon (Chairman)L SuttonM Hayward/M LeahyA JohnsonD JebbR Stark/P Mitchell

P Serov

BLUES COMMITTEE

G Lawson G Livingstone J Martel

SCA DELEGATES

G Lawson (NSWCA) M Sanders

SPORTS ASSOCIATION DELEGATES

P Maguire C Thomas

AWARD WINNERS

AUSTRALIAN REPRESENTATIVES

1979-90 G Lawson1993- M Slater

THE AUSTRALIAN SPORTS MEDAL

1999-00 G Lawson

THE UNSW SPORTING HALL OF FAME

G Lawson

SHEFFIELD SHIELD REPRESENTATIVES

1977-78 G Watson	1982-83	M Ray	1995-96 J Young
1977-92 G.Lawson	1991-	M Slater	

BLUES WINNERS

Mr LJ Lawrence	Mr J Rogers	Mr G Watson
Mr J Piggott	Mr J Mck Middleton	Mr JG Robson
Mr D March	Mr DC Clark	Mr JS Dixon
Mr RSJ Levi	Mr RWD Robertson	Mr J Baker
Mr HC Bundy	Mr GC Robinson	Mr G Livingstone
Mr PA Ward	Mr JB Martel	Mr M Back
Mr MJ Reidy	Mr M Ray	Mr A White
Mr K Daly	Mr S Van der Sluys	Mr M Phelps
Mr J Chegwyn	Mr P Grattan-Smith	Mr D Carson
Mr JM Healy	Mr C Chapman	Mr T Richardson
Mr R Warrener	Mr G Lawson	

SPORTS RECOGNITION AWARD

Mr CH Barrington	Mr JE Ingleson	Mr J Rogers
Mr A Epstein	Mr RW Merrell	Mr J Dixon
Mr GM Garland	Mr JD MacFarlane	Mr M Sanders

BEN LEXCEN SCHOLARSHIPS

Mr W Faulkner	Mr D Carson	Mr D Christian
Mr A Fleming	Mr T Hoare	Mr J Day
Mr M Phelps	Mr T Richardson	

TED DAVIS TROPHY - PLAYER OF THE YEAR

1967-68 GJ Cole	1979-80 I Kellaway	1991-92 M Slater
1968-69 AJ Taylor	1980-81 M Ray	1992-93 D Gallop
1969-70 GM Garland	1981-82 JG Robson	1993-94 J Young
1970-71 GM Garland	1982-83 N Perger	1994-95 M Phelps
1971-72 PJ Schofield	1983-84 G Robinson	1995-96 JG Robson
1972-73 GM Garland	1984-85 G Clark	1996-97 A Lindsay

1973-74 M Ray	1985-86 G Livingstone	1997-98 J Stam
1974-75 M Ray	1986-87 M Gregg	1998-99 I Salisbury
1975-76 M Ray	1987-88 A Clements	1999-00 A Lamb
1976-77 S Campbell	1988-89 J Baker	2000-01 D Carson
1977-78 W Hetherington	1989-90 JG Robson	2001-02 R Stark
1978-79 M Ray	1990-91 J Baker	2002-03 R Stark

CAPTAIN JOHN MORRIS FIELDING TROPHY

1958-59 J Middleton	1973-74 D Pratt	1988-89 D Cummins
1959-60 R Werley	1974-75 I Smith	1989-90 A Pratt
1960-61 D Lacey	1975-76 C Chapman	1990-91 A Pratt
1961-62 H Boulton	1976-77 D Meagher	1991-92 S Norbury
1962-63 R Smith	1977-78 D Meagher	1992-93 G Hill
1963-64 G Sylvester	1978-79 J Barford	1993-94 A Pratt
1964-65 J Middleton	1979-80 C Hanger	1994-95 M Kovacs
1965-66 D Webster	1980-81 J Sackett	1995-96 B Schirmer
1966-67 GJ Cole	1981-82 J Sackett	1996-97 A Lamb
1967-68 RSJ Levi	1982-83 B Everett	1997-98 S Mohideen
1968-69 D Wills	1983-84 B Everett	1998-99 A Neilan
1969-70 RWD Robertson	1984-85 M Back	1999-00 A Lamb
1970-71 RWD Robertson	1985-86 J Dixon	2000-01 A Pratt
1971-72 J Martel	1986-87 M Back	2001-02 A Neilan
1972-73 J Martel	1987-88 M Kovacs	2002-03 C Britton

BARR-TURN TROPHY

1968-69 R Lucas	1980-81 D Meagher	1992-93 D Trafford
1969-70 G Garland	1981-82 J Robson	1993-94 M Phelps
1970-71 R Robertson	1982-83 R Stark	1994-95 M Gregg
1971-72 P Larkin	1983-84 G Holt	1995-96 T Buckett
1972-73 P Dobell-Brown	1984-85 P Scolari	1996-97 D Jebb
1973-74 R Merrell	1985-86 M Ryan	1997-98 D Stephen
1974-75 John Pym	1986-87 E Robb	1998-99 T Hoare
1975-76 Richard Pym	1987-88 J Dixon	1999-00 MPlunkett-Cole
1976-77 P Grattan-Smith	1988-89 J Gallagher	2000-01 M Mag
1977-78 J O'Brien	1989-90 M Kovacs	2001-02 P Carson
1978-79 G Robinson	1990-91 P Sinclair	2002-03 M Leahy
1979-80 D Pratt	1991-92 M Hayward	

CLUBMAN OF THE YEAR

1991-92 P Trimble	1996-97 AC Jones	2000-01 D Jebb
1992-93 D Downing	1997-98 GLawson/JDixon	2001-02 P Richardson
1994-95 M Kovacs	1998-99 M Sanders	2002-03 D Sue
1995-96 I Carmichael	1999-00 I Plunkett-Cole	

JOHN ROGERS TROPHY FOR POIDEVIN-GRAY PLAYER OF THE YEAR

1983-84 M Hoy	1990-91 P Sinclair	1997-98 A Lamb
1984-85 L Gray	1991-92 M Hayward	1998-99 R Hamman
1985-86 S O'Brien	1992-93 D Gainsford	1999-00 T Hoare
1986-87 M Back	1993-94 M Payne	2000-01 M Elliott

1987-88 A White	1994-95 S Mohideen	2001-02 A Langdon
1988-89 A Flemming	1995-96 B Nott	2002-03 D Christian
1989-90 A Flemming	1996-97 P Hemphill	

ROOKIE AWARD

1989-90 B Calver	1993-97 Not Awarded	2000-01 S Bray
1990-91 D Trafford	1997-98 T Hoare	2001-02 G McDonald
1991-92 M Hayward	1998-99 T Cox	2002-03 MO'Connor
1992-93 M Phelps	1999-00 D Bandhari	

LADIES PLAYER OF THE YEAR

1989-90 J Van Ardenne	1995-96 A Sanders	2000-01 G Connolly
1990-91 J Van Ardenne	1996-97	2001-02 J Miller
1991-92 J Van Ardenne	1997-98 G Connolly	2002-03 G Connolly
1992-93 P van Oploo	1998-99	
1994-95 S Zeppos	1999-00	

DOUBLE WICKET COMPETITION

1971-72	D Wills/J Howe	1983-84 No contest
1972-75	No contest	1984-85 M Back/E Robb
1975-76	P Grattan-Smith/G Lawson	1985-86 Rained out
1976-77	No contest	1986-87 J Abbott/J Wilcher
1977-78	N Jansson/M Herring	1987-88 G Lawson/A Shaw
1978-79	S Campbell/I Kellaway	1988-93 No contest
1979-81	No contest	1993-94 M Hayward/R Wickramasena
1981-82	J Robson/J Gallagher	1994-03 No contest
1982-83	I Robson/P Jourdain	



Henry being inducted into the UNSWSA Sporting Hall of Fame in May 2003.



Group photo of attendees at Jebby's sensational SCG Test Breakfast.



Matty Sanders being awarded the UNSWSA Sports Recognition Award for many years of invaluable service as secretary and player.

CLUB HONOURS

MUNICIPAL AND SHIRES COMPETITION (ENTERED 1951)

B Division Premiers	1963-64
A Division Premiers	1964-65
Club Champions	1964-65
A Division Premiers	1965-66
Club Champions	1965-66
B Division Premiers	1966-67
Club Champions	1966-67
A Division Premiers	1967-68
B Division Premiers	1967-68
Club Champions	1967-68
Club Champions	1968-69
A Division Premiers	1970-71
Club Champions	1970-71
A Division Premiers	1971-72
Club Champions	1971-72
D Division One-Day Premiers	1986-87

GRADE COMPETITION (ENTERED 1973-74)

2nd Grade Encouragement Award	1974-75
3rd Grade Encouragement Award	1975-76
1st Grade Premiers	1976-77
Poidevin-Gray Premiers	1976-77
2nd Grade Premiers	1977-78
Club Champions	1978-79
1st Grade Premiers	1980-81
Fifth Grade Premiers	1995-96

INTER-VARSITY

Champions	1974-75
Champions	1986-87
Champions	1988-89
Champions	1995-96

WOMEN'S CRICKET

Third Grade Premiers 2001-02

PREMIERSHIP WINNING TEAMS

B DIVISION 1963-64

HC Bundy (C), TD Creer (VC), RG Ballantyne, R Bayfield, DC Clark, J Hollington, I Lowe, F Martin, I Potter, G Sylvester, RW Smith, C Relton (12th).

A DIVISION 1964-65

J Chegwyn (C), J Mck Middleton (VC), BG Andrews, DC Clark, RG Ballantyne, K Daly, G Garland, J Piggott, G Sylvester, JJ Reidy, PA Wark.

A DIVISION 1965-66

J Chegwyn (C), J Mck Middleton (VC), CH Barrington, R Bayfield, A Bishop, GJ Cole, D Lacey, D Popcock, AJ Taylor, AR Turner, DE Willis.

A DIVISION 1967-68

HC Bundy (C), JE Pratley (VC), BG Andrews, RG Ballantyne, JN Healey, H Herbert, RSJ Levi, I Lowe, PJ McEarchran, J Mck Middleton, DE Wills, PC Emery (12th).

B Division 1967-68

RW Lucas (C), PJ Schofield (VC), CH Barrington, D Brady, R Bayfield, GJ Cole, J Piggott, C Relton, AJ Taylor, AR Turner, PA Ward.

A DIVISION 1970-71

JE Pratley (C), GM Garland (VC), GJ Cole, BR Cos, AE Dietsch, PA Heaney, JB Martel, Z Pirjevec, RWD Robertson, GG Robinson, DG Smith.

A Division 1971-72

GM Garland (C), AE Dietsch (VC), GJ Cole, BR Cos, PA Heaney, JB Martel, GAN Preston, CAP Samerasekera, AJ Taylor, P Whalen, DE Wills, HW Hopkins, RWD Robertson, GG Robinson.

INTER-VARSITY CHAMPIONS 1974-75

J Martel (C), C Chapman, J Robson, P James, J Barford, S Tait, R March, S Wiblin, C Brown, R Zabell, G Kirkwood, D Barbour, M Ray, P Grattan-Smith.

2ND GRADE ENCOURAGEMENT AWARD 1974-75

R Robertson, G Garland, A Taylor, P Burnett, D Smith, D Barbour, P Watkins, C Brown, G Kirkwood, A Jacobs, P Grattan-Smith, A Wijeratne, P Noble.

3RD GRADE ENCOURAGEMENT AWARD 1975-76

J Ingleson, C Kiefel, I Smith, B Cox, G Cole, G Garland, S Howard, M Bryce, R Zabell, J Cutler, T Haymet.

1ST GRADE 1976-77

J Rogers (C), J Martel, R Pym, G Watson, G Livingstone, C Chapman, J Robson, G Lawson, J O'Brien, P Deegan, M Ray, S Campbell, P Grattan-Smith, M Watt.

POIDEVIN-GRAY 1976-77

J Robson (C), M Bryce, J Carmichael, S Howard, N Jansson, P Jourdain, G Kirkwood, G Lawson, G Livingstone, D Meagher, N Perger, M Watt.

2ND GRADE 1977-78

T Buddin (C), P Deegan, R Campbell, N Jansson, P Tout, B Handley, G Kirkwood, R Pym, R March, G Robinson, I Smith, J Martel, N Perger, D Pratt, P Emery, J Sands, P Jourdain.

1ST GRADE 1980-81

M Ray (C), T Buddin, C Chapman, G Lawson, B Handley, C Hanger, J Dixon, P Tout, N Perger, S Campbell, N Jansson, G Livingstone, J Robson, A Wijeratne, D Meagher.

D DIVISION M&S ONE-DAY PREMIERS 1986-87

D Bell (C), D Hughes, J Hughes, P Bush, S Bell, M Howe, D Joseph, G Morgan, D Graham, J Warrington, D Fitzsimmons.

INTERVARSITY CHAMPIONS 1986-87

J Baker (C), J Abbott, B Cooper, A Szabo, J Martin, S O'Brien, D Roper, W McKay, L Gray, P Warrington, M Palin, N Horne, M Back, J Orchard.

INTERVARSITY CHAMPIONS 1988-89

A Shaw (C), P Sinclair, D Coots, A Flemming, M Kovacs, N Wood, A White, A McCallum, T Grosser, S Raju, D Cummins.

INTERVARSITY CHAMPIONS 1995-96

M Phelps (C), P Carson, D Carson, D Culhane, S Mohideen, M Leahy, P Levett, P Searle, S Gerber, M Hayward, A Cavill, G Shanthan

FIFTH GRADE PREMIERS 1995-96

R Stark (C), P Searle, C Neal, C Jameson, S Gerber, T Buckett, G Shepherd, P Carson, G Harris, P Levett, M Robson, G Clark, M Hughes.

WOMEN'S THIRD GRADE PREMIERS 2001-02

Jess Miller, Anita Martel, Jo Skinner, Cathy Firkin, Michelle Hone, Cassandra Lees, Karen Soo, Jill Kinna, Gemma Connolly, Lena Caruso, Nikki Martel, Sophie Anderson, Jackie Kimber

PRESIDENT'S REPORT

The 2002/03 season was generally disappointing given our high expectations. Clearly the two grades to excel were seconds and fifths, both making the finals. Well done to Mark Leahy and Matt Hayward who shared the captaincy duties in second grade and thanks to Mark for his contribution to the club off the field. Rob Stark continued his success as captain of fifth grade. He does a great job nurturing the young guys in his team and I have had a number of parents praise him for this. I would also like to congratulate him for passing the huge milestone of 500 grade wickets and for achieving our cricketer of the year award.

I would also like to take this opportunity to congratulate Jim Dixon on attaining 500 grade wickets and Darren Stephen for his 47 first grade wickets this season.

We had two new life members announced at the Annual Dinner this year, being Tom Boyce and Dave Lemon. These awards, given for contributions covering more than twenty years each, are well deserved.

A great deal of time and effort goes into running a club such as ours and the people who carry out this work need to be thanked and know that they are not taken for granted. The responsibility for administration of the club continues to fall on too few. Henry, Disco, Jebby and Matty Sanders continue to do a mountain of work and we are very fortunate to have people of their experience and ability willing to put so much into the club.

Pete Richo shows the dedication and commitment we would like to see from all our players. He travels from Wollongong for every training and game and nothing is too much trouble for him. We thank him very much. Jeff Hargrave, who provides more time and effort than is required in his role at the Uni, Helen Bryson for all her work as the Club Administrator, Darren Sue for his work on the statistics and as manager of the PG's, Richard Dandy, for helping with junior coaching and managing the Green Shield team, Mick Mag, for the Sledge and the rest of the committee for their contributions, much of which happens behind the scenes. Jim Plunkett-Cole has done a magnificent job at cafe DP and Sam Crack for many years and I acknowledge that outstanding contribution. Although he is available to help next season, we have a real challenge to find replacement resources to ensure this important component of the club is maintained at a high standard.

On the playing/coaching side I would first like to praise the efforts of Luke Sutton. He took on a much larger role than was originally contemplated when other planned coaching resources did not eventuate. There have been some fruitful meetings held since the end of the season for the purpose of addressing playing/coaching improvements for the future. Your committee is working in the off season to address this issue.

Our junior club expanded from two to four teams last season, with further expansion planned for this year. We believe that this development program is the best way to ensure the future success for the club. Although we won't see the benefits at senior level for a few years, the combination of recruitment of playing and coaching talent and development will deliver the success we are striving for. I hope that many of our grade players can make themselves available for one afternoon a season to help with coaching the juniors and support the development of the club.

In conclusion, it is clear that the majority of the club is disappointed with our performance this season. The meetings held to address this will only be of benefit if we are all prepared to accept some responsibility for improving our own performance. This is a great club to be involved with and we are the only ones who can make it better.

PETER JOURDAIN

CAPTAIN'S RECORDS 2001/2002

	Captain	Mts	Res	ult C	ode								Pts	Pts	Pts	%	Pos
			01-	03-	07-	08-	09a	09b	10-	11-	13-	00-	For	Ag	Av.		
1st	Slater,Micheal.J.	4	1	0	1	0	0	0	2	0	0	0	16	12	28	57.14	
	Sutton, Luke.D.	9	1	0	1	0	0	0	4	0	3	0	16	54	70	22.86	
	Total	13	2	0	2	0	0	0	6	0	3	0	32	66	98	32.65	12th
2nd	Elliott,Michael.R	1	0	0	1	0	0	0	0	0	0	0	6	0	6	100.00	
	Hayward, Matthew. W.	8	0	0	6	0	0	0	2	0	0	0	36	12	48	75.00	
	Leahy, Mark. C.	8	0	0	4	1	0	0	2	0	1	0	27	25	52	51.92	
	Total	17	0	0	11	1	0	0	4	0	1	0	69	37	106	65.09	3rd
3rd	Carson, Peter. W.	1	0	0	0	0	0	0	1	0	0	0	0	6	6	0.00	
	Dixon, James. S.	1	0	0	0	0	0	0	1	0	0	0	0	6	6	0.00	
	Johnson, Andrew. W.	12	0	0	4	0	0	1	6	0	1	0	24	46	76	31.58	
	Vonwiller, Cristoph. C.	1	0	0	0	0	0	0	1	0	0	0	0	6	6	0.00	
	Total	15	0	0	4	0	0	1	9	0	1	0	24	64	94	25.53	19th
4th	Jebb,David.C.	15	1	0	7	0	2	0	5	0	0	0	52	30	94	55.32	
	Total	15	1	0	7	0	2	0	5	0	0	0	52	30	94	55.32	8th
5th	Mitchell,Peter.B.	5	0	0	4	0	0	1	0	0	0	0	24	0	30	80.00	
	Stark,Robert.W.	12	0	0	6	0	0	0	6	0	0	0	36	36	72	50.00	
	Total	17	0	0	10	0	0	1	6	0	0	0	60	36	102	58.82	3rd
MC	Bye	2	0	0	0	0	0	0	0	0	0	2	12	0	12	100.00	
	Gregg,Michael.J.	1	0	0	0	0	0	0	1	0	0	0	0	6	6	0.00	
	Serov,Paul	11	0	0	4	0	0	0	4	0	3	0	24	54	78	30.77	
	Total	14	0	0	4	0	0	0	5	0	3	2	36	60	96	37.50	6th
1LO	Slater,Michael.J.	3	0	0	1	0	0	0	2	0	0	0	6	12	18	33.33	
	Sutton, Luke.D.	3	0	0	2	0	0	0	1	0	0	0	12	6	18	66.67	
	Total	6	0	0	3	0	0	0	3	0	0	0	18	18	36	50.00	9th
GS	Bell, Andrew	7	0	0	1	0	0	0	6	0	0	0	6	36	42	14.29	
	Total	7	0	0	1	0	0	0	6	0	0	0	6	36	42	14.29	18th
PG	Christian, Daniel. T.	6	0	0	1	0	0	1	4	0	0	0	6	24	36	16.67	
	O'Connor, Mitchell. W.	1	0	0	0	0	0	0	1	0	0	0	0	6	6	0.00	
	Total	7	0	0	1	0	0	1	5	0	0	0	6	30	42	14.29	18th
Club	Total	111	3	0	43	1	2	3	49	0	8	2	303	377	710	42.68	

Explanation of Headings

Mts Matches as Captain

01- Outright win after leading on first

03- Outright win after trailing on first innings

07- Win on first innings

08- Tie on first innings

09a- Draw

09b- No Result

10- Loss on first innings

11- Outright loss after leading on first innings

13- Outright loss after trailing on first innings

00- Bye

Pts for Points obtained

Pts Ag. Points obtained by opposition

Pts Av. Points available

% Percentage of points obtained against points

Pos Final position/placing in

COACHING REPORT

As you all know this was my first year as Club Coach and I found it a very challenging year. It was a new experience and as a result I definitely learnt as I went along. I am very grateful for the support I received, particularly from Pete Richardson, but also from Henry, Disco, Jebby and other senior players. I'd also like to thank the lads who regularly attended training and for the efforts they put in. I would like to mention Suey and Rich Dandy for their efforts with the PG's and Green Shield respectively. They both had hard jobs and put in a lot of time and effort.

Prior to Christmas I think training had stagnated a little. It was following the pattern it had for the last couple of years and was in need of more quality, direction and variety. I am very grateful to Bish for pointing this out to me. At that time I learnt that we can always improve training and that its vital we get the most we can from those two or three hours.

After Christmas we made changes to training, including centre wicket practices every Thursday. We tried to make nets a little more structured and introduced a white board at training to let people know what we were working on and what was planned for the sessions. More fitness was also introduced into training. In general I think these changes went down well and helped improve the quality of training.

Next year I would like to see more improvements made to training. I would like to see more group discussions so that we can plan better towards our cricket, and I mean this in every grade. We definitely need to dedicate more time towards fielding and if at times this is at the sacrifice of bowling and batting then so be it. I also recognise that more help and attention is needed for the lower grades and I'm hoping this will also be addressed next year.

HOWEVER!!!!! Everybody needs to recognise that if we are to improve as players and as a club then it is heavily reliant on YOU!!!! Steve Waugh didn't become the legend he is because a coach held his hand throughout his entire career. He has succeeded due to his enormous commitment and work ethic towards his cricket. So if you want to improve your cricket then you have to put in the hard work required and not expect anyone else to do it for you.

I realise some lads have difficulty with work commitments and I understand that. However make it work!!! Come to practice when you can and get from practice what you can. A quality half an hour practice could make the difference for your performance at the weekend. In fact it is vital that people get what they can from training whatever time they turn up. It is no good turning up at four o'clock and then just chatting for three hours without having done any quality practice. YOUR COMMITMENT IS WHAT IS GOING TO MAKE YOUR IMPROVEMENT!!!!!!!

I still think that the club is capable of so much more. I think we have got a lot of talent and we just need to make the most of it. Lets come back next year with more commitment, more hard work and more WINS!!!!! I hope everyone has a really good winter and I look forward to seeing you all soon.

LUKE SUTTON

FIRST GRADE REPORT

At the beginning of the season we sat down and set ourselves the target of reaching the finals. Ultimately we failed in reaching this goal and this has been of great disappointment to everyone concerned with 1st grade this season. At the time I didn't think it was an unrealistic goal for the season and I still think that we have the nucleus of players more than capable of reaching the 1st grade finals. So the challenge ahead of us is to learn from our mistakes this season, raise our work ethic and commitment and, therefore, our performance so that we can fulfil the potential at the club.

Without a doubt the biggest plus point of the season was the performance of our bowlers. Lanky, Heyso and Shaker were outstanding throughout the season and I'd like to congratulate and thank them for their efforts. If, as threatened, Heyso and Shaker 'retire' from 1st grade next season they will be sorely missed. KD also put in another solid season and 'Mr Reliable' didn't fail to live up to his reputation. I believe the success of our bowling unit was down to the lessons learnt from the previous season. We realised that building up pressure on batsman was far more important than trying to produce 'magic' deliveries every ball. This greater patience was illustrated by no one more than Shaker. It's a theme I really want to carry into next season.

In a strangely warped way, another plus point of the season was the level of disappointment I felt amongst the players after a season of under-achievement. Last year I tried to raise the levels of expectations amongst the players and the disappointment showed me that everybody realised that we should have and can do better. We need to continue to work on creating a culture in which we don't settle for mediocrity. Although our results weren't fantastic last year we have possibly raised our expectations as to what we should achieve. I think this is an important step towards better results.

Our batting, in general, was below par. Only three players scored over 600 runs, when 600 runs should be the minimum a 1st grade batsman should get in a season. We had far too many soft dismissals, gifting wickets to the opposition at crucial times. This was down to two things - poor mental application and preparation. Too often I saw lads trying to hit their way out of pressure situations rather than digging in. I also felt that lads were picking up bad habits in the nets by not valuing their wickets enough. I really want to urge everyone that the way we bat in the nets will directly relate to how we bat in the middle.

Although our batting as a unit was disappointing, Dan Christian had an excellent season. He has matured into a quality batsman and the fact that there is more to come from him means great things for him and UNSW. His batting was able to combine powerful stroke making with a sound technical base. I'm sure that a winter at the Academy will mean that the 2003/04 season will be even bigger for Dan.

Our fielding, particularly our catching, was not good enough this season. There is no excuse for this considering fielding can be significantly improved through practice. We just didn't put in the necessary hard work at practice. Next year we have to dedicate more time to fielding practice because poor fielding certainly cost us games this season.

I feel extremely positive about next season. With better preparation and greater commitment we can certainly achieve our target of reaching the 1st grade finals. I'm sure everyone is very aware of how easily we beat Sydney Uni this year and that they went on to win the competition. We need to use them as an inspiration to us. They have made the steps we want to and surprised everyone in the 2002/03 season. We can surprise everyone in the 2003/04 season.

Finally I would like to thank everyone for their efforts this year. We had ups and downs but at the end of the year we had fun and ultimately that's what its all about. I was given good support by everyone and really enjoyed captaining the side. I must make special mention of Pete Richardson's

contribution to the 1st grade side. He does a thankless job but without him I'm not sure we'd be able to run an organised side!!!!! He continually helped me with things as captain and made my job a lot easier. Thank you Pete.

I hope everyone has a good winter and lets make the 2003/04 season our season!!!!!

LUKE SUTTON.

MATCH SUMMARIES

1st Grade 2002/2003 - Two Day Matches

d Venue	LO 1st Inns of:	Score		1st Inns of:	Score	Ov.
Village Green	Uni.of NSW	290	98.1	Bankstown	9/293	93.2
	Carson, David. J.	96		Heysen, David. C.H.	8/65	20
	Danenbergsons,Karl	48		Langford-Smith,David	1/54	21
	Christian, Daniel. T.	40				
	Watson, Michael. G.	35				
Result:	10-Loss on first innings (0 points)				
Sydney University 1	Uni.of NSW	9/360 d.	100	Sydney University	176	60.4
	Slater,Michael.J.	193		Danenbergsons,Karl	4/83	18
	Sutton, Luke.D.	84		Stephen, Darren. J.	3/12	8.4
	Langford-Smith,David	40*		Heysen, David. C.H.	2/33	11
				Langford-Smith,David	0/1	8
				(2nd Inns):	2/119	24
				Langford-Smith,David	2/27	5
Result:	07-Won on first innings (6 points)				
Howell Oval	Uni.of NSW	166	57	Penrith	6/168 d.	50.3
	Hoare,Todd.J.	75		Stephen, Darren. J.	3/40	19
	Danenbergsons, Karl	19		Danenbergsons,Karl	2/44	13.3
	(2nd Inns):	8/221 d.	44.1	(2nd Inns):	5/220	38
	Watson, Michael. G.	52		Christian, Daniel. T.	2/22	3
	Slater, Michael. J.	47		Stephen, Darren. J.	2/46	8
	Christian, Daniel. T.	40				
Result:	13-Outwright loss after t	railing on	first ir	nnings (0 points)		
Village Green	Uni.of NSW	8/349 d.	60	Parramatta	331	92.4
	Carson, David. J.	119		Heysen, David. C.H.	6/60	24.4
	Christian, Daniel. T.	68		Danenbergsons,Karl	2/38	16
	Richardson, Timothy.S.	54		Stephen, Darren. J.	2/77	16
	Sutton, Luke.D.	33				
Result:	07-Won on first innings (6 points)				
Village Green	Northern Districts	142	46	Uni.of NSW	75	26.5
	Stephen, Darren. J.	5/45	14	Richardson, Timothy. S.	43	
	Langford-Smith,David	3/31	16	Danenbergsons,Karl	11	
	Heysen, David. C.H.	2/53	15			
	(2nd Inns):	5/218 d.	50.2	(2nd Inns):	182	50.4
	Danenbergsons, Karl	3/42	12.2	Christian, Daniel. T.	54	
	Heysen, David. C.H.	1/47	11	Hoare, Todd. J.	35	
				Watson, Michael. G.	26	
Result:	13-Outwright loss after t	railing on	first ir	nnings (0 points)		
Drummoyne Oval	Uni.of NSW	276	105	UTS-Balmain	7/278	86.3
	Sutton, Luke.D.	102		Danenbergsons,Karl	5/99	29
	Langford-Smith,David	35		Stephen, Darren. J.	1/42	20
	Carson, David. J.	29				
Result:	10-Loss on first innings (0 points)				

8 Pratten Park	Western Suburbs	183	54.5	Uni.of NSW	9/251 d.	64.4
	Stephen, Darren. J.	3/40		Hoare,Todd.J.	54	
	Langford-Smith,David	3/47	13	Langford-Smith,David	42	
	Danenbergsons, Karl	3/54	18		40	
	9-1-7	-,-		Danenbergsons,Karl	34	
	(2nd Inns):	203	34.1	(2nd Inns):	4/136	33
	Stephen, Darren. J.	7/78		Richardson, Timothy. S.	66*	
	Danenbergsons,Karl	2/52		Watson, Michael. G.	47*	
Result:	01-Outright win after lead					
10 Village Green	Uni.of NSW	259		St.George	6/402	80.2
	Elliott, Michael. R.	52	-	Stephen, Darren. J.	2/94	19
	Slater, Michael. J.	42		Heysen, David. C.H.	2/99	19
	Christian, Daniel. T.	34		Elliott, Michael. R.	1/53	10.2
	Watson, Michael. G.	31		Linotty Wildraci. R.	1,00	10.2
Result:	10-Loss on first innings (0					
11 Village Green	Fairfield-Lilverpool	8/395 d.	92	Uni.of NSW	393	102.5
II vinage oreen	Langford-Smith,David	4/71		Sutton, Luke.D.	79	102.0
	Stephen, Darren. J.	1/43	9	Elliott, Michael. R.	59	
	Christian, Daniel. T.	1/44	6	Christian, Daniel. T.	55	
	Citistian, Daniel.1.	1/11	O	Richardson, Timothy. S.	53	
Result:	10-Loss on first innings (0	noints)		radiarason, runtoury.s.	30	
12 Joe McAleer Oval	Blacktown	126	43.5	Uni.of NSW	7/300 d.	65
12 Joe Weilleer Svar	Langford-Smith,David	5/53		Christian, Daniel. T.	161	00
	Christian, Daniel. T.	2/12	4	Sutton, Luke.D.	32	
	Stephen, Darren. J.	2/17	7	Carson, David. J.	32	
	otephen, burren.,	2/17	,	Watson, Michael. G.	31	
	(2nd Inns):	235	65 1	(2nd Inns):	3/62	12.1
	Heysen, David. C. H.	5/57	16	Elliott, Michael. R.	36	12.1
	Carson, David. J.	3/27	9.1			
	Langford-Smith,David	2/56	16			
Result:	01-Outright win after lead			ings (10 points)		
13 Raby 1	Uni.of NSW	110		Campbelltown-Camden	6/118 d.	38
	Hoare,Todd.J.	35		Stephen, Darren. J.	4/42	17
	Elliott, Michael. R.	19		Langford-Smith,David	2/36	12
	(2nd Inns):	1/10	7		_, -,	
	No Play Day 2 Due to Rai		•			
Result:	10-Loss on first innings (0					
14 Village Green	Uni.of NSW	188	62.1	Manly Warringah	235	51.3
	Sutton,Luke.D.	42		Langford-Smith,David	4/63	16.3
	Carson, David. J.	25		Heysen, David. C.H.	4/85	17
	Langford-Smith,David	24*		Christian, Daniel. T.	1/18	2
	(2nd Inns):	160	44	(2nd Inns):	3/116	23.2
	Watson, Michael. G.	40		Stephen, Darren. J.	2/14	6.2
	Richardson, Timothy. S.	37		Heysen, David. C.H.	1/39	6
	Langford-Smith,David	21		.,	,	
Result:	13-Outwright loss after tra		first ir	nnings (0 points)		
15 Village Green	* Gordon	9/236		Uni.of NSW	9/229	50
32.00	Langford-Smith,David	4/56	10	Watson, Michael. G.	101	- •
	Stephen, Darren. J.	2/39	10	Sutton, Luke.D.	37	
	Heysen, David. C. H.	1/43		Carson, David. J.	29	
Result:	10-Loss on first innings (0			, , -		
1		1/				

1st Grade Limited Overs 2002/2003

Rd	Venue	LO	1st Inns of:	Score	Ov.	1st Inns of:	Score	Ov.
1	Village Green	*	Randwick-Petersham	8/260	50	Uni.of NSW	6/165	50
			Langford-Smith,David	3/52	10	Christian, Daniel. T.	71*	
			Heysen, David. C.H.	2/39	10	Richardson, Timothy. S.	29	
			Cox,Timothy.D.	1/40	10	Cox, Bradley.S.	20	
	Result:		10-Loss on first innings (0 pc	ints)				
2	Village Green	*	North Sydney	228	49.5	Uni.of NSW	5/230	47.3
			Langford-Smith,David	4/29	9.5	Slater, Michael. J.	113	(106)
			Danenbergsons,Karl	2/42	10	Carson, David. J.	37*	(44)
			Stephen, Darren. J.	2/47	10	Sutton, Luke.D.	33	(64)
	Result:		07-Won on first innings (6 pc	oints)				
3	Rawson Oval	*	Uni.of NSW	4/246	50	Mosman	9/240	50
			Watson, Michael. G.	88*		Danenbergsons,Karl	3/35	10
			Richardson, Timothy. S.	54		Carson, David. J.	2/40	9
			Sutton, Luke.D.	37		Langford-Smith,David	2/41	8
			Carson, David. J.	29		Heysen, David. C.H.	1/28	7
	Result:		07-Won on first innings (6 pc	oints)				
4	Waverly Oval	*	Uni.of NSW	8/214	50	Eastern Suburbs	8/215	50
			Sutton,Luke.D.	44		Heysen, David. C.H.	3/40	10
			Christian, Daniel. T.	41		Stephen, Darren. J.	2/41	10
			Watson, Michael. G.	35		Cox, Timothy.D.	1/29	9
	Result:		10-Loss on first innings (0 pc	ints)				
5	Village Green	*	Sutherland	8/264	50	Uni.of NSW	153	45.3
			Langford-Smith,David	4/61	20	Richardson, Timothy. S.	33	(59)
			Christian, Daniel. T.	2/53	7	Christian, Daniel. T.	26	(46)
			Stephen, Darren. J.	1/20	10	O'Connor, Mitchell. W.	20	(32)
	Result:		10-Loss on first innings (0 pc	ints)				
6	Bensons Lane 1	*	Uni.of NSW	8/240	50	Hawkesbury	218	47.3
			Christian, Daniel. T.	50		Heysen, David. C.H.	3/38	10
			Langford-Smith,David	44*		Danenbergsons,Karl	2/49	9
			Watson, Michael. G.	44		Langford-Smith,David	1/33	8.3
			O'Connor, Mitchell. W.	40*		Cox, Timothy.D.	1/46	10
	Result:		07-Won on first innings (6 pc	into)				



Langky gets the nick behind in 1sts impressive victory against eventual premiers Sydney University at Sydney University Oval No 1. A Slats (almost) double ton along with Luke's effort with the bat and great bowling from Heyso, Langky Shaker and KD displayed what could have been in Season 2002/03 for 1st Grade.

BATTING

1st Grad	<u>e Combined</u>	Competitions	2002/2003

Runs Scored For:	5255	Balls Faced:	8547
Wickets Lost:	199	4's For:	540
Average / Wicket:	26.41	6's For:	32
Balls / Wicket:	42.95	50's For:	18
Runs / Over:	3.69	100's For:	6
Highest Score For:	383 vs Fairfiel	d-Liverpool ((Rd11)
Lowest Score For:	75 vs Norther	n Districts (R	d 6)

ID	Name	Mts	Inn	No	HS	Runs	Avge	4	6	Ct S	t RD	RI	50	100
884	Slater,Michael.J.	6.5	8	-	193	465	58.13	49	8	6	1	-	-	2
1330	Christian,Daniel.T.	19	24	2	161	768	34.91	85	12	6	1	-	5	1
1523	Watson,Michael.G.	18	23	3	101	619	30.95	67	3	11	-	1	2	1
1326	Sutton,Luke.D.	18	22	-	102	637	28.95	62	-	41* 5	÷ -	4*	2	1
144	Carson,David.J.	14	18	2	119	455	28.44	46	3	1	-	1	1	1
1416	Richardson, Timothy.S.	19	24	2	66 *	532	24.18	63	-	12	-	-	4	-
1584	O'Connor,Mitchell.W.	3	4	1	40 *	66	22.00	8	-	2	-	-	-	-
1417	Langford-Smith,David	19	20	6	44 *	306	21.86	47	1	12	-	2	-	-
1208	Hoare,Todd.J.	12.5	16	1	75	326	21.73	35	-	5	-	-	2	-
910	Stephen,Darren.J.	18	13	7	27 *	113	18.83	10	-	5	-	-	-	-
1520	Danenbergsons,Karl	17	17	4	48	225	17.31	21	1	10	-	1	-	-
1325	Elliott,Michael.R.	15	19	1	59	286	15.89	37	4	4	-	1	2	-
1329	Cox, Timothy.D.	11	9	3	30	77	12.83	5	-	1	-	-	-	-
1323	Heysen,David.C.H.	17	12	4	17	37	4.63	4	-	1	-	1	-	-
	Also Batted:													
1580	Cox,Bradley.S.	1	1	-	20	20	20.00	1	-	-	-	-	-	-
1322	Hamman,Rowan.M.K.	3	3	-	15	19	6.33	-	-	2	-	-	-	-
1052	Zehner,Eric.J.W.	2	1	-	4	4	4.00	-	-	-	-	-	-	-
546	Leahy,Mark.C.	1	1	-	1	1	1.00	-	-	-	-	-	-	-
1321	Neilan,Andrew.M.	1	-	-	-	-	-	-	-	1* -	-	-	-	-
765	Plunkett-Cole,Matthew	Sub	-	-	-	-	-	-	-	-	-	1	-	-

299

Extras

Note: LD Sutton's 41 ct & 5 st is a new club record

^{*}denotes dismissals taken as wicket keeper

Runs Scored For:	4007	Balls Faced:	6752					
Wickets Lost:	158	4's For:	430					
Average / Wicket:	25.36	6's For:	22					
Balls / Wicket:	42.73	50's For:	14					
Runs / Over:	3.56	100's For:	5					
Highest Score For:	383 vs Fairfield-Liverpool (Rd1							
Lowest Score For:	75 vs Northern Districts (Rd 6)							

ID	Name	Mtc	Inn	No	нс	Runs	Avge	4	6	Ct	Sŧ	RD	RI	50	100
											<u> </u>	KD	1(1	50	
884	Slater,Michael.J.	3.5	5	-	193	326	65.20	36	5	3		-	-	-	1
1330	Christian,Daniel.T.	13	18	-	161	545	30.28	65	7	4		1	-	3	1
1326	Sutton,Luke.D.	13	17	-	102	506	29.76	53	-	37*	4*	-	3*	2	1
144	Carson,David.J.	10	14	1	119	374	28.77	39	2	1		-	1	1	1
1523	Watson,Michael.G.	13	18	2	101	427	26.69	50	2	7		-	1	1	1
1416	Richardson,Timothy.S.	13	18	2	66	* 390	24.38	47	-	8		-	-	3	-
1417	Langford-Smith,David	13	16	5	42	244	22.18	38	1	8		-	-	-	-
1208	Hoare,Todd.J.	9.5	14	-	75	309	22.07	34	-	2		-	-	2	-
1520	Danenbergsons,Karl	11	14	3	48	211	19.18	19	1	5		-	-	-	-
1325	Elliott,Michael.R.	10	14	1	59	245	18.85	32	4	3		-	1	2	-
910	Stephen,Darren.J.	13	13	7	27	* 113	18.83	10	-	5		-	-	-	-
1329	Cox, Timothy.D.	5	5	-	30	34	6.80	3	-	1		-	-	-	-
1323	Heysen,David.C.H.	12	12	4	17	37	4.63	4	-	1		-	-	-	-
1052	Zehner,Eric.J.W.	1	1	-	4	4	4.00	-	-	-		-	-	-	-
1584	O'Connor,Mitchell.W.	1	2	-	6	6	3.00	-	-	1		-	-	-	-
1322	Hamman,Rowan.M.K.	1	1	-	1	1	1.00	-	-	2		-	-	-	-
546	Leahy,Mark.C.	1	1	-	1	1	1.00	-	-	-		-	-	-	-
	Extras					234									

^{*}denotes dismissals taken as wicket keeper

1st Grade Limited Overs																	
Runs Scored For:	1248			Balls Faced:			1795										
Wickets Lost:	41			4's For:		110											
Average / Wicket:	30.44			6's For:		10											
Balls / Wicket:	43.78			50's For:		4											
Runs / Over:	4.17			100's	100's For: 1												
Highest Score For:	4/246	vs Mo	osma	an (R	d I	LO3)											
Lowest Score For:	153 vs	Suth	erla	nd (F	Rd I	LO5)											
ID Name	Mts	Inn	No	HS		Runs	Avge	4	6	Ct	St	RD	RI	50	100		
1330 Christian, Daniel. T.	6	6	2	71	*	223	55.75	20	5	2		-	-	2	-		
1523 Watson, Michael. G.	5	5	1	88	*	192	48.00	17	1	4		-	-	1	-		
884 Slater,Michael.J.	3	3	-	113		139	46.33	13	3	3		1	-	-	1		
1329 Cox, Timothy.D.	6	4	3	16	*	43	43.00	2	-	-		-	-	-	-		
144 Carson,David.J.	4	4	1	37	*	81	27.00	7	1	-		-	-	-	-		
1326 Sutton,Luke.D.	5	5	-	44		131	26.20	9	-	4*	1*	-	1*	-	-		
1416 Richardson, Timothy.S.	6	6	-	54		142	23.67	16	-	4		-	-	1	-		
1417 Langford-Smith,David	6	4	1	44	*	62	20.67	9	-	4		-	2	-	-		
1325 Elliott, Michael.R.	5	5	-	18		41	8.20	5	-	1		-	-	-	-		
1520 Danenbergsons, Karl	6	3	1	7		14	7.00	2	-	5		-	1	-			
Also Batted:																	
1584 O'Connor, Mitchell.W.	2	2	1	40	*	60	60.00	8	-	1		-	-	-	-		
1580 Cox, Bradley.S.	1	1	-	20		20	20.00	1	-	-		-	-	-	-		
1208 Hoare,Todd.J.	3	2	1	16	*	17	17.00	1	-	3		-	-	-	-		
1322 Hamman,Rowan.M.K.	2	2	-	15		18	9.00	-	-	-		-	-	-	-		
1323 Heysen, David. C.H.	5	-	-	-		-	-	-	-	-		-	1	-	-		
910 Stephen, Darren. J.	5	-	-	-		-	-	-	-	-		-	-	-	-		
1321 Neilan, Andrew. M.	1	-	-	-		-	-	-	-	1*	-	-	-	-	-		
1052 Zehner, Eric. J.W.	1	-	-	-		-	-	-	-	-		-	-	-	-		
765 Plunkett-Cole,Matthew	_	-	-	-		-	-	-	-	-		-	1	-	-		
Extras						65											

 $^{^*}$ denotes dismissals taken as wicket keeper

BOWLING

Runs Scored Against:	5619	Balls Bowled:	8391			
Wickets Taken:	199	4's Against:	598			
Average / Wicket:	28.24	6's Against:	44			
Balls / Wicket:	42.17	5wi for:	7			
Runs / Over:	4.02	1				
Highest Score Against:	6/402 vs St.					
Lowest Score Against:	126 vs Blacktown (Rd 12)					

ame	О	M	W	R	Avge	Wd	Nb	4	6	B/W	R/O	Best	5wi
tephen,Darren.J.	286	60	47	1002	21.32	3	3	115	7	36.66	3.49	7 / 78	2*
angford-Smith,David	315	53	49	1201	24.51	16	10	123	6	39.08	3.76	5 / 53	1
leysen,David.C.H.	260	37	41	1045	25.49	10	38	131	7	39.32	3.89	8 / 65	3
anenbergsons,Karl	245	31	33	1005	30.45	6	14	95	16	45.12	4.05	5 / 99	1
arson,David.J.	58.1	7	7	221	31.57	6	-	17	3	50.71	3.74	3 / 27	-
hristian,Daniel.T.	78	6	8	427	53.38	8	35	50	2	63.88	5.01	2 / 12	-
ox,Timothy.D.	89.1	17	5	335	67.00	2	1	41	1	107.60	3.74	1 / 19	-
lliott,Michael.R.	20.4	1	1	99	99.00	-	-	11	-	124.00	4.79	1 / 53	-
ox,Bradley.S.	3	0	0	19	-	2	-	2	-	-	5.70	0 / 19	-
ehner,Eric.J.W.	12	0	0	73	-	2	-	7	1	-	5.92	0 / 25	-
'Connor,Mitchell.W.	5	0	0	46	-	-	-	6	1	-	9.20	0 / 22	-
1	ephen,Darren.J. angford-Smith,David eysen,David.C.H. anenbergsons,Karl arson,David.J. hristian,Daniel.T. ox,Timothy.D. liott,Michael.R. ox,Bradley.S. ehner,Eric.J.W.	ephen,Darren.J. 286 angford-Smith,David 315 eysen,David.C.H. 260 anenbergsons,Karl 245 arson,David.J. 58.1 hristian,Daniel.T. 78 ox,Timothy.D. 89.1 liott,Michael.R. 20.4 ox,Bradley.S. 3 ehner,Eric.J.W. 12	ephen,Darren.J. 286 60 angford-Smith,David 315 53 eysen,David.C.H. 260 37 anenbergsons,Karl 245 31 arson,David.J. 58.1 7 hristian,Daniel.T. 78 6 ex,Timothy.D. 89.1 17 liott,Michael.R. 20.4 1 ex,Bradley.S. 3 0 ehner,Eric.J.W. 12 0	ephen,Darren.J. 286 60 47 angford-Smith,David 315 53 49 eysen,David.C.H. 260 37 41 anenbergsons,Karl 245 31 33 arson,David.J. 58.1 7 7 hristian,Daniel.T. 78 6 8 ex,Timothy.D. 89.1 17 5 liott,Michael.R. 20.4 1 1 ex,Bradley.S. 3 0 0 ehner,Eric.J.W. 12 0 0	ephen,Darren.J. angford-Smith,David eysen,David.C.H. anenbergsons,Karl arson,David.J. britstian,Daniel.T. cx,Timothy.D. liott,Michael.R. cx,Bradley.S. ehner,Eric.J.W. 286 60 47 1002 315 53 49 1201 260 37 41 1045 31 33 1005 38.1 7 7 221 78 6 8 427 335 345 349 1201 375 31 33 1005 381 7 7 3 221 381 17 5 335 381 17 5 335 381 17 5 335 381 181 181 181 381 181 181 381 181 181 381 181 181 381 181 181 381 181 181 381 181 181 381 181 181 381 18	ephen,Darren.J. 286 60 47 1002 21.32 315 53 49 1201 24.51 260 37 41 1045 25.49 245 31 33 1005 30.45 245 31 33 1005 30.45 258.1 7 7 221 31.57 260 37 41 1045 25.49 27 31 33 1005 30.45 28 6 8 427 53.38 28 7 7 9 221 31.57 28 7 8 7 9 221 31.57 28 8 9 1 17 5 335 67.00 29 99.00 20 99.00 20 99.00 20 99.00 20 99.00 20 99.00 20 99.00 20 99.00 20 99.00 20 99.00 20 99.00	ephen,Darren.J. 286 60 47 1002 21.32 3 angford-Smith,David 260 37 41 1045 25.49 10 anenbergsons,Karl 245 31 33 1005 30.45 6 arson,David.J. 58.1 7 7 221 31.57 6 hristian,Daniel.T. 78 6 8 427 53.38 8 ex,Timothy.D. 89.1 17 5 335 67.00 2 liott,Michael.R. 20.4 1 1 99 99.00 - ex,Bradley.S. 3 0 0 19 - 2 ehner,Eric.J.W. 12 0 0 73 - 2	ephen,Darren.J. 286 60 47 1002 21.32 3 3 angford-Smith,David eysen,David.C.H. 260 37 41 1045 25.49 10 38 anenbergsons,Karl arson,David.J. 58.1 7 7 221 31.57 6 - hristian,Daniel.T. 78 6 8 427 53.38 8 35 ex,Timothy.D. 89.1 17 5 335 67.00 2 1 liott,Michael.R. 20.4 1 1 99 99.00 - 2x,Bradley.S. 2x	ephen,Darren.J. 286 60 47 1002 21.32 3 3 115 angford-Smith,David 286 60 47 1002 21.32 3 3 115 angford-Smith,David 286 60 47 1002 21.32 3 3 115 288 24.51 16 10 123 288 25.49 10 38 131 288 25.49 10 38 131 288 25.49 10 38 131 288 25.49 10 38 131 289 31 33 1005 30.45 6 14 95 280 37 41 1045 25.49 10 38 131 280 37 41 1045 25.49 10 38 131 280 37 41 1045 25.49 10 38 131 281 31 33 1005 30.45 6 14 95 282 31 33 1005 30.45 6 - 17 283 49 1201 24.51 16 10 123 284 31 1 1045 25.49 10 38 131 285 31 33 1005 30.45 6 14 95 286 8 427 53.38 8 35 50 287 31 32 31 33 1005 30.45 6 - 17 288 31 31 1045 25.49 10 38 131 288 32 30 0 149 5 33.88 288 35 50 288 35 50 289 31 17 5 335 67.00 2 1 41 289 31 17 5 335 67.00 2 1 41 299 39.00 11	ephen,Darren.J. 286 60 47 1002 21.32 3 3 115 7 angford-Smith,David 286 60 47 1002 21.32 3 3 115 7 angford-Smith,David 286 60 47 1002 21.32 3 3 115 7 angford-Smith,David 286 60 47 1002 21.32 3 3 115 7 287 41 1045 25.49 10 38 131 7 288 31 33 1005 30.45 6 14 95 16 288 31 33 1005 30.45 6 14 95 16 288 31 32 1005 30.45 6 14 95 16 288 31 32 1005 30.45 6 14 95 16 288 31 32 1005 30.45 6 14 95 16 288 31 32 1005 30.45 6 14 95 16 288 31 32 1005 30.45 6 14 95 16 288 31 32 1005 30.45 6 14 95 16 288 31 32 1005 30.45 6 14 95 16 288 31 32 1005 30.45 6 14 95 16 288 31 32 1005 30.45 6 14 95 16 288 31 32 1005 30.45 6 14 95 16 288 31 32 1005 30.45 6 14 95 16 288 31 32 1005 30.45 6 14 95 16 288 31 32 1005 30.45 6 14 95 16 288 31 32 1005 30.45 6 14 95 16 288 31 31 7 298 31 32 1005 30.45 6 14 95 16 299 31 31 32 1005 30.45 6 14 95 100 299 31 31 32 1005 30.45 6 14 95 100 299 31 31 32 1005 30.45 6 14 95 100 299 31 31 32 1005 30.45 6 14 95 100 290 31 31 31 31 31 31 31 31 31 31 290 31 31 31 31 31 31 31 31 290 31 31 31	ephen,Darren.J. 286 60 47 1002 21.32 3 3 115 7 36.66 engford-Smith,David eysen,David.C.H. 260 37 41 1045 25.49 10 38 131 7 39.32 enembergsons,Karl erson,David.J. 58.1 7 7 221 31.57 6 - 17 3 50.71 ehristian,Daniel.T. 78 6 8 427 53.38 8 35 50 2 63.88 ex,Timothy.D. 89.1 17 5 335 67.00 2 1 41 1 107.60 ex,Bradley.S. 286 60 47 1002 21.32 3 3 115 7 36.66 39.08 30.45 30.	ephen,Darren.J. 286 60 47 1002 21.32 3 3 115 7 36.66 3.49 angford-Smith,David eysen,David.C.H. 260 37 41 1045 25.49 10 38 131 7 39.32 3.89 anenbergsons,Karl 245 31 33 1005 30.45 6 14 95 16 45.12 4.05 arson,David.J. 58.1 7 7 221 31.57 6 - 17 3 50.71 3.74 bristian,Daniel.T. 78 6 8 427 53.38 8 35 50 2 63.88 5.01 ex,Timothy.D. 89.1 17 5 335 67.00 2 1 41 1 107.60 3.74 10tt,Michael.R. 20.4 1 1 99 99.00 - 11 - 124.00 4.79 ex,Bradley.S. 3 0 0 19 - 2 - 2 - 5.70 ehner,Eric.J.W. 12 0 0 73 - 2 - 7 1 - 5.92	ephen,Darren.J. 286 60 47 1002 21.32 3 3 115 7 36.66 3.49 7 / 78 angford-Smith,David eysen,David.C.H. 260 37 41 1045 25.49 10 38 131 7 39.32 3.89 8 / 65 anenbergsons,Karl 245 31 33 1005 30.45 6 14 95 16 45.12 4.05 5 / 99 arson,David.J. 58.1 7 7 221 31.57 6 - 17 3 50.71 3.74 3 / 27 bristian,Daniel.T. 78 6 8 427 53.38 8 35 50 2 63.88 5.01 2 / 12 bx,Timothy.D. 89.1 17 5 335 67.00 2 1 41 1 107.60 3.74 1 / 19 liott,Michael.R. 20.4 1 1 99 99.00 - 11 - 124.00 4.79 1 / 53 bx,Bradley.S. 3 0 0 19 - 2 - 2 - 5.70 0 / 19 ehner,Eric.J.W.

Byes 36 Leg Byes 110

1st Grade Two Day Matches 2002/2003

Runs Scored Against:	4194	Balls Bowled:	6554					
Wickets Taken:	146	4's Against:	498					
Average / Wicket:	28.73	6's Against:	31					
Balls / Wicket:	44.89	5wi for:	7					
Runs / Over:	3.84	10wm For:	1					
Highest Score Against:	6/402 vs S	St.George (Rd 10))					
Lowest Score Against:	126 vs Blacktown (Rd 12)							

ID	Name	O	M	W	R	Avge	Wd	Nb	4	6	B/W	R/O	Best	5wi
910	Stephen,Darren.J.	237	52	40	807	20.18	3	2	101	6	35.70	3.39	7 / 78	2*
1417	Langford-Smith,David	260	49	35	949	27.11	7	9	107	3	45.11	3.61	5 / 53	1
1323	Heysen,David.C.H.	216	34	31	876	28.26	2	36	119	5	43.16	3.93	8 / 65	3
1520	Danenbergsons,Karl	193	30	24	755	31.46	-	13	82	13	48.75	3.87	5 / 99	1
144	Carson,David.J.	40.1	7	3	118	39.33	1	-	8	2	80.67	2.93	3 / 27	-
1330	Christian,Daniel.T.	61	5	6	307	51.17	2	26	42	1	65.67	4.68	2 / 12	-

^{*}denotes 10 wickets in a match taken

1329	Cox,Timothy.D.	42.1	14	2	131	65.50	-	-	20	-	126.50	3.11	1 / 19	-
1325	Elliott,Michael.R.	20.4	1	1	99	99.00	-	-	11	-	124.00	4.79	1 / 53	-
1052	Zehner,Eric.J.W.	2	0	0	25	-	2	-	3	1	-	10.71	0 / 25	-
1584	O'Connor,Mitchell.W.	2	0	0	22	-	-	-	5	-	-	11.00	0 / 22	-
	Byes				28									
	Leg Byes				77									

^{*}denotes 10 wickets in a match taken

1st Grade Limited Overs 2002/2003

Runs Scored Against:	1425	Balls Bowled:	1837
Wickets Taken:	53	4's Against:	100
Average / Wicket:	26.89	6's Against:	13
Balls / Wicket:	34.66	5wi for:	0
Runs / Over:	4.65	10wm For:	0
Highest Score Against:	8/264 vs S	Sutherland (Rd L	O5)
Lowest Score Against:	218 vs Ha	wksbury (Rd LC	06)

	50 5 6016 1 18umiou			*****	~ 0.12	(2101 20	Ο)							
ID	Name	О	M	W	R	Avge	Wd	Nb	4	6	B/W	R/O	Best	5wi
1323	Heysen,David.C.H.	44	3	10	169	16.90	8	2	12	2	27.4	3.70	3 / 38	-
1417	17 Langford-Smith,David		4	14	252	18.00	9	1	16	3	24.00	4.50	4 / 29	-
1520	0 Danenbergsons,Karl		1	9	250	27.78	6	1	13	3	35.44	4.70	3 / 35	-
910	Stephen,Darren.J.	49	8	7	195	27.86	-	1	14	1	42.14	3.97	2 / 41	-
1329	Cox,Timothy.D.		3	3	204	68.00	2	1	21	1	95.00	4.29	1 / 29	
	Also Bowled:													
144	Carson,David.J.	18	0	4	103	25.75	5	-	9	1	28.25	5.47	2 / 40	-
1330	Christian,Daniel.T.	17	1	2	120	60.00	6	9	8	1	58.50	6.15	2 / 53	-
1052	Zehner,Eric.J.W.	10	0	0	48	-	-	-	4	-	-	4.80	0 / 48	-
1580	Cox,Bradley.S.		0	0	19	-	2	-	2	-	-	5.70	0 / 19	-
1584	O'Connor,Mitchell.W.	3	0	0	24	-	-	-	1	1	-	8.00	0 / 24	-

Byes 8 Leg Byes 33

$\underline{PARTNERSHIPS}$

1st Grade Two Day Matches 2002/2003

Wkt	Rd	Opp.	Bat 1	Sc	Bat 2	Sc	P/S	Inn
1st	11	Fairfield-Lilverpool	Hoare,Todd.J.	48	Sutton,Luke.D.	79	116	1
1st	5	Parramatta	Sutton, Luke.D.	33	Richardson, Timothy. S.	54	71	1
1st	4	Penrith	Richardson, Timothy. S.	29	Watson, Michael. G.	52	59	2
2nd	11	Fairfield-Lilverpool	Christian, Daniel. T.	55	Sutton,Luke.D.	79	98	1
2nd	8	Western Suburbs	Slater,Michael.J.	40	Hoare,Todd.J.	54	69	1
3rd	3	Sydney University	Sutton, Luke.D.	84	Slater, Michael. J.	193	195	1
3rd	12	Blacktown	Sutton, Luke.D.	32	Christian, Daniel. T.	161	106	1
3rd	15	Gordon	Sutton, Luke.D.	37	Watson, Michael. G.	101	81	1
3rd	7	UTS-Balmain	Carson, David. J.	29	Sutton,Luke.D.	102	64	1
4th	5	Parramatta	Christian, Daniel. T.	68	Carson, David. J.	119	165#	1
4th	15	Gordon	Watson, Michael. G.	101	Carson, David. J.	29	94	1
4th	2	Bankstown	Watson, Michael. G.	35	Carson, David. J.	96	64	1
4th	12	Blacktown	Carson, David. J.	32	Christian, Daniel. T.	161	59	1
5th	8	Western Suburbs	Richardson, Timothy. S.	66*	Watson, Michael. G.	47*	91*	2
5th	2	Bankstown	Christian, Daniel. T.	40	Carson, David. J.	96	83	1
5th	12	Blacktown	Watson, Michael. G.	31	Christian, Daniel. T.	161	65	1
5th	10	St.George	Watson, Michael. G.	31	Christian, Daniel. T.	34	54	1
6th	11	Fairfield-Lilverpool	Elliott,Michael.R.	59	Danenbergsons,Karl	34	58	1
7th	7	UTS-Balmain	Sutton,Luke.D.	102	Danenbergsons,Karl	16	74	1
8th	10	St.George	Cox,Timothy.D.	30	Elliott, Michael. R.	54	75	1
8th	8	Western Suburbs	Danenbergsons,Karl	34	Watson, Michael. G.	31*	53	1
8th	2	Bankstown	Langford-Smith,David	14	Danenbergsons,Karl	48	51	1
8th	3	Sydney University	Slater,Michael.J.	193	Langford-Smith,David	40*	50	1
9th	4	Penrith	Hoare,Todd.J.	75	Stephen, Darren. J.	18*	54	1
9th	7	UTS-Balmain	Langford-Smith,David	35	Stephen, Darren. J.	27*	54	1
9th	8	Western Suburbs	Langford-Smith,David	42	Watson, Michael. G.	31*	50	1
10th	2	Bankstown	Danenbergsons,Karl	48	Heysen, David. C.H.	4*	21	1
10th	7	UTS-Balmain	Heysen, David. C.H.	9	Stephen, Darren. J.	27*	21	1

[#] equal club record

Analysis By Wicket

Wkt	Inn	No	Runs	Avge
1st	19	-	445	23.42
2nd	19	1	469	26.06
3rd	18	-	738	41.00
4th	18	1	671	39.47
5th	17	1	431	26.94

	•			
6th	16	-	206	12.88
7th	16	-	296	18.50
8th	15	-	368	24.53
9th	14	1	284	21.85
10th	12	2	99	9.90

1st Grade Limited Overs Matches 2002/2003

Wkt	Rd O	Opp.	Bat 1	Sc	Bat 2	Sc	P/S	Inn
1st	LO4 E	astern Suburbs	Watson, Michael. G.	35	Richardson, Timothy. S.	21	59	1
2nd	LO3 M	Mosman	Richardson, Timothy. S.	54	Watson, Michael. G.	88*	80	1
2nd	LO5 S	utherland	Richardson, Timothy. S.	33	Christian, Daniel. T.	26	56	1
3rd	LO2 N	Jorth Sydney	Sutton,Luke.D.	33	Slater,Michael.J.	113	128	1
3rd	LO6 H	Iawkesbury	Watson, Michael. G.	44	Christian, Daniel. T.	50	88	1
3rd	LO3 M	Mosman	Sutton,Luke.D.	37	Watson, Michael. G.	88*	71	1
4th	LO3 M	Mosman	Carson, David. J.	29	Watson, Michael. G.	88*	48	1
5th	LO1 R	andwick Petersham	Cox,Bradley.S.	20	Christian, Daniel. T.	71*	70	1
5th	LO4 E	astern Suburbs	Sutton,Luke.D.	44	Christian, Daniel. T.	41	53	1
6th	LO2 N	Jorth Sydney	Carson, David. J.	37*	Hoare,Todd.J.	16*	45*	1
7th	LO1 R	andwick Petersham	Christian, Daniel. T.	71*	Cox,Timothy.D.	13*	37*	1
8th	LO5 S	utherland	O'Connor,Mitchell.W.	20	Cox,Timothy.D.	16*	18	1
9th	LO6 H	Iawkesbury	O'Connor,Mitchell.W.	40*	Langford-Smith,David	44*	75*	1
10th	LO5 Si	utherland	Langford-Smith,David	13	Cox,Timothy.D.	16*	31	1


Analysis By Wicket

Wkt	Inn	No	Runs	Avge
1st	6	-	96	16.00
2nd	6	-	224	37.33
3rd	6	-	322	53.67
4th	6	-	113	18.83
5th	6	1	186	37.20
6th	5	1	89	22.25
7th	4	1	54	18.00
8th	3	-	32	10.67
9th	3	2	101	101.00
10th	1	-	31	31.00



Above: Darren "Shakin" Stephen showing usual determination and good technique in defending against the Manly quicks at the VG.

Below: Shaker receiving the 1st Grade bowling award from Club Pres. Peter Jourdain.





Slats displaying some unknown (or at least untested) skills at the VG – can't believe he writes left-handed. Black armband being worn by the Club in commemoration of the life of Rob Stark's dad who unfortunately passed away during the season.



Tim Richardson with proud dad Pete after receiving his Cricketing Blue for UNSW.

SECOND GRADE REPORT

Second grade had a successful season, finishing 2nd in the minor premiership on 69 points, 1 point adrift from 1st position, with 11 wins and a tie. It was a disappointing finish, however, when our quest to win the title was cut short by Mosman and Randwick in the finals. These opponents were a shade better than we were in these close encounters.

The turning point in our season, and hopefully careers, was the close loss to eventual premiers St. George. Chasing 400 to win at Hurstville Oval, Hayers struck a magnificent 154 and formed a record-breaking partnership with Eric Zehner (90). We fell short by 23 runs that afternoon, but more importantly the belief we could win the comp was reinforced. From there we won our last 5 matches leading into the finals. However, once there, Mosman handled the conditions in the semi-final better than we did, beating us by 30 runs on a greentop.

For once it was our much maligned batting that was our strength this season. We averaged over 300 runs per innings at 3.66 runs per over. This was largely due to a phenomenal display by Matt Hayward, averaging over 100 during the 8 matches that we were lucky to have him for. Hayers, awarded the 2nd grade captain of the year by the Sydney Cricket Association, ensured we played the game in the right spirit, shared a drink with the opposition after the match and emphasised that we get together for a beer or two back with our club colleagues as often as possible. He led from the front and obviously would have been very handy to have in the finals.

However, some fine wins in Hayers' absence and the close encounters in the finals proved that the team was far from a one-man band, with many great individual performances:

The foundation for our strong batting was set early by **Mick Elliott**, who smashed two centuries in the first 3 rounds. The first of these was a blistering 116 off 67 balls against Randwick followed by 164 against Sydney Uni, including 100 in the middle session. Tubby was to be seen in 2's on only one other occasion.

Strong contributions from **Toddy Hoare** and **Ian Foster** in these early rounds ensured that we started the season well; winning 4 from our first 6 and laying a strong platform for a finals charge.

At this point the team changed complexion enormously - losing Hayers overseas and Toddy to first grade. The return of Rowan Hamman and the brothers Cox returning from injury negated this.

Rowan Hamman was a model of consistency at the top of the order. He batted with responsibility, patience and determination and with more luck could have doubled his aggregate. As it stands Roggie's numbers were impressive and he simply doesn't belong in the second XI. Against Manly he was cheated out of a big score and his innings' against ND's (54), St George (66), Blacktown (90), Gordon (78) and a couple of 20's on a green-top in the semi-final indicates his enormous value to the team. Towards the end his fielding was at its brilliant best with 'screamers' taken against Manly and Gordon.

Brad Cox's return from injury was timely. The Boxer racked up 19 wickets in the last 5 matches of the season taking out the bowler of the year award. Whenever we were desperate for a wicket the Boxer came through with the goods. He also plundered 270 runs in this period, including an 80 and a 40 (batting with a runner) in the finals. Brad was never 100% fit (sometimes far from it) and he admits that he probably never will be, although he has begun a nine-month spell from sport in order to prolong his cricketing career.

Tim Cox's largest contribution was his 5 wickets and 87 not out in the epic tie against Balmain. In many matches he was the unsung hero in that he bowled into the wind every time for tidy figures. None of us will forget the 6 he hit off the second last ball of the day (and his first ball faced) to secure

the first innings points against Campbelltown. Once again injury held Coxy back from delivering results consistently.

Mark Bennett made a strong debut in the defeat of his old club Penrith and has all the strokes and potential to cement a spot in the top grades. Benno reached 40 on 4 occasions; all important contributions in the context of the matches, however converting 2 of these into big scores would have made his stats look healthier. A shoulder injury cut short his innings against Balmain at the precise moment the bowling was at his mercy.

Our rookie of the year, **Mitch O'Connor**, earned this through consistently putting runs and/or wickets on the board. He hit the 500 run milestone with blistering innings' in the finals. Both the Randwick and Mosman captains agreed that Mocca was the best batsman in each finals match. He also cracked his first grade ton against Blacktown, played a few first grade games and snaffled every catch that came his way. Not a bad first season! He picked up some crucial wickets with his leg-spinners, which will no doubt improve greatly when he gets to bowl long spells in matches.

All-rounder Eric Zehner was rewarded with first grade appearances as a result of consistently knocking over top order batsmen with the new rock. Zoomer also struck 270 runs at 26 to go with his 18 wickets to prove invaluable in the number 7 and 8 position. He featured in 3 big partnerships with Hayers and Pablo. Hagar has arguably the strongest arm in the club, collecting a couple of crucial run-outs in close matches.

Ian Foster, another of our promising youngsters, started the season strongly then hit a trot that every batsman experiences from time to time. It's refreshing to see Lager's patient approach to batting and in hindsight we could have used his ability to "bat for the partnership" in the finals. At only 19 years of age, he has many good seasons ahead of him and will be a better batsman from this year's experience alone. With a solid technique and sound temperament, Fozz will more than likely open the batting from now on.

Jaideep Bedi (18 wickets at 30) found his rhythm halfway through the season and from then on we relied heavily upon him. He bowled (by far) the most number of overs for us, culminating in a fine spell in the first final that 9 times out of 10 would have won the match. As luck would have it, Randwick's number 8 batsman pulled off a freakish innings to steal the match. As Bish gains more confidence he will realise that he has the potential be a fine attacking spin bowler, as opposed to relying on ring fields and "pushing them through quicker" to dismiss batsmen.

Pete Carson took every chance that came his way this season. Starting the season late, Pablo smoked his way up the grades and booked a spot in the finals line-up hitting 89 not out against a quality Manly attack at Manly Oval. He followed this with a 60 in the first final, guiding us to a more than competitive total. His assortment of leg-breaks and half trackers broke a few crucial partnerships too. Pablo is a great team man - his positive nature and supportive chat on the field lifts everyone.

It's no secret that this was a frustrating season for **Danny Bhandari**. He started the season as a specialist batsman but finished as a bowling all-rounder. The Bandit took 19 wickets (including 4 in the first innings of the semi-final) missing out on the bowling award by only 2 runs per wicket. When his role in the team is clearly defined Bandit is a great team man, possesses a tough, winning mental attitude and he's certainly a player you'd prefer to play with than against.

Injury prevented **Chris Thomas** from stringing together matches all season. This will always affect the rhythm of a quick bowler. Having said that he made important contributions against Randwick, Penrith and Gordon to ensure we took the points on these days. When fully fit Thommo can tear through any batting order and no one shows more ticker on the field or sings the team song louder. The club will get a full season out of him soon and I hope I'm there to witness the damage when it happens.

Olly Higgins and Roger "Cymbals" Smith contributed enormously to our success and are a perfect example of how competition for places in the team brings out the best in players and ultimately the team's performance. At the start of the season the selectors could barely split the two for the wicket-keeping position. Olly held the spot for the first 6 rounds however Cymbals' forced his way in with impressive performances in third grade. After taking a couple of rounds to settle in, Cymbals pulled off some spectacular catches to break crucial partnerships against Campbelltown and Manly, turning these matches our way. A constant desire to be the best keeper/batsman that they can be will ultimately determine who reaches 1st grade first.


Whenever **Christoph Vonwiller** was called upon he delivered his usual honest accurate seamers to frustrate the opposition batsmen into error. His four wickets against Wests and 29 runs in the Balmain tie were important contributions for the team. Beetle's bowling will be sorely missed if he studies overseas next season.

Other players to have joined us at various stages were **Dave Carson**, **Chelsea Clinton**, **Alfie Langdon**, **Plugger Lockett**, **Neilo** and **Rich Dandy**. Thanks for your contributions.

Finally Id like to thank everyone who supported us during the finals and the lads that provided me with advice, support and encouragement along the way. Although there was no flag, it was still an enjoyable experience.

MARK LEAHY

The 2nd Grade skipper is a very worthy Barr-Turn winner for 2002/03.



MATCH SUMMARIES

2nd Grade 2002/2003

	Grade 2002/2003 Venue		1st Inns of:	Score	Ov.	1st Inns of:	Score	Ov.
1	Petersham	*	Uni.of NSW	8/283	50	Randwick-Petersham	180	45.3
	Oval		Elliott, Michael. R.	113		Bhandari, Danny	4/32	5
			Bhandari,Danny	45		Thomas, Christopher M	2/21	7.3
			Leahy, Mark. C.	35		Hoare, Todd. J.	1/5	2
			Foster, Ian. C.	29		Zehner, Eric. J.W.	1/26	8
	Result:		07-Won on first innings (6	points)				
2	Bankstown		Uni.of NSW	292	104.5	Bankstown	5/293	87
	Oval		Leahy, Mark. C.	88		Zehner, Eric. J.W.	3/54	17
			Hoare, Todd. J.	53		Bedi, Jaideep	1/24	14
			Foster, Ian. C.	41*				
			Zehner, Eric. J.W.	36				
	Result:		10-Loss on first innings (0	points)				
3	Village Green		Uni.of NSW	9/354 d.	92	Sydney University	182	78.4
			Elliott, Michael. R.	164		O'Connor, Mitchell.W.	3/2	5.4
			Hayward, Matthew. W.	89*		Langdon, Andrew.P.	3/55	25
			Hoare, Todd. J.	43		Hayward, Matthew.W.	2/21	14
	Result:		07-Won on first innings (6	points)		•		
4	Village Green		Penrith	9/312 d.	100	Uni.of NSW	4/362	77
			O'Connor, Mitchell.W.	3/71	16	Leahy, Mark.C.	92	
			Thomas, Christopher M	2/76	22	Foster, Ian. C.	82*	
			Cox, Timothy.D.	1/35	19	O'Connor, Mitchell.W.	67*	
			, ,			Bennett, Mark. C.	45	
	Result:		07-Won on first innings (6	points)				
5	Old Kings		Uni.of NSW	269	77.1	Parramatta	208	92.4
	Oval		Hayward, Matthew. W.	138		Bedi, Jaideep	4/35	20
			O'Connor, Mitchell.W.	27		Cox, Timothy.D.	2/42	20.4
			Hamman, Rowan. M.K.	25		Hayward, Matthew. W.	1/24	16
	Result:		07-Won on first innings (6	points)		,		
6	Waitara Oval	*	Uni.of NSW	172	43.1	Northern Districts	3/173	42.1
			Hamman,Rowan.M.K.	52		Bhandari, Danny	1/8	2
			Bhandari, Danny	33		Cox, Timothy.D.	1/23	10
			Cox, Timothy.D.	27		O'Connor, Mitchell.W.	1/38	10
	Result:		07-Won on first innings (6	points)				
7	Village Green		UTS-Balmain	254	94.4	Uni.of NSW	254	82.5
			Cox, Timothy.D.	5/64	33	Cox, Timothy.D.	86*	
			Zehner, Eric. J.W.	2/72	25	Bennett, Mark.C.	35	
			Bhandari, Danny	1/3	1.4	Vonwiller, Christoph.C.	29	
	Result:		08-Tie on first innings (3 p			, 1		
8	Village Green		Uni.of NSW	229	62.1	Western Suburbs	223	72.4
	8		Leahy, Mark.C.	77		Vonwiller, Christoph. C.	4/32	15
			O'Connor,Mitchell.W.	47		O'Connor, Mitchell.W.	2/42	9.2
			Thomas, Christopher. M.	27		Thomas, Christopher. M.	2/79	23
			(2nd Inns):	2/89	21.2		_,.,	
			Selvey-Clinton, Paul. J.	38				
			Bhandari, Danny	30				
	Result:		07-Won on first innings (6					
9	Village Green	*	Uni.of NSW	205	49.2	Hawkesbury	204	43.3
,			Hayward, Matthew. W.	20 3		Bhandari, Danny	3/37	6
			Bennett, Mark. C.	35		Hayward, Matthew. W.	2/37	8.3
			Hoare, Todd. J.	26		Bedi, Jaideep	2/41	10
	Result:		07-Won on first innings (6			2001/juracep	-/ 11	10
	Tacourt.		o, won on mor minings (o	· Pontis)				

10	Hurstville	St.George	399	89	Uni.of NSW	373	88.3
	Oval	Carson, Peter. W.	2/47	5	Hayward, Matthew. W.	155	
		Vonwiller, Christoph. C.	2/71	18	Zehner, Eric. J.W.	73	
		Zehner, Eric. J. W.	2/92	17	Hamman,Rowan.M.K.	66	
		Bedi, Jaideep	2/93	25	,		
	Result:	10-Loss on first innings (0					
11	Rosedale	Uni.of NSW	8/330 d.	91	Fairfield-Lilverpool	231	104.1
	Oval	Hayward, Matthew.W.	106*		Carson, David. J.	3/40	21
		Zehner, Eric. J.W.	93		Zehner, Eric. J.W.	2/20	16
		Carson, David. J.	42		Hayward, Matthew. W.	2/33	15.1
		Hamman,Rowan.M.K.	35		.,	,	
	Result:	07-Won on first innings (6					
12	Village Green	Uni.of NSW	7/386 d.	100	Blacktown	226	60.3
	181 11	O'Connor, Mitchell.W.	111		Hayward, Matthew.W.	3/34	14.3
		Hamman,Rowan.M.K.	94		Bedi, Jaideep	2/14	7
		Hayward, Matthew.W.	41		Thomas, Christopher. M.	2/53	14
		Leahy,Mark.C.	35		Cox, Bradley.S.	1/33	7
		20011971101111101			(2nd Inns):	0/53	17
	Result:	07-Won on first innings (6	points)		,		
13	Village Green	Campbelltown-Camden	190	52.1	Uni.of NSW	5/193	48
	0	Cox,Bradley.S.	7/61	24	O'Connor, Mitchell. W.	85	
		Thomas, Christopher. M.	2/67	14	Bennett, Mark. C.	43	
		Cox, Timothy.D.	1/13	3.1	Cox,Bradley.S.	40	
	Result:	07-Won on first innings (6			, <u>- , </u>		
14	Manly Oval	Uni.of NSW	7/303 d.	100	Manly Warringah	244	67.3
		Carson, Peter. W.	89*		Cox,Bradley.S.	5/68	19.3
		Zehner, Eric. J.W.	50		Zehner, Eric. J.W.	3/20	9
		Hamman,Rowan.M.K.	31		Bedi, Jaideep	1/60	15
		Bhandari, Danny	23*		•		
	Result:	07-Won on first innings (6	points)				
15	Killara Oval	Gordon	169	45	Uni.of NSW	3/171	32.4
		Bhandari,Danny	3/38	8	Hamman, Rowan. M.K.	78	
		Hoare, Todd. J.	2/15	3	Cox,Bradley.S.	65*	
		Cox,Bradley.S.	2/17	9	•		
		Thomas, Christopher. M.	2/20	9			
	Result:	07-Won on first innings (6	points)				
QF	Village Green	Uni.of NSW	261	80.2	Randwick-Petersham	8/264	81.1
		Cox,Bradley.S.	81		Bedi, Jaideep	3/74	25
		O'Connor, Mitchell.W.	60		Carson, Peter. W.	2/18	3
		Carson, Peter. W.	55		Zehner, Eric. J.W.	2/62	14
	Result:	10-Loss on first innings (0	points)				
SF	Allan Boarder	Mosman	122	47.1	Uni.of NSW	101	39.5
	Oval	Bhandari,Danny	4/33	8	O'Connor, Mitchell.W.	34	
		Cox, Timothy.D.	4/38	11.1	Hamman, Rowan. M.K.	27	
		Thomas, Christopher. M.	1/18	9			
		Cox, Bradley. S.	1/20	14			
		(2nd Inns):	141	67.1	(2nd Inns):	130	35.4
		Cox, Bradley. S.	3/24	23	Cox, Bradley.S.	44	
		Cox, Timothy.D.	3/32	14	O'Connor, Mitchell. W.	31	
		Bedi, Jaideep	1/15	6	Hamman,Rowan.M.K.	20	
		Bhandari,Danny	1/15	10.1			
	Result:	13-Outwright loss after tra	iling on fir	st innir	ngs (0 points)		

BATTING

Runs Scored For:	4757	Balls Faced:	7797			
Wickets Lost:	153	4's For:	583			
Average / Wicket:	31.09	6's For:	28			
Balls / Wicket:	50.96	50's For:	22			
Runs / Over:	3.66	100's For:	6			
Highest Score For:	7/386 vs Blacktown (Rd7)					

Lowest Score For: 101 vs Mosman (SF)

ID	Name	Mts	Inn	No	HS		Runs	Avge	4	6	Ct St	RD	RI	50	100
412	Hayward,Matthew.W.	8	8	2	155		615	102.50	77	4	5	-	-	2	3
1325	Elliott,Michael.R.	4	4	-	164		300	75.00	40	10	1	-	1	-	2
1584	O'Connor,Mitchell.W.	14	15	2	111		510	39.23	75	4	7	-	2	3	1
1580	Cox,Bradley.S.	7	8	1	81		273	39.00	39	2	5	-	-	2	-
1322	Hamman,Rowan.M.K.	11.5	12	-	94		454	37.83	66	-	4	-	1	4	-
145	Carson,Peter.W.	7	6	1	89	*	177	35.40	28	-	4	-	-	2	-
1329	Cox,Timothy.D.	8	8	2	86	*	174	29.00	20	1	3	-	-	1	-
1208	Hoare,Todd.J.	5.5	6	-	53		172	28.67	17	-	1	-	2	1	-
1052	Zehner,Eric.J.W.	13	12	1	93		289	26.27	41	2	1	1	-	3	-
1426	Foster,Ian.C.	14	15	4	82	*	271	24.64	36	-	3	-	-	1	-
546	Leahy,Mark.C.	16	18	-	92		432	24.00	54	5	12	-	-	3	-
1527	Bennett,Mark.C.	12	11	-	45		215	19.55	27	-	5	-	1	-	-
1418	Bhandari,Danny	13	14	1	45		222	17.08	27	-	7	-	2	-	-
1519	Bedi,Jaideep	13	11	5	14	*	93	15.50	13	-	6	-	2	-	-
1443	Thomas,Christopher.M.	11.5	8	4	27		53	13.25	5	-	5	-	-	-	-
979	Vonwiller,Christoph.C.	6	6	-	29		47	7.83	4	-	-	-	-	-	-
1498	Higgins,Oliver.W.	5	4	1	9		21	7.00	-	-	5* 1*	-	2*	-	-
1541	Smith,Roger.T.	11	7	3	19	*	26	6.50	3	-	22* 1*	-	3*	-	
	Also Batted:														
144	Carson,David.J.	1	1	-	42		42	42.00	5	-	-	-	-	-	-
1585	Selvey-Clinton,Paul.J.	1	2	-	38		40	20.00	5	-	-	-	-	-	-
1336	Langdon,Andrew.P.	3	2	-	8		8	4.00	-	-	1	-	-	-	-
1525	Lockett,Benjamin.M.	1	1	-	4		4	4.00	1	-	-	-	-	-	-
1321	Neilan,Andrew.M.	1	1	-	0		0	0.00	-	-	1* -	-	-	-	-
1590	Dandy,Richard	0.5	-	-	-		-	-	-	-	-	-	-	-	-
	Difference						-5								

Extras 324

note: MW Hayward's average of 102.50 is a new club record

^{*}denotes dismissals taken as wicket keeper

BOWLING

	2nd	Grade	2002	/2003
--	-----	-------	------	-------

Runs Scored Against:	4072	Balls Bowled:	7807
Wickets Taken:	165	4's Against:	434
Average / Wicket:	24.68	6's Against:	26
Balls / Wicket:	47.32	5wi for:	3
Runs / Over:	3.13	10wm For:	0
TT: -1 A:	200 Ct	Canna (D 110)	

Highest Score Against: 399 vs St.George (Rd10)

Lowest Score Against: 122 vs Mosman (SF)

LOW	est score riganist.	122 V	<i>3</i> 1 V1 C	,51110	111 (51)									
ID	Name	О	M	W	R	Avge	Wd	Nb	4	6	B/W	R/O	Best	5wi
1580	Cox,Bradley.S.	108	42	19	252	13.26	3	1	29	-	34.47	2.31	7 / 61	2
1418	Bhandari,Danny	85.5	16	19	297	15.63	10	-	29	2	27.63	3.39	4/32	-
1329	Cox, Timothy.D.	136	37	18	324	18.00	5	7	31	2	46.06	2.34	5 / 64	1
979	Vonwiller, Christoph.C.	76	21	9	213	23.67	2	1	26	-	51.00	2.78	4 / 32	-
412	Hayward, Matthew.W.	113	36	11	279	25.36	3	-	35	-	62.00	2.45	3 / 34	-
1519	Bedi,Jaideep	195	59	18	540	30.00	2	-	60	10	65.17	2.76	4 / 35	-
1336	Langdon,Andrew.P.	56	10	5	165	33.00	1	-	21	2	67.40	2.94	3 / 55	-
1052	Zehner,Eric.J.W.	189	41	18	607	33.72	9	11	68	-	64.11	3.16	3 / 20	-
1584	O'Connor,Mitchell.W.	118	19	13	459	35.31	-	-	59	2	54.62	3.88	3/2	-
1443	Thomas, Christopher. M.	156	29	15	560	37.33	5	11	57	2	63.67	3.52	2 / 20	
	Also Bowled:													
1208	Hoare,Todd.J.	5	0	3	20	6.67	1	-	2	-	10.33	3.87	2 / 15	-
144	Carson, David. J.	21	6	3	40	13.33	1	-	4	-	42.33	1.89	3 / 40	-
145	Carson,Peter.W.	17	1	5	111	22.20	-	-	9	6	20.40	6.53	2 / 18	-
1325	Elliott,Michael.R.	3	0	0	9	-	-	-	1	-	-	3.00	0/9	-
1525	Lockett,Benjamin.M.	7	0	0	40	-	8	-	3	-	-	4.80	0 / 40	-
	Difference				4									
	Byes				57									
					_									

Leg Byes 95

$\underline{PARTNERSHIPS}$

2nd Grade 2002/2003

Wkt	Rd	Opp.	Bat 1	Sc.	Bat 2	Sc.	P/S	In
1st	2	Bankstown	Hoare,Todd.J.	53	Leahy,Mark.C.	88	119	1
1st	1	Randwick-Petersham	Leahy, Mark.C.	35	Bhandari,Danny	45	81	1
1st	12	Blacktown	Leahy, Mark.C.	35	Hamman,Rowan.M.K.	94	59	1
1st	4	Penrith	Bhandari,Danny	20	Leahy, Mark.C.	92	57	1
1st	8	Western Suburbs	Bhandari,Danny	30	Selvey-Clinton,Paul.J.	38	51	2
2nd	4	Penrith	Hoare,Todd.J.	36	Leahy,Mark.C.	92	88	1
3rd	15	Gordon	Hamman,Rowan.M.K.	78	Cox,Bradley.S.	65*	116	1
3rd	13	Campbelltown-Camden	Cox,Bradley.S.	40	Bennett, Mark. C.	43	68	1
4th	12	Blacktown	Hamman,Rowan.M.K.	94	O'Connor, Mitchell.W.	111	93	1
4th	QF	Randwick-Petersham	O'Connor, Mitchell.W.	60	Cox,Bradley.S.	81	78	1
4th	3	Sydney University	Hoare,Todd.J.	43	Elliott,Michael.R.	164	73	1
5th	4	Penrith	Foster, Ian. C.	82*	O'Connor, Mitchell.W.	67*	143*	1
5th	1	Randwick-Petersham	Foster, Ian. C.	29	Elliott,Michael.R.	113	120	1
5th	8	Western Suburbs	O'Connor, Mitchell.W.	47	Leahy,Mark.C.	77	88	1
5th	13	Campbelltown-Camden	O'Connor, Mitchell.W.	85	Foster, Ian. C.	7*	87	1
5th	12	Blacktown	Foster, Ian. C.	32	O'Connor, Mitchell. W.	111	67	1
5th	9	Hawkesbury	Bennett, Mark. C.	35	Hayward, Matthew.W.	77	57	1
6th	3	Sydney University	Elliott,Michael.R.	164	Hayward, Matthew. W.	89*	161#	1
6th	QF	Randwick-Petersham	Cox,Bradley.S.	81	Carson, Peter. W.	55	105	1
6th	10	St.George	Hamman,Rowan.M.K.	66	Hayward, Matthew. W.	155	89	1
6th	7	UTS-Balmain	Bennett, Mark. C.	35	Cox, Timothy.D.	86*	77	1
6th	6	Northern Districts	Hamman,Rowan.M.K.	52	Cox, Timothy.D.	27	74	1
6th	12	Blacktown	O'Connor,Mitchell.W.	111	Hayward, Matthew.W.	41	73	1
7th	11	Fairfield-Lilverpool	Zehner,Eric.J.W.	93	Hayward, Matthew. W.	106*	167#	1
7th	14	Manly Warringah	Zehner, Eric. J.W.	50	Carson, Peter.W.	89*	90	1
7th	2	Bankstown	Zehner, Eric. J. W.	36	Foster, Ian. C.	41*	56	1
8th	10	St.George	Zehner,Eric.J.W.	73	Hayward, Matthew. W.	155	172#	1
8th	14	Manly Warringah	Carson, Peter. W.	89*	Bhandari,Danny	23*	66*	1
9th	7	UTS-Balmain	Vonwiller, Christoph. C.	29	Cox,Timothy.D.	86*	48	1
10th	5	Parramatta	Hayward, Matthew.W.	138	Thomas, Christopher. M.	11*	77	1
10th	3	Sydney University	Hayward, Matthew.W.	89*	Thomas, Christopher M	3*	52*	1

[#] new dub record

Analysis By Wicket

Wkt	Inn	No	Runs	Avge
1st	19	0	630	33.16
2nd	19	0	344	18.11
3rd	18	0	475	26.39
4th	18	1	568	33.41
5th	17	1	704	44.00
6th	16	1	684	45.60
7th	15	0	493	32.87
8th	15	2	456	35.08
9th	13	2	173	15.73
10th	11	1	230	23.00



Rookie of the Year in 2002/03, Mitch O'Connor, sends down one of those leg breaks that show so much potential in the PG game vs Randwick at the VG.

Mitch had a very good debut season getting a couple of games in 1sts and being the stand out 2^{nd} Grade batsman by season's end.

THIRD GRADE REPORT

Following the winter sabbatical, premature retirements, football commitments, and travel adventures, the sifting of available talent began in earnest on the usual August Sunday mornings. Along with the familiar faces there were both notable absentees and fresh new talent. Without a win since being entrenched in the top 4 in December 2001 the new season was a much-anticipated opportunity to freshen up the squad and embark with a new and at the captains bequest "attacking" attitude.

In many ways pre-season training was missing crucial aspects from previous more successful campaigns and this proved to be an Achilles heel to this side and possibly a number of others. In many ways fielding & fitness have not been as vigorously pursued since Livo's reign as club coach and the military training regime of his sidekick "Jumping Jim". Pre-season for grades 3-5 predominantly consisted of work in the nets and little else, time to have a look at some new players and seasoned campaigners to awake from a lazy winter slumber with a role of the underused shoulder or a tentative prop onto the left (or right for those standing on the wrong side) toes. One of the most (if not the most) important components of a successful team appeared lost and forgotten, and for this the captains must take personal responsibility. As we preached our desire to assist in the grooming of the youth toward the allure of success, we failed at the initial hurdle. Eleven players bounding around and enjoying themselves in the field for 5 hours (rather than 2) is a necessity and one born from hard work and stimulating training techniques. Of course every successful team needs desire and teamwork from each and every player, and a leader who is capable of devotion and example, but it also needs a solid base in all aspects of the game. Although at times there were some excellent individual efforts, our fielding was ordinary with great repetition. Mention must be made of exceptional performances at times from Chris Britton, Richard Dandy, and Roger Smith, but unfortunately as a team these were exceptions to the norm. The ability of a fielding team to take that difficult catch or make that save at a pivotal moment is the one that changes matches from close losses (and even big ones) to narrow or comprehensive victories. In a season of only four wins, there are a number of games that stick coherently in the memory banks where that crucial catch from a matchwinner on zero, or a misfield letting off the pressure were in all possibility the difference between winning and losing - and that is without contemplating the result of a wayward bowling spell or a string of poor strokes. There is one thing that we must do better both before and during season 2003/2004 - FIELD, CATCH, FIELD, CATCH, & MORE FIELDING & CATCHING. It will make the difference.

Having laboured intensely in the previous paragraph over the inadequacy of our fielding performances, the tone for the season was set in our first game against Randwick/Petersham. Chasing a modest total of 207 we struggled to reach 140 on probably the flattest home track of the season and to say that we were disappointed was an understatement. Our season approach to play "attacking and positive cricket" was thrown out the window during a single session of self-strangulation. As the season progressed we rallied time and again into winning positions – usually the result of our superior talent over our oppositions hard work hard work, only to find ourselves exposed, time and again cold and naked, as an average team of overachievers swindled our six points away. Parramatta, Penrith, Bankstown, ND's, Hawkesbury, Fairfield, Manly, & Gordon all managed to grind out the points when they should have been made our own. Fine victories over St George and Balmain (even after Alf went for 4 sixers' in an over), two of the top four at the time, failed to rally our season, with inconsistent batting and bowling a virus that we couldn't shake off.

Given all of the above, we had a fine group of people playing in $3^{\rm rd}$ grade last season and some excellent performances. A number of new players as well as seasoned campaigners managed to turn in performances of note. We welcomed Scott "Harbour" "Beau" Bridges to the club this year and his all round performances were excellent. Terribly under bowled at times but one hundred, a couple of big half centuries, and a spell of 5/30 with the ball against Campbelltown (unfortunately our chase of

120 odd was washed out) bode well for future seasons. Earlier scores in 4th and 5th grade added to a fine season. Our young English import Paul "Chelsea" Clinton who played the most games for 3rd grade in the season made valuable contributions with both bat and ball. Ben "Plugger" Lockett and Alfie "Neon" Langdon were our most consistent performers with the ball, although off-field injury robbed the side of much of Alfie's mercurial talent with the ball and "performing" in the field. Greg "Groggles" Dennis toiled for much of the year only to find some lost rhythm in the final matches of the season managing to bowl one of the better bouncers I have seen in quite a while at an accomplished ex first grader. Cameo performances from the talented Pete Carson, Brad Cox, and Mark Bennett were a joy to watch when on song. Our visitor from the midlands Richard Dandy also played some elegant (but far too short) innings. He may now take up "cutting the sambos" of his younger countryman in a bid to find some allusive concentration, although his effortless slips catching was a joy to watch – especially for Plugger. We saw too little of Joost, but his line bowling was often impeccable and above 3rd grade standard. The surprise packet of the year was Pete "Jerry" Maguire, who played the last handful of games to be found unplayable by teams including Manly (premiers), only to be overlooked (when eligible) for the 5th grade semi's. Jerry's control and movement proved a handful for many and will undoubtedly do so in the future. A fine 80 odd when opening against Manly proved Ollie has will and metal when switched on.

Our finest hour was at the Light Brigade for our end-of-season piss-up when many antidotes of missed opportunities and maybe some future successes were bandied about at the same rate as the Carlton Draught's. Although our season was a great disappointment, was felt personally by all who played, the spirit and camaraderie was always apparent. The following players also played 3rd grade and contributed during the season and all of whom I look forward to playing some better cricket with in the future: Mick "Porno" Mag, Christoph "Beetle" Vonwiller, Sandeep Chandra, Chris "Jam'n'Scones" Jamieson, Tristan Thomson, Brett "Charles" Bannerman, Liam Dunthorne, Chris Britton, Jaideep Bedi, Roger Smith, Disco, Dave Carson, David Ross, and fielding assistance from Ollie's brother and Gerb's. We all can and should do better and will hopefully have many future opportunities.

I have reserved special mention for Mike Gregg, who after a fine career played his final grade game for the club in Round 15 against Gordon and celebrated with a wicket in his first over. Greggy - a true gentlemen, a fine bowler and competitor, with a fabulous sense of humour, and always pleasure to play cricket and have a beer with after. Greggy, you will not enjoy me saying it, but on behalf of the club we thank you for what you brought to the club and to us personally, and we will miss having you around. You are always welcome and I'll see you at the pub crawl if not before!

A disappointing season but hopefully hard lessons can finally be learnt.

AJ.

MATCH SUMMARIES

3rd Grade 2002/2003

Rd	d Venue LO 1st Inns of:		Score	Ov.	1st Inns of:	Score	Ov.
1	David Phillips North	Phillips North * Randwick-Petersham		50	Uni.of NSW	138	44.4
		Vonwiller, Christoph. C.	3/42	10	Bedi, Jaideep	35	
		Bedi,Jaideep	2/31	10	Johnson, Andrew. W.	19	
		Dennis, Gregory. M.	2/38	10			
		Bannerman, Brett	1/23	10			
	Result:	10-Loss on first innings (0	points)				
2	David Phillips North	Uni.of NSW	8/290 d.	85	Bankstown	6/294	82
		Bennett, Mark. C.	89		Bannerman, Brett	2/60	16
		Britton, Christopher. M.	69		Selvey-Clinton, Paul. J.	1/25	6
		Selvey-Clinton, Paul. J.	57				

	Result:	10-Loss on first innings (0	points)				
3	Sydney University 2	Uni.of NSW	118	55	Sydney University	7/251 d.	55
		Vonwiller, Christoph. C.	39		Mag,Michael	4/71	16
		Bennett,Mark.C.	26		Vonwiller, Christoph.C.	2/49	16
		Bedi, Jaideep	20		Lockett, Benjamin.M.	1/65	10
		(2nd Inns):	124	50	,		
		Bennett, Mark. C.	45				
		Britton, Christopher. M.	19				
		Vonwiller, Christoph. C.	14				
	Result:	13-Outwright loss after tr	ailing on	first i	nnings (0 points)		
4	Cook Park	Penrith	5/365		Uni.of NSW	211	54.4
		Lockett, Benjamin. M.	3/38	15	Hamman,Rowan.M.K.	100	
		Dennis, Gregory. M.	1/81		Vonwiller, Christoph. C.	34*	
		(2nd Inns):	1/27	11	, 1		
		Dennis, Gregory. M.	1/14	5			
	Result:	10-Loss on first innings (0					
5	David Phillips North	Parramatta	287	83.2	Uni.of NSW	184	61
	1	Lockett, Benjamin. M.	3/103	23	Bridges, Scott. A.	88	
		Bridges, Scott. A.	2/28	11	Britton, Christopher. M.	43	
		Vonwiller, Christoph. C.	2/41		Vonwiller, Christoph.C.	22	
		Mag,Michael	2/56	17.2	, 1		
	Result:	10-Loss on first innings (0					
6	David Phillips North	* Uni.of NSW	136	43.2	Northern Districts	9/137	46.3
	r	Carson, Peter. W.	46		Dixon, James. S.	3/10	10
		Dixon, James. S.	21		Carson, Peter. W.	3/26	10
		Smith,Roger.T.	18*		Mag,Michael	2/28	9.3
	Result:	10-Loss on first innings (0			d d	, -	
7	Ryde Oval	UTS-Balmain	216	50.1	Uni.of NSW	8/220	58
	, , , , , ,	Lockett, Benjamin. M.	4/63	16	Selvey-Clinton, Paul. J.	75	
		Leemhuis, Joost	4/76	21	Johnson, Andrew. W.	48	
		Carson, Peter. W.	1/25	5.1	Dandy,Richard	24	
	Result:	07-Won on first innings (6			<i>y •</i>		
8	Blick Oval	Uni.of NSW	357	81.4	Western Suburbs	299	76.4
		Carson, Peter. W.	153		Carson, Peter. W.	3/62	10
		Higgins, Oliver. W.	40		Langdon, Andrew.P.	3/65	20
		Dennis, Gregory. M.	40		Lockett, Benjamin. M.	2/39	9
		Johnson, Andrew. W.	35		Leemhuis, Joost	1/31	14.4
	Result:	07-Won on first innings (6	points)		,,	•	
9	Bensons Lane 3	* Hawkesbury	9/258	50	Uni.of NSW	121	39.5
		•	2/50	0	Johnson, Andrew. W.	40	
		Lockett, benjamin.ivi.	3/50	8			
		Lockett,Benjamin.M. Langdon,Andrew.P.	3/50 3/57	8 10		31	
		Langdon, Andrew.P.	3/57		Chandra, Sandeep	31	
	Result:	Langdon, Andrew. P. Leemhuis, Joost	3/57 1/32	10		31	
10	Result: David Phillips North	Langdon, Andrew.P.	3/57 1/32	10 10	Chandra, Sandeep	31 215	57.2
10	Result: David Phillips North	Langdon, Andrew.P. Leemhuis, Joost 10-Loss on first innings (0 Uni.of NSW	3/57 1/32 points) 246	10 10	Chandra,Sandeep St.George	215	
10		Langdon, Andrew.P. Leemhuis, Joost 10-Loss on first innings (C Uni. of NSW Bridges, Scott.A.	3/57 1/32 points)	10 10	Chandra,Sandeep St.George Langdon,Andrew.P.	215 5/57	57.2 12.2
10		Langdon, Andrew.P. Leemhuis, Joost 10-Loss on first innings (C Uni. of NSW Bridges, Scott.A. Johnson, Andrew.W.	3/57 1/32 points) 246 101	10 10	Chandra,Sandeep St.George Langdon,Andrew.P. Bannerman,Brett	215	12.2
10		Langdon, Andrew.P. Leemhuis, Joost 10-Loss on first innings (Cuni.of NSW Bridges, Scott.A. Johnson, Andrew.W. Cox, Bradley.S.	3/57 1/32 points) 246 101 51 32	10 10	Chandra,Sandeep St.George Langdon,Andrew.P.	215 5/57 2/28	12.2 9
	David Phillips North Result:	Langdon, Andrew.P. Leemhuis, Joost 10-Loss on first innings (Count. of NSW) Bridges, Scott.A. Johnson, Andrew.W. Cox, Bradley.S. 07-Won on first innings (Count. of NSW)	3/57 1/32 points) 246 101 51 32	10 10 81.4	Chandra,Sandeep St.George Langdon,Andrew.P. Bannerman,Brett	215 5/57 2/28	12.2 9
	David Phillips North	Langdon, Andrew.P. Leemhuis, Joost 10-Loss on first innings (Coun. of NSW) Bridges, Scott.A. Johnson, Andrew.W. Cox, Bradley.S. 07-Won on first innings (Counties of the second s	3/57 1/32 points) 246 101 51 32 5 points)	10 10 81.4 95.2	St.George Langdon,Andrew.P. Bannerman,Brett Cox,Bradley.S.	215 5/57 2/28 2/43	12.2 9 13
	David Phillips North Result:	Langdon, Andrew.P. Leemhuis, Joost 10-Loss on first innings (Cuni.of NSW Bridges, Scott.A. Johnson, Andrew.W. Cox, Bradley.S. 07-Won on first innings (Fairfield-Lilverpool Lockett, Benjamin.M.	3/57 1/32 points) 246 101 51 32 5 points) 299	10 10 81.4 95.2 23.2	St.George Langdon,Andrew.P. Bannerman,Brett Cox,Bradley.S. Uni.of NSW Cox,Bradley.S.	215 5/57 2/28 2/43 218	12.2 9 13
	David Phillips North Result:	Langdon, Andrew.P. Leemhuis, Joost 10-Loss on first innings (Cuni.of NSW Bridges, Scott.A. Johnson, Andrew.W. Cox, Bradley.S. 07-Won on first innings (Fairfield-Lilverpool Lockett, Benjamin.M. Dennis, Gregory.M.	3/57 1/32 points) 246 101 51 32 5 points) 299 4/65	10 10 81.4 95.2 23.2	Chandra,Sandeep St.George Langdon,Andrew.P. Bannerman,Brett Cox,Bradley.S. Uni.of NSW Cox,Bradley.S. Bhandari,Danny	215 5/57 2/28 2/43 218 121	12.2 9 13
	David Phillips North Result:	Langdon, Andrew.P. Leemhuis, Joost 10-Loss on first innings (Cuni.of NSW Bridges, Scott. A. Johnson, Andrew.W. Cox, Bradley.S. 07-Won on first innings (Fairfield-Lilverpool Lockett, Benjamin.M. Dennis, Gregory.M. Carson, Peter.W.	3/57 1/32 2 points) 246 101 51 32 5 points) 299 4/65 2/34 1/18	10 10 81.4 95.2 23.2 12	St.George Langdon,Andrew.P. Bannerman,Brett Cox,Bradley.S. Uni.of NSW Cox,Bradley.S.	215 5/57 2/28 2/43 218 121 28	12.2 9 13
11	David Phillips North Result: David Phillips North	Langdon, Andrew.P. Leemhuis, Joost 10-Loss on first innings (Cuni.of NSW Bridges, Scott.A. Johnson, Andrew.W. Cox, Bradley.S. 07-Won on first innings (Fairfield-Lilverpool Lockett, Benjamin.M. Dennis, Gregory.M.	3/57 1/32 2 points) 246 101 51 32 5 points) 299 4/65 2/34 1/18	10 10 81.4 95.2 23.2 12 5	Chandra,Sandeep St.George Langdon,Andrew.P. Bannerman,Brett Cox,Bradley.S. Uni.of NSW Cox,Bradley.S. Bhandari,Danny	215 5/57 2/28 2/43 218 121 28	12.2 9 13

	i						
		Vonwiller, Christoph. C.	4/36	11.3	Dandy,Richard	62	
		Bhandari,Danny	2/15	9	Selvey-Clinton, Paul. J.	25	
		Langdon, Andrew.P.	2/18	8			
		(2nd Inns):	3/173 d.	47	(2nd Inns):	8/99	27
		Bhandari,Danny	1/33	7	Dandy,Richard	39	
		Vonwiller, Christoph. C.	1/44	11	Bhandari, Danny	16	
	Result:	07-Won on first innings (6	points)				
13	Raby 2	Campbelltown-Camden	166	75.3	Uni.of NSW	1/28	5
		Bridges, Scott. A.	5/30	11	Selvey-Clinton, Paul. J.	10*	
		Maguire,Peter.H.	2/10	10			
		Leemhuis, Joost	2/31	18.3			
		No Play Week 2 Due to R	ain				
	Result:	09-No Result (0 points)					
14	David Phillips North	Uni.of NSW	131	48.5	Manly Warringah	7/249 d.	53
		Selvey-Clinton, Paul. J.	52		Maguire,Peter.H.	3/27	14
		Johnson, Andrew. W.	20		Bridges, Scott. A.	1/31	5
		(2nd Inns):	2/144	43			
		Higgins,Oliver.W.	81*				
		Selvey-Clinton, Paul. J.	27				
	Result:	10-Loss on first innings (0	points)				
15	David Phillips North	* Uni.of NSW	183	47.5	Gordon	8/189	48.3
		Johnson, Andrew. W.	85		Selvey-Clinton, Paul. J.	3/39	10
		Bridges, Scott. A.	30		Lockett, Benjamin. M.	2/40	9
					Gregg, Micheal. J.	1/20	4
	Result:	10-Loss on first innings (0	points)				

BATTING

Runs Scored For:	3079	Balls Faced:	5685
Wickets Lost:	151	4's For:	339
Average / Wicket:	20.39	6's For:	18
Balls / Wicket:	37.65	50's For:	10
Runs / Over:	3.25	100's For:	4
Highest Score For:	357 vs Weste	rn Suburbs (R	d8) #
Lowest Score For:	118 vs Sydne	y University (R	Rd3)

ID	Name	Mts	Inn	No	HS		Runs	Avge	4	6	Ct St	RD	RI	50	100
145	Carson,Peter.W.	4	4	-	153		219	54.75	32	5	1	-	-	-	1
1527	Bennett,Mark.C.	3	4	-	89		160	40.00	20	-	1	-	-	1	-
483	Johnson,Andrew.W.	12	14	2	85		345	28.75	48	1	5	-	-	2	-
1578	Bridges,Scott.A.	12	12	1	101		287	26.09	28	5	3	-	1	1	1
979	Vonwiller,Christoph.C.	6	7	1	39		140	23.33	17	-	2	-	-	-	-
1498	Higgins,Oliver.W.	10	10	1	81	*	186	20.67	22	-	18* 3*	-	1*	1	-
1585	Selvey-Clinton,Paul.J.	14	17	1	75		320	20.00	34	-	2	-	-	3	-
1423	Britton,Christopher.M.	8	9	-	69		165	18.33	24	-	9	-	-	1	-
1541	Smith,Roger.T.	4	4	2	18	*	34	17.00	3	-	7* 2*	-	-	-	-
1590	Dandy,Richard	10.5	13	-	62		215	16.54	26	-	6	-	-	1	-

1590 Dandy,Richard									2* -				
1519 Bedi,Jaideep	3	4	-	35	59	14.75	5	-	2	-	-	-	-
1525 Lockett, Benjamin.M.	14	14	8	16	59	9.83	6	3	1	-	-	-	-
1336 Langdon, Andrew.P.	8	7	3	18	36	9.00	4	1	1	-	-	-	-
1209 Dennis, Gregory. M.	11	10	1	40	79	8.78	11	-	2	-	-	-	-
1549 Leemhuis,Joost	5	4	-	12	21	5.25	3	-	1	-	-	-	-
666 Mohideen, Sohail. A.	4	4	-	9	20	5.00	2	-	1	-	-	-	-
589 Mag, Michael	8	9	2	13 *	26	3.71	2	-	4	-	-	-	-
1581 Dunthorne,John Liam	3	4	-	5	14	3.50	-	-	1	-	-	-	-
1524 Bannerman, Brett	3.5	4	-	8	12	3.00	1	1	1	-	-	-	_
Also Batted:													
1322 Hamman,Rowan.M.K.	0.5	1	-	100	100	100.00	18	-	-	-	-	-	1
1580 Cox, Bradley.S.	2	2	-	121	153	76.50	23	2	1	-	1	-	1
1420 Chandra,Sandeep	1	1	-	31	31	31.00	1	-	-	-	1	-	-
255 Dixon, James. S.	1	1	-	21	21	21.00	1	-	-	-	-	-	-
1418 Bhandari,Danny	2	3	-	28	57	19.00	5	-	3	-	-	-	-
1443 Thomas, Christopher. M.	1.5	2	1	6	11	11.00	1	-	-	-	-	-	-
476 Jameson, Christopher. W.	1.5	1	-	10	10	10.00	-	-	-	-	-	-	-
1535 Thompson, Tristan. J.	2	2	-	14	15	7.50	-	-	-	-	-	-	-
266 Dornan,Nigel.C.	1	1	-	4	4	4.00	1	-	-	-	-	-	-
1230 Retter,Mark.D.	1	1	-	4	4	4.00	-	-	-	-	-	-	-
144 Carson, David. J.	1	1	-	4	4	4.00	-	-	1	-	-	-	-
1550 Maguire,Peter.H.	2	1	-	4	4	4.00	1	-	1	1	-	-	-
1540 Pigg,Micheal.W.	1.5	1	-	2	2	2.00	-	-	-	-	-	-	-
1579 Churcher, Benjamin.J.	1	1	-	0	0	0.00	-	-	4* -	-	-	-	-
1534 Kulkarni,Mayur	1	1	-	0	0	0.00	-	-	-	-	-	-	-
380 Gregg, Micheal. J.	1	1	1	5 *	5	-	-	-	-	-	-	-	-
1513 Ross,David.W.	1	-	-	-	-	-	-	-	-	-	-	-	-
Difference					-1								
Extras					262								

^{*}denotes dismissals taken as wicket keeper

BOWLING

3rd Grade 2002/2003

Runs Scored Against:	3761	Balls Bowled:	6182
Wickets Taken:	133	4's Against:	422
Average / Wicket:	28.28	6's Against:	30
Balls / Wicket:	46.48	5wi for:	2
Runs / Over:	3.65	10wm For:	0

[#] new club record

Highest Score Against:	5/365	vs I	enr	ith (R	d4)								
Lowest Score Against:	129 v	s Bla	ickto	own (]	Rd12)								
ID Name	О	M	W	R	Avge	Wd	Nb	4	6	B/W	R/O	Best	5wi
1578 Bridges,Scott.A.	39.3	8	9	149	16.56	-	-	16	3	26.33	3.77	5/30	1
1336 Langdon, Andrew.P.	94.2	20	16	375	23.44	1	1	35	11	35.50	3.96	5 / 57	1
1549 Leemhuis,Joost	74.1	21	8	209	26.13	7	3	21	2	56.88	2.76	4 / 76	-
979 Vonwiller, Christoph.C.	98.3	19	13	365	28.08	4	3	44	-	46.00	3.66	4/36	-
1524 Bannerman, Brett	42	5	5	142	28.40	2	-	17	-	50.80	3.35	2 / 28	-
1525 Lockett,Benjamin.M.	194	33	26	766	29.46	26	2	98	2	45.92	3.85	4 / 63	-
589 Mag, Michael	99.5	21	9	336	37.33	-	1	43	1	66.67	3.36	4 / 71	-
1209 Dennis, Gregory.M.	141	25	11	513	46.64	23	1	59	2	79.09	3.54	2/34	-
Also Bowled:													
255 Dixon, James. S.	10	4	3	10	3.33	-	1	-	-	20.33	0.98	3 / 10	-
1550 Maguire,Peter.H.	24	9	5	37	7.40	-	-	1	-	28.80	1.54	3 / 27	-
145 Carson, Peter.W.	30.1	6	8	131	16.38	2	-	11	6	22.88	4.30	3 / 26	-
380 Gregg, Micheal. J.	4	0	1	20	20.00	1	-	1	-	25.00	4.80	1 / 20	-
1418 Bhandari,Danny	27	4	4	83	20.75	-	-	6	-	40.50	3.07	2 / 15	-
1585 Selvey-Clinton, Paul.J.	36	4	5	160	32.00	6	3	24	-	45.00	4.27	3 / 39	-
1519 Bedi,Jaideep	35	8	3	105	35.00	1	-	14	1	70.33	2.99	2/31	-
1580 Cox,Bradley.S.	24	6	2	73	36.50	2	-	9	1	73.00	3.00	2 / 43	-
1443 Thomas, Christopher. M.	18	6	1	42	42.00	-	1	5	-	109.00	2.31	1 / 42	-
1513 Ross, David.W.	16	4	1	60	60.00	-	-	12	-	96.00	3.75	1 / 60	-
266 Dornan,Nigel.C.	5	0	0	20	-	-	-	3	-	-	4.00	0 / 20	-
1230 Retter, Mark.D.	1	0	0	12	-	1	1	2	-	-	9.00	0 / 12	-
1423 Britton, Christopher. M.	1	0	0	12	-	-	-	1	1	-	12.00	0 / 12	-
Difference				2									
Byes				41									
Leg Byes 98													

$\underline{PARTNERSHIPS}$

3rd Grade 2002/2003

Wkt	Rd	Орр.	Bat 1	Sc Bat 2	Sc	P/S	Inn
1st	12	Blacktown	Dandy,Richard	62 Selvey-Clinton, Paul. J.	25	90	1
1st	14	Manly Warringah	Selvey-Clinton, Paul. J.	27 Higgins,Oliver.W.	81*	57	2
2nd	4	Penrith	Selvey-Clinton, Paul. J.	21 Hamman, Rowan. M.K.	100	58	1
2nd	14	Manly Warringah	Dandy,Richard	21 Higgins,Oliver.W.	81*	56	2
3rd	2	Bankstown	Selvey-Clinton, Paul. J.	57 Bennett, Mark. C.	89	99	1
3rd	7	UTS-Balmain	Johnson, Andrew. W.	48 Selvey-Clinton, Paul. J.	75	90	1
3rd	11	Fairfield-Lilverpool	Bhandari,Danny	28 Cox,Bradley.S.	121	69	1

3rd	9	Hawkesbury	Johnson, Andrew. W.	40	Chandra, Sandeep	31	68	1
3rd	8	Western Suburbs	Dandy,Richard	28	Johnson, Andrew.W.	35	61	1
3rd	3	Sydney University	Bennett, Mark. C.	26	Bedi, Jaideep	20	51	1
4th	2	Bankstown	Bennett, Mark. C.	89	Britton, Christopher. M.	69	89	1
4th	3	Sydney University	Bennett, Mark. C.	45	Britton, Christopher. M.	19	52	2
5th	15	Gordon	Johnson, Andrew. W.	85	Bridges,Scott.A.	30	113#	1
5th	10	St.George	Johnson, Andrew. W.	51	Bridges,Scott.A.	101	109	1
5th	5	Parramatta	Britton, Christopher. M.	43	Bridges,Scott.A.	88	75	1
5th	11	Fairfield-Lilverpool	Carson, Peter. W.	20	Cox,Bradley.S.	121	50	1
6th	11	Fairfield-Lilverpool	Cox,Bradley.S.	121	Higgins,Oliver.W.	28	75	1
7th	8	Western Suburbs	Higgins,Oliver.W.	40	Carson, Peter. W.	153	125#	1
8th	8	Western Suburbs	Carson, Peter. W.	153	Dennis, Gregory. M.	40	92	1
9th	3	Sydney University	Bannerman, Brett	4	Vonwiller, Christoph. C.	39	32	1
10th	6	Northern Districts	Retter, Mark. D.	4	Smith,Roger.T.	18*	26	1

[#] new dub record

Analysis By Wicket

Wkt	Inn	No	Runs	Avge
1st	18	-	322	17.89
2nd	18	1	324	19.06
3rd	17	1	651	40.69
4th	16	-	319	19.94
5th	16	1	542	36.13
6th	15	-	221	14.73
7th	15	-	228	15.20
8th	15	-	192	12.80
9th	15	3	180	15.00
10th	12	-	100	8.33

FOURTH GRADE REPORT

For the second year in a row Fourth Grade missed out on the finals at the eleventh hour, this time due to the resistance of some unknown UTS Balmain No. 11, who piloted them through to the semis while we pondered our fate and readied ourselves for the Harbour Cruise. Once again we had spent the latter part of the season paying for our earlier sins, and had very nearly pulled off the near impossible via some must-win victories against finals contenders, an outright and the odd bit of help from the weather.

For a change the first half of the season was severely disrupted by player unavailability throughout the club and with 38 players going through the team in the summer we found it difficult to find some rhythm. Significantly, when we and two other sides in the club were in the finals race and some artificial team stability was implemented (sorry AJ), some genuine playing momentum and team spirit developed. I don't know what the answer to this is for the lower grades – perhaps we just accept that it is the nature of the beast and do our best. I do know that the more stable situation under which we played the last four games was more enjoyable and brought the best out in our cricket.

Of the fifteen games we played we could point at three in particular, where we failed to convert winning positions, as the reasons for missing out on "the six" by two points. The Balmain game, a loss by one run chasing 216 in an "agreed" one dayer after being 0-100 after 27 overs, was always going to haunt us, and in both the St George and Fairfield games we butchered good positions by dropping vital catches and failing to adapt to "foreign" batting conditions.

The following blokes had at least five games in the 4ths:

David Jebb – a lot of starts but no hundreds. Same as last season.

It seems that Fourth Grade is the level that **Jim Dixon** has landed in now that he can't put the time into practice that he used to, and we are lucky for that. Having Disco in the side will always make things easier for the team and especially the skipper, whether it is with some astute field placement advice, help with the various off field tasks or beer and well chosen words in the dressing room – not to mention the 300 runs at 30-odd and 20-odd wickets at 16. In reality the captaincy functioned more like a co-operative between Disco and myself this season and I think it worked well. Thanks Disc.

When looking at **Chris Jameson**'s numbers you might say that he was unlucky not to play more 4ths this season and certainly he was in good form when he had a couple of games off before Christmas. However the break and the couple of low scores that followed, coupled with some pressure from below, conspired against him and showed how easily your season can change. As always, Jamo seemed to play better against the better quality opposition.

Sandeep Chandra returned from overseas apparently without missing a cricketing beat and immediately banged off a huge score in 5ths. In a quick visit to 3rds and five subsequent games in 4ths, he showed that he has the technique and temperament to move further up the grades. Hopefully he will be able to play a full season next summer, when his batting should continue to develop and his legspin should be poised to take up the opportunities currently available in the club for this noble art.

Ex-keeper **Chris Britton** joined the side at the halfway point of the season and took a couple of games to settle in but before long showed that he has the potential to be a quality higher grade player. His batting is enhanced by a strong back foot technique and his consistently excellent fielding gave us a lift that we sorely needed in that particular discipline. At the time of writing, work issues and difficulty in getting to practice could see Britto sit next season out, which in a cricket sense would be a real pity as I'm sure his batting is on the verge, perhaps one or two long innings away, of really kicking on.

David Bell had another solid year, which was somewhat disrupted by some games off. This tended to juggle his position in the batting order when perhaps he is most effective at No. 4. Belly is a thinking batsman who is always working on a plan in the middle and gives his wicket away dearly—we could do with a lot more of these!

Michael Pigg started the season well before getting into a trot where unfortunate situations and marginal luck seemed to dog him (on and off the field!). A spell in 5ths saw some runs and confidence return for him but back in 4ths the earlier pattern repeated itself towards the end of the season. Hopefully some more hard work, a bit of luck or at least no bad luck, and some time in the middle will make the difference next season.

Joost Leemhuis found 4th Grade wickets a bit hard to come by early on, probably a consequence of the "first class line" he bowled and the tendency for 4th Graders to try to bat like Matthew Hayden instead of playing straight. Towards the end of the season he succumbed to bowling fuller and on the pegs with good results – his spell against ultimate finalists Manly was high quality and showed that really he was a cut above 4ths. His batting looked like it could produce anything early in the season – "consolidation is not my repertoire" - but never quite lived up to its promised carnage. Joost was a lion-hearted trier and a fine team man and will be missed now that he has returned to Holland.

Nigel Dornan had another good season with both bat and ball. His bowling, be it medium pace, usually into the breeze, or his new string left arm orthodox, was always a great option on the scores of both quality and variety. The highlight was his 6/64 against competition leaders St George, which should have won us the game – and even then his batting nearly did.

Brett Bannerman returned to 4ths from injury and although still not 100%, he became an important part of our attack in the crucial end of season games. Hopefully that blob of scar tissue at the top of his hammy will head permanently south this winter and see him firing in the higher grades next summer.

The last in a long line of offies this season, **Mick Mag** was a consistent performer and a valuable participant in our push into finals contention. Happy to play the cards dealt to him, be it hopping between grades, shifts in the batting order or limited opportunities on seaming wickets, Porno was again the ideal team player. He experienced the horrors with his batting until he opened up a new world and achieved immediate results by giving his spectacles a roost and discovering how clearly that Kookaburra can be seen if you have the right gear.

David Little had "a season of three halves". He was keeping as well as anyone in the early part but suffered a bit with the various selection permutations that came with the erratic bunch of nutters with gloves on inhabiting the club at that time. Then, for the middle part, house-moving considerations took a chunk and a bit of form out of his season, prior to his return for the run to the finals. He made some important contributions with the bat, despite giving us the odd heart flutter with his creed that the ball was there to be hit no matter what the circumstances.

Nick Janzen's appearances were limited by his studies sending him to Canberra, but when he was around he proved that all facets of his game had moved up a level on the previous season. His bowling featured more control while retaining all of its variations and the pressure he was able to put on various middle orders resulted in some excellent numbers. In addition, through hard work outside of club practice, his batting also progressed from being genuine No. 11 stuff to something deserving promotion up the order. Sadly I wasn't able to oblige him this time around due to absolutely everyone in the side being able to bat – not that I was ever short of encouragement from him to do so!

Lachlan Taylor was another who had a foot in two grades and found himself on the receiving end of a lot of selection phone calls. He always acquitted himself well in 4ths, as his numbers reflect, despite

claiming some sort of elder statesman's right to start each spell off with a few "looseners". Has perhaps started replacing a bit of his explosiveness with guile but also bowled some quick overs when the situation demanded it.

Of the many other players who had less than five games in the 4ths, there were two standouts of quite different styles. Firstly **Rob Stark**, who made match winning and statistically astonishing contributions in both of the games he played and took the drop without complaint both times when the club's best interests demanded it. And secondly the slightly less boisterous **Alex Braid**, whose virtually faultless keeping and destructive and mature batting gave us a brief glimpse of a real player of the future.

In closing, thanks to all of the guys who played 4ths this year. The spirit was always great and for the most part we played some very good cricket. To the guys who were in and out of the side, don't despair – we have all had a season like that and it's just a matter of taking that opportunity with one big performance (say, a century or a five for) to stop selectors constantly moving you up and down.

DAVID JEBB



Jebby and Helen catching some more relaxing moments post season 2002/03. The Jebbryson family certainly put in some big ones for the Club last year – something I guess we have just come to expect.

MATCH SUMMARIES

4th Grade 2002/2003

	Venue	LC	1st Inns of:	Score	Ov.	1st Inns of:	Score	Ov.
1	Kensington Oval	*	Uni.of NSW	210	50	Randwick-Petersham	4/211	49
			Dixon, James. S.	58		Dixon, James. S.	2/37	10
			Jameson, Christopher. W.	44		Dornan, Nigel.C.	1/33	9
			Bennett, Mark. C.	23		Mag,Michael	1/44	10
			Bell,David.E.	20				
	Result:		10-Loss on first innings (0	points)				
2	Jensen Park		Bankstown	5/377	85	Uni.of NSW	7/300	97
			Maxwell, Craig.P.	2/72	15	Pigg, Micheal.W.	74	
			Dennis, Gregory. M.	2/88	22	Leemhuis, Joost	49	
			Bridges, Scott. A.	1/87	17	Churcher, Benjamin. J.	44	
						Gerber, Simon. B.H.	29	
	Result:		09-Draw (0 points)					
3	David Phillips North		Uni.of NSW	9/338 d.	89	Sydney University	317	82.2
	_		Bridges, Scott. A.	87		Dennis, Gregory. M.	6/61	20.2
			Thompson, Tristan. J.	78		Maroulis,Jim	2/96	22
			Bell,David.E.	46		Leemhuis, Joost	1/62	21
	Result:		07-Won on first innings (6 points)		.,		
4	David Phillips North		Penrith	264	81.2	Uni.of NSW	4/266	65.3
	•		Leemhuis, Joost	5/70	24	Dandy,Richard	139	
			Dornan, Nigel.C.	3/51		Jebb,David.C.	57	
			Maroulis, Jim	1/38		Pigg,Micheal.W.	36	
	Result:		07-Won on first innings (6			00		
5	Merrylands Oval		Parramatta	5/359 d.	85	Uni.of NSW	8/255	89
	,		Dixon, James. S.	2/45	13	Jameson, Christopher. W.	62	
			Retter, Mark.D.	2/82		Jebb, David.C.	39	
						Dornan, Nigel.C.	32*	
						Retter, Mark.D.	32*	
	Result:		09-Draw (0 points)			,		
6	Asquith Oval	*	Uni.of NSW	79	33	Northern Districts	3/80	22.4
	1		Janzen, Nicholas. R.	14		Taylor,Lachlan.R.	2/19	7
			Dunthorne, John Liam	12		Maguire, Peter. H.	1/12	7
			Maxwell, Craig.P.	12		0 ,	•	
	Result:		10-Loss on first innings (0	points)				
7	David Phillips North		_	_	60	Uni.of NSW	215	60
	•		Dornan, Nigel.C.	2/47		Jebb,David.C.	49	
			Janzen, Nicholas. R.	2/53		Jameson, Christopher. W.	47	
	Result:		10-Loss on first innings (0			, ,		
8	David Phillips North		Western Suburbs	95	43	Uni.of NSW	3/97 d.	31
	1		Taylor, Lachlan. R.	3/38	9	Jebb,David.C.	49*	
			Dornan, Nigel. C.	2/12	7	Dunthorne, John Liam	29*	
			Maguire,Peter.H.	2/22	10	,,		
			(2nd Inns):	9/180 d.	66	(2nd Inns):	6/183	23
			Janzen, Nicholas. R.	3/36	16	Braid, Alexander.R.	64*	
			Dornan, Nigel.C.	3/46		Dixon, James. S.	45	
			Mag,Michael	2/52		Jebb,David.C.	41	
	Result:		01-Outright win after lead				11	
9	David Phillips North	*	Hawkesbury	106		Uni.of NSW	3/107	32.3
,	Zaria Immpo month		Stark,Robert.W.	4/25		Dixon, James. S.	46*	J J
			lanzen Micholas R	7/8	3 /	Dell David E	/ / "	
			Janzen, Nicholas. R. Dixon, James. S.	2/8 1/2	2	Bell,David.E.	22*	

10	Cahill Park	St.George	208	77	Uni.of NSW	170	67.3
		Dornan, Nigel. C.	6/64	24	Bell,David.E.	52	
		Dixon, James. S.	2/18	11	Little, David. A.	32	
	Result:	10-Loss on first innings (0	points)				
11	Fairfield Oval	Fairfield-Lilverpool	221	89.4	Uni.of NSW	128	54
		Dixon, James. S.	4/20	12	Mag,Michael	36	
		Janzen, Nicholas. R.	2/71	18	Leemhuis, Joost	27	
		Mag,Michael	2/72	24			
	Result:	10-Loss on first innings (0	points)				
12	David Phillips North	Blacktown	140	40.4	Uni.of NSW	3/143 d.	40
		Dixon, James. S.	5/31	10.4	Jebb,David.C.	65	
		Leemhuis, Joost	3/53	17	Chandra, Sandeep	51	
		Bannerman, Brett	2/43	13	_		
		(2nd Inns):	214	42.2	(2nd Inns):	8/196	42
		Janzen, Nicholas. R.	4/66	14	Dixon, James. S.	60*	
		Mag, Michael	2/40	9.2	Chandra, Sandeep	38	
		Bannerman,Brett	2/40	7	Britton, Christopher. M.	38	
	Result:	07-Won on first innings (6	points)		•		
13	David Phillips North	Uni.of NSW	9/301 d.	80	Campbelltown-Camden	162	53.1
	_	Jebb,David.C.	70		Stark,Robert.W.	7/54	18.1
		Britton, Christopher. M.	44		Bannerman, Brett	2/33	14
		Dixon, James. S.	43		Dixon, James. S.	1/27	9
		Fleming, Talaesen	38				
					(2nd Inns):	5/138	31.5
					Dixon, James. S.	2/48	12
					Stark,Robert.W.	1/18	9
	Result:	07-Won on first innings (6	points)				
14	Graham Reserve	Manly Warringah	173	51.5	Uni.of NSW	7/177	74
		Leemhuis, Joost	3/21	12	Britton, Christopher. M.	46	
		Mag,Michael	2/25	7.5	Bell,David.E.	46	
		Dixon, James. S.	2/40	9	Jebb,David.C.	35	
		Bannerman, Brett	2/47	15			
	Result:	07-Won on first innings (6	points)				
15	Chatswood Oval *	Uni.of NSW	90	33.2	Gordon	78	47
		Day, James	34*		Vonwiller, Christoph. C.	5/4	10
		Little, David. A.	14		Leemhuis, Joost	2/10	10
					Bannerman, Brett	2/16	6
					Day, James	1/8	4
	Result:	07-Won on first innings (6	points)				

BATTING

Runs Scored For:	3255	Balls Faced:	5869
Wickets Lost:	127	4's For:	376
Average / Wicket:	25.63	6's For:	13
Balls / Wicket:	46.21	50's For:	12
Runs / Over:	3.33	100's For:	1
Highest Score For:	9/338 vs Sydne	y University((Rd3)
Lowest Score For:	79 vs Northern	Districts (Rd	l6)

st Score For:	79 vs Northern Districts (Rd6)														
Name	Mts	Inn	No	HS		Runs	Avge	4	6	Ct	St	RD	RI	50	100
Janzen,Nicholas.R.	7	4	3	17	*	33	33.00	1	-	4		-	-	-	-
Dixon,James.S.	12	13	3	60	*	327	32.70	36	6	2		-	3	2	-
Jameson,Christopher.W.	6.5	7	-	62		218	31.14	18	1	2		-	-	1	-
Jebb,David.C.	15	17	1	70		495	30.94	59	1	8		-	-	3	-
Bell,David.E.	11	12	2	52		276	27.60	33	-	5		-	-	1	-
Britton,Christopher.M.	6	7	1	46		151	25.17	18	-	7		-	1	-	-
Chandra,Sandeep	5	6	-	51		144	24.00	13	-	7		-	-	1	-
Dunthorne,John Liam	4	5	2	29	*	71	23.67	9	-	-		-	1	-	-
Dornan,Nigel.C.	9	5	2	32	*	69	23.00	8	-	1		-	-	-	-
Leemhuis,Joost	8	7	-	49		110	15.71	16	-	4		-	2	-	-
Mag,Michael	7	7	2	36		74	14.80	9	-	3		-	1	-	-
Pigg,Micheal.W.	11.5	13	-	74		171	13.15	25	1	1		-	1	1	-
Little,David.A.	8	7	1	32		69	11.50	9	1	10*	3*	-	2*	-	-
Kulkarni,Mayur	3.5	4	1	20	*	32	10.67	2	-	-		-	-	-	-
Bannerman,Brett	5.5	4	2	12	*	15	7.50	1	-	-		1	-	-	-
Taylor,Lachlan.R.	6.5	6	-	12		39	6.50	4	-	1		1	-	-	
Also Batted:															
Dandy,Richard	1	1	-	139		139	139.00	21	1	-		-	-	-	1
Thompson, Tristan. J.	1	1	-	78		78	78.00	10	-	-		-	-	1	-
Bridges,Scott.A.	2	2	-	87		112	56.00	18	1	1*	-	-	-	1	-
Churcher,Benjamin.J.	1	1	-	44		44	44.00	8	-	1*	-	-	-	-	-
Fleming, Talaesen	2	2	-	38		53	26.50	10	-	1		-	-	-	-
Bennett,Mark.C.	1	1	-	23		23	23.00	2	-	-		-	-	-	-
Maroulis,Jim	2	1	-	20		20	20.00	3	-	2		-	-	-	-
Smith,Roger.T.	2	1	-	19		19	19.00	4	-	3*	-	-	1*	-	-
Gerber,Simon.B.H.	2	2	-	29		33	16.50	6	-	-		-	-	-	-
Maxwell,Craig.P.	3	3	1	14		30	15.00	4	-	1		-	-	-	-
Beach,Adam.M.	2	2	-	14		25	12.50	2	-	-		-	-	-	-
Vonwiller,Christoph.C.	1	1	-	6		6	6.00	1	-	-		-	-	-	-
Plunkett-Cole,Matthew	2.5	3	-	8		13	4.33	2	-	1		-	-	-	-
	Name Janzen,Nicholas.R. Dixon,James.S. Jameson,Christopher.W. Jebb,David.C. Bell,David.E. Britton,Christopher.M. Chandra,Sandeep Dunthorne,John Liam Dornan,Nigel.C. Leemhuis,Joost Mag,Michael Pigg,Micheal.W. Little,David.A. Kulkarni,Mayur Bannerman,Brett Taylor,Lachlan.R. Also Batted: Dandy,Richard Thompson,Tristan.J. Bridges,Scott.A. Churcher,Benjamin.J. Fleming,Talaesen Bennett,Mark.C. Maroulis,Jim Smith,Roger.T. Gerber,Simon.B.H. Maxwell,Craig.P. Beach,Adam.M. Vonwiller,Christoph.C.	Janzen,Nicholas.R. Dixon,James.S. Jameson,Christopher.W. Jebb,David.C. Bell,David.E. Britton,Christopher.M. Chandra,Sandeep Dunthorne,John Liam Dornan,Nigel.C. Jeemhuis,Joost Mag,Michael Pigg,Micheal.W. Little,David.A. Kulkarni,Mayur Bannerman,Brett Taylor,Lachlan.R. Also Batted: Dandy,Richard Thompson,Tristan.J. Bridges,Scott.A. Churcher,Benjamin.J. Fleming,Talaesen Bennett,Mark.C. Maroulis,Jim Smith,Roger.T. Gerber,Simon.B.H. Maxwell,Craig.P. Beach,Adam.M. Vonwiller,Christoph.C. 12 Beb,James.S. 7 Description Bennett,Mark.C. 11 Bridges,Scott.A. 22 Beach,Adam.M. 23 Beach,Adam.M. 24 Vonwiller,Christoph.C. 15 Beb,James.S. 12 Bennett,Mark.C. 14 Bridges,Scott.A. 25 Beach,Adam.M. 26 Beach,Adam.M. 27 Beach,Adam.M. 28 Beach,Adam.M. 29 Beach,Adam.M. 20 Beach,Adam.M. 20 Beach,Adam.M. 20 Beach,Adam.M. 20 Beach,Adam.M. 20 Beach,Adam.M. 20 Beach,Adam.M. 21 Bridges,Christoph.C.	NameMtsInnJanzen,Nicholas.R.74Dixon,James.S.1213Jameson,Christopher.W.6.57Jebb,David.C.1517Bell,David.E.1112Britton,Christopher.M.67Chandra,Sandeep56Dunthorne,John Liam45Dornan,Nigel.C.95Leemhuis,Joost87Mag,Michael77Pigg,Micheal.W.11.513Little,David.A.87Kulkarni,Mayur3.54Bannerman,Brett5.54Taylor,Lachlan.R.6.56Also Batted:01Dandy,Richard11Thompson,Tristan.J.11Bridges,Scott.A.22Churcher,Benjamin.J.11Fleming,Talaesen22Bennett,Mark.C.11Maroulis,Jim21Smith,Roger.T.21Gerber,Simon.B.H.22Maxwell,Craig.P.33Beach,Adam.M.22Vonwiller,Christoph.C.11	Name Mts Inn No Janzen,Nicholas.R. 7 4 3 Dixon,James.S. 12 13 3 Jameson,Christopher.W. 6.5 7 - Jebb,David.C. 15 17 1 Bell,David.E. 11 12 2 Britton,Christopher.M. 6 7 1 Chandra,Sandeep 5 6 - Dunthorne,John Liam 4 5 2 Dornan,Nigel.C. 9 5 2 Leemhuis,Joost 8 7 - Mag,Michael 7 7 2 Pigg,Micheal.W. 11.5 13 - Little,David.A. 8 7 1 Kulkarni,Mayur 3.5 4 1 Bannerman,Brett 5.5 4 2 Taylor,Lachlan.R. 6.5 6 - Also Batted: 1 1 - Dandy,Richard 1	Name Mts Inn No HS Janzen,Nicholas.R. 7 4 3 17 Dixon, James.S. 12 13 3 60 Jameson, Christopher.W. 6.5 7 - 62 Jebb, David.C. 15 17 1 70 Bell, David.E. 11 12 2 52 Britton, Christopher.M. 6 7 1 46 Chandra, Sandeep 5 6 - 51 Dunthorne, John Liam 4 5 2 29 Dornan, Nigel.C. 9 5 2 32 Leemhuis, Joost 8 7 - 49 Mag, Michael 7 7 2 36 Pigg, Micheal.W. 11.5 13 - 74 Little, David.A. 8 7 1 32 Kulkarni, Mayur 3.5 4 1 20 Bannerman, Brett 5.5 4<	Name Mts Inn No HS Janzen,Nicholas.R. 7 4 3 17 * Dixon,James.S. 12 13 3 60 * Jameson,Christopher.W. 6.5 7 - 62 Jebb,David.C. 15 17 1 70 Bell,David.E. 11 12 2 52 Britton,Christopher.M. 6 7 1 46 Chandra,Sandeep 5 6 - 51 Dunthorne,John Liam 4 5 2 29 * Dornan,Nigel.C. 9 5 2 32 * Leemhuis,Joost 8 7 - 49 * Mag,Michael 7 7 2 36 Pigg,Micheal.W. 11.5 13 - 74 Little,David.A. 8 7 1 32 Kulkarni,Mayur 3.5 4 1 20	Name Mts Inn No HS Runs Janzen,Nicholas.R. 7 4 3 17 * 33 Dixon,James.S. 12 13 3 60 * 327 Jameson,Christopher.W. 6.5 7 - 62 218 Jebb,David.C. 15 17 1 70 495 Bell,David.E. 11 12 2 52 276 Britton,Christopher.M. 6 7 1 46 151 Chandra,Sandeep 5 6 - 51 144 Dunthorne,John Liam 4 5 2 29 * 71 Dornan,Nigel.C. 9 5 2 32 * 69 Leemhuis,Joost 8 7 - 49 110 Mag,Michael 7 7 2 36 74 Pigg,Micheal.W. 11.5 13 - 74 171 Little,David.A. 8 <td< td=""><td>Name Mts Inn No HS Runs Avge Janzen,Nicholas.R. 7 4 3 17 * 33 33.00 Dixon,James.S. 12 13 3 60 * 327 32.70 Jameson,Christopher.W. 6.5 7 - 62 218 31.14 Jebb,David.C. 15 17 1 70 495 30.94 Bell,David.E. 11 12 2 52 276 27.60 Britton,Christopher.M. 6 7 1 46 151 25.17 Chandra,Sandeep 5 6 - 51 144 24.00 Dunthorne,John Liam 4 5 2 29 * 71 23.67 Dornan,Nigel.C. 9 5 2 32 * 69 23.00 Leemhuis,Joost 8 7 - 49 110 15.71 Mag,Michael 7 7 2 36</td><td>Name Mts Inn No HS Runs Avge 4 Janzen,Nicholas.R. 7 4 3 17 * 33 33.00 1 Dixon,James.S. 12 13 3 60 * 327 32.70 36 Jameson,Christopher.W. 6.5 7 - 62 218 31.14 18 Jebb,David.C. 15 17 1 70 495 30.94 59 Bell,David.E. 11 12 2 52 276 27.60 33 Britton,Christopher.M. 6 7 1 46 151 25.17 18 Chandra,Sandeep 5 6 - 51 144 24.00 13 Dunthorne,John Liam 4 5 2 29 * 71 23.67 9 Dornan,Nigel.C. 9 5 2 32 * 69 23.00 8 Leemhuis,Joost 8 7 2<td>Name Mts Inn No HS Runs Avge 4 6 Janzen,Nicholas.R. 7 4 3 17 * 33 33.00 1 - Dixon,James.S. 12 13 3 60 * 327 32.70 36 6 Jameson,Christopher.W. 6.5 7 - 62 218 31.14 18 1 Jebb,David.C. 15 17 1 70 495 30.94 59 1 Bell,David.E. 11 12 2 52 276 27.60 33 - Britton,Christopher.M. 6 7 1 46 151 25.17 18 - Chandra,Sandeep 5 6 - 51 144 24.00 13 - Dunthorne,John Liam 4 5 2 29 * 71 23.67 9 - Demnthorne,John Liam 4 5 2 2</td><td>Name Mts In No HS Runs Avge 4 6 Ct Janzen,Nicholas.R. 7 4 3 17 * 33 33.00 1 - 4 Dixon,James.S. 12 13 3 60 * 327 32.70 36 6 2 Jameson,Christopher.W. 6.5 7 - 62 218 31.14 18 1 2 Jebb,David.C. 15 17 1 70 495 30.94 59 1 8 Bell,David.E. 11 12 2 52 276 27.60 33 - 5 Britton,Christopher.M. 6 7 1 46 151 25.17 18 - 7 Chandra,Sandeep 5 6 - 51 144 24.00 13 - 7 Dunthorne,John Liam 4 5 2 29 * 7 1 23</td></td></td<> <td>Name Mts In No HS Runs Avge 4 6 Ct 9t Janzen,Nicholas,R. 7 4 3 17 * 33 33.00 1 - 4 2 Dixon,James,S. 12 13 3 60 * 327 32.70 36 6 2 Jameson,Christopher,W. 6.5 7 - 62 218 31.14 18 1 2 Jebb,David,C. 11 12 2 52 276 27.60 33 - 5 Bell,David,E. 11 12 2 52 276 27.60 33 - 5 Britton,Christopher,M. 6 7 1 46 151 25.17 18 - 7 Chandra,Sandeep 5 6 - 51 144 24.00 13 - 7 Dunthorne,John Liam 4 5 2 29 * 7<td>Name Mts Inn No HS Runs Avge 4 Ct St RD Janzen,Nicholas.R. 7 4 3 17 * 33 33.00 1 - 4 - Dixon,James.S. 12 13 3 60 * 327 32.70 36 6 2 - Jameson,Christopher.W. 6.5 7 - 62 218 31.14 18 1 2 - - Jebb,David.C. 11 12 2 52 276 27.60 33 - 7 -<</td><td>Name Mts Inn No HS Runs Avge 4 6 Ct 81 R Janzen,Nicholas.R. 7 4 3 17 * 33 33.00 1 - 4 - - - - - 4 -<td>Name Mts Inn No HS Rums Avge 4 6 Ct 5 R 10 1 Janzen,Nicholas.R. 7 4 3 17 * 33 33.00 1 - 4 -</td></td></td>	Name Mts Inn No HS Runs Avge Janzen,Nicholas.R. 7 4 3 17 * 33 33.00 Dixon,James.S. 12 13 3 60 * 327 32.70 Jameson,Christopher.W. 6.5 7 - 62 218 31.14 Jebb,David.C. 15 17 1 70 495 30.94 Bell,David.E. 11 12 2 52 276 27.60 Britton,Christopher.M. 6 7 1 46 151 25.17 Chandra,Sandeep 5 6 - 51 144 24.00 Dunthorne,John Liam 4 5 2 29 * 71 23.67 Dornan,Nigel.C. 9 5 2 32 * 69 23.00 Leemhuis,Joost 8 7 - 49 110 15.71 Mag,Michael 7 7 2 36	Name Mts Inn No HS Runs Avge 4 Janzen,Nicholas.R. 7 4 3 17 * 33 33.00 1 Dixon,James.S. 12 13 3 60 * 327 32.70 36 Jameson,Christopher.W. 6.5 7 - 62 218 31.14 18 Jebb,David.C. 15 17 1 70 495 30.94 59 Bell,David.E. 11 12 2 52 276 27.60 33 Britton,Christopher.M. 6 7 1 46 151 25.17 18 Chandra,Sandeep 5 6 - 51 144 24.00 13 Dunthorne,John Liam 4 5 2 29 * 71 23.67 9 Dornan,Nigel.C. 9 5 2 32 * 69 23.00 8 Leemhuis,Joost 8 7 2 <td>Name Mts Inn No HS Runs Avge 4 6 Janzen,Nicholas.R. 7 4 3 17 * 33 33.00 1 - Dixon,James.S. 12 13 3 60 * 327 32.70 36 6 Jameson,Christopher.W. 6.5 7 - 62 218 31.14 18 1 Jebb,David.C. 15 17 1 70 495 30.94 59 1 Bell,David.E. 11 12 2 52 276 27.60 33 - Britton,Christopher.M. 6 7 1 46 151 25.17 18 - Chandra,Sandeep 5 6 - 51 144 24.00 13 - Dunthorne,John Liam 4 5 2 29 * 71 23.67 9 - Demnthorne,John Liam 4 5 2 2</td> <td>Name Mts In No HS Runs Avge 4 6 Ct Janzen,Nicholas.R. 7 4 3 17 * 33 33.00 1 - 4 Dixon,James.S. 12 13 3 60 * 327 32.70 36 6 2 Jameson,Christopher.W. 6.5 7 - 62 218 31.14 18 1 2 Jebb,David.C. 15 17 1 70 495 30.94 59 1 8 Bell,David.E. 11 12 2 52 276 27.60 33 - 5 Britton,Christopher.M. 6 7 1 46 151 25.17 18 - 7 Chandra,Sandeep 5 6 - 51 144 24.00 13 - 7 Dunthorne,John Liam 4 5 2 29 * 7 1 23</td>	Name Mts Inn No HS Runs Avge 4 6 Janzen,Nicholas.R. 7 4 3 17 * 33 33.00 1 - Dixon,James.S. 12 13 3 60 * 327 32.70 36 6 Jameson,Christopher.W. 6.5 7 - 62 218 31.14 18 1 Jebb,David.C. 15 17 1 70 495 30.94 59 1 Bell,David.E. 11 12 2 52 276 27.60 33 - Britton,Christopher.M. 6 7 1 46 151 25.17 18 - Chandra,Sandeep 5 6 - 51 144 24.00 13 - Dunthorne,John Liam 4 5 2 29 * 71 23.67 9 - Demnthorne,John Liam 4 5 2 2	Name Mts In No HS Runs Avge 4 6 Ct Janzen,Nicholas.R. 7 4 3 17 * 33 33.00 1 - 4 Dixon,James.S. 12 13 3 60 * 327 32.70 36 6 2 Jameson,Christopher.W. 6.5 7 - 62 218 31.14 18 1 2 Jebb,David.C. 15 17 1 70 495 30.94 59 1 8 Bell,David.E. 11 12 2 52 276 27.60 33 - 5 Britton,Christopher.M. 6 7 1 46 151 25.17 18 - 7 Chandra,Sandeep 5 6 - 51 144 24.00 13 - 7 Dunthorne,John Liam 4 5 2 29 * 7 1 23	Name Mts In No HS Runs Avge 4 6 Ct 9t Janzen,Nicholas,R. 7 4 3 17 * 33 33.00 1 - 4 2 Dixon,James,S. 12 13 3 60 * 327 32.70 36 6 2 Jameson,Christopher,W. 6.5 7 - 62 218 31.14 18 1 2 Jebb,David,C. 11 12 2 52 276 27.60 33 - 5 Bell,David,E. 11 12 2 52 276 27.60 33 - 5 Britton,Christopher,M. 6 7 1 46 151 25.17 18 - 7 Chandra,Sandeep 5 6 - 51 144 24.00 13 - 7 Dunthorne,John Liam 4 5 2 29 * 7 <td>Name Mts Inn No HS Runs Avge 4 Ct St RD Janzen,Nicholas.R. 7 4 3 17 * 33 33.00 1 - 4 - Dixon,James.S. 12 13 3 60 * 327 32.70 36 6 2 - Jameson,Christopher.W. 6.5 7 - 62 218 31.14 18 1 2 - - Jebb,David.C. 11 12 2 52 276 27.60 33 - 7 -<</td> <td>Name Mts Inn No HS Runs Avge 4 6 Ct 81 R Janzen,Nicholas.R. 7 4 3 17 * 33 33.00 1 - 4 - - - - - 4 -<td>Name Mts Inn No HS Rums Avge 4 6 Ct 5 R 10 1 Janzen,Nicholas.R. 7 4 3 17 * 33 33.00 1 - 4 -</td></td>	Name Mts Inn No HS Runs Avge 4 Ct St RD Janzen,Nicholas.R. 7 4 3 17 * 33 33.00 1 - 4 - Dixon,James.S. 12 13 3 60 * 327 32.70 36 6 2 - Jameson,Christopher.W. 6.5 7 - 62 218 31.14 18 1 2 - - Jebb,David.C. 11 12 2 52 276 27.60 33 - 7 -<	Name Mts Inn No HS Runs Avge 4 6 Ct 81 R Janzen,Nicholas.R. 7 4 3 17 * 33 33.00 1 - 4 - - - - - 4 - <td>Name Mts Inn No HS Rums Avge 4 6 Ct 5 R 10 1 Janzen,Nicholas.R. 7 4 3 17 * 33 33.00 1 - 4 -</td>	Name Mts Inn No HS Rums Avge 4 6 Ct 5 R 10 1 Janzen,Nicholas.R. 7 4 3 17 * 33 33.00 1 - 4 -

765	Plunkett-Cole,Matthew											1*				
1550	Maguire,Peter.H.	4	2	-	1		1	0.50	-	-	3		-	-	-	-
666	Mohideen,Sohail.A.	1	1	-	0		0	0.00	-	-	2		-	-	-	-
1484	Braid,Alexander.R.	2	1	1	64	*	64	-	11	-	5*	1*	-	1*	1	-
1613	Day,James	1	1	1	34	*	34	-	2	1	-		-	-	-	-
1230	Retter,Mark.D.	3	1	1	32	*	32	-	6	-	-		-	-	-	-
1209	Dennis,Gregory.M.	2	1	1	20	*	20	-	3	-	1		-	-	-	-
1586	Sidebottom, Anthony. J.	1	1	1	7	*	7	-	1	-	-		-	-	-	-
908	Stark,Robert.W.	2	1	1	5	*	5	-	1	-	-		1	-	-	-
1333	Bhatti,Hammad	1	-	-	-		-	-	-	-	-		-	-	-	-
	Extras						203									

^{*}denotes dismissals taken as wicket keeper

BOWLING

Runs Scored Against:	3540	Balls Bowled:	6368
Wickets Taken:	150	4's Against:	355
Average / Wicket:	23.60	6's Against:	20
Balls / Wicket:	42.45	5wi for:	6
Runs / Over:	3.34	10wm For:	0
Highest Score Against:	5/377 vs l	Bankstown (Rd2)	
Lowest Score Against:	78 vs Gor	don(Rd15)	

Lowe	st Score Against:	78 vs	Gor	don	(Rd15)								
ID	Name	О	M	W	R	Avge	Wd	Nb	4	6	B/W	R/O	Best	5wi
255	Dixon,James.S.	122	23	22	368	16.73	-	4	29	6	33.64	2.98	5/31	1
1209	Dennis,Gregory.M.	42.2	10	8	149	18.63	3	-	20	0	32.13	3.48	6 / 61	1
266	Dornan,Nigel.C.	113	22	18	342	19.00	2	1	35	1	37.94	3.00	6 / 64	1
1499	Janzen,Nicholas.R.	88	17	15	303	20.20	7	-	28	5	35.67	3.40	4 / 66	-
930	Taylor,Lachlan.R.	66	15	8	185	23.13	5	17	16	-	52.25	2.66	3 / 38	-
1549	Leemhuis,Joost	150	47	16	413	25.81	1	14	47	1	57.44	2.70	5 / 70	1
1524	Bannerman,Brett	94	17	11	288	26.18	-	1	26	-	51.36	3.06	2 / 16	-
589	Mag,Michael	90.1	17	10	291	29.10	1	-	32	1	54.20	3.22	2 / 25	-
1550	Maguire,Peter.H.	49	15	4	136	34.00	8	-	11	2	75.50	2.70	2 / 22	-
1230	Retter,Mark.D.	42	3	3	223	74.33	12	2	26	-	88.67	5.03	2 / 82	
	Also Bowled:													
979	Vonwiller,Christoph.C.	10	8	5	4	0.80	-	-	-	-	12.00	0.40	5/4	1
1613	Day,James	4	1	1	8	8.00	-	-	-	-	24.00	2.00	1/8	-
908	Stark,Robert.W.	37.1	7	12	97	8.08	-	1	8	1	18.67	2.60	7 / 54	1
1420	Chandra,Sandeep	7.5	1	1	41	41.00	-	1	5	1	48.00	5.13	1/30	-
1545	Maroulis,Jim	33	3	3	134	44.67	-	1	21	-	66.33	4.04	2/96	-
1504	Maxwell,Craig.P.	25	2	2	113	56.50	3	4	13	-	78.50	4.32	2 / 72	-

1578	Bridges,Scott.A.	17	1	1	87	87.00	_	_	13	_	102.00	5 12	1 / 87	_
				_	_	07.00	-				102.00			_
1333	Bhatti,Hammad	23	2	0	85	-	-	2	8	2	-	3.64	0 / 85	-
1536	Bell,David.E.	3	0	0	13	-	-	-	2	-	-	4.33	0 / 13	-
1534	Kulkarni,Mayur	13	0	0	63	-	-	-	5	-	-	4.85	0 / 22	-
1527	Bennett,Mark.C.	5	0	0	31	-	5	-	3	-	-	5.31	0/31	-
1586	Sidebottom,Anthony.J.	3	0	0	17	-	1	-	2	-	-	5.37	0 / 17	-
478	Jebb,David.C.	6	0	0	34	-	-	1	5	-	-	5.51	0/34	-
	Difference				1									
	Byes				42									
	Leg Byes				72									
	Absents			1										

PARTNERSHIPS

4th Grade 2002/2003

Wkt	Rd Opp.	Bat 1	Sc Bat 2	Sc	P/S	Inn
1st	4 Penrith	Jebb,David.C.	57 Dandy,Richard	139	131	1
1st	12 Blacktown	Jebb,David.C.	65 Chandra,Sandeep	51	120	1
1st	7 UTS-Balmain	Jebb,David.C.	49 Jameson, Christopher. W.	47	100	1
1st	13 Campbelltown Can	nden Chandra,Sandeep	35 Jebb,David.C.	70	88	1
1st	5 Parramatta	Jebb,David.C.	39 Jameson, Christopher. W.	62	87	1
1st	3 Sydney University	Jebb,David.C.	17 Thompson, Tristan. J.	78	56	1
2nd	1 Randwick-Petersha	m Dixon, James. S.	58 Jameson, Christopher. W.	44	67	1
2nd	12 Blacktown	Pigg,Micheal.W.	18 Chandra, Sandeep	38	51	2
3rd	4 Penrith	Dandy,Richard	139 Pigg,Micheal.W.	36	77	1
3rd	3 Sydney University	Jameson, Christopher. W.	27 Thompson, Tristan. J.	78	63	1
3rd	14 Manly Warringah	Britton, Christopher. M.	46 Bell,David.E.	46	50	1
4th	2 Bankstown	Pigg,Micheal.W.	74 Churcher, Benjamin. J.	44	91	1
4th	13 Campbelltown Can	nden Fleming, Talaesen	38 Britton, Christopher. M.	44	69	1
4th	8 Western Suburbs	Jebb,David.C.	49* Dunthorne, John Liam	29*	62*	1
4th	9 Hawkesbury	Dixon, James. S.	46* Bell,David.E.	22*	55*	1
5th	3 Sydney University	Bell,David.E.	46 Bridges,Scott.A.	87	103	1
6th	8 Western Suburbs	Dixon, James. S.	45 Braid, Alexander.R.	64*	108	2
6th	12 Blacktown	Leemhuis, Joost	20 Dixon, James. S.	60*	50	2
7th	2 Bankstown	Leemhuis, Joost	49 Kulkarni, Mayur	20*	62	1
7th	11 Fairfield-Lilverpoo	l Leemhuis, Joost	27 Mag,Michael	36	59	1
8th	10 St.George	Dornan,Nigel.C.	23 Bell,David.E.	52	59	1
9th	5 Parramatta	Dornan,Nigel.C.	32* Retter, Mark.D.	32*	79*	1
10th	10 St.George	Little,David.A.	32 Janzen, Nicholas. R.	17*	52	1

Analysis By Wicket

Wkt	Inn	No	Runs	Avge
1st	17	-	766	45.06
2nd	17	-	359	21.12
3rd	17	-	389	22.88
4th	17	3	447	31.93
5th	14	1	263	20.23
6th	13	-	296	22.77
7th	13	1	258	21.50
8th	12	2	193	19.30
9th	10	2	169	21.13
10th	7	1	115	19.17



Chris Britton was looking like a great wicket keeping find prior to season 2002/03 – until we learned he didn't like it nor want to do it. He immediately made an impression without the gloves and was a comfortable winner of the Club's fielding award this year. The trophy being awarded to him by Henry.

FIFTH GRADE REPORT

Another year passes and once again 5^{th} grade came very close to capturing it's second premiership in the Club's history. It was a very successful season with the team losing it's first three games (albeit one game by one run and another by five balls in a one dayer) then going through undefeated in it's next eleven games (10 wins and a washout where the opposition were 5-28 chasing 250) and then only to capitulate by losing the last round game and the two semi finals. It was a shame to finish on such a disappointing note as the talent was definitely there for us to capture the title. Anyway, it's one way of extending Jungle's and my careers for at least another season.

The bowling was undoubtedly our strength this year and the stats bear testament to this fact. The bowlers were as follows:

David Ross – only played a handful of games in 5's but took 9 wickets at 12.44. Will develop into a very decent left arm orthodox and can bat as well.

Anthony Sidebottom – Frontbum was a sensational find this year. Took 33 wickets at 13.97 and bowled with pace and aggression. Has one of the best short balls I have ever seen in lower grade cricket. If he gets back from Korea in one piece then he'll be playing a lot higher than 5's. Typical bowler though who never stopped raving about his batting which wasn't exactly shabby.

James George Robson – Jungle was very solid with his 22 at 15.45. Took a rare 5 for this season but was solid gold again with his theories. Made fine leg his own this year with a very interesting practice of fielding the ball on the boundary, running in 30 metres before throwing and then claiming he just threw in 60 metres. Only Jungle could get away with such a very average claim.

Nigel Dornan – the Dormat took 14 at 17.29 in his usual no nonsense manner. Usually could not be hit off the square, beat the bat numerous times an over but always just shrugged the shoulders and got on with it (Lachy to take note). Uttered his first sledge to a batsman in the semi against Sydeny Uni for 10 years (I won't repeat the sledge merely because it wasn't very good). Off to Ireland and hopefully back before next season.

Lachlan Robert Taylor – a very good season for the Fruitcake. Two five wicket spells this year (one in the semi against SU) and bowled a more consistent line and length which is evident in that he only went for 2.5 runs an over and that he bowled only 31 no balls (which for Lachlan is like saying a batsman scored 1000 runs in a season). I have a gut feeling that Lachy is getting better with old age and if he shortens his run up even more then his longevity in the game will be increased.

I chipped in with 43 at 14.74 which means that our main bowlers all had an average under 20 with the ball. It is little wonder we dominated for most of the comp.

Unfortunately our batting and fielding probably let us down in the end. I have no doubt in my mind that we would have won the major semi against SU if we had taken our chance (all nine of them). But in saying that **Pete Mitchell** did take 25 catches and 6 stumpings for the year and overall our ground fielding, led by **Richard "Freak" Fleming** was quite outstanding. Our principle run scorers were:

Jungle: 507 at 39 with $1 \times 100 \& 2 \times 50$'s led the way. His batting was solid for most of the season but his running between wickets was the worst since Wood & Darling made bad running an art form. It could have been old age, poor eyesight or just plain senility but it was quite humorous considering it was also tragic at the same time. A few of his team mates should note his patient approach to batting and they will start to occupy the crease a lot longer.

Simon Gerber: Gerb's comeback this year saw 436 runs scored at 31.14 with 3 x 50's. Very good

figures but he will be the first to acknowledge that it should have been a lot more. His shot selection at times left a lot to be desired but that is the nature of the beast and at times when he got away with it, well it was just great to watch. Took 5 catches this year but should have taken 30 – unbelievable. Will be missed this year unless he's prepared to travel from Wagga each weekend.

Pete Mitchell – Mav finally cracked it with 422 at 26.38 but as with Gerbs should have scored more runs. Held the innings together on several occasions this year and looked very solid every time he went out to bat. Had a 100% captaincy record when I was not available and it is rumoured will challenge for the leadership role this year. Had a very good year when his keeping, batting and captaincy are all put together.

Craig Maxwell – Maxy was our genuine all rounder boasting 261 at 26.10 and 12 wickets at 30. Trained very hard throughout the year and reaped the benefits. A whole hearted performer who should go up a gear next year because he has the ability to dominate a game. Loved listening to Jungle's stories each week and this alone should keep him at the Club for quite a while.

It has been a difficult year for me on a personal note with the passing of my Dad in November. Dad meant the world to me and he was my hero .He was the one who taught me to play cricket and he was the one who instilled upon me the will to win and the importance of your team. I loved him with a passion and his death shattered me and I will never get over the fact that I can no longer share my cricketing achievements with him. But I am fortunate to be involved in such an unbelievable cricket club and as such the pain was alleviated to an extent. To see Livo and Pablo at Dad's funeral was great and then to turn up to cricket the day after Dad's funeral and see the UNSW teams with black arm bands on just blew me away. I can't thank you all enough for being there for me when I needed you most. The phone calls and e mails, some from the USA, made me realise that the UNSWCC might not be the champion Club on the field but you are all champions in my eyes.

ROBERT STARK



MATCH SUMMARIES

5th Grade 2002/2003

d	Venue	LO 1st Inns of:	Score		1st Inns of:	Score	0
	David Phillips Sourh	* Uni.of NSW	206	49.5	Randwick-Petersham	7/211	4
		Bridges,Scott.A.	54		Stark,Robert.W.	2/39	1
		Kulkarni,Mayur	36		Ross, David.W.	1/27	
		Mitchell, Peter. B.	28		Sidebottom, Anthony. J.	1/30	
		Gerber, Simon. B.H.	27		Robson, James. G.	1/38	
	Result:	10-Loss on first innings (0) points)				
	David Phillips South	Bankstown	185	59	Uni.of NSW	184	
		Stark,Robert.W.	4/74	18	Mitchell, Peter.B.	43	
		Maroulis,Jim	2/16	6	Robson, James. G.	33*	
		Robson, James. G.	2/22	12	Ornelas, Ian	31	
		(2nd Inns):	113	33.5	(2nd Inns):	5/71	
		Taylor,Lachlan.R.	5/50	13	Mitchell, Peter. B.	18*	
		Sidebottom, Anthony. J.	3/34	14			
		Stark,Robert.W.	1/9	4			
	Result:	10-Loss on first innings (0	-				
	St.Pauls College	Sydney University	217	63.4	Uni.of NSW	93	4
		Stark,Robert.W.	5/75	17.4	Dandy,Richard	19	
		Maxwell, Craig.P.	2/20	10	Maxwell, Craig.P.	11	
		Sidebottom, Anthony. J.	2/54	13	, ,		
		, , , , ,	•		(2nd Inns):	1/142	
					Kulkarni, Mayur	62*	
					Dandy,Richard	62	
	Result:	10-Loss on first innings (0) points)		2 uruj/rudiuru	Ŭ -	
	Rance Oval	Uni.of NSW	230	80	Penrith	195	7
		Gerber, Simon. B.H.	49		Beach, Adam.M.	4/40	
		Robson, James. G.	48		Sidebottom, Anthony. J.	4/57	2
		Mitchell, Peter. B.	36		Robson, James. G.	2/20	_
	Result:	07-Won on first innings (6 points)		,,,	, -	
	David Phillips South	Uni.of NSW	6/363	88	Parramatta	156	6
	Buviu i iiiiips soutii	Carson, Peter. W.	144	00	Stark,Robert.W.	3/31	
		Robson, James. G.	111*		Carson, Peter. W.	2/27	
		Mitchell, Peter. B.	25		Robson, James. G.	1/7	
	Result:	07-Won on first innings (_		Robson, James.G.	1//	
	David Phillips South	* Northern Districts		<i>1</i> 1 2	Uni.of NSW	5/126	3
	David Fillings South	Robson, James. G.	122 4/7	4.2	Mitchell, Peter. B.	62*	J
		Stark,Robert.W. Bhatti,Hammad	2/15 2/25	5 9	Fleming, Richard. H.	26	
	Danielt.			9			
	Result: E.L.S.Hall Park	07-Won on first innings (-	70.2	UTS-Balmain	177	_
	E.L.S.Mall Fark	Uni.of NSW	242	70.3		177	5
		Gerber, Simon. B.H.	92		Bhatti, Hammad	3/65	
		Fleming, Richard. H.	31		Maxwell, Craig.P.	2/31	
	D. It	Maxwell, Craig.P.	25		Robson, James. G.	2/37	
	Result:	07-Won on first innings (_	0=	TAT - 1 C - 1 1	0.2	_
	David Phillips South	Uni.of NSW	6/314 d.	85	Western Suburbs	92	2
		Chandra, Sandeep	142*		Stark,Robert.W.	5/46	
		Beach, Adam.M.	58		Sidebottom, Anthony. J.	3/29	8
		Maxwell, Craig.P.	27		Maxwell, Craig. P.	1/9	
					(2nd Inns):	9/132	
					Ross, David.W.	3/11	
					Sidebottom, Anthony. J.	3/31	
					Bhatti,Hammad		

Part		Result:		07-Won on first innings (6	points)				
Result:			*	•	-	50	Uni.of NSW	9/180	48.4
Result:				•	2/24	10	Kulkarni,Mayur	47	
Result:				-		10	•	23	
Result:						9	• •	19	
10 Navid Phillips South		Result:		07-Won on first innings (6	points)				
Rosen	10	David Phillips South		•	•	65	St.George	80	35.2
Pigg Micheal.W. 26		•		Robson, James. G.	57*		-	4/16	11.2
Maguire_Peter_H. 23 Taylor_Lachlan.R. 219 8 14 14 14 14 14 14 14					26			4/23	10
				00	23		-		8
Result:				O .	5/164 d.	30.5	-	7/176	42
Result:				Robson, James. G.	60		Stark, Robert. W.	3/61	11
Result:				Plunkett-Cole, Matthew	36		Maxwell, Craig.P.	2/39	11
Result:				Kulkarni, Mayur	26				
1		Result:		•	points)				
Result:	11	David Phillips South		<u> </u>	-	85	Fairfield-Lilverpool	196	52
Result:		_		Pigg,Micheal.W.	83		Dornan, Nigel. C.	3/9	10
Result:					50		Sidebottom, Anthony. J.	3/64	15
Result:				_	49		Ross, David.W.	2/22	5
12 Whalan 2				Gerber, Simon. B.H.	36				
Gerber,Simon,B.H. 82 Robson,James,G. 5/36 25.2 Jameson,Christopher,W. 53 Sidebottom,Anthony.J. 3/34 13 Robson,James,G. 35* Beach,Adam.M. 1/24 4 Plunkett-Cole,Matthew 24 24 86.4 Campbelltown-Camden 5/27 13 Raby 3 Uniof NSW 24 68.4 Campbelltown-Camden 5/27 13 Maxwell,Craig,P. 62 Sidebottom,Anthony.J. 4/17 7 Gerber,Simon,B.H. 40 Dornan,Nigel.C. 1/6 5 Mitchell,Peter,B. 37 Robson,James,G. 30 No Play Week 2 Due to Rain Result: 09-No Result (0 points) Pavid Phillips South Mitchell,Peter,B. 29 Taylor,Lachlan,R. 1/22 7 Maxwell,Craig,P. 50 Stark,Robert,W. 8/16 14.5 Jameson,Christopher,W. 8/1 Bhatti,Hammad 2/44 18 Plunkett-Cole,Matthew 45 Maxwell,Craig,P. 1/17 6 Result: 07-Won on first innings (6 points) Result: 07-Won on first innings (6 points) David Phillips South * Gordon 184 48.1 Uniof NSW 108 32.3 Robson,James,G. 2/32 9 Jameson,Christopher,W. 29 Result: 10-Loss on first innings (0 points) QF Bankstown Oval Bankstown 309 141 Uniof NSW 159 70.3 Robson,James,G. 2/32 9.1 Gerber,Simon,B.H. 62 Robson,James,G. 3/42 2/4 Maxwell,Craig,P. 19 19 Result: 10-Loss on first innings (0 points) 15 17 QF Bankstown Oval Bankstown 309 41 Uniof NSW 159 70.3 Robson,James,G. 3/42 2/4 Maxwell,Craig,P. 19 19 Result: 10-Loss on first innings (0 points) 15 17 Result: 10-Loss on first innings (0 points) 15 17 Result: 10-Loss on first innings (0 points) 15 17 Result: 10-Loss on first innings (0 points) 15 17 Result: 10-Loss on first innings (0 points) 15 17 Result: 10-Loss on first innings (0 points) 15 17 Result: 10-Loss on fir		Result:		07-Won on first innings (6	points)				
Jameson,Christopher.W. 53 Sidebottom,Anthony.J. 3/34 13 14 14 14 14 14 14	12	Whalan 2		Uni.of NSW	6/263 d.	85	Blacktown	188	81.2
Result: Robson,James.G. 35* Beach,Adam.M. 1/24 4				Gerber, Simon. B.H.	82		Robson, James. G.	5/36	25.2
Result:				Jameson, Christopher. W.	53		Sidebottom, Anthony. J.	3/34	13
Result:				Robson, James. G.	35*		Beach, Adam.M.	1/24	4
Name				Plunkett-Cole, Matthew	24				
Maxwell,Craig,P. 62 Sidebottom,Anthony.J. 4/17 7 6 6 6 6 6 6 6 6				07-Won on first innings (6	points)				
Gerber,Simon.B.H.	13	Raby 3		Uni.of NSW	244	68.4	Campbelltown-Camden	5/27	13
Mitchell, Peter. B. Robson, James. G. 30 30 30 30 30 30 30 3				<u> </u>			•		7
Result:				Gerber, Simon. B.H.	40		Dornan, Nigel. C.	1/6	5
Result: No Play Week 2 Due to Rasult (0 points) 143 24.4 Manly Warringah 72 30.5 30.									
Result: David Phillips South Uni.of NSW 143 42.4 Manly Warringah 72 30.5 Maxwell, Craig.P. 50 Stark, Robert.W. 8/16 14.5 Mitchell, Peter.B. 29 Taylor, Lachlan.R. 1/22 7 (2nd Inns): 4/179 d. 36 (2nd Inns): 5/178 52 Jameson, Christopher.W. 81 Bhatti, Hammad 2/44 18 Plunkett-Cole, Matthew 45 Maxwell, Craig.P. 1/17 6 Mitchell, Peter.B. 30 Taylor, Lachlan.R. 1/30 9 Result: 07-Won on first innings (0-inst) David Phillips South * Gordon 184 48.1 Uni.of NSW 108 32.3 Robson, James.G. 2/32 9 Jameson, Christopher.W. 29 Dornan, Nigel.C. 2/35 9.1 Gerber, Simon 15 Result: 10-Loss on first innings (0-inst) Result: 10-Loss on first innings (0-inst) Dornan, Nigel.C. 4/67 36 Gerber, Simon.B.H. 62 Robson, James.G. 3/42 29.4 Maxwell, Craig.P. 19 Taylor, Lachlan.R. 2/72 28									
14 David Phillips South Uni.of NSW 143 42.4 Manly Warringah 72 30.5 Maxwell, Craig.P. 50 Stark, Robert.W. 8/16 14.5 Mitchell, Peter.B. 29 Taylor, Lachlan.R. 1/22 7 (2nd Inns): 4/179 d. 36 (2nd Inns): 5/178 52 Jameson, Christopher.W. 81 Bhatti, Hammad 2/44 18 Plunkett-Cole, Matthew 45 Maxwell, Craig.P. 1/17 6 Result: 07-Won on first innings (brits) Taylor, Lachlan.R. 1/30 7 1/30 9 Result: 07-Won on first innings (brits) 2/16 10 Mitchell, Peter.B. 33 18 3 18 3 3 18 3 18 3 3 18 3 3 18 3 </td <th></th> <td></td> <td></td> <td>-</td> <td>in</td> <td></td> <td></td> <td></td> <td></td>				-	in				
Maxwell, Craig, P. 50 Stark, Robert. W. 8/16 14.5 Mitchell, Peter. B. 29 Taylor, Lachlan. R. 1/22 7 (2nd Inns): 4/179 d. 36 (2nd Inns): 5/178 52 Jameson, Christopher. W. 81 Bhatti, Hammad 2/44 18 Plunkett-Cole, Matthew 45 Maxwell, Craig, P. 1/17 6 Mitchell, Peter. B. 30 Taylor, Lachlan. R. 1/30 9 Result: 07-Won on first innings (6 points) David Phillips South * Gordon 184 48.1 Uni. of NSW 108 32.3 Taylor, Lachlan. R. 2/16 10 Mitchell, Peter. B. 33 Robson, James. G. 2/32 9 Jameson, Christopher. W. 29 Dornan, Nigel. C. 2/35 9.1 Gerber, Simon 15 Result: 10-Loss on first innings (0 points) QF Bankstown Oval Bankstown 309 141 Uni. of NSW 159 70.3 Dornan, Nigel. C. 4/67 36 Gerber, Simon. B. H. 62 Robson, James. G. 3/42 29.4 Maxwell, Craig, P. 19 Taylor, Lachlan. R. 2/72 28 Stark, Robert. W. 1/57 30 30 30 30 Stark, Robert. W. 1/57 30 30 Card Inns): 71/2 72 Taylor, Lachlan. R. 2/72 28 Stark, Robert. W. 1/57 30 30 30 Card Inns): 72/2 72 Taylor, Lachlan. R. 2/72 28 Stark, Robert. W. 1/57 30 Card Inns): 72/2 72 Taylor, Lachlan. R. 2/72 28 Stark, Robert. W. 1/57 30 Card Inns): 72/2 72 Taylor, Lachlan. R. 2/72 28 Card Inns): 72/2 72 Card Inn				` • •					
Mitchell,Peter.B. 29 Taylor,Lachlan.R. 1/22 7 1/25	14	David Phillips South				42.4	, 0		
				•					
Jameson, Christopher.W. 81 Bhatti, Hammad 2/44 18 Plunkett-Cole, Matthew 45 Maxwell, Craig.P. 1/17 6 Mitchell, Peter.B. 30 Taylor, Lachlan.R. 1/30 9 Result: 07-Won on first innings (6 points) David Phillips South * Gordon 184 48.1 Uni. of NSW 108 32.3 Taylor, Lachlan.R. 2/16 10 Mitchell, Peter.B. 33 Robson, James.G. 2/32 9 Jameson, Christopher.W. 29 Dornan, Nigel.C. 2/35 9.1 Gerber, Simon 15 Result: 10-Loss on first innings (0 points) Result: Bankstown Oval Bankstown 309 141 Uni. of NSW 159 70.3 Dornan, Nigel.C. 4/67 36 Gerber, Simon.B.H. 62 Robson, James.G. 3/42 29.4 Maxwell, Craig.P. 19 Taylor, Lachlan.R. 2/72 28 Stark, Robert.W. 1/57 30							-		
Plunkett-Cole,Matthew 45 Maxwell,Craig,P. 1/17 6 Mitchell,Peter.B. 30 Taylor,Lachlan.R. 1/30 9 Result: 07-Won on first innings (6 points) David Phillips South * Gordon 184 48.1 Uni.of NSW 108 32.3 Taylor,Lachlan.R. 2/16 10 Mitchell,Peter.B. 33 Robson,James.G. 2/32 9 Jameson,Christopher.W. 29 Dornan,Nigel.C. 2/35 9.1 Gerber,Simon 15 Result: 10-Loss on first innings (0 points) QF Bankstown Oval Bankstown 309 141 Uni.of NSW 159 70.3 Dornan,Nigel.C. 4/67 36 Gerber,Simon.B.H. 62 Robson,James.G. 3/42 29.4 Maxwell,Craig,P. 19 Taylor,Lachlan.R. 2/72 28 Stark,Robert.W. 1/57 30						36			
Mitchell,Peter.B. 30 Taylor,Lachlan.R. 1/30 9 Result: 07-Won on first innings (6 points) 184 48.1 Uni.of NSW 108 32.3 Taylor,Lachlan.R. 2/16 10 Mitchell,Peter.B. 33 33 Taylor,Lachlan.R. 2/16 10 Mitchell,Peter.B. 33 Robson,James.G. 2/32 9 Jameson,Christopher.W. 29 Dornan,Nigel.C. 2/35 9.1 Gerber,Simon 15 Result: 10-Loss on first innings (0 points) 150 Result: Bankstown Oval Bankstown 309 141 Uni.of NSW 159 70.3 Dornan,Nigel.C. 4/67 36 Gerber,Simon.B.H. 62 Robson,James.G. 3/42 29.4 Maxwell,Craig.P. 19 Taylor,Lachlan.R. 2/72 28 Stark,Robert.W. 1/57 30 30 30 Taylor,Lachlan.R. 1/30 9 Taylor,Lachlan.R. 1/30 48.1 Uni.of NSW 159 70.3 Taylor,Lachlan.R. 2/72 28 Stark,Robert.W. 1/57 30 30				· •					
Result:							•		
15 David Phillips South * Gordon 184 48.1 Uni.of NSW 108 32.3 Taylor,Lachlan.R. 2/16 10 Mitchell,Peter.B. 33 33 Robson,James.G. 2/32 9 Jameson,Christopher.W. 29 Dornan,Nigel.C. 2/35 9.1 Gerber,Simon 15 Result: 10-Loss on first innings (0 points) 15 Pankstown Oval Bankstown 309 141 Uni.of NSW 159 70.3 Dornan,Nigel.C. 4/67 36 Gerber,Simon.B.H. 62 62 62 62 70.3		D. It					Taylor, Lachlan. R.	1/30	9
Taylor,Lachlan.R. 2/16 10 Mitchell,Peter.B. 33 Robson,James.G. 2/32 9 Jameson,Christopher.W. 29 Dornan,Nigel.C. 2/35 9.1 Gerber,Simon 15 Result: 10-Loss on first innings (0 points) Pankstown Oval Bankstown 309 141 Uni.of NSW 159 70.3 Dornan,Nigel.C. 4/67 36 Gerber,Simon.B.H. 62 Robson,James.G. 3/42 29.4 Maxwell,Craig.P. 19 Taylor,Lachlan.R. 2/72 28 Stark,Robert.W. 1/57 30				· · ·		40.4	TI . ANGTH	400	
Robson, James. G. 2/32 9 Jameson, Christopher. W. 29 Dornan, Nigel. C. 2/35 9.1 Gerber, Simon 15 Result: 10-Loss on first innings (0 points) Pankstown Oval Bankstown 309 141 Uni. of NSW 159 70.3 Dornan, Nigel. C. 4/67 36 Gerber, Simon. B. H. 62 Robson, James. G. 3/42 29.4 Maxwell, Craig. P. 19 Taylor, Lachlan. R. 2/72 28 Stark, Robert. W. 1/57 30	15	David Phillips South	*						32.3
Dornan,Nigel.C. 2/35 9.1 Gerber,Simon 15				-	•				
Result: 10-Loss on first innings (0 points) QF Bankstown Oval Bankstown 309 141 Uni.of NSW 159 70.3 Dornan, Nigel. C. 4/67 36 Gerber, Simon, B.H. 62 Robson, James. G. 3/42 29.4 Maxwell, Craig. P. 19 Taylor, Lachlan. R. 2/72 28 Stark, Robert. W. 1/57 30				• •			-		
QF Bankstown Oval Bankstown 309 141 Uni.of NSW 159 70.3 Dornan, Nigel. C. 4/67 36 Gerber, Simon. B.H. 62 19 Robson, James. G. 3/42 29.4 Maxwell, Craig. P. 19 Taylor, Lachlan. R. 2/72 28 Stark, Robert. W. 1/57 30		Danill.				9.1	Gerber, Simon	15	
Dornan, Nigel. C. 4/67 36 Gerber, Simon. B.H. 62 Robson, James. G. 3/42 29.4 Maxwell, Craig. P. 19 Taylor, Lachlan. R. 2/72 28 Stark, Robert. W. 1/57 30						1/11	Uni of NSW	150	70.2
Robson, James. G. 3/42 29.4 Maxwell, Craig. P. 19 Taylor, Lachlan. R. 2/72 28 Stark, Robert. W. 1/57 30	Qr	DaitkStuwii Uvai							70.3
Taylor,Lachlan.R. 2/72 28 Stark,Robert.W. 1/57 30				- C					
Stark,Robert.W. 1/57 30							manwen, crarg.i .	17	
				-					
To zoos on mot minigo (o pointo)		Result:				50			
					/				

SF	Sydney University 1	Sydney University	214	97.2	Uni.of NSW	185	99.4
		Taylor,Lachlan.R.	5/49	19	Taylor,Lachlan.R.	39	
		Stark,Robert.W.	2/34	20.2	Robson, James. G.	29	
		Dornan, Nigel.C.	2/45	24	Plunkett-Cole, Matthew	24	
		Maxwell, Craig. P.	1/38	7	Dornan, Nigel. C.	22	
	Result:	10-Loss on first innings (0 po					

BATTING

5th Grade 2002/2003			
Runs Scored For:	4047	Balls Faced:	7554
Wickets Lost:	166	4's For:	362
Average / Wicket:	24.38	6's For:	17
Balls / Wicket:	45.51	50's For:	16
Runs / Over:	3.21	100's For:	3
Highest Score For:	5/363 vs Parran	natta (Rd5)	
Lowest Score For:	93 vs Sydney U	niversity (Rd	3)

Lowe	est Score For:	93 vs 9	Sydn	ey U	nive	rsi	ty (Rd3	3)								
ID	Name	Mts	Inn	No	HS		Runs	Avge	4	6	Ct	St	RD	RI	50	100
1333	Bhatti,Hammad	6	4	3	20	*	40	40.00	5	-	1		-	-	-	
822	Robson,James.G.	16	17	4	111	*	507	39.00	33	-	2		-	-	2	1
344	Gerber,Simon.B.H.	13	15	1	92		436	31.14	54	-	5		-	-	3	-
663	Mitchell,Peter.B.	16	18	2	62	*	422	26.38	34	4	23*	6*	-	2*	1	-
663	Mitchell,Peter.B.										2		-			
1504	Maxwell,Craig.P.	11.5	12	2	62		261	26.10	34	6	3		-	-	2	-
476	Jameson, Christopher. W.	7	8	-	81		202	25.25	18	1	2		-	-	2	-
1534	Kulkarni,Mayur	8.5	10	1	62	*	205	22.78	19	-	2		-	-	1	-
1513	Ross,David.W.	5	5	3	15	*	43	21.50	4	1	1		-	1	-	-
765	Plunkett-Cole,Matthew	8.5	11	-	45		172	15.64	15	1	3		-	-	-	-
765	Plunkett-Cole,Matthew										4*	-	-			
930	Taylor,Lachlan.R.	8.5	10	1	50		133	14.78	17	2	1		-	-	1	-
1482	Beach, Adam.M.	10	9	-	58		121	13.44	7	-	1		1	1	1	-
1583	Gunasekaran,Arvind	6	7	-	23		92	13.14	9	-	2		-	-	-	-
1586	Sidebottom,Anthony.J.	11	9	3	19	*	78	13.00	8	-	4		-	2	-	-
1582	Fleming,Richard.H.	10	11	-	31		137	12.45	12	-	2		-	1	-	-
908	Stark,Robert.W.	12	9	4	27	*	42	8.40	2	-	6		-	-	-	-
266	Dornan,Nigel.C.	7	6	1	22		41	8.20	4	-	1		-	-	-	-
	Also Batted:															
1420	Chandra,Sandeep	2	2	1	142	*	156	156.00	10	-	1		1	-	-	1
145	Carson,Peter.W.	2	2	-	144		144	72.00	21	1	-		-	-	-	1
1578	Bridges,Scott.A.	1	1	-	54		54	54.00	4	-	-		-	-	1	-
1540	Pigg,Micheal.W.	2	3	-	83		132	44.00	16	1	2		-	-	1	-
1590	Dandy,Richard	1	2	-	62		81	40.50	12	-	1		-	-	1	-

•															
1340 Ornelas,Ian	1.5	3	-	31	52	17.33	8	-	1		-	-	-	-	
1579 Churcher, Benjamin. J.	1	2	1	10 *	15	15.00	1	-	3*	1*	-	-	-	-	
1550 Maguire,Peter.H.	3	2	-	23	27	13.50	3	-	4		-	-	-	-	
1491 Dooley,Robert.A.	4	3	-	15	31	10.33	3	-	1		-	-	-	-	
1531 Dunne, David. J.	2.5	3	-	11	27	9.00	4	-	-		-	-	-	-	
1545 Maroulis,Jim	2	3	-	13	26	8.67	2	-	-		1	-	-	-	
560 Little,David.A.	2	2	-	10	17	8.50	3	-	7*	-	-	1	-	-	
1334 Clowes, Gerhan. C.	3	3	1	9 *	12	6.00	-	-	-		-	-	-	-	
1362 Kachor, David. M.	3	2	1	4	4	4.00	-	-	-		-	-	-	-	
1327 Fleming, Talaesen	1	1	-	0	0	0.00	-	-	-		1	-	-	-	
1337 Lucas,Mark.S.	Sub	-	-	-	-	-	-	-	1		-	-	-	-	
Fytras					337										

^{*}denotes dismissals taken as wicket keeper

3401

11

1 2 44

BOWLING

5th Grade 2002/2003
Runs Scored Against:

	O														
Wick	ets Taken:	190 4's Against: 32				326									
Avera	age / Wicket:	17.90		6's A	Agair	ıst:	21								
Balls	/ Wicket:	37.72		5wi	for:		6								
Runs	/ Over:	2.85		10w	vm Fo	r:	0								
High	est Score Against:	309 vs	Bar	ıksto	own (QF)									
Lowe	st Score Against:	72 vs	Man	ly W	Varrir	ıgah (R	d14)								
ID	Name	О	M	W	R	Avge	Wd	Nb	4	6	B/W	R/O	В	est	5wi
1513	Ross,David.W.	41	10	9	112	12.44	-	-	13	1	27.33	2.73	3	/ 1	1 -
1586	Sidebottom,Anthony.J.	162	37	33	461	13.97	6	2	51	1	29.67	2.83	4	/ 12	7 -
908	Stark,Robert.W.	214	44	43	634	14.74	12	-	60	9	30.16	2.93	8	/ 10	5 3
822	Robson,James.G.	166	47	22	340	15.45	1	-	23	4	45.41	2.04	5 ,	/ 30	5 1
266	Dornan,Nigel.C.	118	42	14	242	17.29	2	1	18	2	50.86	2.04	4	/ 62	7 -
930	Taylor,Lachlan.R.	136	37	20	355	17.75	6	31	37	-	42.65	2.50	5 ,	/ 49	9 2
1333	Bhatti,Hammad	71	18	11	225	20.45	-	-	27	2	38.73	3.17	3	/ 65	5 -
1504	Maxwell,Craig.P.	121	25	12	401	33.42	27	8	36	-	63.42	3.16	2	/ 20) -
	Also Bowled:														
344	Gerber,Simon.B.H.	1	0	1	7	7.00	-	-	1	-	6.00	7.00	1	/ 7	-
1482	Beach,Adam.M.	20	3	5	80	16.00	3	-	13	-	24.60	3.90	4	/ 40) -

22.00 -

Balls Bowled: 7167

145 Carson, Peter.W.

33.00 4.00 2 / 27 -

1545	Maroulis,Jim	14.5	2	3	68	22.67	-	1	7	2	30.00	4.53	2	/	16	-
1491	Dooley,Robert.A.	18	4	2	48	24.00	11	1	5	-	60.00	2.40	1	/	14	-
1334	Clowes,Gerhan.C.	19	1	2	98	49.00	10	3	9	-	63.50	4.63	1	/	26	-
1362	Kachor, David. M.	21.2	3	1	67	67.00	2	1	8	-	131.00	3.07	1	/	24	-
1550	Maguire,Peter.H.	31	6	1	85	85.00	1	-	11	-	187.00	2.73	1	/	21	-
1582	Fleming,Richard.H.	6	0	0	16	-	-	-	-	-	-	2.67	0	/	1	-
1540	Pigg,Micheal.W.	1	0	0	4	-	1	-	-	-	-	3.43	0	/	4	-
	Difference				2											
	Byes				42											
	Leg Byes				70											
	Absents			1												
	Unaccounted						1									

PARTNERSHIPS

5th Grade 2002/2003

Wkt	Rd	Орр.	Bat 1	Sc	Bat 2	Sc	P/S	Inn
1st	3	Sydney University	Dandy,Richard	62	Kulkarni,Mayur	62*	100	2
1st	14	Manly Warringah	Plunkett-Cole, Matthew	45	Jameson, Christopher. W.	81	95	2
1st	1	Randwick-Petersham	Kulkarni,Mayur	36	Gerber, Simon. B.H.	27	79	1
1st	10	St.George	Plunkett-Cole, Matthew	36	Kulkarni,Mayur	26	62	2
2nd	12	Blacktown	Jameson, Christopher. W.	53	Gerber,Simon.B.H.	82	75	1
3rd	9	Hawkesbury	Kulkarni,Mayur	47	Beach, Adam.M.	19	63	1
3rd	10	St.George	Robson, James. G.	60	Pigg,Micheal.W.	23	58	2
3rd	1	Randwick-Petersham	Mitchell,Peter.B.	28	Bridges,Scott.A.	54	54	1
3rd	12	Blacktown	Mitchell,Peter.B.	16	Gerber, Simon. B.H.	82	54	1
3rd	14	Manly Warringah	Jameson, Christopher. W.	81	Mitchell,Peter.B.	30	53	2
4th	7	UTS-Balmain	Fleming,Richard.H.	31	Gerber, Simon. B.H.	92	77	1
5th	8	Western Suburbs	Beach, Adam.M.	58	Chandra, Sandeep	142*	145	1
5th	11	Fairfield-Lilverpool	Robson, James. G.	49	Pigg,Micheal.W.	83	70	1
6th	5	Parramatta	Carson,Peter.W.	144	Robson, James. G.	111	255#	1
6th	11	Fairfield-Lilverpool	Pigg,Micheal.W.	83	Taylor,Lachlan.R.	50	95	1
6th	13	Campbelltown Camden	Maxwell,Craig.P.	62	Robson, James. G.	30	82	1
7th	14	Manly Warringah	Maxwell, Craig.P.	50	Mitchell,Peter.B.	29	76	1
8th	7	UTS-Balmain	Sidebottom, Anthony. J.	15	Gerber, Simon. B.H.	92	36	1
9th	SF	Sydney University	Dornan, Nigel.C.	22	Taylor,Lachlan.R.	39	58	1
10th	13	Campbelltown-Camden	Dooley,Robert.A.	13	Bhatti,Hammad	20*	38	1

#new dub record

Analysis By Wicket

Wkt	Inn	No	Runs	Avge
1st	21	-	653	31.09
2nd	21	1	422	21.10
3rd	20	-	521	26.05
4th	20	-	404	20.20
5th	19	-	465	24.47
6th	18	2	730	45.63
7th	16	3	325	25.00
8th	13	-	116	8.92
9th	13	-	235	18.07
10th	13	2	176	16.00

SIXTH GRADE REPORT

Season 2002/2003 dawned with the promise of a successful and rewarding summer for 6th grade. The previous season had seen 6th grade make the semi-finals only to suffer a narrow three run loss to Sydney University. With the majority of that semi-final team backing up for another season, there was a nucleus of a very good team forming for the coming season. However, planning ahead can be a dangerous proposition, especially in 6th grade. Hopes for a relatively stable team dissipated early in the season with a raft of team changes for each game. This became a common theme for the remainder of the season and was probably a major contributing factor to the team's inconsistent form.

It is important however to look at the positive side of this predicament. The purpose of the 6th grade side is to give guys experience playing a high standard of cricket and to prepare them for the rigours of playing in the higher grades. From that perspective, it was a pleasure to see 6th grade regulars from the previous summer Jim Maroulis, Dave Little and Peter Maguire get an opportunity in the higher grades early in the season.

Of course, with players going up the grades opportunities arise for new players and 6th grade welcomed a number of new faces to the club. Imran Masood (Dublin, Ireland), Mitchell Smith (Batemans Bay), Mark Appleton (Brisbane) and Iain Beach all became contributors to 6th grade throughout the season.

Looking back through the season, the one word that keeps springing to mind is inconsistency. We would play well and get a couple of wins, only to follow-up with a few losses, then find our form again and win a couple more. That being said, the season post-Christmas saw no points come our way as the losses (some close, some not so close) became an irritating theme.

Our batting, as always, was our main stumbling block to a successful season. At times a batting was a joy to watch as early season run chases versus Burwood, North Sydney and Easts were achieved with clinical precision. At other times, especially in the second half of the season, our batting was extremely disappointing with the tail often called upon to add some respectability to the score line. The only late season highlight was our batting in the penultimate game of the season versus eventual champions Maccabi. Chasing a slightly imposing 497, all the players knuckled down to bat through the second day and achieved an impressive total of 327. Despite losing the game, we demonstrated to ourselves that we are a team capable of posting big scores.

Bowling overall continued to be the strength of the side. Aside from two big scores against us by Maccabi (who belted everyone else as well), opposing teams rarely got on top our bowlers. However, our bowling, more so than our batting, suffered from regular team changes. Every match seemed to bring with it a new pair of opening bowlers as players shuffled continuously throughout the grades. Though this is unavoidable it prevented a cohesive bowling unit to develop in the team.

Contributors to the 6th grade season (in rough batting order):

Opening the batting was Irish import **Imran Masood**, who fast became an integral and popular member of the team. His strokeplay against the quicks, like his motivating speeches in the dressing room, often bordered on arrogance and over-confidence. However, he played a number of critical innings including a superb 80 not out versus Easts. A susceptibility against spin bowling was an obvious weakness (hence his preference to open the batting) and an area he will need to work on if he seeks further cricket opportunities in Australia.

Our other regular opener was the Big O, **Ian Ornelas**. Mid-season disruptions to his cricket because of study and work commitments meant he did not quite reach the form of the previous season. His 74 versus Easts was the main highlight of the season. As always, his concentration while out in the middle and the high price he placed on his wicket was an example to the rest of the team.

Newcomer **Arvind "Gunner" Gunasakaran** made the most of his opportunity. Another product of Sydney Boys High, Gunner was a Friday night replacement for the first game of the season and proceeded to produce a near flawless, match-winning 84. Floating between 5's and 6's for most of the season, he always put in 100 per cent with the bat and in the field, while his medium pace bowling was severely under-rated. A great temparament should see him achieve regular higher grade honours in the future.

Where do I start with **David Dunne**? Never has there been a 6th grader with such sound batting technique and range of shots. On ability alone, Dave would be playing in a much higher grade. Cricket however, requires more than ability and what goes on in Dave's head while he is out in the middle one can only imagine. Despite repeated discussions throughout the season about valuing your wicket and appropriate shot selection, he would invariably get a start and then get out with a rash shot. Once he learns this lesson there is no limitation to what he can achieve in cricket.

Jim Maroulis started the season in 5's and made it to 4's before work commitments forced a midseason break from the game. Despite returning in 6's, Jim displayed a great enthusiasm for the game and consistency with the bat. His wicket-keeping in the last couple of games of the season was a revelation and a skill that may be utilised in seasons to come.

Despite limited opportunities **Mark Appleton** marked himself as a player to watch in coming seasons. Mark knows how to enjoy himself both on and off the field and has the potential to develop into a solid all-rounder. A real team player, he made a significant contribution to team spirit whenever he played.

Getting his first taste of senior cricket was 14-year-old **Iain Beach**. Much too his credit, Ian took to the considerable challenge with enthusiasm and confidence. Although runs were hardly plentiful his batting was solid, with his technique withstanding the inevitable barrage he received from bowlers keen to assert their authority. His off-spin bowling also has potential although he will need to develop the ability to entice batsmen into false shots if he wants to snare more wickets.

Mitchell Smith began the season full of promise with a good haul of early wickets. However, come the end of session and exams out of the way, Mitchell beat a hasty retreat back to Batemans Bay to enjoy the South Coast lifestyle for the summer. His commitment to a full season will be required if he is to fulfil his potential as a cricketer in Sydney.

Upon recognising that his batting technique was resembling his golf swing, the captain quickly dropped himself down the order for some remedial work. Fortunately he rediscovered his outswinger (thought lost ten years ago) and made a contribution with the ball, demonstrating that pace is not essential and that a consistence line and length will produce wickets.

A special mention must go to the retiring **Michael Gregg**. His decision to permanently hang up his cricket spikes is a sad day for UNSWCC. The ultimate team player, Greggy is a fine example of how to approach your cricket. Whenever he had the ball in his hand he was a picture of concentration as he sought to discover and exploit any chink in the batsman's technique or character. His analytical approach to his bowling combined with a ruthless competitive instinct ensured he was always a danger to batsmen. The worst mistake any batsman could make was too hit Greggy for a couple of boundaries and get a bit arrogant. Greggy would invariably have the last laugh. It has been a tremendous experience playing cricket with Greggy and I wish him all the best for his post-cricket endeavours.

Mark "Mustard" Lucas had limited opportunities this season. The inability to keep a consistent line and length troubled him, forcing him to consider a change to bowling left-arm wrist spinners. While

this may be a viable addition to his arsenal, Mustard at times demonstrated his traditional ability with a 5 wicket haul versus South Sydney eventually earning him a run in the PG's side.

As is usual in any 6th grade season there was the usual array of players who made guest appearances and played a couple of games. A number of these provided significant contributions. An unbroken 173 run partnership by **Chris "Weapon" Anderson** and **Graeme Spenceley** lead us to a great victory over Burwood. **Robbie Dooley's** unbeaten 86 versus Maccabi highlighted his potential with the bat in addition to his already considerable ability with the ball. Early in the season **Richard Fleming** displayed the maturity to bat for long periods and was rewarded with a permanent spot in 5th grade. **Mayur Kulkarni** and **Peter Maguire** made important contributions with bat and ball during brief breaks from higher grade duties while **Rahul Mukharjee** bowled some quality spells when given the opportunity.

Finally, I would like to thank all the guys who played 6th grade for making this a thoroughly enjoyable and entertaining season. It was a pleasure to play with a great bunch of guys who not only enjoy their cricket but are also striving to develop their games and play to their potential. Thanks also to Disco and the rest of the selection committee for their invaluable advice, and Darren Sue for his outstanding statistical work.

See you all next season.

PAUL SEROV



Mrs Dixon, Mr Livingstone, Mrs and Mr Sanders, Mr Clark and Mr Richardson all enjoying a fabulous Blues Dinner and Hall of Fame Induction ceremony at the Roundhouse.

MATCH SUMMARIES

Metropolitan Cup (A) 2002/2003

d Venue	LO 1st Inns of:	Score		1st Inns of:	Score	Ov.
ELS Hall Park	* Uni.of NSW	195	47.1	UTS-Balmain	165	41
	Gunasekaran, Arvind	84		Maguire, Peter. H.	4/18	7
	Maguire,Peter.H.	17*		Smith, Mitchell.D.M.	4/26	8
Result:	07-Won on first innings (6	_				
2 Waterloo Oval	* South Sydney	186	48.3	Uni.of NSW	151	43.4
	Mukherjee,Rahul	3/10	6	Smith, Mitchell.D.M.	37*	
	Mampitiyarachchi,Chinthaka	3/28	6.3	Masood,Imran	31	
	Smith, Mitchell.D.M.	1/20	7			
Result:	10-Loss on first innings (0]	points)				
Bye						
David Phillips South	Maccabi	9/381 d.	67	Uni.of NSW	116	51.4
	Gregg,Micheal.J.	4/71	13	Appleton.Mark.S.	39*	
	Simmons,Paul	1/6	1	Gregg,Micheal.J.	25	
				(2nd Inns):	155	51.1
				Fleming, Richard. H.	58	
				Masood,Imran	48	
				Smith, Mitchell.D.M.	22	
Result:	13-Outwright loss after tra	iling on fii	rst inr			
St.Pauls College	Uni.of NSW	105		Sydney University	9/107 d.	40
8	Fleming,Richard.H.	25		Serov,Paul	3/6	6
	Appleton.Mark.S.	14*		Gregg, Micheal. J.	3/38	14
	rip precentitudine.			Masood,Imran	2/17	9
	(2nd Inns):	109	40	(2nd Inns):	5/109	43
	Dunne,David.J.	66	10	Smith, Mitchell. D.M.	2/16	6
	Beach, Iain. A.	13		Masood,Imran	1/6	6
Result:		_			1/0	O
	13-Outwright loss after tra. * Burwood	7/214		Uni.of NSW	2/216	40
Ron Routley Oval					3/216	40
	Smith, Mitchell.D.M.	2/21	8	Spenceley, Graeme	90*	
	Spenceley, Graeme	2/44	10	Anderson, Christopher	85*	
D. Iv	Concliffe,Patrick	1/30	10			
Result:	07-Won on first innings (6	-				
David Phillips South	North Sydney	148		Uni.of NSW	3/152	28
	Spenceley, Graeme	2/16		Gunasekaran, Arvind	53*	
	Mukherjee,Rahul	2/18	8	Masood,Imran	42	
	Gregg,Micheal.J.	2/28	7	Maroulis,Jim	21*	
Result:	07-Won on first innings (6	points)				
B David Phillips North	Eastern Suburbs	226	75.2	Uni.of NSW	4/230	62.4
	Maroulis,Jim	4/50	20	Masood,Imran	80*	
	Retter, Mark.D.	3/25	15	Ornelas,Ian	74	
	Serov,Paul	2/24	7	Dunne,David.J.	33	
				Maroulis,Jim	28	
Result:	07-Won on first innings (6	points)				
Kensington Oval	Randwick-Petersham	8/263 d.	92	Uni.of NSW	146	54
	Dooley, Robert. A.	3/33	18	Beach, Adam.M.	45	
	Gunasekaran, Arvind	2/9	4	Dunne, David. J.	21	
Result:	10-Loss on first innings (0)	points)				
0 Goddard Park	* Uni.of NSW	187	43.1	UTS-Balmain	6/190	43
	Beach, Adam.M.	36		Maroulis, Jim	2/18	9
						9
	Maguire, Peter H	33		Maxwell Craio P	2/35	-,
	Maguire,Peter.H. Gunasekaran,Arvind	33 19		Maxwell,Craig.P. Kulkarni,Mayur	2/35 1/25	7

11 David Phillips South	South Sydney	192	68.2	Uni.of NSW	184	76.4
	Lucas, Mark.S.	5/37	13.2	Kulkarni, Mayur	56	
	Dooley, Robert. A.	2/31	14	Dooley, Robert. A.	36	
	Appleton.Mark.S.	1/12	9	Masood,Imran	19	
Result:	10-Loss on first innings (0	points)				
12 Kensington Oval	Maccabi	495	86.4	Uni.of NSW	327	74.3
	Appleton.Mark.S.	4/45	12.4	Dooley, Robert. A.	86*	
	Clowes, Gerhan. C.	2/61	14	Maroulis,Jim	57	
	Beach, Iain. A.	1/46	11	Appleton.Mark.S.	44	
				Ornelas,Ian	34	
Result:	10-Loss on first innings (0	points)				
13 St.Andrews College	Uni.of NSW	9/97	47.3	Sydney University	5/113 d.	34
	Maroulis,Jim	29		Serov,Paul	4/31	9
	Appleton.Mark.S.	14		Lucas, Mark.S.	1/42	9
	(2nd Inns):	128	52.5	(2nd Inns):	7/117	28.4
	Ornelas,Ian	43*		Serov,Paul	4/40	7.4
	Maroulis,Jim	20		Dooley, Robert. A.	1/23	7
	Smith, Mitchell.D.M.	19 Maguire,Peter.H.			1/27	12
Result:	13-Outwright loss after tra	iling on f	irst inı	nings (0 points)		

BATTING

Metropolitan Cup (A) 2002/2003

	i e		
Runs Scored For:	2498	Balls Faced:	4628
Wickets Lost:	129	4's For:	219
Average / Wicket:	19.36	6's For:	9
Balls / Wicket:	35.88	50's For:	11
Runs / Over:	3.24	100's For:	0
Highest Score For:	327 vs Maccab	oi (Rd12)	
Lowest Score For:	9/97 vs Sydne	y University (Rd13)

ID	Name	Mts	Inn	No	HS		Runs	Avge	4	6	Ct	St	RD	RI	50	100
1491	Dooley,Robert.A.	4	5	2	86	*	136	45.33	11	-	3		-	-	1	-
1588	Masood,Imran	7	9	1	80	*	241	30.13	31	2	4		-	1	1	-
1588	Masood,Imran										1*	-	-	1*		
1545	Maroulis,Jim	6	7	1	57		169	28.17	15	1	1		-	-	1	-
1545	Maroulis,Jim										3*	1*	-	2*		
1583	Gunasekaran,Arvind	7	8	1	84		190	27.14	21	-	-		-	-	2	-
1340	Ornelas,Ian	5.5	8	1	74		183	26.14	14	-	-		-	-	1	-
1550	Maguire,Peter.H.	4	5	2	33		70	23.33	10	-	2		-	-	-	-
1592	Appleton.Mark.S.	5	8	2	44		125	20.83	11	2	1		-	2	-	-
1582	Fleming,Richard.H.	4	6	-	58		121	20.17	11	-	2		-	-	1	-
1531	Dunne,David.J.	9	12	-	66		204	17.00	18	1	11*	1*	-	2*	1	-
1587	Smith,Mitchell.D.M.	5.5	7	1	37	*	86	14.33	8	1	1		-	-	-	-
1581	Dunthorne,John Liam	4	5	-	28		47	9.40	3	-	2		-	-	-	-
1427	Serov,Paul	11	12	2	18	*	76	7.60	7	-	3		-	-	-	-
1577	Beach,Iain.A.	9	10	1	14		66	7.33	4	-	2		-	2	-	-

	I	1													
380	Gregg,Micheal.J.	10	9	-	25	36	4.00	3	-	-		-	-	-	-
1337	Lucas,Mark.S.	7	9	1	3 *	10	1.25	-	-	1		-	1	-	-
	Also Batted:														
19	Anderson, Christopher	3	3	1	85 *	105	52.50	15	1	-		-	-	1	-
1334	Clowes,Gerhan.C.	3	2	1	29	30	30.00	4	1	-		-	1	-	-
1482	Beach,Adam.M.	2.5	3	-	45	81	27.00	7	-	2		-	-	-	-
1534	Kulkarni,Mayur	2.5	3	-	56	77	25.67	6	-	-		-	-	1	-
1456	Mukherjee,Rahul	3.5	1	-	13	13	13.00	2	-	-		-	-	-	-
1362	Kachor,David.M.	2	2	-	12	19	9.50	1	-	1		-	-	-	-
1575	Shete,Vishal	4	3	1	13	16	8.00	-	-	-		-	-	-	-
1504	Maxwell,Craig.P.	1.5	1	-	8	8	8.00	1	-	-		-	-	-	-
1551	Mampitiyarachchi,C	2	2	-	14	15	7.50	2	-	1		-	-	-	-
1589	Simmons,Paul	3	3	-	10	19	6.33	3	-	3*	-	-	2*	-	-
1612	Ramanan,Dineshwar	1.5	1	-	6	6	6.00	-	-	1		-	-	-	-
1327	Fleming,Talaesen	1	1	-	4	4	4.00	1	-	-		-	-	-	-
1591	Concliffe,Patrick	2	1	-	0	0	0.00	-	-	1		-	-	-	-
1425	Spenceley,Graeme	2	1	1	90 *	90	-	10	-	1		-	-	1	-
1230	Retter,Mark.D.	0.5	-	-	-	-	-	-	-	-		1	-	-	-
	Difference					1									
	Extras					254									
	Absents		1												

^{*}denotes dismissals taken as wicket keeper

BOWLING

	Metro	politan	Cup	(A)	2002	/2003
--	-------	---------	-----	-----	------	-------

Runs	Scored Against:	2906		Ball	s Bov	vled:	4748	3						
Wicke	ets Taken:	116		4's A	Agair	nst:	286							
Avera	25.05		6's A	Agair	nst:	26								
Balls /	Balls / Wicket:			5wi	for:		1							
Runs	/ Over:	3.67		10w	m Fo	r:	0							
Highe	est Score Against:	495 vs	Ma	ccab	oi (Ro	112)								
Lowes	No	rth S	Sydn	ey (Rd7	7)									
LOWE	0				,	<i>y</i> (,							
	Name	О	M	W	R	Avge	,	Nb	4	6	B/W	R/O	Best	5wi
ID	I	_			,		,	Nb 4	4 14	<u>6</u>	B/W 29.50	R/O 3.19	Best 4 / 26	<u>5wi</u>
1D 1587	Name	О	M	W	R 157	Avge	Wd				-	3.19		5wi - -
1D 1587 1545	Name Smith,Mitchell.D.M.	O 46	M 8	W	R 157	Avge 15.70	Wd 15	4	14	-	29.50	3.19	4 / 26	5wi - - -
1D 1587 1545 1592	Name Smith,Mitchell.D.M. Maroulis,Jim	O 46 60	8 20	W 10 8	R 157 153	Avge 15.70 19.13	Wd 15 1	4	14 16	2	29.50 45.13	3.19 2.54	4 / 26 4 / 50	5wi - - - -
1587 1545 1592 1427	Name Smith,Mitchell.D.M. Maroulis,Jim Appleton.Mark.S.	O 46 60 45.4	8 20 8	10 8 7	R 157 153 135 345	Avge 15.70 19.13 19.29	Wd 15 1 8	4 - 2	14 16 12	- 2 1	29.50 45.13 40.57	3.19 2.54 2.85	4 / 26 4 / 50 4 / 45	5wi - - - -

119 31 11 412 37.45 2 - 51 7 65.09 3.45 4/71 -

Also Bowled:													
1589 Simmons,Paul	1	0	1	6	6.00	-	1	1	-	7.00	5.14	1/6	-
1230 Retter, Mark.D.	15	8	3	25	8.33	-	-	1	-	30.00	1.67	3 / 25	-
1456 Mukherjee,Rahul	30	6	6	84	14.00	4	2	10	-	31.00	2.71	3 / 10	-
1425 Spenceley,Graeme	19.2	4	4	60	15.00	5	-	6	-	30.25	2.98	2 / 16	-
1588 Masood,Imran	25	9	4	61	15.25	-	1	4	-	37.75	2.42	2 / 17	-
1551 Mampitiyarachchi,C	13.3	1	3	64	21.33	1	7	6	1	29.67	4.31	3 / 28	-
1534 Kulkarni,Mayur	7	0	1	25	25.00	-	1	4	-	43.00	3.49	1 / 25	-
1550 Maguire,Peter.H.	36	4	5	136	27.20	10	-	15	4	45.20	3.61	4 / 18	-
1583 Gunasekaran, Arvind	18	2	3	84	28.00	3	1	8	2	37.33	4.50	2/9	-
1504 Maxwell, Craig.P.	31	5	3	94	31.33	9	-	7	-	65.00	2.89	2/35	-
1334 Clowes, Gerhan. C.	33	9	3	109	36.33	-	2	12	-	66.67	3.27	2 / 61	-
1362 Kachor, David. M.	18	1	2	91	45.50	3	1	11	1	56.00	4.88	2 / 40	-
1591 Concliffe,Patrick	27	3	2	95	47.50	4	4	10	-	85.00	3.35	1/30	-
1577 Beach,Iain.A.	18	4	1	56	56.00	1	-	9	-	109.00	3.08	1 / 46	-
1482 Beach, Adam.M.	12	1	0	38	-	1	2	4	-	-	3.04	0/5	-
1582 Fleming,Richard.H.	3	0	0	19	-	4	-	1	-	-	5.18	0 / 19	-
1612 Ramanan,Dineshwar	13	0	0	73	-	2	1	8	1	-	5.41	0 / 23	-
1575 Shete,Vishal	3	0	0	17	-	-	-	2	-	-	5.67	0 / 17	-
1340 Ornelas,Ian	2	0	0	23	-	-	-	4	-	-	11.50	0 / 23	-
Difference				2									
Byes				108									
Leg Byes				85									

PARTNERSHIPS

Metropolitan Cup (A) 2002/2003

Wkt	Rd	Opp.	Bat 1	Sc	Bat 2	Sc	P/S	In
1st	7	North Sydney	Masood,Imran	42	Gunasekaran, Arvind	53*	74	1
2nd	12	Maccabi	Dunthorne, John Liam	28	Ornelas,Ian	34	59	1
3rd	8	Eastern Suburbs	Dunne,David.J.	33	Ornelas,Ian	74	65	1
3rd	5	Sydney University	Beach, Iain. A.	13	Dunne,David.J.	66	61	2
3rd	4	Maccabi	Masood,Imran	48	Fleming,Richard.H.	58	56	2
4th	6	Burwood	Anderson, Christopher	85*	Spenceley, Graeme	90*	173*	1
4th	8	Eastern Suburbs	Ornelas,Ian	74	Masood,Imran	80*	76	1
4th	12	Maccabi	Maroulis,Jim	57	Dooley,Robert.A.	86*	58	1
5th	12	Maccabi	Clowes, Gerhan. C.	29	Dooley,Robert.A.	86*	47	1
6th	10	UTS-Balmain	Maroulis,Jim	14	Beach, Adam.M.	36	34	1
7th	11	South Sydney	Serov,Paul	18	Dooley,Robert.A.	36	49	1
8th	12	Maccabi	Appleton.Mark.S.	44	Dooley,Robert.A.	86*	74	1
8th	1	UTS-Balmain	Gunasekaran, Arvind	84	Fleming,Richard.H.	16	61	1
9th	2	South Sydney	Mukherjee,Rahul	13	Smith, Mitchell.D.M.	37*	49	1

10th	10	UTS-Balmain	Maguire,Peter.H.	33	Serov,Paul	18*	51	1
<u>Analys</u>	is By V	<u>Wicket</u>						
Wkt	Inn	No	Runs		Avge	_		
1st	15	-	253		16.87			
2nd	15	-	338		22.53			
3rd	15	-	338		22.53			
4th	15	2	480		36.92			
5th	13	1	243		20.25			
6th	12	-	143		11.92			
7th	12	-	196		16.33			
8th	12	-	184		15.33			
9th	12	-	176		14.67			
10th	12	1	147		13.36			

POIDEVIN GRAY SHIELD REPORT

The 2002/2003 Poidevin-Gray season was one of revitalizing the interest and enthusiasm of our under 21 players, as well as focusing on the improvement of one day cricket skills. This initiative was designed to improve performances, and therefore deliver an increased contribution to the greater good of the club. In part this goal was achieved, as the side's competitiveness, outlook, morale and team spirit was in another world compared to previous seasons. There were many encouraging individual performances, but in terms of playing consistently and turning in good team performances, we really only scratched the surface of how you would expect such a talented group of players to perform.

To be fair, the momentum of the season started poorly due to two close losses, but there were other factors that contributed to the overall outcome of the games. Although having many talented players we toiled to produce solid all-round performances in all facets of the game on the same day. Several games saw us bat very well but bowl poorly, or visa versa. The varying commitment and availability of senior players greatly affected our performance. This, whilst giving some of our younger players the opportunity to prove themselves at a higher level, left us extremely vulnerable. Fielding is currently a concerning issue in the club, and PG's were not excluded from this. On the whole our fielding was satisfactory, but on occasions our efforts were below par, particularly in the catching department. One last factor that effected our overall performance was a difficulty to, from a commanding position, go on and complete the task at hand, particularly against oppositions to which we were evenly matched.

The first two games versus North Sydney and East's saw us register two very close losses, by 24 runs and 1 run respectively. Both games were similar in format in that our batsmen did a great job chasing totals to almost get us home, but our bowlers struggled. **Dan Christian** blasted a very entertaining 102 (off only 81 balls) versus East's.

Sutherland are usually a worthy adversary, and certainly lived up to this reputation, fielding a side that comprised mainly of 1st and 2nd graders. Our bowlers at last recovered from their wides and no balls blues suffered in previous games, our fielding and catching was reasonably tight, and we restricted them to a very respectable 241 in good conditions. The unavailability of some of our more senior batsmen however, left a hole that made us vulnerable against Sutherland's quality attack. After a quick start by openers Dan and Paul, Sutherland ripped through our inexperienced middle and lower order, leaving us well short of their total.

The next game was against another quality opponent, St.George. It was the only taste of euphoria we were to experience for the season, due to an outstanding team effort. On the dime sized Hurstville Oval the St.George batsmen scored at a rate of knots, but our bowlers fought back (with the assistance of some clever attacking captaincy by **Dan Christian**) and wickets fell regularly. The whirlwind was soon depleted when St. George were bowled out for 259 (off only 41.2 overs!!), to which all of our bowlers contributed.

Our run chase could not have got off to a worse start, with the comprehensive cremation of **Oliver Higgins** on the 2nd ball of the innings. But apart from that it was a classy performance, which saw us win by 1 wicket in the last over of the innings.

Randwick-Petersham was our next opponent, and was perhaps our most disappointing interlude. We were in very commanding positions throughout the game, but our efforts were overshadowed by lapses in concentration. Unsavory batting conditions aside, we bowled very well, but lacked discipline in the later part of their innings (conceding 50 runs off the last 10 overs).

Although the required target was a modest one (203), the deteriorating conditions made the run chase

a difficult task.

Openers Paul and Oliver got us of to a fantastic start (61 runs off 20 overs), but due to some good tight bowling by Rand-Pets, and to what I could only describe as a momentary lapse of reasoning by our batsman, we again fell short of the required total.

The PG's season ended with a loss versus Hawkesbury. Batting first we made a solid score of 231, which was mainly based around another aggressive **Dan Christian** century. Hawkes were in a compromising position at 3/61 after 15 overs but lackluster fielding and bowling allowed Hawkes to reached our total within 40 overs.

Player profiles, in rough batting order:

Paul Clinton (Chelsea): Without making any really big scores, was a solid, consistent batsman who worked very hard on his game. His effort versus Sutherland was an illustration of this determination. As a bowler he showed potential but lacked consistency, however, bowled a great spell versus Rand-Pets. A good team player, and one of the sides best fieldsmen, he will defiantly go home to the motherland a better cricketer.

Oliver Higgins (Olie): Always a controversial figure. Despite having a season of personal setbacks, was keen to play no matter were he batted, fielded (or bowled?). When given the opportunity, did an exemplary job with the gloves (his leg side stumping versus North Sydney was incredible) otherwise was living proof that wicket keepers can field. Grim determination was the forefront of his batting, may benefit with some slight adjustments to his sound technique. Was the life of the dressingroom (and an absolute tyrant of a Finesmaster), and his pre-match banter with Chelsea kept us thoroughly entertained. (Which went something like: "F#%k You, I'm going to run you out!" to which Chelsea would reply "No F#%k you, I'm going to run you out!")

Dan Christian: One of the best cricketers running around in the PG competition. I could go on and on about this guys contribution's this season but, suffice to say, whether batting, bowling or captaining his aggressive attitude leaves presence on those around him. Had an absolute blinder of a PG's season (his statistics speak for themselves), and the sides improved performance were in no small part due to his presence.

Ian Foster (Fossy): A very talented composed character. Started the PG's season off displaying his undoubted natural ability with a controlled 57 vs. North Sydney but appeared to have problems with his concentration as the season progressed. His best is yet to come.

Mitch O'Connor (Mocca): An exceptionally gifted stroke maker and useful leg spin bowler, probably under achieved in his first season of PG's. Made an impressive debut in Rd 1 contributing with the ball at a crucial time of the game and scoring 30 odd, but for the balance of the season struggled to find touch, and the radar was slightly off with the ball. A great fieldsman, and should be a prominent figure in future PG's seasons.

Chris Britton (Britto): Britto's technique improved during the season, and is one of the best fieldsmen in the club. Would benefit from playing a whole PG's season.

Rich Fleming (Flemo): Probably one of the finds for the season. Has a very good temperament, and batted exceptionally well in his first season of PG's. His 55 versus St. George was one of maturity given the tight situation. A solid fieldsman, and one of the gutsiest players in the team, turning up to a game with orange hair, knowing only too well that he would be sledged mercilessly by team mates and opposition alike.

Roger Smith (Dodgy): Throughout the clubs history, there has been a proud tradition of eccentric wicket keepers, and Dodgy is no exception. Put in a solid season with the gloves, (particularly against

Sutherland) worked hard to make the most of his opportunities with the bat.

Mayur Kulkarni (Chilli): Although Chilli started the season with no real defined role in the team he soon displayed his talents bowling off spin, and finished the season second in the averages. Could always be relied upon as a partnership breaker, and also bowled some tight spells as the situation required. Bowled very well in tandem with Mocca in the North Sydney game and his 3/40 versus Rand-Pets was a just reward for some hard work put in during the season. Usually contributed with the bat down the order, featuring well in the St.George game in a match winning 7th wicket partnership. Worked hard during the season to improve his fielding.

Andrew Langdon (Alfie): Another controversial character. Despite Alfies undoubted talents, his mind was not quite on the job this season. Whereever his mind was though, it did require him to call me on several occasions at home after 1:00 am on a Sunday morning speaking a language only aliens could decipher. As always however, Alfie could be relied upon for a laugh, particularly when sharing his various theories on life (although I'm sure he would acknowledge that his theory on "beating the hangover" is flawed)

Robbie Dooley: Had a slow start to the season, but his bowling improved at an expediential rate. Bowled with hostility at times, his spell against St.George was testament to this. Will benefit greatly with the experience gained from his first full PG's season.

Mark Retter (Retts): Was plagued with injury throughout the season and struggled to reach the form we know he is capable of. Bowled well, but without luck, in the Randwick-Petersham game.

Mark Lucas (Mustard): Only had a limited opportunity, but bowled exceptionally well in the Rand-Pets game and returned the figures of 1/23 off 10. Proved to many people (no one more important than himself) that he can perform at a higher level.

Tristain Thompson & **Dave Kachor** should both have been prominent members of the PG's side this season, but opted to study in the freezing cold North American winter. **Rahul Mukherjee** came, played one game, bowled well, and then disappeared into the wilderness for the rest of the season. **Liam Dunthorne** showed promise as a middle order batsman and a useful fieldsman, but missed further opportunities due to unavailability. **Dave Ross** is worthy of mention for hitting the winning runs in our only victory for the season (driving in the air on the up) and holding two good outfield catches. Mention should go to **Arvind Gunasekaran**, **Adam Beach**, **Alex Braid** and **Mitch Smith** who also contributed at various times of the season.

My personal thanks go to the following:

All members of the selection committee (particularly **Jim Dixon & David Jebb**) for their invaluable feedback, advice and assistance.

Peter Mitchell and **David Carson** who assisted with the managerial duties in my absence during the Sutherland game.

The behind the scenes people – **Helen Bryson & Matt Sanders**. Without them the club would not function.

Skippers Dan Christian and Mitch O'Connor

Mark Lucas for giving up his time and assisting with the scorer's duties.

Luke Sutton & Geoff Lawson who assisted so brilliantly by conducting video analyses of various players during the course of the season. Luke also helped tremendously by conducting talks on one-day cricket strategy.

The regular transient spectators and supporters – Jebby, Disco, Henry and Sutts.

And last but not least **Jim Plunkett-Cole** who was always more than happy to back up on a Sunday, and run Cafe VG. Jim announced his intention to retire from his duties managing Cafe VG at the end of the season. His contribution to the club over the years has been immeasurable, and will be sadly missed. Good Luck Jim.

The experience gained for players this year (particularly the younger players) should stand them in greater stead for the future, as well as add depth to sides in seasons to come. We as a club can only hope that this season PG's players, as well as future generations, truly appreciate the experience that can be gained by playing in such a privileged competition. Every game should be played as if it was the last, as every opportunity taken will not only assist the endeavors of our great club, but, could also mean the realization of a dream for he that holds it.

DARREN SUE - MANAGER

MATCH SUMMARIES

Poidevin-Gray Shield 2002/2003

Rd	Venue	LO				1st Inns of:	Score	Ov.
1	North Sydney 2	*	North Sydney	9/266	50	Uni.of NSW	242	48.2
			Mukherjee,Rahul	3/44	8	Foster, Ian. C.	57	-51
			O'Connor, Mitchell. W.	2/25	10	Thompson, Tristan. J.	39	-39
			Kachor, David.M.	2/34	5	O'Connor, Mitchell.W.	32	-52
			Selvey-Clinton, Paul. J.	1/38	6	Dunthorne, John Liam	29*	-29
	Result:		10-Loss on first innings (0 pc	oints)				
2	Village Green	*	vs Mosman - No Play Due t	o Rain (I	Oraw))		
3	Waverly Oval	*	Eastern Suburbs	9/237	50	Uni.of NSW	9/236	50
			Christian, Daniel. T.	3/29	10	Christian, Daniel. T.	102	-81
			Selvey-Clinton, Paul. J.	2/34	6	Fleming,Richard.H.	27*	-38
			Langdon, Andrew.P.	2/36	10	Higgins,Oliver.W.	27	-46
	Result:		10-Loss on first innings (0 pc	oints)				
4	Village Green	*	Sutherland	9/241	50	Uni.of NSW	163	48.5
			Christian, Daniel. T.	3/37	10	Selvey-Clinton, Paul. J.	48	-87
			Kulkarni,Mayur	1/14	4	Christian, Daniel. T.	26	-36
			Selvey-Clinton, Paul. J.	1/41	10	Smith,Roger.T.	26	-41
	Result:		10-Loss on first innings (0 pc	oints)				
5	Hurstville Oval	*	St.George	259	41.2	Uni.of NSW	9/261	49.2
			Christian, Daniel. T.	2/22	8	Christian, Daniel. T.	67	-69
			Selvey-Clinton, Paul. J.	2/38	6.2	Fleming,Richard.H.	55	-64
			Dooley, Robert. A.	2/39	8	Foster, Ian. C.	30	-42
			Langdon, Andrew.P.	2/77	10	Selvey-Clinton, Paul. J.	25	-31
	Result:		07-Won on first innings (6 pc	oints)				
6	Village Green	*	Randwick-Petersham	8/203	50	Uni.of NSW	152	45.4
			Kulkarni,Mayur	3/40	10	Selvey-Clinton, Paul. J.	36	-68
			Lucas, Mark.S.	1/23	10	Higgins,Oliver.W.	30	-90
			Selvey-Clinton, Paul. J.	1/33	10	Smith,Roger.T.	19	-20
	Result:		10-Loss on first innings (0 pc	oints)				
7	Village Green	*	Uni.of NSW	7/231	50	Hawkesbury	5/233	39.5
			Christian, Daniel. T.	101	-106	Christian, Daniel. T.	2/31	9
			Selvey-Clinton, Paul. J.	27	-59	Dooley, Robert. A.	1/23	5
			Foster, Ian. C.	22	-41	Kulkarni,Mayur	1/24	3
	Result:		10-Loss on first innings (0 pc	oints)				
			0 , 1					

BATTING

Poidevin-Gray Shield 2002/2003														
Runs Scored For:	128	5		Balls	s Faced	l:	1825							
Wickets Lost:	55			4's F	or:		126							
Average / Wicket:	23.3	36		6's F	or:		8							
Balls / Wicket:	33.1	8		50's	For:		3							
Runs / Over:	4.22	<u>)</u>		100's For:			2							
Highest Score For:	9/26	61 v	s St.C	Georg	ge (Rd	5)								
Lowest Score For:	152	vs I	Rand	wick	-Peters	sham (I	Rd 6)							
ID Name	M	I	No	HS	Runs	S/R	Avge	4	6	Ct S	t RD	RI	50	100
1330 Christian, Daniel. T.	5	5	-	102	304	99.35	60.80	42	2	1	-	-	1	2
1582 Fleming,Richard.H.	4	4	1	55	103	77.44	34.33	9	1	-	-	-	1	-
1541 Smith,Roger.T.	4	4	-	26	57	74.03	14.25	6	-	7* 1	* -	2*	-	-
1426 Foster,Ian.C.	6	6	-	57	139	70.92	23.17	18	-	-	-	1	1	-
1534 Kulkarni,Mayur	6	6	1	20	49	64.47	9.80	5	-	1	-	-	-	-
1491 Dooley,Robert.A.	5	4	2	4	12	52.17	6.00	-	-	-	-	-	-	-
1585 Selvey-Clinton,Paul.J.	6	6	-	48	175	51.78	29.17	17	3	1	1	-	-	-
1423 Britton, Christopher. M.	4	4	-	23	46	51.69	11.50	6	-	2	-	-	-	-
1584 O'Connor, Mitchell.W.	4	4	-	32	64	50.00	16.00	6	-	-	-	-	-	-
1498 Higgins, Oliver. W.	6	6	1	30	103	44.02	20.60	6	1	-	-	1	-	-
1498 Higgins, Oliver. W.										4* 2	*			
1336 Langdon, Andrew.P.	3	3	-	7	16	42.11	5.33	1	-	2	-	-	-	_
Also Batted:														
1513 Ross, David.W.	1	1	1	5*	5	166.67	-	1	-	2	-	-	-	-
1535 Thompson, Tristan. J.	1	1	-	39	39	100.00	39.00	6	1	-	-	-	-	-
1362 Kachor, David. M.	1	1	-	6	6	75.00	6.00	-	-	-	-	-	-	-
1581 Dunthorne,John Liam	2	2	1	29*	45	67.16	45.00	3	-	1	-	-	-	-
1482 Beach, Adam.M.	2	2	1	8*	8	57.14	8.00	-	-	-	-	-	-	-
1587 Smith, Mitchell.D.M.	1	1	-	0	0	0.00	0.00	-	-	1	-	-	-	-
1484 Braid, Alexander.R.	1	1	-	0	0	0.00	0.00	-	-	-	-	-	-	-
1583 Gunasekaran,Arvind	1	1	-	0	0	0.00	0.00	-	-	-	-	-	-	-
1230 Retter, Mark.D.	5	1	-	0	0	0.00	0.00	-	-	3	-	-	-	-
1337 Lucas,Mark.S.	2	-	-	-	-	-	-	-	-	-	-	-	-	-
1456 Mukherjee,Rahul	1	-	-	-	-	-	-	-	-	-	-	-	-	-
Extras					114									

^{*} Denotes dismissals taken as wicket keeper

BOWLING

Poidevin-Gray	z Shield	2002	/2003

Runs Scored Against:	1439	Balls Bowled:	1784		
Wickets Taken:	50	4's Against:	148		
Average / Wicket:	28.78	6's Against:	10		
Balls / Wicket:	35.68	5wi for:	0		
Runs / Over:	4.84	10wm For:	0		
Highest Score Against:	9/266 vs North Sydney (Rd 1				
Lowest Score Against:	259 vs St.George (Rd 5)				

ID	Name	O	M	W	R	Avge	Wd	Nb	4	6	B/W	R/O	Best	5wi
1330	Christian,Daniel.T.	44	1	10	164	16.40	15	8	13	1	28.70	3.43	3 / 29	-
1230	Retter,Mark.D.	42	1	3	205	68.33	19	-	22	-	90.33	4.54	1/36	-
1534	Kulkarni,Mayur	29	1	7	144	20.57	3	-	18	1	25.29	4.88	3 / 40	-
1491	Dooley,Robert.A.	32	3	5	170	34.00	14	-	16	-	41.20	4.95	2 / 39	-
1585	Selvey-Clinton,Paul.J.	44.2	4	8	238	29.75	7	11	31	1	35.50	5.03	2/34	-
1336	Langdon,Andrew.P.	30	3	5	160	32.00	-	-	16	5	36.00	5.33	2/36	-
1584	O'Connor,Mitchell.W.	31.5	4	3	175	58.33	1	1	21	1	64.33	5.44	2 / 25	
	Also Bowled:													
1337	Lucas,Mark.S.	10	1	1	23	23.00	3	-	-	1	63.00	2.19	1 / 23	-
1362	Kachor, David. M.	5	0	2	34	17.00	8	3	4	-	20.50	4.98	2 / 34	-
1456	Mukherjee,Rahul	8	0	3	44	14.67	3	-	4	-	17.00	5.18	3 / 44	-
1513	Ross,David.W.	1	0	0	6	-	-	-	-	-	-	6.00	0/6	-
1587	Smith,Mitchell.D.M.	4	0	0	26	-	1	-	3	-	-	6.24	0 / 26	-

Byes 2 Leg Byes 48



Above: PG Player of the Year Dan Christian smashes one of the back foot vs Randwick at the VG.

Below: The PG team (Clockwise from back left) – R Smith, R Dooley, M Retter, O Higgins, I Foster, P Clinton, M Lucas, D Sue (Mgr), M O'Connor, C Britton, D Christian ©, R Fleming, M Kulkarni.



$\underline{PARTNERSHIPS}$

Poidevin-Gray Shield 2002/2003

Wkt	Rd	Opp.	Bat 1	Sc Bat 2	Sc	P/S	In
1st	6	Randwick-Petersham	Selvey-Clinton,Paul.J.	36 Higgins,Oliver.W.	30	63	1
1st	1	North Sydney	Selvey-Clinton, Paul. J.	22 Thompson, Tristan. J.	39	56	1
2nd	7	Hawkesbury	Selvey-Clinton,Paul.J.	27 Christian, Daniel. T.	101	91	1
2nd	5	St.George	Selvey-Clinton, Paul. J.	25 Christian, Daniel. T.	67	73	1
3rd	5	St.George	Christian, Daniel. T.	67 Foster, Ian. C.	30	59	1
4th	1	North Sydney	O'Connor,Mitchell.W.	32 Foster, Ian. C.	57	48	1
5th	1	North Sydney	Foster, Ian. C.	57 Britton, Christopher. M.	11	47	1
6th	4	Sutherland	Smith,Roger.T.	26 Higgins, Oliver. W.	18*	40	1
7th	5	St.George	Kulkarni,Mayur	20 Fleming Richard.H.	55	61	1
8th	1	North Sydney	Kulkarni,Mayur	10 Dunthorne, John Liam	29*	20	1
9th	3	Eastern Suburbs	Langdon, Andrew.P.	7 Fleming, Richard. H.	27*	25	1
10th	5	St.George	Ross, David.W.	5* Dooley,Robert.A.	2*	9*	1

Analysis by Wicket

Wkt	Inns	N.O	Runs	Avge
1st	6	-	187	31.17
2nd	6	-	291	48.50
3rd	6	-	144	24.00
4th	6	-	138	23.00
5th	6	-	119	19.83
6th	6	-	114	19.00
7th	6	-	150	25.00
8th	6	1	60	12.00
9th	5	-	69	13.80
10th	4	1	13	4.33

A.W.GREEN SHIELD REPORT

University of NSW will perform very well in this competition next year, and will hopefully win it the following year. That is our plan, now we must start to execute it. As you can see I have started with a positive aim of winning this competition in two years time.

Green Shield is serious cricket and players must be honest about their own and their team's performance. At least the players now know how difficult it is to be successful in major competitions, such as the Green Shield. It was the mistake of no-one in particular, but you must admit we were often in total disarray. Richard Dandy did an outstanding job in extremely difficult circumstances. Not only did Richard have a team of limited ability but it was also a very young team of limited experience.

It does not matter if you get beaten, providing you learn from that beating. Some of the boys who played in the Green Shield last year may make the team again and it will be interesting to see if they learnt from the experiences last year. The important ingredients needed for successs in cricket were often not on display in this team. Basics such as bowlers ensuring that all their fieldsman are where they want them and in the right position must occur. Many times this season opposition batsman were thrashing our bowlers, and our bowlers continued to bowl ball after ball without changing their field. It is now time for every bowler to realise what field he needs for what situation and in consultation with his captain ensure they are in the exact spot where they are needed. Richard Dandy was so keen for you to get this right that he once took cones out at lunchtime to show you where fieldsman should be placed.

Another facet of the game and the one which is most important, is rotating the strike. Unless you can "skittle" a team, and we couldn't, it is important when bowling, to build up pressure by bowling tightly and prevent them from rotating the strike. Likewise, unless you are M Slater or R Ponting and can hit numerous fours, the way to succeed when batting is rotating the strike and plenty of singles.

Hopefully, features such as these will dominate our discussion over the next two seasons. When we win this competition in two years time we will look back in amazement and say what happened in 2003. The season coming up will have a hard working selection and coaching panel who will put this team on the right direction. It is now up to the boys to win it for the University in 2005. None of this rugby league hooha where coaches say they'd like to make the final 8. So what.

When we win this competition we can have a full individual analysis of every boy and their strengths. It is pointless going through each individual now, let's wait until we show every one in Sydney how good we really are. Once again it is important to stress the wonderful, enthusiastic job done by Richard Dandy. Many thanks must also go to the captain Andrew Bell and his father for their efforts during the season.

Thank you also to the parents who supported the team through this very tough time. I am sure the parents will get just as much satisfaction as the boys if success comes over the next two seasons. Like 4^{th} and 5^{th} grade do, it is time for this team to enter the field assuming they are going to win and play accordingly. Let the journey begin to win this crown in 2005.

Jim Robson

MATCH SUMMARIES

A.W.Green Shield 2002/2003

Rd	Venue	LO	1st Inns of:	Score	Ov.	1st Inns of:	Score	Ov.
1	Village Green	*	Eastern Suburbs	4/500	60	Uni.of NSW	9/116	60
			Chase, Andrew	1/60	11	Robson, Samuel	37*	
			Robson, Samuel	1/67	7	Lawry, Charles	27	
			Aley,Patrick	1/74	11	Beach, Iain. A.	13	
	Result:		10-Loss on first innings (0) points)				
2	Petersham Oval	*	Uni.of NSW	130	54.2	Randwick-Petersham	58	26
			Dowd,Garrad	23*		Bently,Blake	4/15	7
			Beach, Iain. A.	16		Brooks, Martin	3/11	3
			Passas, William	15		Aley,Patrick	2/5	6
	Result:		07-Won on first innings (6	6 points)				
3	Tunks Park	*	Uni.of NSW	130	58	North Sydney	7/131	45
			Mulder, Christian	25*		Aley,Patrick	3/28	12
			Passas, William	19		Bell, Andrew	2/12	9
			Munusamy, Neshan	17		Brooks, Martin	1/14	4
	Result:		10-Loss on first innings (0) points)				
4	Village Green	*	Mosman	9/193	56	Uni.of NSW	9/168	56
			Aley,Patrick	3/32	12	Lawry, Charles	82	
			Osman,Trent	1/14	5	Robson, Samuel	33	
			Bently,Blake	1/29	11	Mulder, Christian	20*	
	Result:		10-Loss on first innings (0) points)				
5	Caringbah Oval	*	Uni.of NSW	105	37.3	Sutherland	1/107	20
			Windred, Patrick	23		Brooks, Martin	1/8	2
			Bently,Blake	15*				
			Munusamy, Neshan	14				
	Result:		10-Loss on first innings (0	-				
6	Village Green	*	Hawkesbury	4/399	60	Uni.of NSW	9/156	60
			Bell, Andrew	2/62	12	Aley,Patrick	37	
			Beach, Iain. A.	1/56	10	Brooks, Martin	35	
			Pope,Adam	1/57	7	Beach, Iain. A.	16	
	Result:		10-Loss on first innings (0) points)				
7	Hurstville Oval	*	Uni.of NSW	112	43.2	O	2/114	27
			Aley,Patrick	34		Bell, Andrew	1/25	6
			Beach, Aaron. J.	21		Bently,Blake	1/30	7
			Bell, Andrew	14				
	Result:		10-Loss on first innings (0					

BATTING

A.W.G	reen Shield 2002/2003															
Runs S	cored For:	917			Balls	s F	aced:	2288								
Wicket	s Lost:	67			4's F	701	r:	77								
Average / Wicket:					6's F	701	1:	0								
Balls /	Wicket:	34.15			50's For:			1								
Runs /	Over:	2.40			100':	s F	For:	0								
Highes	st Score For:	9/168 vs Mosman (Rd 4)														
Lowes	105 vs Sutherland (Rd 5)															
ID	Name	Mts	Inn	Runs	Avge	4	6	Ct	St	RD	RI	50	100			
1600	Bently,Blake	5	3	2	15	*	25	25.00	1	-	1		-	-	-	-
1604	Lawry,Charles	7	7	-	82		147	21.00	15	-	-	3*	-	1*	1	-
1597	Aley,Patrick	7	7	-	37		109	15.57	10	-	1		-	-	-	-
1610	Robson,Samuel	7	7	1	37	*	87	14.50	7	-	2		-	-	-	-
1605	Mulder,Christian	6	6	2	25	*	58	14.50	4	-	-		-	-	-	-
1603	Dowd,Garrad	4	4	1	23	*	36	12.00	2	-	-		-	-	-	-
1606	Munusamy,Neshan	7	7	2	17		51	10.20	7	-	1		-	-	-	-
1606	Munusamy,Neshan										3*	1*				
1601	Brooks,Martin	6	6	-	35		61	10.17	7	-	-		-	-	-	-
1611	Windred,Patrick	4	4	1	23		27	9.00	4	-	-		-	-	-	-
1577	Beach,Iain.A.	7	7	-	16		56	8.00	8	-	1		-	1	-	-
1598	Beach, Aaron.J.	5	5	-	21		40	8.00	5	-	1		-	-	-	-
1599	Bell,Andrew	7	7	-	14		37	5.29	5	-	2		1	-	-	-
	Also Batted:															
1608	Passas,William	2	2	-	19		34	17.00	2	-	-		-	-	-	-
1559	Pryde,Nicholas	2	2	-	4		5	2.50	-	-	-		-	-	-	-
1607	Osman,Trent	3	2	-	2		3	1.50	-	-	-		1	-	-	-
1609	Pope,Adam	2	1	1	5	*	5	-	-	-	-		-	-	-	-
1602	Chase,Andrew	2	-	-	-		-	-	-	-	-		-	-	-	-
	Extras						136									

^{*}denotes dismissals taken as wicketkeeper

BOWLING

Runs Scored Against:				Ball	s Bowl	ed:	1823	3						
Wickets Taken:		37 4's Against:		t:	164									
Average / Wicket:		40.59 6's Ag		Agains	Against:									
Balls / Wicket:			7	5wi for:			0							
Runs/	ans / Over: 4.9				m For:		0							
Highes	t Score Against:	4/500) vs	East	ern Sub	ourbs (l	Rd 1)							
Lowest	Score Against:	58 vs	Rar	ndwi	ick-Pet	ersham	ı (Rd	2)						
ID	Name	О	M	W	Runs	Avge	Wd	Nb	4	6	B/W	R/O	Best	5wi
1600	Bently,Blake	36	7	6	111	18.50	-	-	10	1	36.00	3.08	4 / 15	-
1597	Aley,Patrick	65	13	9	237	26.33	10	-	24	2	44.44	3.56	3 / 28	-
1599	Bell,Andrew	54	6	8	248	31.00	8	1	33	-	41.63	4.47	2 / 12	-
1611	Windred Patrick	33	1	0	219	_	11	5	29	_	_	6 14	0 / 24	_

1600	Bently,Blake	36	7	6	111	18.50	-	-	10	1	36.00	3.08	4 / 15	-
1597	Aley,Patrick	65	13	9	237	26.33	10	-	24	2	44.44	3.56	3 / 28	-
1599	Bell,Andrew	54	6	8	248	31.00	8	1	33	-	41.63	4.47	2 / 12	-
1611	Windred,Patrick	33	1	0	219	-	11	5	29	-	-	6.14	0 / 24	-
	Also Bowled:													
1607	Osman,Trent	5	0	1	14	14.00	-	-	1	-	30.00	2.80	1 / 14	-
1601	Brooks,Martin	19	1	5	115	23.00	-	1	14	1	23.00	6.00	3 / 11	-
1608	Passas,William	16	1	1	57	57.00	4	-	2	-	100.00	3.42	1 / 45	-
1602	Chase, Andrew	13	0	1	81	81.00	8	1	9	-	87.00	5.59	1/60	-
1609	Pope,Adam	13	1	1	89	89.00	3	1	10	-	82.00	6.51	1 / 57	-
1610	Robson,Samuel	16	1	1	121	121.00	2	2	16	2	100.00	7.26	1 / 67	-
1577	Beach,Iain.A.	22	2	1	136	136.00	2	-	14	1	134.00	6.09	1/56	-
1598	Beach, Aaron.J.	2	0	0	17	-	-	-	2	-	-	8.50	0 / 17	-
	Byes				32									
	Leg Byes				25									

PARTNERSHIPS

A.W.Green Shield 2002/2003

Wkt	Rd	Opp.	Bat 1	Sc	Bat 2	Sc	P/S	In
1st	1	Eastern Suburbs	Lawry, Charles	27	Beach, Iain. A.	13	37	1
2nd	6	Hawkesbury	Lawry, Charles	8	Dowd,Garrad	11	21	1
3rd	4	Mosman	Robson,Samuel	33	Lawry, Charles	82	113	1
4th	3	North Sydney	Passas,William	19	Robson,Samuel	5	6	1
5th	5	Sutherland	Munusamy,Neshan	14	Aley,Patrick	12	27	1
6th	7	St.George	Beach, Aaron. J.	21	Aley,Patrick	34	36	1
7th	6	Hawkesbury	Brooks, Martin	35	Aley,Patrick	37	71	1
8th	3	North Sydney	Munusamy,Neshan	17	Mulder,Christian	25*	31	1
9th	3	North Sydney	Aley,Patrick	13	Mulder,Christian	25*	25	1
10th	5	Sutherland	Windred, Patrick	23	Bently,Blake	15*	39	1

Analysis By Wicket

Wkt	Inn	No	Runs	Avge
1st	7	-	86	12.29
2nd	7	-	72	10.29
3rd	7	-	205	29.29
4th	7	-	14	2.00
5th	7	-	71	10.14
6th	7	-	69	9.86
7th	7	-	119	17.00
8th	7	-	84	12.00
9th	7	-	75	10.71
10th	7	3	122	30.50

COMBINED CLUB STATISTICS 2002/2003

BATTING

Combined Club Statistics 2002/2003 Fielding													
Runs Scored For:	25093	3	Ball	s Fac	ed:	44193	Catch	ies (Fieldsn	nan)	:		354
Wickets Lost:	1047		4's I	or:		2622	Catch	ies (Wicket	Kee	per)	:	190
Average / Wicket:	23.97	•	6's I	or:		125	Stum	ping	gs:				33
Balls / Wicket:	42.21		50's	For:		93	Run (Outs	s (Direc	t Hi	:):		15
Runs / Over:	3.41		100'	s For	:	22	Run (Outs	s (Indire	ect):			36
Highest Score For:	2nd (Grad	e - 7/	/386 v	s Blac	ktown ((Rd7)						
Lowest Score For:	1st G	rade	- 75	vs N	orther	n Distri	cts (Ro	d6)					
ID Name	Mts	Inn	No	HS	Runs	Avge	4	6	Ct St	RD	RI	50	100
1330 Christian,Daniel.T.	24	29	2	161	1072	39.70	127	14	7	1	-	6	3
1584 O'Connor,Mitchell.W.	21	23	3	111	640	32.00	89	4	9	-	2	3	1
1326 Sutton,Luke.D.	18	22	-	102	637	28.95	62	-	41* 5*	-	4*	2	1
1523 Watson, Michael. G.	18	23	3	101	619	30.95	67	3	11	-	1	2	1
412 Hayward, Matthew.W.	8	8	2	155	615	102.50	77	4	5	-	-	2	3
1325 Elliott,Michael.R.	19	23	1	164	586	26.64	77	14	5	-	2	2	2
1322 Hamman,Rowan.M.K.	15	16	-	100	573	35.81	84	-	6	-	1	4	1
145 Carson,Peter.W.	13	12	1	153	540	49.09	81	6	5	-	-	2	2
1585 Selvey-Clinton,Paul.J.	21	25	1	75	535	22.29	56	3	3	1	-	3	-
1416 Richardson, Timothy. S.	19	24	2	66*	532	24.18	63	-	12	-	-	4	-
822 Robson, James. G.	16	17	4	111*	507	39.00	33	-	2	-	-	2	1
144 Carson, David. J.	16	20	2	119	501	27.83	51	3	2	-	1	1	1
1208 Hoare,Todd.J.	18	22	1	75	498	23.71	52	-	6	-	2	3	-
478 Jebb, David.C.	15	17	1	70	495	30.94	59	1	8	-	-	3	-
344 Gerber, Simon. B.H.	15	17	1	92	469	29.31	60	-	5	-	-	3	-
884 Slater, Michael. J.	6.5	8	-	193	465	58.13	49	8	6	1	-	-	2
1578 Bridges,Scott.A.	15	15	1	101	453	32.36	50	6	3	-	1	3	1
1578 Bridges,Scott.A.									1* -	-	-		
1580 Cox,Bradley.S.	10	11	1	121	446	44.60	63	4	6	-	1	2	1
1590 Dandy,Richard	13	16	-	139	435	27.19	59	1	7	-	-	2	1
1590 Dandy,Richard									2* -	-	-		
546 Leahy,Mark.C.	17	19	-	92	433	22.79	54	5	12	-	-	3	-
476 Jameson, Christopher. W.	15	16	-	81	430	26.88	36	2	4	-	-	3	-
663 Mitchell,Peter.B.	16	18	2	62*	422	26.38	34	4	23* 6*	-	2*	1	-
663 Mitchell,Peter.B.									2	-	-		
1426 Foster,Ian.C.	20	21	4	82*	410	24.12	54	-	3	-	1	2	-
1527 Bennett, Mark.C.	16	16	-	89	398	24.88	49	-	6	-	1	1	-
1534 Kulkarni,Mayur	22	24	3	62*	363	17.29	32	-	3	-	-	2	-

1423	Britton, Christopher. M.	18	20	1	69	362	19.05	48	-	18	-	1	1	-
1582	Fleming,Richard.H.	18	21	1	58	361	18.05	32	1	4	-	1	2	-
255	Dixon,James.S.	13	14	3	60*	348	31.64	37	6	2	-	3	2	-
483	Johnson,Andrew.W.	12	14	2	85	345	28.75	48	1	5	-	-	2	-
1420	Chandra,Sandeep	8	9	1	142*	331	41.38	24	-	8	1	1	1	1
1498	Higgins,Oliver.W.	21	20	3	81*	310	18.24	28	1	27* 6*	-	3*	1	-
1498	Higgins,Oliver.W.									-	-	1		
1417	Langford-Smith,David	19	20	6	44*	306	21.86	47	1	12	-	2	-	-
1540	Pigg,Micheal.W.	15	17	-	83	305	17.94	41	2	3	-	1	2	-
1504	Maxwell,Craig.P.	16	16	3	62	299	23.00	39	6	4	-	-	2	-
1052	Zehner,Eric.J.W.	15	13	1	93	293	24.42	41	2	1	1	-	3	-
1583	Gunasekaran,Arvind	14	16	1	84	282	18.80	30	-	2	-	-	2	-
1418	Bhandari,Danny	15	17	1	45	279	17.44	32	-	10	-	2	-	-
1536	Bell,David.E.	11	12	2	52	276	27.60	33	-	5	-	-	1	-
1329	Cox, Timothy.D.	19	17	5	86*	251	20.92	25	1	4	-	-	1	-
1588	Masood,Imran	7	9	1	80*	241	30.13	31	2	4	-	1	1	-
1588	Masood,Imran									1* -	-	1*		
1340	Ornelas,Ian	7	11	1	74	235	23.50	22	-	1	-	-	1	-
1482	Beach, Adam.M.	17	16	1	58	235	15.67	16	-	3	1	1	1	-
1531	Dunne,David.J.	12	15	-	66	231	15.40	22	1	11* 1*	-	2*	1	-
1520	Danenbergsons,Karl	17	17	4	48	225	17.31	21	1	10	-	1	-	-
1545	Maroulis,Jim	10	11	1	57	215	21.50	20	1	3	1	-	1	-
1545	Maroulis,Jim									3* 1*	-	2*		
979	Vonwiller,Christoph.C.	13	14	1	39	193	14.85	22	-	2	-	-	-	-
765	Plunkett-Cole, Matthew	11	14	-	45	185	13.21	17	1	4	-	1	-	-
765	Plunkett-Cole, Matthew									4* 1*	-	-		
1491	Dooley,Robert.A.	13	12	4	86*	179	22.38	14	-	4	-	-	1	-
1581	Dunthorne,John Liam	13	16	3	29*	177	13.62	15	-	4	-	1	-	-
930	Taylor,Lachlan.R.	15	16	1	50	172	11.47	21	2	2	1	-	1	-
1519	Bedi,Jaideep	16	15	5	35	152	15.20	18	-	8	-	2	-	-
1604	Lawry,Charles	7	7	-	82	147	21.00	15	-	- 3*	-	1*	1	-
1541	Smith,Roger.T.	21	16	5	26	136	12.36	16	-	39* 4*	-	6*	-	-
1535	Thompson, Tristan. J.	4	4	-	78	132	33.00	16	1	-	-	-	1	-
1549	Leemhuis,Joost	13	11	-	49	131	11.91	19	-	5	-	2	-	-
1592	Appleton.Mark.S.	5	8	2	44	125	20.83	11	2	1	-	2	-	-
1577	Beach,Iain.A.	16	17	1	16	122	7.63	12	-	3	-	3	-	-
266	Dornan,Nigel.C.	17	12	3	32*	114	12.67	13	-	2	-	-	-	-
910	Stephen,Darren.J.	18	13	7	27*	113	18.83	10	-	5	-	-	-	-
1597	Aley,Patrick	7	7	-	37	109	15.57	10	-	1	-	-	-	-
19	Anderson, Christopher	3	3	1	85*	105	52.50	15	1	-	-	-	1	-

1550	Maguire,Peter.H.	13	10	2	33	102	12.75	14	_	10	1	_	_	_
	Mag, Michael	15	16	4	36	100	8.33	11	_	7	-	1	_	_
	Dennis, Gregory. M.	13	11	2	40	99	11.00	14	_	3	_	_		_
	Spenceley, Graeme	2	1	1	90*	90	-	10	_	1	_	_	1	_
	Robson,Samuel	7	7	1	37*	87	14.50	7	_	2	_	_	_	_
	Smith, Mitchell.D.M.	6.5	8	1	37*	86	12.29	8	1	2	_	_		_
	Little,David.A.	10	9	1	32	86	10.75	12	1	17* 3*	_	3*	_	_
	Sidebottom, Anthony. J.	12	10	4	19*	85	14.17	9	_	4	_	2	_	_
	Serov,Paul	11	12	2	18*	76	7.60	7	_	3	_	_	_	_
	Braid, Alexander.R.	3	2	1	64*	64	64.00	11	_	5* 1*	_	1*	1	_
	Thomas, Christopher. M.	13	10	5	27	64	12.80	6	_	5	_	_	-	_
	Lockett,Benjamin.M.	15	15	8	16	63	9.00	7	3	1	_	_	_	_
	Brooks, Martin	6	6	_	35	61	10.17	7	_	_	_	_	_	_
	Langdon, Andrew.P.	14	12	3	18	60	6.67	5	1	4	_	_	_	_
	Churcher,Benjamin.J.	3	4	1	44	59	19.67	9	_	8* 1*	_	_	_	_
	Mulder,Christian	6	6	2	25*	58	14.50	4	_	_	_	_	_	_
	Fleming,Talaesen	4	4	_	38	57	14.25	11	_	1	1	_	_	_
	Munusamy,Neshan	7	7	2	17	51	10.20	7	_	3* 1*	-	_	_	_
	Munusamy,Neshan									1	-	_		
	Ross,David.W.	7	6	4	15*	48	24.00	5	1	3	-	1	-	_
908	Stark,Robert.W.	14	10	5	27*	47	9.40	3	-	6	1	_	-	-
1334	Clowes,Gerhan.C.	6	5	2	29	42	14.00	4	1	-	-	1	-	-
380	Gregg,Micheal.J.	11	10	1	25	41	4.56	3	-	-	-	-	-	-
1333	Bhatti,Hammad	7	4	3	20*	40	40.00	5	-	1	-	-	-	-
1598	Beach, Aaron.J.	5	5	-	21	40	8.00	5	-	1	-	-	-	-
1599	Bell,Andrew	7	7	-	14	37	5.29	5	-	2	1	-	-	-
1323	Heysen,David.C.H.	17	12	4	17	37	4.63	4	-	1	-	1	-	-
1230	Retter,Mark.D.	9.5	3	1	32*	36	18.00	6	-	3	1	-	-	-
1603	Dowd,Garrad	4	4	1	23*	36	12.00	2	-	-	-	-	-	-
1613	Day,James	1	1	1	34*	34	-	2	1	-	-	-	-	-
1608	Passas,William	2	2	-	19	34	17.00	2	-	-	-	-	-	-
1499	Janzen,Nicholas.R.	7	4	3	17*	33	33.00	1	-	4	-	-	-	-
1362	Kachor,David.M.	6	5	1	12	29	7.25	1	-	1	-	-	-	-
1611	Windred,Patrick	4	4	1	23	27	9.00	4	-	-	-	-	-	-
1524	Bannerman,Brett	9	8	2	12*	27	4.50	2	1	1	1	-	-	-
1600	Bently,Blake	5	3	2	15*	25	25.00	1	-	1	-	-	-	-
666	Mohideen,Sohail.A.	5	5	-	9	20	4.00	2	-	3	-	-	-	-
	Simmons,Paul	3	3	-	10	19	6.33	3	-	3* -	-	2*	-	-
	Shete,Vishal	4	3	1	13	16	8.00	-	-	-	-	-	-	-
1551	Mampitiyarachchi,C	2	2	-	14	15	7.50	2	-	1	-	-	-	-

	i .													
1456	Mukherjee,Rahul	4.5	1	-	13	13	13.00	2	-	-	-	-	-	-
1337	Lucas,Mark.S.	9	9	1	3*	10	1.25	-	-	2	-	1	-	-
1612	Ramanan,Dineshwar	1.5	1	-	6	6	6.00	-	-	1	-	-	-	-
1609	Pope,Adam	2	1	1	5*	5	-	-	-	-	-	-	-	-
1559	Pryde, Nicholas	2	2	-	4	5	2.50	-	-	-	-	-	-	-
1607	Osman,Trent	3	2	-	2	3	1.50	-	-	-	1	-	-	-
1591	Concliffe,Patrick	2	1	-	0	0	0.00	-	-	1	-	-	-	-
1321	Neilan, Andrew. M.	2	1	-	0	0	0.00	-	-	2*	 -	-	-	-
1602	Chase,Andrew	2	-	-	-	-	-	-	-	-	-	-	-	-
	Extras					1929								
	Difference					-5								
	Absents		1									-1		

^{*}denotes dismissals taken as wicket keeper

BOWLING

Combined Club Statistics 2002/2003

Runs Scored Against: 26240 Balls Bowle			led:	: 44270											
Wicke	ets Taken:	1040)	4's A	Agains	st:	2733	3							
Avera	age / Wicket:	25.23	3	6's A	Agains	st:	184								
Balls	/ Wicket:	42.57	7	5wi	For:		25								
Runs	/ Over:	3.56		10 w	m For	:	1								
Highe	est Score Against:	A.W	.Gr	een	Shield	l - 4/500) vs I	East	ern S	ubu	rbs (Rd	1)			
Lowe	st Score Against:	A.W	Gı.Gı	een	Shield	l - 58 vs	Rar	ndwi	ick-P	eter	sham (I	Rd2)			
ID	Name	О	M	W	R	Avge	Wd	Nb	4	6	B/W	R/O	Be	st	5wi
908	Stark,Robert.W.	251	51	55	731	13.29	12	1	68	10	27.65	2.88	8 /	16	4
1417	Langford-Smith,David	315	53	49	1201	24.51	16	10	123	6	39.08	3.76	5 /	53	1
910	Stephen, Darren. J.	286	60	47	1002	21.32	3	3	115	7	36.66	3.49	7 /	78	2*
1323	Heysen,David.C.H.	260	37	41	1045	25.49	10	38	131	7	39.32	3.89	8 /	65	3
1586	Sidebottom,Anthony.J.	165	37	33	478	14.48	7	2	53	1	30.24	2.87	4 /	17	-
1520	Danenbergsons,Karl	245	31	33	1005	30.45	6	14	95	16	45.12	4.05	5 /	99	1
266	Dornan,Nigel.C.	236	64	32	604	18.88	4	2	56	3	44.53	2.54	6 /	64	1
930	Taylor,Lachlan.R.	202	52	28	540	19.29	11	48	53	-	45.39	2.55	5 /	49	2
979	Vonwiller,Christoph.C.	184	48	27	582	21.56	6	4	70	-	41.37	3.13	5 /	4	1
1336	Langdon,Andrew.P.	180	33	26	700	26.92	2	1	72	18	41.73	3.87	5 /	57	1
1525	Lockett,Benjamin.M.	201	33	26	806	31.00	34	2	101	2	47.85	3.89	4 /	63	-
255	Dixon,James.S.	132	27	25	378	15.12	-	5	29	6	32.04	2.83	5 /	31	1
1549	Leemhuis,Joost	225	68	24	622	25.92	8	17	68	3	57.25	2.72	5 /	70	1
1418	Bhandari,Danny	113	20	23	380	16.52	10	-	35	2	29.87	3.32	4 /	32	-
1329	Cox, Timothy.D.	225	54	23	659	28.65	7	8	72	3	59.43	2.89	5 /	64	1
822	Robson, James. G.	166	47	22	340	15.45	1	-	23	4	45.41	2.04	5 /	36	1

1580	Cox,Bradley.S.	135	48	21	344	16.38	7	1	40	1	39.10	2.51 7 / 61	2
1519	Bedi,Jaideep	230	67	21	645	30.71	3	-	74	11	65.90	2.80 4 / 35	-
589	Mag,Michael	190	38	19	627	33.00	1	1	75	2	60.11	3.29 4 / 71	-
1209	Dennis,Gregory.M.	183	35	19	662	34.84	26	1	79	2	59.32	3.52 6 / 61	1
1330	Christian,Daniel.T.	122	7	18	591	32.83	23	43	63	3	44.33	4.44 3 / 29	-
1052	Zehner,Eric.J.W.	201	41	18	680	37.78	11	11	75	1	68.22	3.32 3 / 20	-
1427	Serov,Paul	81	19	17	345	20.29	3	1	40	3	29.06	4.19 4 / 31	-
1504	Maxwell,Craig.P.	177	32	17	608	35.76	39	12	56	-	65.47	3.28 2 / 20	-
1524	Bannerman,Brett	136	22	16	430	26.88	2	1	43	-	51.19	3.15 2 / 16	-
1443	Thomas, Christopher. M.	174	35	16	602	37.63	5	12	62	2	66.50	3.39 2 / 20	-
1584	O'Connor,Mitchell.W.	155	23	16	680	42.50	1	1	86	4	58.31	4.37 3 / 2	-
145	Carson,Peter.W.	58	8	15	286	19.07	2	-	27	12	23.40	4.89 3 / 26	-
1499	Janzen,Nicholas.R.	88	17	15	303	20.20	7	-	28	5	35.67	3.40 4 / 66	-
1550	Maguire,Peter.H.	140	34	15	394	26.27	19	-	38	6	57.27	2.75 4 / 18	-
1545	Maroulis,Jim	108	25	14	355	25.36	1	2	44	4	46.43	3.28 4 / 50	-
1491	Dooley,Robert.A.	94	16	13	340	26.15	41	4	27	-	46.85	3.35 3 / 33	-
1585	Selvey-Clinton,Paul.J.	80	8	13	398	30.62	13	14	55	1	39.15	4.69 3 / 39	-
380	Gregg,Micheal.J.	123	31	12	432	36.00	3	-	52	7	61.75	3.50 4 / 71	-
412	Hayward,Matthew.W.	113	36	11	279	25.36	3	-	35	-	62.00	2.45 3 / 34	-
1333	Bhatti,Hammad	94	20	11	310	28.18	-	2	35	4	51.45	3.29 3 / 65	-
1513	Ross,David.W.	58	14	10	178	17.80	-	-	25	1	34.80	3.07 3 / 11	-
1587	Smith, Mitchell.D.M.	50	8	10	183	18.30	16	4	17	-	32.00	3.43 4 / 26	-
1578	Bridges,Scott.A.	56	9	10	236	23.60	-	-	29	3	33.90	4.18 5 / 30	1
144	Carson,David.J.	79	13	10	261	26.10	7	-	21	3	48.20	3.25 3 / 27	-
1456	Mukherjee,Rahul	38	6	9	128	14.22	7	2	14	-	26.33	3.24 3 / 10	-
1597	Aley,Patrick	65	13	9	237	26.33	10	-	24	2	44.44	3.56 3 / 28	-
1337	Lucas,Mark.S.	58	9	9	250	27.78	3	3	24	5	39.78	4.19 5 / 37	1
1230	Retter,Mark.D.	100	12	9	465	51.67	32	3	51	-	70.56	4.39 3 / 25	-
1534	Kulkarni,Mayur	49	1	8	232	29.00	3	1	27	1	37.25	4.67 3 / 40	-
1599	Bell,Andrew	54	6	8	248	31.00	8	1	33	-	41.63	4.47 2 / 12	-
1592	Appleton.Mark.S.	45	8	7	135	19.29	8	2	12	1	40.57	2.85 4 / 45	-
1600	Bently,Blake	36	7	6	111	18.50	-	-	10	1	36.00	3.08 4 / 15	-
1601	Brooks,Martin	19	1	5	115	23.00	-	1	14	1	23.00	6.00 3 / 11	-
1482	Beach, Adam.M.	32	4	5	118	23.60	4	2	17	-	39.60	3.58 4 / 40	-
1362	Kachor, David. M.	44	4	5	192	38.40	13	5	23	1	56.80	4.06 2 / 34	-
1334	Clowes,Gerhan.C.	52	10	5	207	41.40	10	5	21	-	65.40	3.80 2 / 61	-
1425	Spenceley,Graeme	19	4	4	60	15.00	5	-	6	-	30.25	2.98 2 / 16	-
1588	Masood,Imran	25	9	4	61	15.25	-	1	4	-	37.75	2.42 2 / 17	-
1208	Hoare,Todd.J.	5	0	3	20	6.67	1	-	2	-	10.33	3.87 2 / 15	-
1551	Mampitiyarachchi,C	13	1	3	64	21.33	1	7	6	1	29.67	4.31 3 / 28	-

1583 Gunasekaran,Arvind	18	2	3	84	28.00	3	1	8	2	37.33	4.50 2 / 9	_
1591 Concliffe,Patrick	27	3	2	95	47.50	4	4	10	_	85.00	3.35 1 / 20	_
1577 Beach,Iain.A.	40	6	2	192	96.00	3	_	23	1	121.50	4.74 1 / 46	_
1589 Simmons,Paul	1	0	1	6	6.00	-	1	1	_	7.00	5.14 1 / 6	_
344 Gerber, Simon. B.H.	1	0	1	7	7.00	-	-	1	-	6.00	7.00 1 / 7	-
1613 Day,James	4	1	1	8	8.00	-	-	-	-	24.00	2.00 1 / 8	-
1607 Osman,Trent	5	0	1	14	14.00	-	-	1	-	30.00	2.80 1 / 14	-
1420 Chandra,Sandeep	7.5	1	1	41	41.00	-	1	5	1	48.00	5.13 1 / 30	-
1608 Passas,William	16	1	1	57	57.00	4	-	2	-	100.00	3.42 1 / 45	-
1602 Chase, Andrew	13	0	1	81	81.00	8	1	9	-	87.00	5.59 1 / 60	-
1609 Pope,Adam	13	1	1	89	89.00	3	1	10	-	82.00	6.51 1 / 57	-
1325 Elliott,Michael.R.	23	1	1	108	108.00	-	-	12	-	142.00	4.56 1 / 53	-
1610 Robson,Samuel	16	1	1	121	121.00	2	2	16	2	100.00	7.26 1 / 67	-
1540 Pigg,Micheal.W.	1	0	0	4	-	1	-	-	-	-	3.43 0 / 4	-
1582 Fleming,Richard.H.	9	0	0	35	-	4	-	1	-	-	3.62 0 / 1	-
1536 Bell,David.E.	3	0	0	13	-	-	-	2	-	-	4.33 0 / 13	-
1527 Bennett, Mark.C.	5	0	0	31	-	5	-	3	-	-	5.31 0 / 31	-
1612 Ramanan,Dineshwar	13	0	0	73	-	2	1	8	1	-	5.41 0 / 23	-
478 Jebb, David.C.	6	0	0	34	-	-	1	5	-	-	5.51 0 / 34	-
1575 Shete,Vishal	3	0	0	17	-	-	-	2	-	-	5.67 0 / 17	-
1611 Windred, Patrick	33	1	0	219	-	11	5	29	-	-	6.14 0 / 24	-
1598 Beach, Aaron. J.	2	0	0	17	-	-	-	2	-	-	8.50 0 / 17	-
1340 Ornelas,Ian	2	0	0	23	-	-	-	4	-	-	11.50 0 / 23	-
1423 Britton, Christopher. M.	1	0	0	12	-	-	-	1	1	-	12.00 0 / 12	-
Absents			2									
Byes				360								
Difference				11								
Leg Byes				603								
*denotes 10 wickets in a matc	h tak	en										

PARTNERSHIPS

Combined Club Statistics 2002/2003

Wkt	Rd	Орр.	Gr	Bat 1	Sc.	Bat 2	Sc.	P/S	Inn
1st	4	Penrith	4	Jebb,David.C.	57	Dandy,Richard	139	131	1
1st	12	Blacktown	4	Jebb,David.C.	65	Chandra,Sandeep	51	120	1
1st	2	Bankstown	2	Hoare,Todd.J.	53	Leahy,Mark.C.	88	119	1
1st	11	Fairfield-Lilverpool	1	Hoare,Todd.J.	48	Sutton,Luke.D.	79	116	1
1st	3	Sydney University	5	Dandy,Richard	62	Kulkarni,Mayur	62*	100	2
1st	7	UTS-Balmain	4	Jebb,David.C.	49	Jameson, Christopher. W.	47	100	1

2nd	11	Fairfield-Lilverpool	1	Christian, Daniel. T.	55 Sutton, Luke.D.	79	98	1
3rd	3	Sydney University	1	Sutton, Luke.D.	84 Slater, Michael. J.	193	195	1
3rd		! North Sydney	LO		33 Slater, Michael. J.	113	128	1
					· ·			
3rd	15	Gordon	2	Hamman,Rowan.M.K.	78 Cox,Bradley.S.	65*	116	1
3rd	4	Mosman	GS	Robson,Samuel	33 Lawry, Charles	82	113	1
3rd	12	Blacktown	1	Sutton, Luke.D.	32 Christian, Daniel. T.	161	106	1
4th	6	Burwood	MC	Anderson, Christopher	85* Spenceley, Graeme	90*	173*	1
4th	5	Parramatta	1	Christian, Daniel. T.	68 Carson, David. J.	119	165	1
5th	8	Western Suburbs	5	Beach, Adam.M.	58 Chandra, Sandeep	142*	145	1
5th	4	Penrith	2	Foster, Ian. C.	82* O'Connor, Mitchell.W.	67*	143*	1
5th	1	Randwick-Petersham	2	Foster, Ian. C.	29 Elliott, Michael. R.	113	120	1
5th	15	Gordon	3	Johnson, Andrew. W.	85 Bridges, Scott. A.	30	113	1
5th	10	St.George	3	Johnson, Andrew. W.	51 Bridges, Scott. A.	101	109	1
5th	3	Sydney University	4	Bell,David.E.	46 Bridges,Scott.A.	87	103	1
6th	5	Parramatta	5	Carson, Peter. W.	144 Robson, James. G.	111	255	1
6th	3	Sydney University	2	Elliott,Michael.R.	164 Hayward, Matthew.W.	89*	161	1
6th	8	Western Suburbs	4	Dixon, James. S.	45 Braid, Alexander.R.	64*	108	2
6th	QF	Randwick-Petersham	2	Cox,Bradley.S.	81 Carson, Peter. W.	55	105	1
7th	11	Fairfield-Lilverpool	2	Zehner, Eric. J.W.	93 Hayward, Matthew.W.	106*	167	1
7th	8	Western Suburbs	3	Higgins,Oliver.W.	40 Carson, Peter. W.	153	125	1
8th	10	St.George	2	Zehner, Eric. J.W.	73 Hayward, Matthew.W.	155	172	1
9th	5	Parramatta	4	Dornan, Nigel.C.	32* Retter, Mark.D.	32*	79*	1
10th	5	Parramatta	2	Hayward, Matthew.W.	138 Thomas, Christopher. M.	11*	77	1

Analysis By Wicket

Wkt	Inn	NO	Runs	Avge
1st	128	-	3438	26.86
2nd	128	3	2843	22.74
3rd	124	1	3783	30.76
4th	123	7	3154	27.19
5th	115	6	3024	27.74
6th	108	4	2552	24.54
7th	104	5	2119	21.40
8th	98	5	1685	18.12
9th	92	10	1462	17.83
10th	79	11	1033	15.19

BONUS POINTS COMPETITION 2002/2003

Player	Mts	Points	Avge	Player	Mts	Points	Avge
Stark,Robert.W.	12	1984	165.33	Selvey-Clinton,Paul.J.	15	640	42.67
Sutton,Luke.D.	14	1820	130.00	Jameson, Christopher. W.	13	635	48.85
Langford-Smith,David	15	1668	111.20	Bennett,Mark.C.	15	631	42.07
Stephen,Darren.J.	14	1448	103.43	Gerber,Simon.B.H.	13	601	46.23
Hayward,Matthew.W.	8	1370	171.25	Beach, Adam.M.	14.5	562	38.76
Heysen,David.C.H.	14	1302	93.00	Johnson, Andrew. W.	12	535	44.58
Robson, James. G.	14	1281	91.50	Slater,Michael.J.	4.5	530	117.78
Mitchell,Peter.B.	14	1280	91.43	Pigg,Micheal.W.	15	525	35.00
Cox,Bradley.S.	8	1231	153.88	Janzen, Nicholas. R.	7	518	74.00
Dixon,James.S.	13	1213	93.31	Thomas, Christopher. M.	12	514	42.83
Sidebottom,Anthony.J.	12	1190	99.17	Gunasekaran,Arvind	13	502	38.62
Christian,Daniel.T.	15	1181	78.73	Masood,Imran	7	496	70.86
O'Connor,Mitchell.W.	14	1161	82.93	Dooley,Robert.A.	8	487	60.88
Carson,Peter.W.	11	1139	103.55	Bell,David.E.	11	476	43.27
Danenbergsons,Karl	13	1093	84.08	Foster,Ian.C.	14	456	32.57
Bhandari,Danny	13	1072	82.46	Kulkarni,Mayur	13.5	454	33.63
Bridges,Scott.A.	15	1068	71.20	Bannerman,Brett	9	437	48.56
Vonwiller,Christoph.C.	13	1048	80.62	Fleming,Richard.H.	12	424	35.33
Higgins,Oliver.W.	15	1022	68.13	Plunkett-Cole,Matthew	9	401	44.56
Smith,Roger.T.	15	1013	67.53	Gregg,Micheal.J.	11	396	36.00
Leemhuis,Joost	13	1001	77.00	Smith,Mitchell.D.M.	5.5	376	68.36
Elliott,Michael.R.	15	993	66.20	Appleton.Mark.S.	5	355	71.00
Hamman,Rowan.M.K	12	936	78.00	Bhatti,Hammad	7	355	50.71
Dornan,Nigel.C.	15	925	61.67	Lucas,Mark.S.	7	340	48.57
Watson,Michael.G.	15	854	56.93	Ross, David.W.	6	338	56.33
Taylor,Lachlan.R.	13	832	64.00	Churcher,Benjamin.J.	3	314	104.67
Britton, Christopher. M.	14	831	59.36	Ornelas,Ian	7	310	44.29
Zehner,Eric.J.W.	13	826	63.54	Braid, Alexander.R.	2	239	119.50
Dandy,Richard	13	825	63.46	Spenceley,Graeme	2	235	117.50
Carson, David. J.	13	818	62.92	Retter,Mark.D.	4.5	231	51.33
Lockett,Benjamin.M.	15	818	54.53	Dunthorne,John Liam	11	222	20.18
Jebb,David.C.	15	810	54.00	Clowes, Gerhan. C.	6	182	30.33
Maxwell,Craig.P.	14	797	56.93	Mukherjee,Rahul	3.5	178	50.86
Maroulis,Jim	10	790	79.00	Beach,Iain.A.	9	176	19.56
Hoare,Todd.J.	15	776	51.73	Anderson, Christopher	3	150	50.00
Bedi,Jaideep	14	768	54.86	Kachor, David. M.	5	143	28.60
Chandra,Sandeep	8	766	95.75	Mampitiyarachchi,C	2	130	65.00

Leahy,Mark.C.	15	759	50.60	Simmons,Paul	3	129	43.00
Maguire,Peter.H.	13	757	58.23	Thompson, Tristan. J.	3	128	42.67
Cox, Timothy.D.	13	752	57.85	Fleming, Talaesen	4	117	29.25
Richardson, Timothy. S.	15	745	49.67	Mohideen, Sohail. A.	5	90	18.00
Langdon, Andrew.P.	11	739	67.18	Concliffe,Patrick	2	70	35.00
Mag,Michael	15	730	48.67	Day,James	1	64	64.00
Dennis, Gregory.M.	13	729	56.08	Neilan, Andrew. M.	2	50	25.00
Little,David.A.	10	666	66.60	Shete, Vishal	4	36	9.00
Dunne, David. J.	11.5	666	57.91	Ramanan,Dineshwar	1.5	26	17.33
Serov,Paul	11	641	58.27				

Most per Grade

	I				ı		
Player	Mts	Points	Avge	Player	Mts	Points	Avge
1st Grade				5th Grade			
Sutton,Luke.D.	14	1820	130.00	Stark,Robert.W.	10	1499	149.90
Langford-Smith,David	15	1668	111.20	Robson, James. G.	14	1281	91.50
Stephen,Darren.J.	14	1448	103.43	Mitchell,Peter.B.	14	1280	91.43
Heysen,David.C.H.	14	1302	93.00	Sidebottom, Anthony. J.	11	1183	107.55
Christian,Daniel.T.	15	1181	78.73	Maxwell,Craig.P.	9.5	639	67.26
Danenbergsons,Karl	13	1093	84.08	Gerber,Simon.B.H.	11	568	51.64
Watson,Michael.G.	15	854	56.93	Taylor,Lachlan.R.	6.5	538	82.77
Richardson, Timothy.S.	15	745	49.67	Beach,Adam.M.	10	406	40.60
Carson,David.J.	11	647	58.82	Bhatti,Hammad	6	355	59.17
Slater,Michael.J.	4.5	530	117.78	Plunkett-Cole,Matthew	6.5	328	50.46
2nd Grade				Metropolitan Cup (A)			
Hayward,Matthew.W.	8	1370	171.25	Serov,Paul	11	641	58.27
O'Connor,Mitchell.W.	12	1065	88.75	Dunne,David.J.	9	619	68.78
Cox,Bradley.S.	5	878	175.60	Maroulis,Jim	6	544	90.67
Bhandari,Danny	11	865	78.64	Masood,Imran	7	496	70.86
Zehner, Eric. J.W.	11	812	73.82	Smith, Mitchell.D.M.	5.5	376	68.36
Leahy,Mark.C.	14	748	53.43	Gregg,Micheal.J.	10	371	37.10
Hamman,Rowan.M.K.	9.5	660	69.47	Dooley,Robert.A.	4	366	91.50
Smith,Roger.T.	9	615	68.33	Appleton.Mark.S.	5	355	71.00
Bedi,Jaideep	11	599	54.45	Gunasekaran,Arvind	7	330	47.14
Cox,Timothy.D.	6	573	95.50	Lucas,Mark.S.	7	320	45.71
<u>3rd Grade</u>				Poidevin-Gray Shield **			
Lockett,Benjamin.M.	14	814	58.14	Christian,Daniel.T.	5	809	161.80
Higgins,Oliver.W.	10	806	80.60	Selvey-Clinton,Paul.J.	6	385	64.17
Bridges,Scott.A.	12	802	66.83	Higgins,Oliver.W.	6	293	48.83
Selvey-Clinton,Paul.J.	14	590	42.14	Smith,Roger.T.	4	247	61.75

Carson,Peter.W.	4	569	142.25	Kulkarni,Mayur	6	244	40.67
Langdon, Andrew.P.	8	566	70.75	Foster,Ian.C.	6	184	30.67
Johnson, Andrew.W.	12	535	44.58	Langdon, Andrew.P.	3	166	55.33
Vonwiller,Christoph.C.	6	525	87.50	Fleming,Richard.H.	4	138	34.50
Britton, Christopher. M.	8	440	55.00	Retter,Mark.D.	5	130	26.00
Dandy,Richard	10.5	440	41.90	O'Connor,Mitchell.W.	4	124	31.00
4th Grade				A.W.Green Shield**			
Dixon,James.S.	12	1107	92.25	Aley,Patrick	7	369	52.71
Jebb,David.C.	15	810	54.00	Bell,Andrew	7	267	38.14
Leemhuis,Joost	8	730	91.25	Lawry,Charles	7	252	36.00
Dornan,Nigel.C.	9	689	76.56	Bently,Blake	5	225	45.00
Janzen,Nicholas.R.	7	518	74.00	Brooks,Martin	6	196	32.67
Stark,Robert.W.	2	485	242.50	Munusamy,Neshan	7	161	23.00
Bell,David.E.	11	476	43.27	Robson,Samuel	7	157	22.43
Little,David.A.	8	439	54.88	Beach,Iain.A.	7	116	16.57
Chandra,Sandeep	5	409	81.80	Beach, Aaron. J.	5	70	14.00
Britton, Christopher. M.	6	391	65.17	Mulder,Christian	6	68	11.33

^{**}denotes competition does not contribute to overall Player of the Year Points

Explanatory Notes

Description	Points Obtained	Description	Points Obtained
1.Batting		4. Fielding (Wicket Keep	<u>ing)</u>
1 run	1 point	1 dismissal	20 points
50-99 runs / Inn	25 bonus points	3 dismissal's / Inn	25 bonus points
100-199 runs / Inn	100 bonus points	4 dismissal's / Inn	50 bonus points
>200 runs / Inn	200 bonus points	5 dismissal's / Inn	100 bonus points
		6 dismissal's / Inn	150 bonus points
2.Bowling		5.Fielding (Run Outs)	
1 wicket	20 points	Direct Hit	20 points
3 wickets / Inn	25 bonus points	In-direct run out	10 points (awarded to
4 wickets / Inn	50 bonus points		2 players)
5 wickets / Inn	100 bonus points		
6 wickets / Inn	150 bonus points		
3.Fielding (Catching)		6.For Being in a Winnin	g Side
1 catch	20 points	Per Team Member	10 points
3 catches / Inn	25 bonus points		
4 catches / Inn	50 bonus points		
5 catches / Inn	100 bonus points		
6 catches / Inn	150 bonus points		

Inclusion's / Exclusion's

Includes points obtained through playing Grade's 1 - 6 , Rounds 1 - 15 , LO1 & LO6.

 $Does \ not \ include \ points \ obtained \ through \ playing \ LO2, LO3, LO4 \ or \ LO5 \ , Poidevin-Gray \ Shield,$

A.W.Green Shield ,Quarter Finals, Semi - Finals or Finals.

LADIES' TEAM REPORT

ENDIES TEMM REPORT									
Unfortunately no Ladies Report/ Statistics was available at the time this Report needed to go to Print.									

CAREER STATISTICS

The career statistics provided are limited to the details of those players who have achieved designated milestones in runs, wickets or dismissals.

At this stage in our Club's relatively short existence (particularly at a Grade level) these milestones have been set at the below indicated levels. For more comprehensive career statistics please refer to the 1998/99 Annual Report, or for the complete details of every club representative, please refer to the Club's database which is (hopefully by now) contained on the UNSWCC Website.

It should be noted that "milestone" thresholds have not been detailed for the 1st Grade one-day statistics or the Womens' career statistics (please also note that the Women's statistics have not been updated from last year due to the unavailability of their statistics for inclusion at the time this Report needed to go to print). This is due to the relatively brief existence of these respective competitions.

The UNSWCC would like to again recognise the enormous amount of work and effort put in by Greg Livingstone in compiling and maintaining the career statistics database after many years of neglect by the Club in maintaining these records. Also, thanks to Darren Sue, our "Stats Nazi" (as Starky likes to call him). The comprehensive stats throughout this report are entirely his efforts and he is teaming with Livo on the Career Statistics as well. He is performing an invaluable job that the entire Club (past and present) can and will benefit from (certainly has made the Annual Report Editor's job much easier). Part of the reason he received the Clubman of the Year Award this year.

ALL GRADES & SHIRES

BATTING

(3000 runs or more)

Players name	Innings	NO	Aggregate	Career Ave	50's	100's
Robson; James George	427	69	11950	33.38	65	10
Martel; Jock B	392	26	9946	27.17	44	8
Taylor; Alexander J	502	44	9383	20.49	unavailable	unavailable
Livingstone; Gregory R	306	32	8952	32.67	51	12
Dixon; James Stuart	339	33	6546	21.39	30	3
Jones; Clayton W	280	21	6297	24.31	32	3
Meagher; David	228	31	6020	30.56	29	8
Bundy; Harold C	243	27	5921	27.41	unavailable	unavailable
Chapman; Christopher J	219	27	5503	28.66	25	4
Epstein; Anthony E	338	45	5245	17.90	10	
Baker ; James Michael	179	16	5171	31.72	23	8
Pratt; Anthony D	242	28	4947	23.12	20	5
Jebb; David Charles	192	16	4671	26.54	26	4
Carson; David Jeffrey	187	21	4619	27.83	26	4
Coots; Duncan	165	10	4444	28.67	18	6
Lucas ; Robin W	203	24	4285	23.94	unavailable	unavailable
Ray; Mark	184	7	4170	23.56	23	1
Hayward; Matthew W	154	18	4103	30.17	12	5
Slater; Michael J	78	7	4015	56.55	20	14
Jourdain; Peter W	204	18	3902	20.98	18	
Robertson; Rodger W D	179	31	3895	26.32	unavailable	unavailable
Reidy; Michael J	157	13	3813	26.48	unavailable	unavailable
Johnson; Andrew W	152	14	3760	27.25	13	6
Wijeratne ; Asoka H	180	25	3585	23.13	19	1
Leahy; Mark Charles	150	4	3532	24.19	23	1
Mullen; Mark	155	19	3484	25.62	18	4
Andrews; Barry G	152	17	3332	24.68	unavailable	unavailable
Garland; Geoffery M	273	85	3226	17.16	10	
Young; Jason C	87	10	3203	41.60	20	5
Mohideen; Sohail A	126	12	3196	28.04	17	1
Livingstone; Stanley E	299	34	3172	11.97	unavailable	unavailable
Norbury; Steven A	119	14	3170	30.19	10	5
Crear; Tim	216	17	3136	15.76	unavailable	1
Handley; Bruce	136	18	3093	26.21	13	3
Boyer; Matthew	116	17	3046	30.77	15	4

BOWLING (250 wickets or more)

Players name	Overs	Maidens	Runs	Wickets	Average	5WI
Robinson; Greig G	4238.5	1072	11803	630	18.73	17
Garland; Geoffery M	2370.2	444	8018	592	13.54	5
Stark; Robert William	3704.9	978	9248	554	16.69	25
Dixon; James Stuart	4462.4	1134	11998	522	22.98	15
Middleton; John Mck	2062	375	6598	475	13.89	
Schofield; Philip J	1473	221	5528	445	12.42	
Livingstone; Stanley E	1436.2	99	7081	407	17.40	
Clark; Glen Alexander	2850.5	683	7459	389	19.17	11
Gregg; Michael John	3402.4	829	9002	383	23.50	8
Robson; James George	3714.7	1256	7623	381	20.01	7
Merrell; Ralph W	1951.9	290	6724	323	20.82	10
Ray; Mark	2111	586	5657	323	17.51	16
Quinlin; David	2692.4	678	7445	321	23.19	12
Campbell; Steven G	1895.5	359	6574	297	22.13	11
Pym ; Richard E	1989.4	307	6929	290	23.89	5
Grattan-Smith; Padriac J	1972.4	484	5595	286	19.56	10
Lawson; Geoffrey Francis	1903	508	4644	283	16.41	11
Clements; Andrew Paul R	2444.6	800	5209	278	18.74	14
Ingleson; John E	1939.9	438	5732	267	21.47	10
Saunders; Warren R	2412.2	572	6975	266	26.22	6
Trafford; David	2120.1	429	6959	264	26.36	7
Turner; Robert A	1217	218	3888	255	15.25	
Gallop; David	2118.1	458	6301	254	24.81	5
Horley; Jon	1981.9	373	6593	254	25.96	8
Mullen; Mark	1699.7	358	5230	251	20.84	5
Ryan; Michael Bede	2160.2	501	6086	250	24.34	6

(100 dismissals or more)

Players name	Catches	Stumpings	Total	Position
Kovacs ; Michael	220	35	255	Wicketkeeper
Back; Michael	187	43	230	Wicketkeeper
Barford ; John P	187	32	219	Wicketkeeper
Barrington; Clem H	137	68	205	Wicketkeeper
Robson; James George	203		203	
Sanders; Matthew Richard	128	39	167	Wicketkeeper
Martel; Jock B	160	2	162	

153	8	161	Wicketkeeper
139	22	161	Wicketkeeper
135	20	155	Wicketkeeper
141	14	155	Wicketkeeper
139		139	
95	41	136	Wicketkeeper
105	27	132	Wicketkeeper
115	8	123	Wicketkeeper
122		122	
102	14	116	Wicketkeeper
116		116	
108		108	
101	5	106	
86	17	103	Wicketkeeper
87	14	101	Wicketkeeper
83	17	100	
100		100	
	139 135 141 139 95 105 115 122 102 116 108 101 86 87 83	139 22 135 20 141 14 139 95 41 105 27 115 8 122 102 14 116 108 101 5 86 17 87 14 83 17	139 22 161 135 20 155 141 14 155 139 139 95 41 136 105 27 132 115 8 123 122 122 102 14 116 116 116 108 108 101 5 106 86 17 103 87 14 101 83 17 100

ALL GRADES

BATTING

(3000 runs or more)

Players name	Innings	NO	Aggregate	Career Ave	50's	100's
Robson ; James George	406	64	11437	33.44	62	10
Martel ; Jock B	340	17	8746	27.08	44	8
Livingstone ; Gregory R	296	32	8718	33.02	48	12
Dixon ; James Stuart	328	33	6175	20.93	26	3
Meagher; David	224	31	5986	31.02	29	8
Jones ; Clayton W	266	20	5856	23.80	28	3
Chapman; Christopher J	205	26	4924	27.51	21	3
Baker ; James Michael	169	15	4905	31.85	21	8
Pratt; Anthony D	241	28	4904	23.02	20	5
Jebb; David Charles	191	16	4564	26.08	26	3
Coots ; Duncan	156	9	4240	28.84	17	6
Taylor ; Alexander J	207	12	4230	21.69	18	1
Carson; David Jeffrey	170	21	4215	28.29	24	4
Ray ; Mark	175	7	4025	23.96	23	1
Hayward; Matthew W	149	18	3915	29.89	12	5
Slater; Michael J	73	7	3802	57.61	18	14
Jourdain ; Peter W	196	18	3750	21.07	18	
Wijeratne ; Asoka H	175	23	3528	23.21	19	1

Epstein; Anthony E	214	25	3419	18.09	8	
Leahy; Mark Charles	141	3	3358	24.33	22	1
Johnson; Andrew William	135	13	3323	27.24	12	5
Norbury; Steven A	119	14	3170	30.19	10	5
Mullen; Mark	147	15	3105	23.52	18	2
Young ; Jason C	82	10	3094	42.97	20	5
Handley; Bruce	136	18	3093	26.21	13	3
Boyer ; Matthew	112	17	3007	31.65	15	4

BOWLING

(200 wickets or more)

3608.9 4335.5	959 1098	8913	536	16.63	2.4
	1098			10.03	24
0.000	1070	11657	502	23.22	14
3656.5	969	9728	461	21.10	17
2840.4	682	7428	386	19.24	11
3670.7	1250	7412	367	20.20	6
2692.4	678	7445	321	23.19	12
2948.1	740	7554	319	23.68	7
1930.8	290	6609	315	20.98	10
2111	586	5467	307	17.81	16
1989.4	307	6929	290	23.89	5
1972.4	484	5595	286	19.56	10
1800	339	6225	280	22.23	11
2424.6	800	5175	277	18.68	14
2412.2	572	6975	266	26.22	6
1917.7	436	5623	262	21.46	10
2118.1	458	6301	254	24.81	5
1978.8	399	6593	247	26.69	6
1874.5	353	6260	244	25.66	8
1734.3	461	4196	244	17.20	8
	3656.5 2840.4 3670.7 2692.4 2948.1 1930.8 2111 1989.4 1972.4 1800 2424.6 2412.2 1917.7 2118.1 1978.8 1874.5	3656.5 969 2840.4 682 3670.7 1250 2692.4 678 2948.1 740 1930.8 290 2111 586 1989.4 307 1972.4 484 1800 339 2424.6 800 2412.2 572 1917.7 436 2118.1 458 1978.8 399 1874.5 353	3656.5 969 9728 2840.4 682 7428 3670.7 1250 7412 2692.4 678 7445 2948.1 740 7554 1930.8 290 6609 2111 586 5467 1989.4 307 6929 1972.4 484 5595 1800 339 6225 2424.6 800 5175 2412.2 572 6975 1917.7 436 5623 2118.1 458 6301 1978.8 399 6593 1874.5 353 6260	3656.5 969 9728 461 2840.4 682 7428 386 3670.7 1250 7412 367 2692.4 678 7445 321 2948.1 740 7554 319 1930.8 290 6609 315 2111 586 5467 307 1989.4 307 6929 290 1972.4 484 5595 286 1800 339 6225 280 2424.6 800 5175 277 2412.2 572 6975 266 1917.7 436 5623 262 2118.1 458 6301 254 1978.8 399 6593 247 1874.5 353 6260 244	3656.5 969 9728 461 21.10 2840.4 682 7428 386 19.24 3670.7 1250 7412 367 20.20 2692.4 678 7445 321 23.19 2948.1 740 7554 319 23.68 1930.8 290 6609 315 20.98 2111 586 5467 307 17.81 1989.4 307 6929 290 23.89 1972.4 484 5595 286 19.56 1800 339 6225 280 22.23 2424.6 800 5175 277 18.68 2412.2 572 6975 266 26.22 1917.7 436 5623 262 21.46 2118.1 458 6301 254 24.81 1978.8 399 6593 247 26.69 1874.5 353 6260 244 25.66

DISMISSALS

(100 dismissals or more)

Players name	Catches	Stumpings	Total	Position
Kovacs ; Michael	213	31	244	Wicketkeeper
Back; Michael	184	42	226	Wicketkeeper
Barford ; John P	176	30	206	Wicketkeeper
Robson ; James George	184		184	
Sanders ; Matthew Richard	127	39	166	Wicketkeeper

Martel ; Jock B	160	2	162	
Morson ; Michael	135	20	155	Wicketkeeper
Nott ; Benjamin P J	141	14	155	Wicketkeeper
MacFarlane ; John D	125	18	143	Wicketkeeper
Dixon ; James Stuart	135		135	
Hanger ; Christopher	102	23	125	Wicketkeeper
Livingstone ; Gregory Robert	114		114	
Epstein; Anthony E	108	2	110	Wicketkeeper
Sackett ; John	101	5	106	
Neilan; Andrew M	76	28	104	Wicketkeeper
Mitchell ; Peter B	87	14	101	Wicketkeeper
Ray ; Mark	100		100	

1ST GRADE CAREER STATISTICS

BATTING

(2500 runs or more)

Players name	Innings	NO	Aggregate	Career Ave	50's	100's
Robson ; James George	304	42	8162	31.15	44	6
Livingstone ; Gregory R	271	26	7470	30.49	42	6
Chapman ; Christopher J	191	25	4553	27.43	21	3
Baker ; James Michael	145	14	4180	31.91	14	7
Ray ; Mark	175	7	4025	23.96	23	1
Dixon; James Stuart	224	27	3650	18.53	12	2
Slater; Michael J	64	7	3260	57.19	15	12
Carson; David Jeffrey	132	17	3168	27.55	16	3
Pratt; Anthony D	159	13	2929	20.06	13	1
Young; Jason C	71	8	2912	46.22	20	5

BOWLING

(150 wickets or more)

Overs	Maidens	Runs	Wickets	Average	5WI
3420.4	865	9182	365	25.16	11
2111	586	5467	307	17.81	16
1586.7	373	4648	235	19.78	8
1538	416	3683	212	17.37	7
2037	668	4435	180	24.64	3
1363	261	4586	167	27.46	6
1555.7	361	4797	152	31.56	6
	3420.4 2111 1586.7 1538 2037 1363	3420.4 865 2111 586 1586.7 373 1538 416 2037 668 1363 261	3420.4 865 9182 2111 586 5467 1586.7 373 4648 1538 416 3683 2037 668 4435 1363 261 4586	3420.4 865 9182 365 2111 586 5467 307 1586.7 373 4648 235 1538 416 3683 212 2037 668 4435 180 1363 261 4586 167	3420.4 865 9182 365 25.16 2111 586 5467 307 17.81 1586.7 373 4648 235 19.78 1538 416 3683 212 17.37 2037 668 4435 180 24.64 1363 261 4586 167 27.46

(100 dismissals or more)

Players name	Catches	Stumpings	Total	Position
Back; Michael	139	28	167	Wicketkeeper
Robson ; James George	161		161	
Kovacs ; Michael	102	10	112	Wicketkeeper
Livingstone; Gregory Robert	105		105	
Dixon ; James Stuart	104		104	
Hanger; Christopher	84	19	103	Wicketkeeper
Ray ; Mark	100		100	

1ST GRADE ONE DAY CAREER STATISTICS

BATTING

Players name	Innings	NO	Aggregate	Career Ave	50's	100's
Carson; David J	28	3	770	30.80	7	
Richardson; Timothy	23	2	718	34.19	3	1
Phelps; Matthew J	13	2	562	51.09	4	1
Slater; Michael J	9	0	542	60.22	3	2
Watson; Michael G	10	2	492	61.50	3	1
Nott; Benjamin P J	15	1	336	24.00	1	
Sutton ; Luke D	11	0	308	28.00	2	
Hayward; Matthew	18	1	269	15.82		
Christian; Daniel T	14	4	258	25.80	2	
Pratt; Anthony D	18	2	249	15.56	1	
Coots ; Duncan	7	0	236	33.71	1	1
Dixon; James Stuart	17	1	235	14.69		
Hoare; Todd J	18	1	220	12.94		

BOWLING

Players name	Overs	Maidens	Runs	Wickets	Average	5WI
Heysen; David C H	166	19	706	31	22.77	1
Langford-Smith; David	182.2	13	775	31	25.00	
Horley ; Jon	157.4	14	579	29	19.97	1
Saunders ; Warren R	179	19	767	28	27.39	
Salisbury ; Ian	87.4	16	219	26	8.42	2
Dixon ; James Stuart	94.1	19	377	22	17.14	
Gallop; David	110.6	7	444	19	23.37	
Danenbergsons ; Karl	122	10	528	18	29.33	
Trafford ; David	117.1	12	372	18	20.67	

Mullen; Mark	86	9	343	16	21.44
Carson; David Jeffrey	89.4	4	446	14	31.86
Christian; Daniel T	92.8	7	492	14	35.14
Hayward; Matthew W	103	5	390	11	35.45
Pratt; Anthony D	81.5	4	349	11	31.73
Stephen ; Darren J	97	10	407	10	40.70

Players name	Catches	Stumpings	Total	Position
Kovacs ; Michael	11	6	17	Wicketkeeper
Nott; Benjamin P J	13	4	17	Wicketkeeper
Neilan ; Andrew M	14	1	15	Wicketkeeper
Sutton; Luke D	9	2	11	Wicketkeeper

1ST GRADE 2 DAY & LO CAREER STATISTICS

BATTING

Players name	Innings	NO	Aggregate	Career Ave	50's	100's
Robson ; James George	310	42	8327	31.07	45	6
Livingstone ; Gregory R	271	26	7470	30.49	42	6
Chapman ; Christopher J	191	25	4553	27.43	21	3
Baker ; James Michael	145	14	4180	31.91	14	7
Ray ; Mark	175	7	4025	23.96	23	1
Carson; David Jeffrey	160	20	3938	28.13	23	3
Dixon ; James Stuart	241	28	3885	18.24	12	2
Slater; Michael J	73	7	3802	57.61	18	14
Pratt; Anthony D	177	15	3178	19.62	14	1
Young; Jason C	82	10	3094	42.97	20	5

BOWLING

11
16
8
7
7
3
5
6

Players name	Catches	Stumpings	Total	Position
Back; Michael	142	30	172	Wicketkeeper
Robson ; James George	162		162	
Kovacs ; Michael	113	16	129	Wicketkeeper
Dixon ; James Stuart	106		106	
Livingstone ; Gregory Robert	105		105	
Nott; Benjamin P J	93	12	105	Wicketkeeper
Hanger; Christopher	84	19	103	Wicketkeeper
Ray ; Mark	100		100	

2ND GRADE CAREER STATISTICS

BATTING

(1250 runs or more)

Players name	Innings	NO	Aggregate	Career Ave	50's	100's
Martel ; Jock B	172	10	4106	25.35	22	2
Coots ; Duncan	97	5	3007	32.68	13	4
Trimble ; Peter W	76	12	1944	30.38	10	1
Wijeratne ; Asoka H	76	10	1924	29.15	13	1
Hayward; Matthew	51	7	1833	41.66	5	5
Mullen; Mark	72	6	1503	22.77	8	1
Jones ; Clayton W	91	8	1460	17.59	3	
Boyer ; Matthew	43	7	1451	40.31	8	2
Eades ; Glen	61	2	1442	24.44	6	2
Sinclair; Peter	57	4	1413	26.66	4	1
Norbury; Steven A	61	4	1396	24.49	4	2
Elliott; Michael R	61	4	1356	23.79	3	3
Bhandari ; Daniel	52	2	1323	26.46	7	1
Meagher ; David	51	7	1322	30.05	7	1
Kirkwood; Geoffrey	78	9	1301	18.86	5	
Nott; Hamish P E	51	2	1297	26.47	10	
Hamman ; Rowan M	40	3	1286	34.76	8	

BOWLING

(100 wickets or more)

Players name	Overs	Maidens	Runs	Wickets	Average	5WI
Clements ; Andrew Paul Retford	1596.3	571	3250	185	17.57	7
Mullen ; Mark	900.5	207	2788	150	18.59	4
Pym ; Richard E	984.9	171	3105	145	21.41	2
Tym / Tuchuru E	701.7	1, 1	0100	110	21.11	_

Gainsford; David J A	977.3	193	2933	135	21.73	3
Kirkwood; Geoffrey	858.7	190	2451	133	18.43	6
Robinson; Greig G	1030.2	248	2805	128	21.91	5
Hamwood ; Mark	1079.8	260	2877	127	22.65	6
Clark; Glen Alexander	912	203	2394	119	20.12	3
Gallop; David	867	201	2475	111	22.30	3
Watkins; Phillip W	505.6	72	2012	109	18.46	6
Campbell; Steven G	482.2	65	1883	105	17.93	7
White ; Adrian	1043.4	291	2674	103	25.96	5

(50 dismissals or more)

Players name	Catches	Stumpings	Total	Position
Kovacs ; Michael	78	11	89	Wicketkeeper
Morson ; Michael	76	7	83	Wicketkeeper
Martel ; Jock B	77	1	78	
Deegan ; Paul G	64	10	74	Wicketkeeper
Trimble ; Peter Wayne	57		57	

3RD GRADE CAREER STATISTICS

BATTING

(1250 runs or more)

Players name	Innings	NO	Aggregate	Career Ave	50's	100's
Meagher ; David	86	11	2364	31.52	13	2
Jones ; Clayton W	92	7	2240	26.35	13	1
Mohideen ; Sohail	69	8	1885	30.90	12	
Jebb ; David C	77	8	1612	23.36	8	1
Bowcock; Daniel	59	6	1508	28.45	9	1
Jourdain ; Peter W	65	9	1410	25.18	7	
Dixon; James S	47	0	1403	29.85	9	1
Clarke; Michael	74	8	1348	20.42	2	2

BOWLING

(100 wickets or more)

Players name	Overs	Maidens	Runs	Wickets	Average	5WI
Ingleson ; John E	1337.5	335	3662	189	19.38	9
Hetherington ; William	725.1	211	1808	112	16.14	4
Robinson; Greig G	811.2	213	2197	110	19.97	5

Dennis; Gregory M	947.7	202	2760	106	26.04	1
Ryan ; Michael Bede	821.1	204	2374	106	22.40	2

(35 dismissals or more)

Players name	Catches	Stumpings	Total	Position
Cummins; Damien	46	4	50	Wicketkeeper

4TH GRADE CAREER STATISTICS

BATTING

(1000 runs or more)

Players name	Innings	NO	Aggregate	Career Ave	50's	100's
Jebb; David Charles	99	6	2718	29.23	17	2
Robson ; James G	69	16	2396	45.21	14	3
Martel ; Jock B	57	2	2097	38.13	10	4
Garland; Geoffery M	79	10	1514	21.94	9	
Carmichael ; John	77	11	1232	18.67	3	
Jones; Clayton W	50	2	1217	25.35	5	1
McLachlan; Robert	45	7	1102	29.00	8	
McCoy; Scott	48	4	1052	23.91	4	1

BOWLING

(100 wickets or more)

Players name	Overs	Maidens	Runs	Wickets	Average	5WI
Stark ; Robert William	1653.9	477	3859	240	16.08	11
Robson ; James George	1405.5	526	2407	159	15.14	2
Gregg; Michael John	973.6	254	2564	114	22.49	1

DISMISSALS

(35 dismissals or more)

Players name	Catches	Stumpings	Total	Position
Barford ; John P	98	20	118	Wicketkeeper
Sanders ; Matthew Richard	60	22	82	Wicketkeeper

5TH GRADE CAREER STATISTICS

BATTING

(1000 runs or more)

Players name	Innings	NO	Aggregate	Career Ave	50's	100's
Epstein; Anthony E	138	16	2437	19.98	7	
Taylor ; Alexander J	88	8	2118	26.48	9	
James ; Peter E	90	15	1704	22.72	3	1
Richardson; William G	84	5	1453	18.39	2	
Plunkett-Cole; Matt	55	1	1424	26.37	3	3
Jameson; Christopher	66	8	1327	22.88	6	
Murray; Ian Frederick	90	1	1320	14.83	3	
Martin ; John	64	5	1302	22.07	5	1
Harris; Gavin J	53	6	1213	25.81	6	
Madden ; Keith	54	15	1163	29.82	8	
Gerber; Simon B H	34	4	1110	37.00	7	
Lindsay; Andrew	33	3	1043	34.77	5	2
Popovich ; Valco	62	3	1017	17.24	2	

BOWLING

(100 wickets or more)

Players name	Overs	Maidens	Runs	Wickets	Average	5WI
Merrell; Ralph W	1642.1	265	5375	259	20.75	9
Stark ; Robert William	1552.9	406	3774	247	15.28	12
Gregg ; Michael John	1438.1	358	3685	165	22.33	6
Robinson; Greig G	1111	363	2724	141	19.32	6
Taylor; Lachlan R	908.6	193	2535	132	19.20	5
Quinlin; David	745.9	211	2082	103	20.21	4

DISMISSALS

(35 dismissals or more)

Players name	Catches	Stumpings	Total	Position
MacFarlane ; John D	70	8	78	Wicketkeeper
Barford ; John P	66	10	76	Wicketkeeper
Epstein; Anthony E	68	2	70	Wicketkeeper
Rudd ; Jason	62	4	66	Wicketkeeper
Sanders ; Matthew Richard	42	9	51	Wicketkeeper

SHIRES CAREER STATISTICS

BATTING

(2500 runs or more)

Players name	Inns	NOs	HS	Agg	Average
Bundy ;H.C.	225	23	151	5536	27.41
Taylor ;A.J.	260	31	105*	4556	19.90
Lucas; R.W.	197	24	129	4227	24.43
Reidy; M.J.	155	12	118	3807	26.62
Andrews; B.G.	148	15	97	3297	24.79
Livingstone; S.E.	276	33	103*	3004	12.36
Creer; T.D.	203	15	121	2836	15.09
Downes; T.J.	183	11	74*	2596	15.09

BOWLING

(100 or more)

Players name	Overs	Maidens	Runs	Wickets	Average
Schofield; P.J,	1473	221	5528	445	12.42
Middleton; J.McK.	1869	356	6008	439	13.69
Garland; G.M.	1366	266	4381	408	10.74
Livingstone; S.E.	1364	96	6728	390	17.25
Turner; A.R.	1217	218	3888	255	15.25
Dockrill; B.	826	122	2983	246	12.13
Bayfield; R.F.	867	155	2690	200	13.45
Lowe; I.	852	128	3368	199	16.92
Preiss; R.	943	138	3017	198	15.24
Ward; P.A.	781	130	2487	193	12.89
Cole; G.J.	718	72	2985	192	15.55
Robinson; G.G.	565	102	1997	164	12.18
Pratley; J.E.	716	82	2871	161	17.83
Emery; P.C.	668	125	2362	152	15.54
Schofield; K.J.	536	85	1939	139	13.95
Beard; J.R.	555	62	2454	124	19.79
Southwell-Keely; P.	362	56	1413	123	11.49
Stockley; D.M.	329	25	1433	114	12.57
Clark; D.	436	40	2140	113	18.94
Warrener; R.	523	54	2225	107	20.79
Downes; T.J.	305	25	1881	104	18.09

(50 or more)

Players name	Catches	Stumpings	Total
Barrington; C.H.	137	68	205
Hopkins; H.W.	67	13	80
Robertson; R.W.D.	71	7	78
Garland; G.M.	74		74
Middleton; J.McK.	68		68
Schofield; P.J.	68		68
Wills; D.E.	55	10	65
Cole; G.J.	65		65
Pigott; J.	50	13	63
Lucas; R.W.	58	4	62
Levi; R.S.J.	38	23	61
Taylor; A.J.	56		56
Chegwyn; J.	48	6	54
Epstein; A.	45	6	51

WOMEN'S CAREER STATISTICS

Please refer to the 2001/02 Annual Report for the details of the leading Women's career statistics. These have not been able to be updated for publication in this year's Report due to difficulties in finalising statistics for the Women's side for season 2002/03.

CLUB RECORDS

Team and partnership records apply to the years in the Sydney Grade Competition - from and including the season 1973-74. For records prior to the 1972-73 season refer to the 1972-73 Annual Report Municipal and Shires Competition. Performances in teams for which not all club members are eligible (Poidevin-Gray and Intervarsity) are not included - details can be obtained in past annual reports. Records for the Women's teams are still being collated. A minimum of 250 runs or 15 wickets is required to qualify for batting or bowling records. Only the initial record maker is identified for individuals and partnerships in the event of tied records.

INDIVIDUAL GRADE RECORDS

FIRST GRADE				
Highest Score	5/400	v	Manly	1997/98
Batting Aggregate	874		M. Phelps	1994/95
Batting Average	72.13		C. Adams	2000/01
Record Score	213*		M. Slater	1999/00
Bowling Aggregate	55		M. Ray	1980/81
Bowling Average	9.3		G. Lawson	1980/81
Record Figures	8/38		G. Lawson	1979/80
Most Catches	17		M. Ray	1975/76
Wicket Keeper	41/5		L. Sutton	2002/03
SECOND GRADE				
SECOND GRADE Highest Score	471	v	Balmain	1978/79
	471 847	v	Balmain A Lamb	1978/79 1999/00
Highest Score		v		
Highest Score Batting Aggregate	847	v	A Lamb	1999/00
Highest Score Batting Aggregate Batting Average	847 102.5	v	A Lamb M. Hayward	1999/00 2002/03
Highest Score Batting Aggregate Batting Average Record Score	847 102.5 204*	v	A Lamb M. Hayward G. Livingstone	1999/00 2002/03 1991/92
Highest Score Batting Aggregate Batting Average Record Score Bowling Aggregate	847 102.5 204* 50	v	A Lamb M. Hayward G. Livingstone P. Watkins	1999/00 2002/03 1991/92 1974/75
Highest Score Batting Aggregate Batting Average Record Score Bowling Aggregate Bowling Average	847 102.5 204* 50 12.1	v	A Lamb M. Hayward G. Livingstone P. Watkins G. Robinson	1999/00 2002/03 1991/92 1974/75 1977/78

THIRD GRADE				
Highest Score	357	v	Wests	2002/03
Batting Aggregate	625		D. Meagher	1988/89
Batting Average	71.0		M. Boyer	1990/91
Record Score	163		D. Coots	1988/89
Bowling Aggregate	41		W. Hetherington	1980/81
Bowling Average	9.6		A. Clements	1987/88
Record Figures	9/22		J. Bolton	1979/80
Most Catches	15		D. Pratt	1979/80
Wicket Keeper	25/0		D. Cummins	1987/88
FOURTH GRADE				
Highest Score	5/373	v	Sydney University	1990/91
Batting Aggregate	767		J. Martel	1989/90
Batting Average	81.8		D. Dermody	1997/98
Record Score	212*		J. Martel	1989/90
Bowling Aggregate	40		J. Robson	1995/96
Bowling Average	11.46		J. Robson	1997/98
			R. Stark	1997/98
Record Figures	10/19		P. Besgrove	1975/76
Most Catches	12		A. Epstein	1973/74
Wicket Keeper	21/4		J. Barford	1976/77
FIFTH GRADE				
Highest Score	3/445	v	North Sydney	1996/97
Batting Aggregate	590		A. Lindsay	1996/97
Batting Average	259.00		J.Stamm	1997/98
Record Score	222		D. Bowcock	1996/97
Bowling Aggregate	58		R. Stark	2001/02
Bowling Average	8.55		G. Holt	1981/82
Record Figures	8/48		D. Graham	1987/88
Most Catches	11		A. Epstein	1975/76
Wicket Keeper	29/2		J. Barford	1981/82

SIXTH GRADE

Highest Score	6/416	V	Sutherland	1977/78
Batting Aggregate	504		A. Epstein	1981/82
Batting Average	300		M. Mullen	1990/91
Record Score	231*		M. Mullen	1990/91
Bowling Aggregate	40		W. Hetherington	1977/78
Bowling Average	9.1		W. Hetherington	1977/78
Record Figures	8/30		S. Hamilton	1976/77
Most Catches	12		S. Gonski	1976/77
Wicket Keeper	29/8		D. Hughes	1986/87

LADIES

Batting Aggregate	566	J. Van Ardenne	1990/91
Batting Average	87.0	S. Zeppos	1995/96
Record Score	108	J. Van Ardenne	1990/91
Bowling Aggregate	44	J. Van Ardenne	1990/91
Bowling Average	5.88	G. Connolly	2000/01
Record Figures	9/34	J. Van Ardenne	1990/91
Most Catches	15	W. Newin	1990/91

PARTNERSHIP RECORDS

FIRST GRADE

Wicket	Score	Player	Player	Opponent	Season
First	174	M Phelps (81)	A Johnson (154*)	Fairfield	1995/96
Second	253	M Slater (184)	G Livingstone (126)	Randwick	1991/92
Third	212	M Hayward (75)	J Young (161)	Campbelltown	1995/96
Fourth	165	J Robson (75*)	S Keers (97)	Manly	1984/85
	165	D Carson (119)	D Christian (68)	Parramatta	2002/03
Fifth	114	C Chapman (97*)	J Robson (47)	Mosman	1987/88
Sixth	173*	P Tout (140*)	T Buddin (93*)	Sutherland	1979/80
Seventh	141	J Horley (77)	M Hayward (89)	Manly	1995/96
Eighth	135	A Pratt (52)	G Livingstone (119)	Wests	1986/87
Ninth	111	S Campbell (57)	N Perger (54*)	Wests	1983/84
Tenth	90	J Dixon (68*)	D Stephen (36)	Sutherland	1997/98
	90	J Horley (55)	W Saunders (35*)	Mosman	1998/99

SECOND GRADE

Wicket	Score	Player	Player	Opponent	Season
First	171	D Bhandari (87)	H Nott (82)	Wests	1999/00
Second	240*	A Pratt (130*)	M Phelps (118*)	Sutherland	1992/93
Third	216	G Eades (171)	D Coots (88)	Manly	1989/90
Fourth	202	P Sinclair (102)	P Trimble (129)	Campbelltown	1990/91
Fifth	147	M Delgigante (61)	P Scolari (71)	Northern District	1985/86
Sixth	161	M Hayward (89*)	M Elliott (164)	Sydney University	2002/03
Seventh	167	M Hayward (106*)	E Zehner (93)	Fairfield-Liverpool	2002/03
Eighth	172	M Hayward (155)	E Zehner (73)	St George	2002/03
Ninth	73	P Mitchell (46)	E Zehner (28)	Norths	1999/00
Tenth	124	T Buckett (54*)	E Zehner (72)	St George QF	1999/00

THIRD GRADE

Wicket	Score	Player	Player	Opponent	Season
First	140	G Holt (107)	J Wilcher (26*)	Randwick	1984/85
Second	204	M Boyer (120)	N Prattent (107*)	Parramatta	1990/91
Third	220	M Clarke (124)	I Kellaway (78)	North Sydney	1980/81
Fourth	212	A Pratt (108)	A Johnson (131*)	Easts	2001/02
Fifth	113	A Johnson (85)	S Bridges (30)	Gordon	2002/03
Sixth	179	P Day (106)	J Sackett (88)	Gordon	1983/84
Seventh	125	P Carson (153)	O Higgins (40)	Wests	2002/03
Eighth	100*	M Morson	D Quinlin	Gordon	1993/94
Ninth	79	S Price (42)	A Dillon (36)	Sydney	1982/83
Tenth	88	R Campbell (99)	P Thompson (35*)	Sydney	1978/79

FOURTH GRADE

Wicket	Score	Player	Player	Opponent	Season
First	165	G MacDonald (95)	G Garland (51)	Balmain	1980/81
Second	195	G Hill (109)	C De Silva (60)	Penrith	1993/94
Third	196	J Martel (196)	D Jebb (102*)	Sydney Uni	1990/91
Fourth	205*	J Horley (131*)	N Prattent (70*)	Balmain	1990/91
Fifth	160	S Mohideen ()	R McLachlan ()	Penrith	1999/00
Sixth	148	A Wheeler (63)	S Norbury (103)	Penrith	1991/92
Seventh	142	J Ingleson (92)	M Woodley (61)	Gordon	1982/83
Eighth	112	S Tait (87)	J Robertson (54)	Mosman	1974/75
Ninth	100*	J Martel (212*)	G Robinson (26*)	North Sydney	1989/90
Tenth	82	S Norbury (126)	W Saunders (15*)	Mosman	1991/92

FIFTH GRADE

Wicket	Score	Player	Player	Opponent	Season
First	188	C Jones (81)	R McLachlan (95)	Manly	1991/92
Second	214*	S Dejong (119)	T Thompson (98)	Easts	2001/02
Third	289	D Bowcock (222)	C Vonwiller (101*)	North Sydney	1996/97
Fourth	173	R Wickramasena (78)	B Christie (103*)	Bankstown	1992/93
Fifth	213	D Sue (69)	J Martel (173)	Hawkesbury	1992/93
Sixth	255	J Robson (111)	P Carson (144)	Parramatta	2002/03
Seventh	82*	G.Clark (55*)	B Calver (27*)	Campbelltown	1997/98
Eighth	112*	G Clark (54*)	M Mag (50*)	Eastern Suburbs	1996/97
Ninth	69	G Robinson (34)	G Sendall (42*)	Petersham	1989/90
Tenth	84	D Bell (73*)	G Clark (18)	Sutherland	1984/85

SIXTH GRADE

Wicket	Score	Player	Player	Opponent	Season
First	104	A Taylor (24)	C McIntosh (67)	Sydney University	1988/89
Second	171	A Jones (72)	C Neal (100)	Randwick	1994/95
Third	165	J Martin (100*)	E Robb (100)	Randwick	1981/82
Fourth	269	M Mullen (231*)	S Schirmer (88)	Randwick	1990/91
Fifth	87*	M Mag (73*)	P Child (16*)	Woolpack Wolves	1995/96
Sixth	150	M Back (77)	V Popovich (67)	Sydney University	1984/85
Seventh	123	V Popovich (98)	R Glenister (57)	Southern Districts	1983/83
Eighth	123	C Vonwiller (92*)	A Wunsch (43)	Woolpack Wolves	1995/96
Ninth	112*	L Darmody (106*)	S Gibbs (25*)	UNSW A	1980/81
Tenth	53	M Nagarajan (53*)	G Varatharajan (20)	Northern District	1984/85

NB. The Treasurers Report for Season 2002/03 was unavailable at the time this Report needed to go to print. It will issue as a separate document as soon as possible.