

Cricket Club



73rd Annual Report 2022/2023



UNSVV CRICKET CLUB

TABLE OF CONTENTS

SUPPORTERS	6
PERSONNEL – 2022/2023	7
Honorary Club Captain	7
Office Bearers / Executive	7
President	7
Honorary Vice President	7
Honorary Secretary	7
Honorary Treasure	7
General Committee / Roles	7
High Performance Manager	7
Operations Manger	7
Operations - Facilities Manager	7
Operations - Gear Manager	7
Commercial - Finance & Sponsorship Manager	7
Commercial - Communications Manager	7
High Performance	7
Selection Committee - Senior Teams	7
Selection Committee - Pathways	7
Team Captains	7
Club Coaching & Training Staff	7
Pathways Coaching Staff & Personnel	7
Recruitment (Targeted)	8
Recruitment (General & Pre-Season New Player Try Outs)	8
High Performance Review Sub-Committee	8
Operations	8
Pre-Season Logistics	8
Grounds Booking Manager, Administrator & COVID19 Safety Officer	8
Delegates	8
Member Welfare Officers	g

Member Protection Information Officer	8
Administration & Statistics	8
Team Officials & Facilities Personnel	8
Gear Ordering, Procurement & Distribution	8
Facilities Procurement Sub-Committee	8
Season Club Captain	
Social	
Annual Dinner	8
Finance & Sponsorship	
Communications	8
MEMBERSHIP - 2022/2023	9
UNSWCC Life Members	
Club Members - 2022/2023	9
PAST OFFICE BEARERS	10
President, Hon. Secretary, Hon. Treasurer, Chairman of Selectors	10
Patron	11
Honorary Vice Presidents	
Honorary Assistant Secretary	11
Honorary Auditor	11
Head Coach	11
A.W.Green Shield Head Coach/Manager	11
UNSW Sports Association Delegates	
ARC@UNSW Delegates	
NSWCA & SCA Delegates	11
REPRESENTATIVE HONOURS – 2022/2023	13
International – Australia	13
Australia – Under 19s	13
Domestic – New South Wales	13
New South Wales – Sheffield Shield (1st Class)	13
New South Wales – Limited Overs (List A)	13
Sydney Thunder (Big Bash League)	13
Sydney Sixers (Big Bash League)	
New South Wales - 2 nd XI	13
New South Wales - Under 19s	
New South Wales - Under 16s	13
Domestic - Other	13
Tour Match – NSW/ACT XI vs. West Indies	
ACT - 2 nd XI	
NSW Metropolitan Squad Under 19s	
State Challenge Under 19s	13

Country Challenge Under 19s	13
Country Colts Under 18s	13
State Challenge Under 14s	
Other Regional Representative Cricket	
Sydney Cricket Association	
1 st Grade – Sydney Cricket Assn Merit Team	
Inter-Varsity	
Australian Combined Universities	
Schools	
NSW School Team – Under 12	
NSW DCA	13
NSW DCA – Cawsey Shield (U12)	
NSW DCA – W.S.Gee Shield (U13)	
NSW DCA – Harold Moore Shield (U14) NSW DCA – E.G.Weblin Shield (U15)	
Other	
REPRESENTATIVE HONOURS - CAREER	
International – Australia	14
Domestic - New South Wales	14
International – Other	15
Domestic - Other	15
Cricket New South Wales	15
Sydney Cricket Association	16
Inter-Varsity	16
Schools	16
Other Representative	17
WARDS – 2022/2023	18
University Of New South Wales	18
University Of New South Wales Cricket Club	18
Player of the Round	19
Team of the Round	21
Life Membership Induction – Mr. Daniel Stephen Bowcock	23
Life Membership Induction – Mr. Daniel Trevor Christian	26
Player of the Year Points	31
Players Player Points	33
AWARDS - CAREER	35
NSW Cricket Association	35
Sydney Cricket Association	35
University of New South Wales	35

Other Awards	36
UNSW Cricket Club	36
E.H. "Ted" Davis Award for Player of the Year	
Players Player Award	
Most Outstanding New Player	
Rookie of the Year	37
W.John Rogers Award For Poidevin-Gray Shield (U21) Player of the	e Year 37
Michael J. "MOB" O'Brien Award For A.W.Green Shield (U16) Playe	er Of The Year37
Captain John Morris Fielding Trophy	37
The Barr-Turn Jacket	38
Peter D. Richardson Award for Clubman of the Year	38
Golf Day Country Scholarships	
HISTORY AND ORIGINS OF AWARDS	39
CLUB HONOURS	
NSW Premier/NSW Sydney Grade Competition (Ent	•
Club Championship	
First Grade	
Limted Overs Competition	
Twenty20 Competition	
Second Grade	
Third Grade	
Fourth Grade	
Fifth Grade	
Poidevin-Gray Shield (under 21's)	
A.W.Green Shield (under 16's)	
Sydney Metropolitan Cup Competition	43
Metropolitan Cup (entered from 1998-99)	
Tim Creer Cup (entered from 2011-12)	43
Inter-varsity (Australian University Championships) 44
NSW Premier/Sydney Women's Grade Competition	44
UNSW CRICKET CLUB	44
UNIVERSITIES WOMEN'S CRICKET CLUB (FROM 2002/03)	44
Municipal And Shires Competition (Entered 1951-19	973) 45
Club Championship	,
A Division	
B Division	
C Division	
D Division	
Moore Park	
1st GRADE CAPS	47
1st Grade Caps (Limited Overs)	48
1st Grade Caps (Twenty 20)	49
PRESIDENTS REPORT	
	·

COMMERCIAL & FINANCE REPORT	52
Financial Statements	53
HIGH PERFORMANCE - CLUB COACHES REPORT	56
HIGH PERFORMANCE - PATHWAYS REPORT	61
OPERATIONS MANAGERS REPORT	63
OPERATIONS – FACILITIES REPORT	71
OPERATIONS – GROUNDS BOOKING & ADMINISTRATOR'S REPO	RT . 72
COMMUNICATIONS REPORT	75
COMPETITION TABLES - 2022/2023	77
CAPTAIN'S RECORDS – 2022/2023	80
FIRST GRADE REPORT	81
SECOND GRADE REPORT	90
THIRD GRADE REPORT	96
FOURTH GRADE REPORT	101
FIFTH GRADE REPORT	104
POIDEVIN GRAY SHIELD REPORT	112
A.W.GREEN SHIELD REPORT	116
METROPOLITAN CUP REPORT	121
UNISPORT NATIONALS – T20 CRICKET	125
COMBINED CLUB STATISTICS - 2022/2023	128
CAREER STATISTICS	131
CLUB RECORDS & TOP 10's (BY SEASON)	144
DADTNEDQUID DECODIS	150



FRONT COVER:

The E.H. "Ted" Davis Player of the Year **Thomas Byrnes** smashing them in the 1st Grade T20 vs Eastern Suburbs...Photo taken by: Jamie Pavey

ABOVE:

2nd Grade vs. Sydney - line up for one minutes silence in respect for the passing of WSDCC's Archer Gray.

SUPPORTERS

UNSW Cricket Club would like to thank the following supporters:





Growth Equity

workspace commercial furniture





















PERSONNEL - 2022/2023



ABOVE:

Club leaders and committee men at the Annual Dinner – L to R: Glen Greenberg, Darren Sue, David Jebb, Mitchell Law, William Calov, Charles Williams and Matthew Sanders. Notable exclusions were Andrew Jones (marooned in Melbourne) and Ben Preece was otherwise MIA for the photo......Photo taken by: John Lupton.

HONORARY CLUB CAPTAIN

Geoffrey Lawson

OFFICE BEARERS / EXECUTIVE

PRESIDENT

Andrew Jones

HONORARY VICE PRESIDENT

Matthew Sanders

HONORARY SECRETARY

Darren Sue

HONORARY TREASURE

Peter Scolari

GENERAL COMMITTEE / ROLES

HIGH PERFORMANCE MANAGER

Darren Sue

OPERATIONS MANAGER

Darren Sue

OPERATIONS - FACILITIES MANAGER

Glen Greenberg

OPERATIONS - GEAR MANAGER

Charles Williams

COMMERCIAL - FINANCE & SPONSORSHIP MANAGER

Matthew Sanders

COMMERCIAL - COMMUNICATIONS MANAGER

William Calov

HIGH PERFORMANCE

SELECTION COMMITTEE - SENIOR TEAMS

Chief Selection Officer: Vacant

Independent Selectors: Glen Greenberg,

Timothy Stewart, Darren Sue **Team's Secretary:** Darren Sue

SELECTION COMMITTEE - PATHWAYS

Chief Selection Officer: Vacant

Independent Selectors - PG: Timothy Stewart, Glen Greenberg, Darren Sue, Suthangan Thalabalasingam Selectors - AWGS: Suthangan Thanabalasingam, Tarik

Viswasam.

TEAM CAPTAINS

1st Grade: Brandon McLean 2nd Grade: Aaron Crofts

3rd Grade: Samuel Edwards **4th Grade:** Charles Williams

5th **Grade:** Chaitanya Motalla **Metropolitan Cup:** Oscar Howard

Poidevin-Gray Shield: Jack Attenborough **A.W. Green Shield:** Hayden McCarthy

UniSport Nationals (Uni Games): Declan White

CLUB COACHING & TRAINING STAFF

Club Coach: Benjamin Preece

Club Assistant Coaches: Steven Herzberg,

Suthangan Thanabalasingam

Specialist Batting Coach: Mark O'Neill Training Coordinator (s): Darren Sue,

Chaitanya Motalla

PATHWAYS COACHING STAFF & PERSONNEL

Senior Pathways Coach: Suthangan

Thanabalasingam

Poidevin Gray Team Coach: Suthangan

Thanabalasingam

Poidevin Gray Assistant Team Coaches: Aaron

Crofts, Suffan Hussan

A.W. Green Shield Team Coach: Tarik

Viswasam

A.W. Green Shield Assistant Team Coaches:

Dayle Carew, Edward Walker

Pathways Mentoring Program Officer: Timothy

Stewart

RJCC Liaison Officer: Glen Greenberg

RECRUITMENT (TARGETED)

Benjamin Preece, David Jebb, Matthew Sanders

RECRUITMENT (GENERAL & PRE-SEASON NEW PLAYER TRY

Outs)

Coordinator: Darren Sue

NPTO Selectors – Senior Teams: Timothy Stewart, Suthangan Thanabalasingam, Samuel Edwards, Oscar Howard. Hugo Tuckfield.

Chaitanva Motalla.

NPTO Selectors - A.W. Green Shield:

Suthangan Thanabalasingam (Coordinator), Tarik Viswasam, Dayle Carew, Glen Greenberg,

Timothy Stewart, Edward Walker UNSW O-Week: Tom Connolly Scholarships: Matthew Sanders

HIGH PERFORMANCE REVIEW SUB-COMMITTEE

Darren Sue (Chairman), Glen Greenberg, Timothy Stewart, Benjamin Preece, Suthangan Thanabalasingam, Brandon McLean, Aaron Crofts, Chaitanya Motalla, Oscar Howard, Hugo Tuckfield

OPERATIONS

PRE-SEASON LOGISTICS

Darren Sue, David Jebb, Benjamin Preece

GROUNDS BOOKING MANAGER, ADMINISTRATOR & COVID19

SAFETY OFFICER
David Jebb

DELEGATES

CNSW: Aaron Crofts

SCA: John Lupton, Aaron Crofts **Arc Sport:** Tom Connolly

MEMBER WELFARE OFFICERS

Glen Greenberg, Timothy Stewart

MEMBER PROTECTION INFORMATION OFFICER

Darren Sue

ADMINISTRATION & STATISTICS

Honorary Statistician & Record Keeper: Darren Sue

Statistics Assistant: Vacant

Statistics Database Officer: Christopher Ward

Annual Report Editor: Darren Sue

Club History Projects: Gregory Livingstone,

Greig Robinson

UNSW Blue & Awards Applications: David

Jebb, Gregory Livingstone **Constitution:** Paul Serov

TEAM OFFICIALS & FACILITIES PERSONNEL

1st Grade Team Manager: Vacant

Poidevin-Gray Shield Team Manager: Glen Greenberg

Scorers: Janelle Carew (1st Grade, PG & AWGS), Glen Greenberg, Peter Calov, Thomas Siu, Damian McCarthy Canteen Manager: Amina Bounouar (Mina's Café) Live Streaming / Frogbox: Glen Greenberg, Matthew Sanders

GEAR ORDERING, PROCUREMENT & DISTRIBUTION

Garments, Balls, Training Gear: Charles Williams,

Glen Greenberg, Darren Sue

Grounds Equipment & Infrastructure: David Jebb,

Matthew Sanders

FACILITIES PROCUREMENT SUB-COMMITTEE

Matthew Sanders (Chairman), David Jebb, David Gallop,

Michael Greig

SEASON CLUB CAPTAIN

Mitchell Law

SOCIAL

Old Boy's Events Co-ordinators: Gregory Livingstone.

David Jebb

Golf Day Co-ordinator: Matthew Sanders

ANNUAL DINNER

Logistics, Awards & Media: Aaron Crofts, Mitchell

Law, Darren Sue

Master of Ceremonies: Glen Greenberg Presentations & Content: David Jebb, Matthew Sanders, Mitchell Law, Timothy Stewart, Charles

Williams

Photography & Media: John Lupton, Jamie Pavey

FINANCE & SPONSORSHIP

Budgeting: Matthew Sanders **Sponsorship:** Matthew Sanders

Grants: David Jebb

Money Collection Fees & Gear: Darren Sue

Old Boys (Classic Bee's): Vacant

Investment: Todd Hoare, Timothy Richardson

COMMUNICATIONS

Webmaster: William Calov, Mitchell Law Club Facebook Page: William Calov

PlayHQ: Darren Sue, Janelle Carew, Thomas Siu Saturday Sledge Facebook Page: John Lupton Photography & Media: Mitchell Law, John Lupton, Jamie Pavey



Janelle's Bumble Bee mascot checking out proceedings vs. Bankstown....

MEMBERSHIP - 2022/2023

UNSWCC LIFE MEMBERS

1962	J.R.Beard	1983	Prof. J.P.Barford	2003	T.D.Boyce
1965	M.J.Reidy	1983	P.E.James	2003	D.Lemon
1968	H.C.Bundy	1983	J.D.MacFarlane	2004	P.W.Jourdain
1968	J.Mck.Middleton	1992	G.F.Lawson	2004	R.W.Stark
1969	Prof. S.E.Livingstone *	1993	G.R.Livingstone	2009	P.D.Richardson *
1969	Dr. E.C.Watton *	1993	J.G.Robson	2010	D.C.Jebb
1960	C.H.Barrington *	1998	G.G.Robinson	2011	P.Serov
1960	Capt.J.Morris *	1999	J.B.Martel	2012	D.J.Carson
1977	G.M.Garland	1999	D.P.Meagher	2014	A.C.Jones
1978	A.J.Taylor *	2000	J.S.Dixon	2015	D.J.Sue
1980	R.W.Merrell	2000	M.J.Slater	2021	Mrs. J.A.Lawson
1982	A.Epstein*	2001	C.J.Chapman	2023	D.S.Bowcock
1982	M.Ray	2001	G.A.Clark	2023	D.T.Christian
1982	W.J.Rogers	2002	M.R.Sanders		* Deceased

CLUB MEMBERS - 2022/2023

Members Name	Category	Members Name	Category	Members Name	Category
Ahmed,Hammad	UNSWA	Hayes,Samuel T	Jnr	Ottavio, Stefano	Ord
Ahmed,Mohammad I	Jnr	Heapes,Jaxon J	Jnr	Padmanabhan,Krishna	Ord
Aravinthan,Raguvaran	Ord	Herzberg,Steven	Hon	Parkinson,William E	Jnr
Attenborough, Jack R K	Ord	Herzberg,Zac H	Jnr	Patel, Neel P	Jnr
Bascaran,Kabilan	Ord	Hield,Patrick J	Jnr	Pavey,Jamie	Jnr
Bhandari, Danny	Ord	Ho,Gavin T	UNSWA	Penugodu,Rohith C	Jnr
Birch,Cadell L	Jnr	Hoey,Gavin A	UNSWS	Piyasiri, Jagathpathi	Hon
Bowcock, Daniel S	Ord	Howard,Oscar G H	Ord	Piyasiri,Lachlan J	Ord
Brener, Jonathan R	UNSWS	Hughes, Angus J	Jnr	Prasan, Nirav N	Jnr
Byrnes,Peter A	Hon	Humphreys, Jared H	UNSWS	Preece, Benjamin E A	Hon
Byrnes, Thomas A	Ord	Indap Rohan	UNSWS	Rajesh, Athul	UNSWA
Calov, Peter C	Hon	Jamieson,Ethan C	Ord	Redman, Andrew J	UNSWA
Calov, William J	UNSWA	Jayasekera,Kieran N	UNSWA	Rindani.Manav N	Jnr
Carew, Dayle H	Ord	Jayavarapu, Adhvay N R	Jnr	Roach, Jack P	UNSWA
Carew, Janelle A	Hon	Jebb.David C	LM	Rodrigo, Hettiarachchige S C	Ord
Chauhan, Annay	UNSWA	Jesuthasan, Daniel R	Ord	Sanders, Matthew R	LM
Christian, Daniel T	Ord	Jones, Andrew C	LM	Scoble.Thomas J	UNSWA
Coates-Grayson, Benjamin	Jnr	Kakkireni,Himanshu	Ord	Scolari.Peter L	Hon
Connolly,Tom E	UNSWS	Karandeniya, Dinuk M	UNSWS	Serov,Paul	LM
Creer, Aidan J	Ord	Karthikeyan, Vibhu-Sadayappan	Jnr	Shah,Rishab	Jnr
Creer, Bailey A	Jnr	Karunasinghe, Vinod	Ord	Sissian-Turnbull,Oliver E	Jnr
Crofts, Aaron M	Ord	Kaushik,Shubham	Ord	Siu.Daniel H	UNSWA
Dasanayake,Don Dulaj M	Ord	Kostopoulos, Cooper	Jnr	Siu,Thomas Y	Hon
Dettman-Campbell, Michael C	Ord	Law,Mitchell T W	Ord	Stanish, Archie J F	Jnr
Drew, Aidan T	Ord	Lawson, Geoffrey F	LM	Stewart, Timothy J	UNSWA
Duggal, Arunav	UNSWA	Liquory, Fiedelis	Hon	Sue,Darren J	LM
Edwards,Samuel	Ord	Liquory, Michael C	Jnr	Surana,Krish	Jnr
Finkelstein.Adam	Ord	Livingstone, Gregory R	LM	Taylor, Hugh R	Jnr
Flintoft,Jack Tyger	Jnr	Liyanage,Duvindu H	Jnr	Thanabalasingam, Suthangan K	Ord
Forrest, Lachlan	Ord	Low-McMahon, Joshua A	UNSWS	Tremain, Christopher P	UNSWA
Gandhi, Hirav M	Jnr	Lupton, John C	UNSWA	Tuckfield, Hugo F	Ord
Gavan, Joshua P	Ord	Malhi, Jagbir M	Jnr	Vallabhoju,Jay A	Jnr
Gilkes, Matthew R	Ord	McCarthy, Damian	Hon	Viswasam,Tarik R	Ord
Goonaratne, Menuja	UNSWS	McCarthy, Hayden D	Jnr	Walker,Edward H G	Ord
Grainger-Balding, Tyler P E	Ord	McLean, Brandon J	UNSWA	Walker, William T G	Jnr
Green, Benjamin G F	Ord	McLean, Hayden C	UNSWA	Ward, Christopher N	Hon
Greenberg,Glen M L	Hon	Mehta, Tanmay	Jnr	White, Declan O D	UNSWS
Greenberg, Jake L	Ord	Meppem,Ryan J	Ord	Williams, Charles D	Ord
Hardwicke-Owen, Jack	Ord	Motalla,Chaitanya	Ord	Wolter,William S	UNSWA
Hasan, Absaar S	Jnr	Nathan,Max	Jnr	Worthington,Benjamin E	Jnr
Hassan,Suffan U	Ord	Natkunamanickam,Ethan S	Jnr	Yogeswaran, Thanusraj	Ord
Hawksworth,Luke R	Ord	O'Neill,Mark D	Hon	<u> </u>	
Key					
UNSW Student Playing Member	UNSWS	Junior Playing Member	Jnr	Honorary Member	Hon
UNSW Alumni Playing Member	UNSWA	Ordinary Playing Member	Ord	Life Member	LM

PAST OFFICE BEARERS

	President	Hon. Secretary	Hon. Treasurer	CHAIRMAN OF SELECTORS
1951-52	Major R.K.Wilthew	V.Turner	-	-
1952-53	Major R.K.Wilthew	V.Turner	-	-
1953-54	Prof. A.E.Alexander	J.Brooks	-	-
1954-55	Prof. A.E.Alexander	Dr. E.C.Watton	R.Emerson	-
1955-56	Prof. A.E.Alexander	Dr. B.Frawley	R.Emerson	-
1956-57	Prof. A.E.Alexander	J.R.Beard J.R.Beard	G.Wilton	-
1957-58 1958-59	Prof. E.B.Smyth Prof. E.B.Smyth	R.N.Warrener	W.C.Dwyer W.C.Dwyer	-
1958-59	Prof. E.B.Smyth	M.J.Reidy	W.C.Dwyer	-
1960-61	Prof. E.B.Smyth	C.H.Barrington	J.Mck.Middleton	
1961-62	Prof. H.J.Oliver	C.H.Barrington	J.T.Hall	H.C.Bundy
1962-63	Prof. H.J.Oliver	D.T.Lacey	J.T.Hall	T.D.Creer
1963-64	Prof. S.E.Livingstone	G.M.Garland	J.T.Hall	P.A.Ward
1964-65	Dr. E.C.Watton	G.M.Garland	J.A.Chegwyn	G.Sylvester/M.Gosling/J.Pigott
1965-66	Dr. E.C.Watton	M.J.Gosling	J.A.Chegwyn	G.M.Garland
1966-67	C.H.Barrington	Dr. P.J.Schofield	A.Conomos	J.T.Hall
1967-68	C.H.Barrington	J.E.Pratley	G.J.Cole	P.J.McEachran
1968-69	C.H.Barrington	J.E.Pratley	G.J.Cole	P.C.Emery
1969-70	C.H.Barrington	J.R.Wegner	D.E.Wills	J.D.Dormon
1970-71	C.H.Barrington	J.R.Wegner	P.C.Emery	A.D.Thomas
1971-72	C.H.Barrington	J.R.Wegner	H.W.Hopkins	A.Epstein
1972-73 1973-74	C.H.Barrington	Dr. J.P.Barford Dr. J.P.Barford	H.W.Hopkins	A.P.Goodwin A.P.Goodwin
1973-74	C.H.Barrington C.H.Barrington	Dr. J.P.Barford	H.W.Hopkins R.W.Merrell	R.S.March
1974-75	C.H.Barrington	J.R.Wegner / R.P.Zabell	R.W.Merrell	G.E.Mullins
1976-77	Y.Marshall	G.F.Mullins	R.W.Merrell	A.Epstein
1977-78	A.Epstein	Ms. J.Ratcliffe	R.W.Merrell	J.D.MacFarlane
1978-79	A.Epstein	Ms. J.Ratcliffe	R.W.Merrell	J.D.MacFarlane
1979-80	Dr. J.E.Ingleson	A.N.McMaster	P.E.James	J.D.MacFarlane
1980-81	Dr. J.E.Ingleson	A.N.McMaster	M.T.Sample	C.W.Jones
1981-82	Dr. J.E.Ingleson	A.N.McMaster	M.T.Sample	I.Kellaway
1982-83	Dr. J.E.Ingleson	A.N.McMaster	M.T.Sample	I.Kellaway
1983-84	Dr. J.E.Ingleson	S.G.Campbell	M.T.Sample	G.Holt
1984-85	Dr. J.E.Ingleson	L.Darmody	M.T.Sample	G.Holt
1985-86	Dr. J.E.Ingleson	L.Darmody	M.T.Sample	E.Robb
1986-87	D.P.Meagher	L.Darmody	P.W.Jourdain	E.Robb
1987-88	D.P.Meagher	P.W.Godber	P.W.Jourdain	J.M.Baker
1988-89 1989-90	D.P.Meagher	P.W.Godber P.W.Godber	P.W.Jourdain P.W.Jourdain	D.J.Bell A.C.Shaw
1999-90	D.P.Meagher G.A.Clark	P.W.Godber	P.W.Jourdain	M.R.Sanders
1991-92	C.J.Chapman	P.W.Godber	P.W.Jourdain	M.R.Sanders
1992-93	C.J.Chapman	P.W.Godber	P.W.Jourdain	R.Anderson
1993-94	C.J.Chapman	J.O.Carmichael	P.W.Jourdain	D.A.Little
1994-95	C.J.Chapman	J.O.Carmichael	P.W.Jourdain	D.A.Little
1995-96	C.J.Chapman	J.O.Carmichael	P.W.Jourdain	G.G.Robinson
1996-97	C.J.Chapman	A.C.Jones	P.W.Jourdain	G.G.Robinson
1997-98	C.J.Chapman	C.C.Vonwiller	D.Quinlin	G.G.Robinson
1998-99	C.J.Chapman	M.R.Sanders	D.Quinlin	G.A.Clark
1999-00	C.J.Chapman	M.R.Sanders	D.Quinlin	G.A.Clark
2000-01	C.J.Chapman	M.R.Sanders	D.Quinlin	G.A.Clark
2001-02	P.W.Jourdain P.W.Jourdain	M.R.Sanders	T.F.Buckett	G.A.Clark / J.S.Dixon
2002-03 2003-04	P.W.Jourdain	M.R.Sanders P.Serov	J.S.Dixon J.S.Dixon	J.S.Dixon J.S.Dixon
2003-04	P.W.Jourdain	P.Serov	J.S.Dixon	J.S.Dixon
2005-06	P.W.Jourdain	P.Serov	J.S.Dixon	D.C.Jebb
2006-07	P.W.Jourdain	P.Serov	J.S.Dixon	D.C.Jebb
2007-08	P.W.Jourdain	P.Serov	J.S.Dixon	D.J.Carson
2008-09	P.W.Jourdain	P.Serov	Vacant	D.J.Sue
2009-10	A.C.Jones	P.Serov	P.L.Scolari	D.J.Sue
2010-11	A.C.Jones	D.S.Bowcock	P.L.Scolari	D.Bhandari
2011-12	A.C.Jones	D.S.Bowcock	P.L.Scolari	D.Bhandari
2012-13	A.C.Jones	D.S.Bowcock	P.L.Scolari	D.Bhandari
2013-14	D.Bhandari	D.S.Bowcock	P.L.Scolari	J.C.Lupton
2014-15	M.R.Sanders	A.G.Charlwood	P.L.Scolari	J.C.Lupton
2015-16	M.R.Sanders	A.G.Charlwood	P.L.Scolari	J.C.Lupton
2016-17	M.R.Sanders	A.G.Charlwood	P.L.Scolari	J.C.Lupton
2017-18 2018-19	M.R.Sanders A.G.Charlwood	A.G.Charlwood C.N.Ward	P.L.Scolari	J.C.Lupton M.P.Rea
2018-19	A.G.Charlwood A.G.Charlwood	C.N.Ward	P.L.Scolari P.L.Scolari	R.J.Bennett
2019-20	A.C.Jones	D.J.Sue	P.L.Scolari	R.J.Bennett
2021-22	A.C.Jones	D.J.Sue	P.L.Scolari	D.J.Sue (Team's Sec.)
2022-23	A.C.Jones	D.J.Sue	P.L.Scolari	D.J.Sue (Team's Sec.)
				•

2003-07 J.S.Dixon 2003-07 J.S.Dixon 2007-09 W.H.Smith 2009-10 C.N.Ward 2009-10 C.N.Ward 2010-11 P.J.Hood 2011-13 T.E.Lang 2013-14 D.C.Jebb 2014-21 C.J.Richards 2021-23 B.E.A.Preece A.W.GREEN SHIELD HEAD COACH/MANAGER 1997-99 S.A.Mohideen 1999-00 M.Plunkett-Cole 2000-01 K.J.O'Keeffe / P.D.Hemphill 2001-02 H.Brady / J.M.Hargrave 2002-03 R.Dandy / J.G.Robson 2003-04 Unavailable 2004-05 O.W.Higgins / R.W.Stark 2005-06 A.Islan / M.J.O'Brien 2006-10 W.H.Smith / M.J.O'Brien 2008-09 H.M.J.Le Lievre / C.N.Ward 2009-10 C.N.Ward 2009-10 C.N.Ward 2001-11 P.J.Hood 2011-12 D.J.Carson 2012-13 P.J.Hood 2011-12 D.J.Carson 2012-13 P.J.Hood 2012-13 P.J.Hood 2012-13 P.J.Hood 2012-13 P.J.Hood 2012-13 P.J.Scoble 2018-19 T.J.Scoble, V.N.Kashyap, P.Sharma 2022-21 V.N.Kashyap / T.E.Connolly 2022-22 T.E.Connolly NSWCA & SCA DELEGATES 1973-75 G.M.Garland / C.H.Barrington 1975-76 G.M.Garland / C.H.Barrington 1975-76 G.M.Garland / W.J.Rogers 1979-80 W.J.Rodgers / T.L.Buddin / A.N.McMaster 2006-01 W.H.Smith / M.J.O'Brien 1980-84 T.L.Buddin / A.N.McMaster		101.01 01.00 7 11.11.00.1 1 top 011 2022		
1954-67	PATRO	ON .		•
1907-72				
1972.81 Prof. R.H.Myers 2016.19 SA.F. Histotedesligani / G.M.L.Greenberg 1984.85 Prof. L.M. Birt 2018-19 SA.F. Histotedesligani / G.M.L.Greenberg 1984.94 Hon. G.J.Samuels A.C. (CV), Q.C. (Life Patron 1994) 2018-19 SA.F. Thantabalsangam / T.R. Viswasam / as. Coa.		, ,	2014-16	T.E.Lang / S.K.Thanabalasingam (Ass.Coach)
1972-81 Prof. K-PLAyers 2017-81 S. K-Thanabalasingam / G.M.L. Greenpres 2018-85 Prof. L.M. Britt 1984-94 Sr. Arthron F. Mason AC, KBE, QC 2019-02 Sr. Arthron F. Mason AC, KBE, QC 2019-22 Sr. Arthron F. Mason AC, KBE, QC 2019-22 Sr. Arthron F. Mason AC, KBE, QC 2019-22 Sr. Arthron F. Mason AC,		•	2016-17	S.K.Thanabalasingam
1991-98-94 Hon. G.J. Samuels AC, CVO, QC (Life Patron 1994) 1994-04 Sir Arthrony, F. Mason AC, KBE, QC 1994-04 Sir Arthrony, F. Mason AC, KBE, QC 1904-04 Prof. M. S.Varinvright, P. Mason AC, KBE, QC 1904-05 Prof. M. S.Varinvright AC 1904-05 Prof. M. S.Varinvright AC 1904-05 Prof. W. S.Varinvright AC 1905-05 G. Borwick 1905-05 G. Borwick 1905-05 G. Borwick 1905-06 G. Borwick 1905-07 Refer to Annual Reports 1909-06 D. W. Clark W. J. C. H. Barrington 1909-06 D. W. Clark W. J. C. H. Barrington 1909-07 Prof. M. G. Samuels 1909-07 Prof. M. G. Samuels 1909-08 G. G. Robinson/G.R. L. Wingstone/M. J. Greg 1909-09 G. G. Robinson/G.R. L. Wingstone/M. J. Greg 1909-09 G. G. Robinson/G.R. L. Wingstone/M. J. Greg 1909-09 D. J. Carson / J. S. Dixon 1909-09 D. J. Carson / J. J. Ratington 1909-09 D. J. Carson / J. J. Ratington 1909-09 D. J. Carson / J. J. Ratington 1909-09 D. J. Carson / J. Ratington 1909-09 D. J. Carson / J. D. Carson / J. Ratington 1909-09 D. J. Carson / J. Ratington 1909-09 D. J. Carson / J. Ratington 1909-			2017-18	S.K.Thanabalasingam / G.M.L.Greenberg
1989-94				
1994-19	1985-94	Hon. G.J.Samuels AC, CVO, QC (Life Patron 1994)		•
Description	1994-04	Sir Anthony F. Mason AC, KBE, QC	2022-23	T R Viewseam / D H Carow & F H G Walker (Ass. Coach)
DELEGATES 1954-60	2004-06	Prof. M.S.Wainwright AM	ZUZZ-ZU	1.R.VISWASAIII / D.H.Calew & E.H.G.Walker (ASS. Coacil)
DELEGATES 1954-60	2006-15	•	LIME	N Sports Association
1951-55			UNSI	W SPURIS ASSUCIATION
1951-55 Unavailable 1954-60 Dinavailable 1955-66 Showick 1960-75 Refer to Annual Reports 1955-67 Refer to Annual Reports 1961-62 B.G. Andrews / C.H.Barrington 1955-68 Refer to Annual Reports 1961-62 B.G. Andrews / C.H.Barrington 1961-69 C.H. Barrington / B.G. Andrews / C.H. Barrington / B.G. Andrews / C.H. Barrington / G.M. Garland 1960-69 C.H. Barrington / G.M. Garland 1960-99 G.R. Obinson/G.R. Livingstone/M.J. Gregg 1965-66 G.M. Garland / M. Gosling 1965-66 G.M. Garland / M. Gosling 1965-67 C.H. Barrington / R. Oromoso 1967-68 C.H. Barrington / R. Oromoso 1967-68 C.H. Barrington / R. Oromoso 1967-69 C.H. Barrington	Hono	RARY VICE PRESIDENTS	DELE	<u>GATES</u>
1955-56 G.Borwick 1960-19 D.W.Chark 1961-19 D.W.Chark 1967-19 D.W.Charlogron 1967-69 D.G.Charlogron 1968-69 D.G.Charlogron 1968-69				
1966-79 Refer to Annual Reports 1962-80 D.T.Lacey / C.H.Barrington 1978-94 C.H.Barrington 1984-91 Unavailable 1986-97 Unavailable			1960-61	
1979-84			1961-62	B.G.Andrews / C.H.Barrington
19984-01 Unavailable 1996-65 C.H.Barrington / G.M. Garland 1996-85 C.H.Barrington / G.M. Garland 1996-86 C.H.Barrington / G.M. Garland 1996-87 1996-87 1996-87 1996-86 C.H.Barrington / A.Conomos 1997-88 C.H.Barrington / A.Conomos 1997-88 C.H.Barrington / R.Preiss 1996-87 Unavailable 1997-97 1998-97 Unavailable 1997-97 1998-97 Unavailable 1998-97 Unavailable 1998-97 Unavailable 1998-97 Unavailable 1998-98 Unavailable 1998-99 Unavailable 1999-99 Unavailable		•	1962-63	D.T.Lacey / C.H.Barrington
2001-09 G.G. Robinson/G.R.LivingstoneM.J.Gregg 1968-66 G.M.Garland /M.Gosiling 2009-09 A.C. Jones (Deptity) President) 1966-67 C.H.Barrington /A.Conomos 2009-13 D.J.Carson / J.S.Dixon 1967-68 C.H.Barrington /R.Preiss 1968-70 Unavailable 1970-71 H.W.Hopkins /A.D.Thomas 1970-71 H.W.Hopkins /A.D.Thomas 1972-74 J.P.Barford /H.W.Hopkins /A.D.Thomas 1978-79 J.R.Barford /H.W.Hopkins /A.B.Z.Barford 1978-79 J.R.Barford /H.W.Hopkins /A.B.Z.Barford 1978-79 J.R.Barford /H.W.Hopkins /A.B.Z.Barford 1978-79 J.R.Barford /H.W.Hopkins		• •	1963-64	C.H.Barrington
2008-09 A.C.Jones (Deputy President) 1866-67 C.H.Barrington / A.Conomos (Deputy President) 1877-71 C.B. W.Hopkins / A.D.Thomas (Deputy President) 1877-73 J.P.Barford / H.W.Hopkins / A.D.Thomas (Deputy J.P.Barford / H.W.Hopkins / A.D.Thomas (Deputy J.P.Barford / H.W.Hopkins / A.D.Thomas (Deputy J.P.Barford / H.W.Hopkins / J.P.Barford / H.W.Hopkins / A.D.Thomas (Deputy J.P.Barford / H.W.Hopkins / A.D.Thomas (Deputy J.P.Barford / H.W.Hopkins / J.P			1964-65	C.H.Barrington / G.M.Garland
2009-13 D.J. Carson / J.S. Dixon 1987-86 C.H. Barrington / R. Preiss 1986-70 Unavailable Unavailable Unavailable 1971-72 H.W. Hopkins / J.R. Wegner / D.E. Wills 1971-72 H.W. Hopkins / J.R. Wegner / D.E. Wills 1971-72 H.W. Hopkins / A.D. Thomas 1971-72 H.W. Hopkins / A.D. Thomas 1972-74 H.W. Hopkins / A.D. Thomas 1972-75 H.W. Hopkins / A.D. Thomas 1972-75 H.W. Hopkins / A.D. Thomas 1972-76 H.W. Hopkins / A.T. McKendry / Y. Marshall 1975-76 G.E. Mullins / R.W. Merrell R. Ratcliffe / G.A. Clark A.T. McKendry / Y. Marshall 1977-78 H.W. Hopkins / R.W. Merrell R. Ratcliffe / G.A. Clark 1977-78 H.W. Hopkins / R.W. Merrell R. Ratcliffe / G.A. Clark 1978-80 J. Ratcliffe / G.A. Clark 1981-83 J. Kellaway / J. E. Smith 1981-83 J. E. Bebello / G. Holt / E. Robb 1981-84 S. Debello / G. Holt / E. Robb 1981-85 J. E. Polto 1981-85 J. A. Holto 1981-85	2001-09		1965-66	G.M.Garland / M.Gosling
2009-13 D.J.Carson / J.S.Dixon 1967-68 C.H.Barrington / R.Preiss 1968-70 Cardian 1967-68 Cardian 1968-70 Cardian 1967-71 Cardian 1967-71 Cardian 1967-71 Cardian 1967-71 Cardian 1967-72 Cardian 1967-72 Cardian 1967-72 Cardian 1967-73 Cardian 1967-74 Cardian 1967-75 C	2008-09	A.C.Jones (Deputy President)	1966-67	C.H.Barrington / A.Conomos
2013-14 D.C. Jebb / P. Serov 1970-71 H.W. Hopkins / J.R. Wegner / D.E. Wills 1971-72 H.W. Hopkins / J.R. Wegner / D.E. Wills 1971-72 J.P. Barford / H.W. Hopkins / H.W. Hopkins / H.W. Hopkins / H.W. Ho	2009-13	D.J.Carson / J.S.Dixon		<u>-</u>
2014-18 D.C. Jebb / P.Serov 1970-71 H.W. Hopkins / J.R. Wegner / D.E. Wills 1971-72 1971-72 1971-73 J.P. Barford / H.W. Hopkins / J.R. Wegner / D.E. Wills 1972-74 J.P. Barford / H.W. Hopkins / A.D. Thomas 1972-74 J.P. Barford / H.W. Hopkins / A.T. McKendry / Y. Marshall 1975-75 G.E. Mullins / R.W. Merrell 1975-75 G.E. Mullins /	2013-14	D.C.Jebb / M.R.Sanders		•
1971-72	2014-18	D.C.Jebb / P.Serov		
	2018-20	Vacant		•
HONORARY ASSISTANT SECRETARY 1974-75 R.S.March / J.P.Barford 1975-76 M. J.Reidy 1975-76 G.E.Mullins / R.W.Merell 1975-78 M.J.Reidy 1977-78 R.S.March / J.P.Barford G.E.Mullins / R.W.Merell 1975-78 M.J.Reidy 1978-78 J.Ratcliffe / J.D. Boyce 1978-78 J.Ratcliffe / J.D. Boyce 1978-78 J.Ratcliffe / J.D. Boyce 1980-81 J.Maddy 1979-80 J.R. Kellaway / C.W. Jones J.R. L. Kellaway / L.E. Smith G.A. Clark J.R. L. Kellaway / L.E. Smith G.A. Clark J.R. L. Kellaway / L.E. Smith G.A. Clark J.R. L. Kellaway / L.E. Smith J.R. L. Kellaway / L.E. Smith G.A. Clark J.R. L.				•
1951-56				•
1951-56	Hono	RARY ASSISTANT SECRETARY	1974-75	
1956-87 G.E.Mullins / R.W.Merrell 1976-77 G.E.Mullins / R.W.Merrell 1977-88 R.J.Catchiff / T.D. Boyce 1978-79 1978-79 J.Ratcliffe / T.D. Boyce 1985-80 J.Ratcliffe / T.D. Boyce 1978-79 J.Ratcliffe / T.D. Boyce 1985-80 J.Ratcliffe / G.A.Clark 1978-80 J.Ratcliffe / G.A.Clark 1978-80 J.Ratcliffe / G.A.Clark 1981-83 I.Kellaway / C.W.Jones 1981-81 I.Kellaway / C.W.Jones 1981-83 I.Kellaway / C.W.Jones 1981-84 I.Kellaway / C.W.Jones 1981-84 I.Kellaway / C.W.Jones 1981-84 I.Kellaway / C.W.Jones 1981-84 I.Kellaway / C.W.Jones 1981-85 I.Kellaway / C.W.Jones I.Kellaway / C.W.Jones I.Kellaway / I.Kellaw			1975-76	A.T.McKendry / Y.Marshall
1957-78 M.J.Reidy 1977-78 R.Ratcliffe / T.D.Boyce 1988-89 P.Newman 1978-79 J.Ratcliffe / G.A.Clark 1995-60 J.Maddy 1979-80 A.N.McMaster / G.A.Clark 1960-61 D.T.Lacey 1980-81 I.Kellaway / I.E.Smith 1981-81 I.Kellaway / I.E.Smith 1981-81 I.Kellaway / I.E.Smith 1981-81 I.Kellaway / I.E.Smith 1981-82 J. D.J.Sue 1984-85 S.Debello / G.Holt / M.Hoy 1984-85 S.Debello / G.Holt 1982-86 G.Holt / M.Hoy 1984-85 S.Debello / G.Holt 1983-86 G.Holt / M.Hoy 1987-88 S.Debello / I.F.Murray 1985-86 G.Holt / E.Robb 1987-88 S.Debello / I.F.Murray 1985-86 G.Holt / E.Robb 1988-89 M.G. Reynolds / Adrian White 1988-89 M.G. Reynolds / A.F. Reynolds / G.F. Reynolds / 1970-03 J.T.Hall 1991-93 B.Calver / D.A.Little 1990-91 L.Mathew / W.G. Reynolds 1980-97 D.J. Carson / X.Zavos 1980-97 D.J. Carson / X.D. Mullen 1981-99 D.J. Carson 1980-90 D.J. Mullen 1981-99 D.J. Carson 1981-90 D.J. Carson 1981-90 D.J. Carson 1981-90 D.J. Carson 1981-90 D.J. Carson D.J. Carson 1981-90 D.J. Carson D.J. Carson 1981-90 D.J. Carson D.J. Carson D.J. Ca			1976-77	G.E.Mullins / R.W.Merrell
1978-79 J.Ratcliffe / G.A.Clark 1979-80 J.Ratcliffe / G.A.Clark 1979-80 J.Ratcliffe / G.A.Clark 1979-80 A.R.McMaster / G.A.Clark 1980-81 I.Kellaway / C.W.Jones 1981-10 Vacant 1981-83 I.Kellaway / C.W.Jones 1981-81 I.Kellaway / I.E.Smith 1981-82 I.Kellaway / I.E.Smith 1981-83 I.Kellaway / I.E.Smith 1981-83 G.Pobello / G.Holt 1981-84 G.Pobello / G.Holt G.Holt / E.Robb 1982-85 G.Pobello / G.Holt 1982-85 G.Pobello / G.Holt 1982-85 G.Pobello / G.Holt 1982-85 G.Pobello / G.Holt 1982-85 G.Pobello / I.F.Murray 1981-81 S.Debello / I.F.Murray 1981-81 S.Debello / I.F.Murray 1981-81 S.Debello / I.F.Murray 1981-82 S.Debello / I.F.Murray 1982-85 G.Pobello / I.F.Murra			1977-78	R.Ratcliffe / T.D.Boyce
1959-60		•	1978-79	J.Ratcliffe / G.A.Clark
1980-61 J.Llacey 1981-83 J.Kellaway / C.W.Jones 1981-81 J.Kellaway / C.W.Jones 1981-83 J.Kellaway / L.E.Smith 1981-83 J.Kellaway / I.E.Smith 1981-83 J.Kellaway / I.E.Smith 1981-84 J.Kellaway / I.E.Smith 1981-84 J.Kellaway / I.E.Smith 1981-83 J.Kellaway / I.E.Smith 1981-85 J.B. Debello / G.Holt J.E.Smith 1981-85 J.B. Debello / G.Holt J.E.Smith 1981-85 J.E.P. Debello / G.Holt J.E.Smith J.E.Lang J.E.P. Debello / J.E. M.J. Debello / J.E. Debello / J.E. M.J. Debello / J.E.				
1981-10		· · · · · · · · · · · · · · · · · · ·		
1983-84 G. Holt / M. Hoy 1983-84 G. Holt / M. Hoy 1981-84 G. Holt / E. Robb 1984-85 S. Debello / G. Holt 1985-86 G. Holt / E. Robb 1985-96 G. C. Grock 1989-90 A. Fleming / W. G. Reynolds 1970-03 J. Hall 1991-93 B. Calver / D. A. Little / P. Urquhart / Z. Avos 1990-91 L. Mathew / W. G. Reynolds 1990-91 L. Mathew / W. G. Reynolds 1990-92 D. J. Carson / A. Little / P. Urquhart / Z. Zavos 1995-96 D. J. Carson / E. Zavos 1996-97 D. J. Carson / S. A. Mohideen 1996-97 D. J. Carson / S. A. Mohideen 1996-97 D. J. Carson / B. M. D. Mullen 1973-84 Unavailable 1999-98 D. J. Carson / B. M. D. Mullen 1999-99 J. J. Hoare / M. D. Mullen 1999-99 J. J. Hoare / M. D. Mullen 1999-99 J. J. Hoare / M. D. Mullen 1999-99 J. R. F. Day / S. W. McKay 1999-99 J. J. Hoare / M. D. Mullen 1999-99 J. J. Hoare / M. J. L. Lievre / C. N. Ward 1999-99 J. J. J. Hoare / M. J. L. Lievre / C. N. Ward 1999-99 J. J. J. Hoare / M. J. L. Lievre / C. N. Ward 1999-90 M. M. J. L. Lievre / C. N. Ward 1999-90 M. M. J. L. Lievre / C. N. Ward 1999-90 M. M. J. L. Lievre / C. N. Ward 1999-90 M. M. J. L. Lievre / C. N. Ward 1999-90 M. Plunkett-Cole 1999-90		· · · · · · · · · · · · · · · · · · ·		· · · · · · · · · · · · · · · · · · ·
1984-85 S.Debello / G.Hott 1981-86 G.Hott / E.Robb 1985-86 G.Hott / E.Robb 1985-86 G.Hott / E.Robb 1985-86 G.Hott / E.Robb 1986-87 S.Debello / G.Hott 1986-87 S.Debello / G.Hott 1986-87 S.Debello / G.Hott 1981-84 S.Debello / J.F. Murray 1981-81 Unavailable 1988-89 W.G.Reynolds / Adrian White 1981-82 A.A.Froster / D.C.Orrock 1989-90 A.Fleming / W.G. Reynolds M.G. Reynolds M				•
1985-86	2010-18	P.J.Hood		•
1986-87 S.Debello / G.Holt	2018-20	D.J.Sue		
1987-88 S.Debello / I.F.Murray 1987-88 S.Debello / I.F.Murray 1981-61 Unavailable 1988-89 W.G.Reynolds / Adrian White 1981-62 A.A.Foster / D.C.Orrock 1989-90 A.Fleming / W.G. Reynolds 1989-91 L.Mathew / W.G. Reynolds 1990-91 L.Mathew / W.G. Reynolds 1990-93 J.T. Hall 1991-93 B.Calver / D.A.Little / P.Urquhart 1991-93 D.A.Little / P.Urquhart 1991-93 D.A.Little / P.Urquhart 1995-96 P.Urquhart / Z.Zavos D.A.Carson / Z.Zavos D.J.Carson / Z.Zavos D.J.Carson / Z.Zavos D.J.Carson / S.A.Mohideen 1996-97 D.J.Carson / S.A.Mohideen 1997-98 D.J.Carson / S.A.Mohideen 1998-99 D.J.Carson / M.D.Mullen 1997-98 D.J.Carson / M.D.Mullen 1997-98 D.J.Carson / M.D.Mullen 1998-99 D.J.Carson / M.D.Mullen 1998-99 D.J.Carson / M.D.Mullen 1998-99 D.J.Carson / M.D.Mullen 1998-99 D.J.Carson / M.D.Mullen 1999-01 T.J.Hoare / M.D.Mullen 1999-01 T.J.Hoare / M.D.Mullen 1999-01 T.J.Hoare / T.J	2020-23	Vacant		
1951-61	Номо	DARY AUDITOR		
1961-62			1987-88	S.Debello / I.F.Murray
1962-70 D.C.Orrock 1990-91 L.Mathew / W.G.Reynolds 1970-03 J.T.Hall 1991-93 B.Calver / D.A.Little 2003-07 D.Quinlin 1993-95 D.A.Little / P.Urquhart / Z.Zavos 1995-96 P.Urquhart / Z.Zavos 1995-96 P.Urquhart / Z.Zavos 1995-97 D.J.Carson / Z.Zavos 1995-98 D.J.Carson / Z.Zavos 1995-98 D.J.Carson / Z.Zavos 1995-98 D.J.Carson / M.D.Mullen 1969-73 W.W.Ewens 1999-99 D.J.Carson / M.D.Mullen 1997-89 D.J.Carson / M.D.Mullen 1997-89 D.J.Carson / M.D.Mullen 1998-97 D.J.Carson / M.D.Mullen 1998-98 D.J.Carson / M.D.Mullen 1998-91 T.J.Hoare / M.D.Mullen 1998-95 D.J.Carson / M.D.Mullen 1995-98 G.R.Livingstone 2001-02 J.R.Hargrave / T.J.Hoare M.D.Mullen 2002-04 P.H.Maguire / C.M.Thomas 1995-98 G.R.Livingstone 2004-05 J.R.F. Day / S.W.McKay 1998-02 G.S.Milliken 2005-07 D.L.Mann / S.W.McKay 1998-02 G.S.Milliken 2005-07 D.L.Mann / S.W.McKay 1998-02 G.S.Milliken 2007-08 R.A.Dooley/S.W.McKay/H.M.J.Le Lievre/C.N. 2003-07 J.S.Dixon 2008-09 H.M.J.Le Lievre / C.N.Ward 2009-10 C.N.Ward 2010-11 P.J.Hood 2011-12 D.J.Carson 2011-12 D.J.C			1988-89	•
1970-03			1989-90	A.Fleming / W.G.Reynolds
D.Quinlin 1993-95 D.A.Little / P.Urquhart 2007-223 Vacant 1995-96 P.Urquhart / Z.Zavos P.Urquhart / Z.Zavos 1996-97 D.J. Carson / Z.Zavos 1996-97 D.J. Carson / Z.Zavos 1996-97 D.J. Carson / S.A. Mohideen 1999-97 D.J. Carson / M.D. Mullen 1999-97 D.J. Carson / M.D. Mullen 1999-97 D.J. Carson / M.D. Mullen 1999-97 T.J. Hoare / M.D. Mullen 1998-99 D.J. Carson / M.D. Mullen 1998-99 D.J. Carson / M.D. Mullen 1998-98 D.J. Carson / M.D. Mullen 1998-98 D.J. Carson / M.D. Mullen 1998-98 D.J. Carson / M.D. Mullen 1998-99 D.J. Carson / D.J. Many / S.W. McKay / D.J. Carson / D.J. Many / S.W. McKay / D.J. Carson / D.L. Many / S.W. McKay / D.J. Carson / D.L. Many / S.W. McKay / D.J. Carson / D.L. Many / S.W. McKay / D.J. Carson / D.L. Many / S.W. McKay / D.J. Carson / D.L. Many / S.W. McKay / D.J. Carson / D.J. C	1962-70	D.C.Orrock	1990-91	L.Mathew / W.G.Reynolds
1907-23 Vacant 1995-96 P.Urquhart / Z.Zavos	1970-03	J.T.Hall	1991-93	B.Calver / D.A.Little
HEAD COACH	2003-07	D.Quinlin	1993-95	D.A.Little / P.Urguhart
HEAD COACH	2007-23	Vacant	1995-96	P.Urguhart / Z.Zavos
1997-98	HEAD	Coacu		•
1995-95 Vacant 1998-99 D.J.Carson / M.D.Mullen 1998-97 T.J.Hoare / M.D.Mullen 1998-98 D.J.Carson / M.D.Mullen 1998-98 D.J.Carson / M.D.Mullen 1998-99 D.J.Carson / M.D.Mullen 1998-98 J.E.Pym 2001-02 J.M.Hargrave / T.J.Hoare 1995-98 G.R.Livingstone 2004-05 J.R.F.Day / S.W.McKay 1998-02 G.S.Milliken 2005-07 D.L.Mann / S.W.McKay 1998-02 G.S.Milliken 2005-07 D.L.Mann / S.W.McKay 1998-02 G.S.Milliken 2007-08 R.A.Dooley/S.W.McKay/H.M.J.Le Lievre/C.N. 2003-07 J.S.Dixon 2008-09 H.M.J.Le Lievre / C.N.Ward 2009-10 C.N.Ward 2009-10 C.N.Ward 2009-11 P.J.Hood 2011-13 T.E.Lang 2011-12 D.J.Carson 2011-13 D.J.Carson 2011-13 D.J.Carson 2011-13 D.J.Carson 2011-12 D.J.Carson 2011-13 D.J.Carson 2011-12 D.J.Carson 2011-12 D.J.Carson 2011-13 D.J.Carson 2011-13 P.J.Hood 2012-13 P.J.Scoble T.J.Scoble T.J.Sc	ПЕАР	CUACH		
1999-01 T.J.Hoare / M.D.Mullen 1993-04 Unavailable 1993-04 Unavailable 2001-02 J.M.Hargrave / T.J.Hoare M.D.Mullen 1984-85 J.E.Pym 2001-02 J.M.Hargrave / T.J.Hoare 1985-95 Unavailable 2002-04 P.H.Maguire / C.M.Thomas 1998-02 G.R.Livingstone 2004-05 J.R.F.Day / S.W.McKay D.L.Mann / S.W.Mann / S.W.				
193-8-4	1969-73	W.W.Ewens		
1985-95	1973-84	Unavailable		
1985-95 Unavailable 2002-04 P.H.Maguire / C.M. Inomas 1995-98 G.R.Livingstone 2004-05 J.R.F.Day / S.W.McKay 1998-02 G.S.Milliken 2005-07 D.L.Mann / S.W.McKay 2003-07 J.S.Dixon 2007-08 R.A.Dooley/S.W.McKay/H.M.J.Le Lievre/C.N. 2003-07 J.S.Dixon 2008-09 H.M.J.Le Lievre / C.N. Ward 2007-09 W.H.Smith 2009-10 C.N.Ward 2009-11 M.W.Creed 2010-11 P.J.Hood 2011-13 T.E.Lang 2011-12 D.J.Carson 2014-21 D.Z.Richards 2012-13 P.J.Hood 2014-21 D.Z.JRichards 2012-13 P.J.Scoble 2014-22 J.S.Coble T.J.Scoble T.J.Scoble A.W.GREEN SHIELD HEAD 2018-19 T.J.Scoble, V.N.Kashyap, P.Sharma COACH/MANAGER 2021-23 T.E.Connolly 1997-99 S.A.Mohideen 2021-22 V.N.Kashyap / T.E.Connolly 1997-99 S.A.Mohideen 2021-22 V.N.Kashyap / T.E.Connolly 2001-02 H.Brady / J	1984-85	J.E.Pym		9
1995-98 G.R.Livingstone 2004-05 J.R.F.Day / S.W.McKay 1998-02 G.S.Milliken 2005-07 D.L.Mann / S.W.McKay 2002-03 L.D.Sutton 2007-08 R.A.Dooley/S.W.McKay/H.M.J.Le Lievre/C.N. 2007-09 W.H.Smith 2008-09 H.M.J.Le Lievre / C.N.Ward 2009-10 C.N.Ward 2010-11 P.J.Hood 2011-13 T.E.Lang 2011-12 D.J.Carson 2013-14 D.C.Jebb 2012-13 P.J.Hood 2014-21 C.J.Richards 2018-19 T.J.Scoble 2014-21 C.J.Richards 2018-19 T.J.Scoble 2014-21 C.J.Richards 2018-19 T.J.Scoble 2014-22 V.N.Kashyap P.Sharma 2015-20 V.N.Kashyap P.Sharma 2020-21 V.N.Kashyap / T.E.Connolly 1997-99 S.A.Mohideen 2021-22 V.N.Kashyap / T.E.Connolly 1999-00 M.Plunkett-Cole 2022-23 T.E.Connolly 2000-01 K.J.O'Keeffe / P.D.Hemphill NSWCA & SCA DELEGATES 2004-05	1985-95			
1998-02 G.S.Milliken 2005-07 D.L.Mann / S.W.McKay / H.M.J.Le Lievre / C.N. 2002-03 L.D. Sutton 2008-09 R.A.Dooley/S.W.McKay/H.M.J.Le Lievre / C.N. Ward 2007-09 W.H.Smith 2009-10 C.N.Ward 2009-11 M.W.Creed 2010-11 P.J.Hood 2011-13 T.E.Lang 2011-12 D.J.Carson 2013-14 D.C.Jebb 2012-13 P.J.Hood 2014-21 C.J.Richards 2018-19 T.J.Scoble 2014-21 C.J.Richards 2018-19 T.J.Scoble, V.N.Kashyap, P.Sharma V.O.B. Scoble, V.N.Kashyap V.N.Kashyap / T.E.Connolly T.E.Connolly 1997-99 S.A.Mohideen 2021-22 V.N.Kashyap / T.E.Connolly 1999-00 M.Plunkett-Cole 2022-23 T.E.Connolly 2001-02 H.Brady / J.M.Hargrave 1973-75 G.M.Garland / C.H.Barrington 2003-04 Unavailable 1976-79 G.M.Garland / W.J.Rogers 2005-06 A.Islan / M.J.O'Brien 1980-84 T.L.Buddin / A.N.McMaster		G R Livingstone		
2002-03 L.D.Sutton 2003-07 J.S.Dixon 2007-09 W.H.Smith 2009-11 M.W.Creed 2011-13 T.E.Lang 2013-14 D.C.Jebb 2014-21 C.J.Richards 2021-23 B.E.A.Preece A.W.GREEN SHIELD HEAD COACH/MANAGER 1997-99 S.A.Mohideen 1999-00 M.Plunkett-Cole 2000-01 K.J.O'Keeffe / P.D.Hemphill 2001-02 H.Brady / J.M.Hargrave 2002-03 R.Dandy / J.G.Robson 2003-04 Unavailable 2005-06 A.Islan / M.J.O'Brien 2006-00 W.H.Smith / M.J.O'Brien 2007-08 R.A.Dooley/S.W.McKay/H.M.J.Le Lievre/C.N. 2008-09 H.M.J.Le Lievre / C.N.Ward 2009-10 C.N.Ward 2010-11 P.J.Hood 2011-12 D.J.Carson 2012-13 P.J.Hood 2011-12 D.J.Carson 2012-13 P.J.Hood 2012-13 P.J.Scoble 2018-19 T.J.Scoble 2018-19 T.J.Scoble, V.N.Kashyap, P.Sharma 2020-21 V.N.Kashyap / T.E.Connolly 2021-22 V.N.Kashyap / T.E.Connolly 2022-23 T.E.Connolly NSWCA & SCA DELEGATES 20M.Garland / C.H.Barrington 20M.Garland / Y.Marshall 20M.Garland / Y.M.McMaster			2005-07	D.L.Mann / S.W.McKay
2003-07 J.S.Dixon 2008-09 H.M.J.Le Lievre / C.N.Ward 2007-09 W.H.Smith 2009-10 C.N.Ward 2009-11 M.W.Creed 2010-11 P.J.Hood 2011-12 D.J.Carson 2012-13 P.J.Hood 2014-21 C.J.Richards 2012-13 P.J.Hood 2021-23 B.E.A.Preece ARC@UNSW DELEGATES 2018-19 T.J.Scoble T.J.Scoble, V.N.Kashyap, P.Sharma V.N.Kashyap V.N.Kashyap / T.E.Connolly 1997-99 S.A.Mohideen 2021-22 V.N.Kashyap / T.E.Connolly 1999-00 M.Plunkett-Cole 2022-23 T.E.Connolly 2000-01 K.J.O'Keeffe / P.D.Hemphill NSWCA & SCA DELEGATES 2002-03 R.Dandy / J.G.Robson 1973-75 G.M.Garland / C.H.Barrington 2003-04 Unavailable 1976-79 G.M.Garland / W.J.Rogers 2004-05 O.W.Higgins / R.W.Stark 1979-80 W.J.Rodgers / T.L.Buddin / A.N.McMaster 2005-06 A.Islan / M.J.O'Brien 1980-84 T.L.Buddin / A.N.McMaster			2007-08	R.A.Dooley/S.W.McKay/H.M.J.Le Lievre/C.N.Ward
2007-09 W.H.Smith 2009-10 C.N.Ward 2009-11 M.W.Creed 2010-11 P.J.Hood 2011-13 T.E.Lang 2011-12 D.J.Carson 2013-14 D.C.Jebb 2012-13 P.J.Hood 2014-21 C.J.Richards 2012-13 P.J.Hood 2021-23 B.E.A.Preece 2018-19 T.J.Scoble A.W.GREEN SHIELD HEAD 2019-20 T.J.Scoble, V.N.Kashyap, P.Sharma COACH/MANAGER 2020-21 V.N.Kashyap / T.E.Connolly 1997-99 S.A.Mohideen 2021-22 V.N.Kashyap / T.E.Connolly 1999-00 M.Plunkett-Cole 2022-23 T.E.Connolly 2001-02 H.Brady / J.M.Hargrave 1973-75 G.M.Garland / C.H.Barrington 2002-03 R.Dandy / J.G.Robson 1975-76 G.M.Garland / Y.Marshall 2004-05 O.W.Higgins / R.W.Stark 1976-79 G.M.Garland / W.J.Rogers 2005-06 A.Islan / M.J.O'Brien 1980-84 T.L.Buddin / A.N.McMaster			2008-09	H.M.J.Le Lievre / C.N.Ward
2010-11 P.J.Hood 2009-11 M.W.Creed 2011-13 T.E.Lang 2013-14 D.C.Jebb 2014-21 C.J.Richards 2021-23 B.E.A.Preece A.W.GREEN SHIELD HEAD COACH/MANAGER 1997-99 S.A.Mohideen 1999-00 M.Plunkett-Cole 2000-01 K.J.O'Keeffe / P.D.Hemphill 2001-02 H.Brady / J.M.Hargrave 2002-03 R.Dandy / J.G.Robson 2003-04 Unavailable 2005-06 A.Islan / M.J.O'Brien 2006-05 W.H.Smith / M.J.O'Brien 2001-07 D.J.Carson 2011-12 D.J.Carson 2011-12 D.J.Carson 2011-12 D.J.Carson 2011-12 D.J.Carson 2011-12 D.J.Carson 2011-12 D.J.Carson 2012-13 P.J.Hood 2012-13 P.J.Hood 2014-21 D.J.Carson 2018-19 T.J.Scoble 2018-19 T.J.Scoble 2018-19 T.J.Scoble 2018-19 T.J.Scoble 2019-20 T.J.Scoble, V.N.Kashyap, P.Sharma 2020-21 V.N.Kashyap / T.E.Connolly 2021-22 V.N.Kashyap / T.E.Connolly 2021-22 V.N.Kashyap / T.E.Connolly 2021-23 T.E.Connolly 2021-25 T.E.Connolly 2022-23 T.E.Connolly 2021-25 G.M.Garland / C.H.Barrington 2011-12 D.J.Carson 2018-19 T.J.Scoble 2018-19 T.J.Scoble 2019-20 T.J.Scoble 2021-22 V.N.Kashyap / T.E.Connolly 2021-22 V.N.Kashyap / T.E.Connolly 2021-22 V.N.Kashyap / T.E.Connolly 2021-22 G.M.Garland / C.H.Barrington 2021-23 G.M.Garland / C.H.Barrington 2011-11 P.J.Hodd 2011-12 D.J.Carson 2011-12 D.J.Carson 2018-19 T.J.Scoble 2018-19			2009-10	C.N.Ward
2011-13 T.E.Lang 2013-14 D.C.Jebb 2014-21 C.J.Richards 2021-23 B.E.A.Preece A.W.GREEN SHIELD HEAD COACH/MANAGER 1997-99 S.A.Mohideen 1999-00 M.Plunkett-Cole 2000-01 K.J.O'Keeffe / P.D.Hemphill 2001-02 H.Brady / J.M.Hargrave 2002-03 R.Dandy / J.G.Robson 2003-04 Unavailable 2004-05 O.W.Higgins / R.W.Stark 2005-06 A.Islan / M.J.O'Brien 2001-02 D.J.Carson 2012-13 P.J.Hood 2012-13 P.J.Hood 2012-13 P.J.Hood 2018-19 T.J.Scoble 2018-19 T.J.Scoble 2019-20 T.J.Scoble, V.N.Kashyap, P.Sharma 2020-21 V.N.Kashyap / T.E.Connolly 2021-22 V.N.Kashyap / T.E.Connolly 2022-23 T.E.Connolly NSWCA & SCA DELEGATES 1973-75 G.M.Garland / C.H.Barrington 1975-76 G.M.Garland / Y.Marshall 1976-79 G.M.Garland / W.J.Rogers 1979-80 W.J.Rodgers / T.L.Buddin / A.N.McMaster 1980-84 T.L.Buddin / A.N.McMaster				
2013-14 D.C.Jebb 2014-21 C.J.Richards 2021-23 B.E.A.Preece A.W.GREEN SHIELD HEAD COACH/MANAGER 1997-99 S.A.Mohideen 1999-00 M.Plunkett-Cole 2000-01 K.J.O'Keeffe / P.D.Hemphill 2001-02 H.Brady / J.M.Hargrave 2002-03 R.Dandy / J.G.Robson 2003-04 Unavailable 2004-05 O.W.Higgins / R.W.Stark 2005-06 A.Islan / M.J.O'Brien 2006-07 G.J.Richards 2012-13 P.J.Hood 2018-19 P.J.Hood 2018-19 T.J.Scoble 2019-20 T.J.Scoble, V.N.Kashyap, P.Sharma 2020-21 V.N.Kashyap / T.E.Connolly 2021-22 V.N.Kashyap / T.E.Connolly 2022-23 T.E.Connolly NSWCA & SCA DELEGATES 1973-75 G.M.Garland / C.H.Barrington 1975-76 G.M.Garland / Y.Marshall 1976-79 G.M.Garland / W.J.Rogers 1979-80 W.J.Rodgers / T.L.Buddin / A.N.McMaster 1980-84 T.L.Buddin / A.N.McMaster				
ARC@UNSW DELEGATES		•		
2021-23 B.E.A.Preece A.W.GREEN SHIELD HEAD 2018-19 T.J.Scoble 2019-20 T.J.Scoble, V.N.Kashyap, P.Sharma 2020-21 V.N.Kashyap 1997-99 S.A.Mohideen 2021-22 V.N.Kashyap / T.E.Connolly 1999-00 M.Plunkett-Cole 2022-23 T.E.Connolly 2001-02 K.J.O'Keeffe / P.D.Hemphill NSWCA & SCA DELEGATES 2002-03 R.Dandy / J.G.Robson 1973-75 G.M.Garland / C.H.Barrington 2003-04 Unavailable 1975-76 G.M.Garland / Y.Marshall 2004-05 O.W.Higgins / R.W.Stark 1976-79 G.M.Garland / W.J.Rogers 2005-06 A.Islan / M.J.O'Brien 1980-84 T.L.Buddin / A.N.McMaster 2006-01 W.H.Smith / M.J.O'Brien 1980-84 T.L.Buddin / A.N.McMaster	2013-14		2012-13	i .0.1100u
A.W.GREEN SHIELD HEAD 2018-19 T.J.Scoble 2019-20 T.J.Scoble, V.N.Kashyap, P.Sharma 2020-21 V.N.Kashyap 1997-99 S.A.Mohideen 2021-22 V.N.Kashyap / T.E.Connolly 1999-00 M.Plunkett-Cole 2022-23 T.E.Connolly 2001-02 K.J.O'Keeffe / P.D.Hemphill NSWCA & SCA DELEGATES 2002-03 R.Dandy / J.G.Robson 1973-75 G.M.Garland / C.H.Barrington 2003-04 Unavailable 1976-79 G.M.Garland / W.J.Rogers 2004-05 O.W.Higgins / R.W.Stark 1979-80 W.J.Rodgers / T.L.Buddin / A.N.McMaster 2005-06 A.Islan / M.J.O'Brien 1980-84 T.L.Buddin / A.N.McMaster	2014-21	C.J.Richards	A D C	MINCW DELECATES
A.W.GREEN SHIELD HEAD 2019-20 T.J.Scoble, V.N.Kashyap, P.Sharma 2020-21 V.N.Kashyap 1997-99 S.A.Mohideen 1999-00 M.Plunkett-Cole 2000-01 K.J.O'Keeffe / P.D.Hemphill 2001-02 H.Brady / J.M.Hargrave 2002-03 R.Dandy / J.G.Robson 2003-04 Unavailable 2004-05 O.W.Higgins / R.W.Stark 2005-06 A.Islan / M.J.O'Brien 2005-06 A.Islan / M.J.O'Brien 2006-07 T.L.Buddin / A.N.McMaster 1980-84 T.L.Buddin / A.N.McMaster	2021-23	B.E.A.Preece		
COACH/MANAGER 2020-21 V.N.Kashyap 1997-99 S.A.Mohideen 2021-22 V.N.Kashyap / T.E.Connolly 1999-00 M.Plunkett-Cole 2022-23 T.E.Connolly 2000-01 K.J.O'Keeffe / P.D.Hemphill NSWCA & SCA DELEGATES 2001-02 H.Brady / J.M.Hargrave 1973-75 G.M.Garland / C.H.Barrington 2002-03 R.Dandy / J.G.Robson 1975-76 G.M.Garland / Y.Marshall 2003-04 Unavailable 1976-79 G.M.Garland / W.J.Rogers 2004-05 O.W.Higgins / R.W.Stark 1979-80 W.J.Rodgers / T.L.Buddin / A.N.McMaster 2005-06 A.Islan / M.J.O'Brien 1980-84 T.L.Buddin / A.N.McMaster	A.W.G	REEN SHIELD HEAD		
2021-22 V.N.Kashyap / T.E.Connolly T.E.Connol	Casai	·/M • • • • • = =		
1997-99 S.A.Mohideen 2022-23 T.E.Connolly 1999-00 M.Plunkett-Cole NSWCA & SCA DELEGATES 2001-02 H.Brady / J.M.Hargrave 1973-75 G.M.Garland / C.H.Barrington 2002-03 R.Dandy / J.G.Robson 1975-76 G.M.Garland / Y.Marshall 2004-05 O.W.Higgins / R.W.Stark 1976-79 G.M.Garland / W.J.Rogers 2005-06 A.Islan / M.J.O'Brien 1980-84 W.J.Rodgers / T.L.Buddin / A.N.McMaster 1980-84 T.L.Buddin / A.N.McMaster	CUACI	7/IVIANAGEK		, ·
1999-00 M.Plunkett-Cole 2000-01 K.J.O'Keeffe / P.D.Hemphill NSWCA & SCA DELEGATES 1973-75 G.M.Garland / C.H.Barrington 1975-76 G.M.Garland / Y.Marshall 1975-76 G.M.Garland / Y.Marshall 1976-79 G.M.Garland / W.J.Rogers 1979-80 W.J.Rodgers / T.L.Buddin / A.N.McMaster 1980-84 T.L.Buddin / A.N.McMaster	1997-99	S.A.Mohideen		
2001-02 H.Brady / J.M.Hargrave 2002-03 R.Dandy / J.G.Robson 1973-75 G.M.Garland / C.H.Barrington 2003-04 Unavailable 1975-76 G.M.Garland / Y.Marshall 2004-05 O.W.Higgins / R.W.Stark 1976-79 G.M.Garland / W.J.Rogers 2005-06 A.Islan / M.J.O'Brien 1980-84 W.J.Rodgers / T.L.Buddin / A.N.McMaster 2006-10 W.H.Smith / M.L.O'Brien 1980-84 T.L.Buddin / A.N.McMaster	1999-00	M.Plunkett-Cole		
2001-02 H.Brady / J.M.Hargrave 1973-75 G.M.Garland / C.H.Barrington 2003-04 Unavailable 1975-76 G.M.Garland / Y.Marshall 2004-05 O.W.Higgins / R.W.Stark 1976-79 G.M.Garland / W.J.Rogers 2005-06 A.Islan / M.J.O'Brien 1980-84 T.L.Buddin / A.N.McMaster 2006-10 W.H.Smith / M.J.O'Brien 1980-84 T.L.Buddin / A.N.McMaster	2000-01	K.J.O'Keeffe / P.D.Hemphill	NEW	CA & SCA DELEGATES
2002-03 R.Dandy / J.G.Robson 1973-75 G.M.Garland / C.H.Barrington 2003-04 Unavailable 1975-76 G.M.Garland / Y.Marshall 2004-05 O.W.Higgins / R.W.Stark 1976-79 G.M.Garland / W.J.Rogers 2005-06 A.Islan / M.J.O'Brien 1980-84 W.J.Rodgers / T.L.Buddin / A.N.McMaster 2006-10 W.H.Smith / M.LO'Brien 1980-84 T.L.Buddin / A.N.McMaster		•		
2003-04 Unavailable 1975-76 G.M.Garland / Y.Marsnall 2004-05 O.W.Higgins / R.W.Stark 1976-79 G.M.Garland / W.J.Rogers 2005-06 A.Islan / M.J.O'Brien 1979-80 W.J.Rodgers / T.L.Buddin / A.N.McMaster 2006-07 W.H.Smith / M.J.O'Brien 1980-84 T.L.Buddin / A.N.McMaster		•		
2004-05 O.W.Higgins / R.W.Stark 1976-79 G.M.Galland / W.J.Rogers 1979-80 W.J.Rodgers / T.L.Buddin / A.N.McMaster				
2005-06 A.Islan / M.J.O'Brien 1980-84 T.L.Buddin / A.N.McMaster			1976-79	<u> </u>
2006 10 W H Smith / M L O'Brion				
ZUDB ZU WER Smith / WELL/Brion			1980-84	T.L.Buddin / A.N.McMaster
2006-10 W.H.Smith / M.J.O Brien 1984-87 T.L.Buddin / D.P.Meagher	2006-10	W.H.Smith / M.J.O'Brien		

1987-91	G.R.Livingstone/ D.P.Meagher	2018-19	M.P.Rea / D.N.Jones
1991-92	R.S.March / D.P.Meagher	2019-20	C.N.Ward / D.N.Jones
1992-94	P.W.Godber / D.P.Meagher	2020-21	D.N.Jones / J.C.Lupton
1994-96	G.A.Clark / D.P.Meagher	2021-22	M.R.Sanders / J.C.Lupton
1996-98	G.A.Clark / J.S.Dixon	2022-23	A.M.Crofts / J.C.Lupton
1998-01	G.A.Clark / C.C.Vonwiller		•
2001-02	J.Plunkett-Cole/ C.C.Vonwiller		
2002-07	G.F.Lawson / M.R.Sanders		
2007-14	M.R.Sanders / P.Serov		
2014-18	D.Bhandari / P.Serov		
2017-18	M.P.Rea / P.Serov		





ABOVE: Our team Captain's (L to R): Hayden McCarthy, Chai Motalla, Charles Williams, Aaron Crofts & Brandon McLean (Missing – 3rd Grade skipper Sam Edwards, Oscar Howard who was a late scratching from the dinner due to getting covid, and Jack Attenborough who was playing in England).

Photo taken by: John Lupton.

BELOW: A collection of "not so old" old boys at the annual dinner...Paul Serov, Mik Mag, David Jebb, Mark Mullen, Dan Bowcock, Chris Jameson, Glen Clark, Peter Jourdain, Matthew Sanders, Greg Livingstone, Warren Saunders, Rod "Scortch" Evans, Dan Christian, John Lupton & Darren Sue. Photo taken by: Mitch Law.

REPRESENTATIVE HONOURS - 2022/2023

International – Australia

Australia – Under 19s E.C.Jamieson

DOMESTIC - NEW SOUTH WALES

New South Wales – Sheffield Shield (1st Class) M.R.Gilkes. C.P.Tremain

New South Wales – Limited Overs (List A) M.R.Gilkes, C.P.Tremain

SYDNEY THUNDER (BIG BASH LEAGUE)
M.R.Gilkes

SYDNEY SIXERS (BIG BASH LEAGUE)
D.T.Christian

New South Wales - 2ND XI J.R.K.Attenborough, M.R.Gilkes

New South Wales - Under 19s E.C.Jamieson

New South Wales - Under 16s H.D.McCarthy, T.Metha (Academy Squad Only)

DOMESTIC - OTHER

TOUR MATCH – NSW/ACT XI vs. WEST INDIES J.R.K.Attenborough

ACT - 2ND XI M.R.Gilkes

CRICKET NEW SOUTH WALES

NSW METROPOLITAN SQUAD UNDER 19s E.C.Jamieson

STATE CHALLENGE UNDER 19s E.C.Jamieson (NSW Metro Sharks)

COUNTRY CHALLENGE UNDER 19s B.A.Creer (Northern NSW (Blue))

COUNTRY COLTS UNDER 18s B.A.Creer (Newcastle)

STATE CHALLENGE UNDER 14s S.T.Hayes (NSW Metro Sharks) N.P.Patel (NSW Metro Scorpions) W.E.Parkinson (Country Stingrays) R.Shah (NSW Metro Stallions)

RIGHT:

Ethan Jamieson kitted up playing for the Australian U19's vs England.

OTHER REGIONAL REPRESENTATIVE CRICKET

W.E.Parkinson (Bradman Cup U16 – Central North) H.R.Taylor (Bradman Cup U16 – ACT)

SYDNEY CRICKET ASSOCIATION

1ST GRADE – SYDNEY CRICKET ASSN MERIT TEAM J.R.K.Attenborough

INTER-VARSITY

AUSTRALIAN COMBINED UNIVERSITIESJ.R.K.Attenborough

SCHOOLS

NSW School TEAM – Under 12 E.S.Natkunamanickam

NSW DCA

NSW DCA – CAWSEY SHIELD (U12) E.S.Natkunamanickam (Parramatta)

NSW DCA - W.S.GEE SHIELD (U13)

J.Malhi (Blacktown)

NSW DCA - HAROLD MOORE SHIELD (U14)

J.T.Flintoft (Div. B – South Eastern)
S.T.Hayes (Div. B - Canterbury & Western Suburbs)
N.P.Patel (Div. A – Parramatta)
R.Shah (Div. B – Blacktown)

NSW DCA - E.G. WEBLIN SHIELD (U15)

C.L.Birch (Div. A - Hornsby Ku-ring-gai)
J.J.Heaps (Div. B - South Eastern)

OTHER

J.A.Carew – Scorer – WNCL (List A) (NSW)
J.A.Carew – Scorer - WBBL
J.A.Carew – Scorer – 2nd XI (NSW)
S.K.Thanabalasingam – Coach – State Challenge U14
Boys (NSW Metro Scorpions)



REPRESENTATIVE HONOURS - CAREER

INTERNATIONAL - AUSTRALIA

AUSTRALIA - TESTS

 DEBUT
 PLAYER

 1980-81
 G.F.Lawson

 1993
 M.J.Slater

2011-12 D.T.Christian (12thMan only)

AUSTRALIA - ONE-DAY

 DEBUT
 PLAYER

 1980-81
 G.F.Lawson

 1993-94
 M.J.Slater

 2011-12
 D.T.Christian

 2016-17
 C.P.Tremain

AUSTRALIA – TWENTY 20 DEBUT PLAYER

2009-10 D.T.Christian **AUSTRALIA – UNDER 19S**DEBUT PLAYER
2001-02 D.T.Christian
T.L.W.Cooper

T.L.W.Cooper

2017-16

2022-23

AUSTRALIA - UNDER 17s (MERIT TEAM ONLY)

L.R.Maladay

E.C.Jamieson

 DEBUT
 PLAYER

 2007-08
 T.van der Gugten

 2008-09
 A.J.Robson

 2012-13
 T.A.Jagot

AUSTRALIA – OTHER

2005-06 D.T.Christian (Invitational 6s) 2019-20 D.M.R.Bloomfield (Prime Ministers XI)

DOMESTIC - NEW SOUTH WALES

NEW SOUTH WALES - FIRST CLASS DEBUT PLAYER

1977-78 G.G.Watson 1977-78 G.F.Lawson C.J.Chapman (12thMan only) 1978-79 1980-81 M.Ray 1991-92 M.J.Slater J.C.Young 1994-95 2011-12 T.van der Gugten 2011-12 D.G.Dawson C.P.Tremain 2011-12 M.R.Gilkes 2019-20

NEW SOUTH WALES - ONE-DAY (LIST A)

 DEBUT
 PLAYER

 1978-79
 G.F.Lawson

 1992-93
 M.J.Slater

 2006-07
 D.T.Christian

 2011-12
 T.van der Gugten

 2011-12
 C.P.Tremain

 2012-13
 D.G.Dawson

 2019-20
 M.R.Gilkes

NEW SOUTH WALES - TWENTY20

 DEBUT
 PLAYER

 2005-06
 D.T.Christian

 2006-07
 T.E.Lang

BIG BASH LEAGUE - TWENTY20

DEBUT PLAYER
2012-13 C.P.Tremain (Sydney Thunder)
2016-17 C.M.Leeson (WBBL–Syd. Sixers)
2018-19 M.R.Gilkes (Sydney Thunder)

NEW SOUTH WALES - COLTS

 DEBUT
 PLAYER

 1973-74
 M.Ray

 1976-77
 G.G.Watson

 1977-78
 G.F.Lawson

 1980-81
 G.R.Livingstone

 1981-82
 J.S.Dixon

2000-01	T.J.Hoare
2002-03	D T Christian

NEW SOUTH WALES CRICKET ASSOCIATION XI

 DEBUT
 PLAYER

 1976-77
 G.F.Lawson

 1976-77
 M.Watt

 1976-77
 J.G.Robson

 1976-77
 C.J.Chapman

 1976-77
 G.G.Watson

New South Wales - 2nd XI

DERLIT 1990-91 J.M.Baker 1993-94 J.C.Young 1994-95 M.J.Phelps 2004-05 D.T.Christian 2004-05 M.W.Creed 2005-06 T.E.Lang 2006-07 T.L.W.Cooper 2008-09 M.Gowland 2011-12 T.van der Gugten 2011-12 D.G.Dawson 2011-12 C.P.Tremain 2014-15 J.J.Connolly 2021-22 J.R.K.Attenborough

NEW SOUTH WALES - FUTURES LEAGUE

DEBUT PLAYER 2010-11 T.van der Gugten 2010-11 J.A.Henry 2011-12 D.G.Dawson 2011-12 P.W.Molinari 2011-12 C.P.Tremain 2014-15 C.A.Wakim 2015-16 D.O.D.White 2015-16 L.R.Maladay

NEW SOUTH WALES - UNDER 19s

DEBUT PLAYER 2000-01 D.T.Christian 2006-07 T.L.W.Cooper 2006-07 S.D.Robson 2008-09 T.van der Gugten 2009-10 B.J.Hutchison 2010-11 A.J.Robson 2012-13 T.S.Rogers 2013-14 T.A.Jagot 2013-14 T.M.Skellv 2014-15 D.O.D.White 2015-16 J.A.Venianakis L.R.Maladay 2015-16 2017-18 M.R.Gilkes 2017-18 T.J.Scoble 2019-20 J.R.K.Attenborough 2021-22 E.C.Jamieson

NEW SOUTH WALES - UNDER 17S

DEBUT 1992-93 PLAYER D.J.Carson 1999-00 D.T.Christian 2006-07 T.van der Gugten 2008-09 A.J.Robson 2012-13 T.A.Jagot 2012-13 Z.J.Churchill 2013-14 J.A.Venianakis 2018-19 J.R.K.Attenborough

NEW SOUTH WALES - UNDER 16S

DEBUT PLAYER
2022-23 T.Metha
2021-22 H.D.McCarthy

NEW SOUTH WALES - UNDER 15S

 DEBUT
 PLAYER

 2018-19
 J.G.Trope

 2019-20
 J.A.Gillard

 2021-22
 H.D.McCarthy

New Sou	гн Wales - Імракја Сир	
DEBUT	PLAYER	
2008-09	A.J.Julian	

J.T.Manning-Bancroft

2014-15 J.M.Turner 2017-18 M.R.Jeffrey D.M.R.Bloomfield 2019-20

NEW SOUTH WALES - INDOOR CRICKET

DEBUT 2011 J.J.Dunning

INTERNATIONAL - OTHER

ONE DAY

2011-12

PLAYER The Netherlands 2010 T.L.W.Cooper 2012 T.van der Gugten The Netherlands M.W.O'Connor 2017 Sweden

TWENTY 20

DEBUT PLAYER FOR

T.L.W.Cooper The Netherlands 2012 2012 T.van der Gugten The Netherlands

UNDER 19s

PLAYER For DEBUT 2013 T.R.R.Manoosingh Canada

MACCABIAH GAMES

DEBUT PLAYER FOR

2022 A.Finkelstein Australia (Senior) 2022 M.Nathan Australia (Junior)

DOMESTIC – OTHER

FIRST CLASS

DEBUT 2007-08 D.T.Christian South Australia 2008-09 T.L.W.Cooper South Australia 2010-11 South Australia T.E.Lang 2018-19 C.A.Wakim Tasmania

ONE DAY (LIST A)

DEBUT PLAYER For 1982-83 M.Ray Tasmania South Australia 2008-09 T.L.W.Cooper 2010-11 T.E.Lang South Australia 2012-13 K.M.Mack ACT (Women's) 2017-18 C.A.Wakim Tasmainia C.M.Leeson ACT (Women's) 2019-20

TWENTY 20

DEBUT PLAYER 2008-09 South Australia T.L.W.Cooper 2012-13 K.M.Mack ACT (Womens) T.van der Gugten 2015-16 Hobart Hurricanes K.M.Mack Melbourne Stars (WBBL) 2015-16 2018-19 C.A.Wakim **Hobart Hurricanes**

FUTURES LEAGUE/SECOND XI

DEBUT	PLAYER	FOR
1991-92	J.M.Baker	South Australia 2nd XI
2010-11	T.E.Lang	South Australia 2nd XI
2013-14	T.S.Rogers	ACT Futures League
2014-15	D.G.Dawson	ACT Futures League
2014-15	J.J.Connolly	ACT Futures League
2015-16	J.M.Bennett	ACT Futures League
2017-18	M.R.Gilkes	ACT/NSW Country Futures
2017-18	C.A.Wakim	Tasmania Futures League
2017-18	B.P.Wakim	South Australia Futures L
2019-20	D.M.R.Bloomfield	ACT/NSW Country Futures
2020-21	D.T.Christian	ACT/NSW Country

CRICKET NEW SOUTH WALES

STATE LEAGUE

DEBUT	PLAYER	FOR
2005-06	T.D.Cox	South East Sydney
2005-06	D.T.Christian	South East Sydney
2005-06	A.M.Neilan	South East Sydney
2005-06	TFland	South Fast Sydney

2005-06	M.W.Creed	South East Sydney
2005-06	A.D.Jeffrey	South East Sydney
2006-07	J.R.F.Day	South East Sydney
2006-07	S.D.Robson	South East Sydney

TRIFORCE SUPER T20 CUP

TIVII OIVOL	
DEBUT	PLAYER
2015-16	C.A.Wakim
2015-16	J.J.Connelly
2015-16	D.G.Dawson
2015-16	A.M.Ali

COUNTRY SOUAD 1110s

COUNTIN	OCCUPD O 133
DEBUT	PLAYER
2013-14	T.M.Skelly
2015-16	L.R.Maladay
2017-18	M.R.Gilkes
2017-18	T.J.Scoble

CITY SQUAD U19s

DEBUT

DEBUT	PLAYER
2012-13	T.A.Jagot
2012-13	T.S.Rogers
2013-14	N.D.L.Kellaway
2014-15	D.O.D.White
2015-16	J.A.Venianakis
2019-20	J.R.K.Attenborough
2021-22	E.C.Jamieson

STATE CHALLENGE SQUAD U19s **PLAYER**

2015-16	D.O.D.White (City)
2015-16	J.A.Venianakis (City)
2015-16	L.R.Maladay (Country)
2015-16	T.D.Byrnes (Country)
2017-18	M.R.Gilkes (Country Thunder)
2017-18	M.R.Jeffrey (Country Thunder)
2017-18	T.J.Scoble (Country Sixers)

2019-20 J.R.K.Attenborough (Metro Sixers) 2019-20 T.A.Byrnes (Metro Thunder) N.D. Tanner (Metro Sixers) 2019-20

2021-22 E.C.Jamieson

COUNTRY COLTS U19s

DEBUT	PLAYER
2015-16	L.R.Maladay (North Coastal)
2015-16	T.D.Byrnes (Riverina)
2017-18	M.R.Jeffrey (Western)
2020-21	T.E.Connolly (North Coastal)

COUNTRY COLTS U18s

DEBUT 2022-23 **B.A.Creer (Newcastle)**

CITY SQUAD U17s

DEBUT	PLAYER
2008-09	K.J.C.Emery
2012-13	T.A.Jagot
2012-13	Z.J.Churchill
2013-14	J.A.Venianakis
2013-14	D.O.D.White

2018-19 J.R.K. Attenborough (NSW Metro)

2021-22 N.L.Everitt

STATE CHALLENGE SQUAD U17s

DEBUT	PLAYER
2017-18	C.D.Maladay (Country Sixers)
2017-18	N.D.Tanner (Metro Thunder)
2018-19	J.R.K.Attenborough (Metro Thunder)
2021-22	N.L.Everitt (NSW Scorpions)

COUNTRY COLTS U17s

DEBUT	PLAYER
2017-18	C.D.Maladay (North Coastal)
2018-19	M.O.Korn (North Coastal)
2019-20	J.A.Gillard (Newcastle)

STATE CHALLENGE SOLIAD U16s

OIAIL OIIAL	LLINGE OGUAD O 103
DEBUT	PLAYER
2014-15	J.M.Mellick (City)
2014-15	N.D.Tanner (City)
2019-20	G.A.Cumming (Country Sixers)
2019-20	N.L.Everitt (Metro Sixers)
2019-20	J.A.Gillard (Country Sixers)

1962-63 1965-66	P.A.Ward G.James	2013-14 2015-16	N.D.Tanner	NSW Catholic Colleges NSW CHS (Sydney Nth)
	P.A.ward			
			J.A. venianakis D.O.D.White	
1962-63	R.S.J.Levi	2012-13 2013-14	M.A.Atallah J.A.Venianakis	NSW GPS 1st XI NSW Catholic Colleges
1961-62 1962-63	S.W.Gilchrist J.A.Chegwyn	2012-13	Z.J.Churchill	NSW CHS 1st XI
1960-61	T.H.Lee S.W.Gilchrist	2012-13	T.A.Jagot	NSW Schoolboys
	COMBINED UNIVERSITIES	2011-12	Z.J.Churchill	NSW Catholic Colleges
		2011	T.A.Jagot	Australian U15 Schools
INTER-VA	ARSITY	SEASON 2008-09	PLAYER A.J.Robson (c)	FOR NSW Under 17 Schools
2012-10	D.o.Odii	<u> Sснос</u>		_
2012-13 2012-13	J.A.Venianakis D.J.Carr	Sauca	NI C	
2012-13	D.O.D.White	2013-14	J.L.McNeil	
2012-13	T.J.Henry	2013-14	T.G.Atallah	
2010-11	T.A.Jagot	2012-13	B.J.McLean	
A.W.GREEN	SHIELD MERIT TEAM (2ND XI)	2012-13	J.L.McNeil	
2019-20		2012-13	T.G.Atallah	
2017-18	T.F.Bell Bird N.L.Everitt	Снамріс	NSHIPS ALL STAF	RTEAM
2017-18	J.R.K.Attenborough	RED BUL	L WORLD COLLEC	GE CRICKET
2011-12	Z.J.Churchill			
2011-12	T.A.Jagot (Captain)	2017-18	S.Zalul S.U.Khan	
1999-00	I.C.Foster	2015-16 2016-17	H.C.McLean S.Zaidi	
1998-99	D.T.Christian	2015-16 2015-16	E.Leten	
A.W.GREEN	SHIELD MERIT TEAM (1ST XI)	2015-16 2015-16	J.J.Byrnes	
	J.R.K.Attenborough	2015-16	M.A.Atallah	
	N.J.Selman	2014-15	N.J.Walker	
	D.G.Dawson	2014-15	H.C.McLean	
	D.G.Dawson	2014-15	R du Plessis	
2012-13 I	D.G.Dawson	2013-14	M.A.Atallah	
1 ST GRADE -	- SYDNEY CRICKET ASSN MERIT TEAM	2013-14 2013-14	T.S.Rogers H.C.McLean	
1976-77	J.G.Robson	2012-13	T.G.Atallah	
1976-77	C.J.Chapman	2012-13	G.B.Ashmore	
1976-77	G.G.Watson	2012-13	C.A.Wakim	
1976-77	M.Ray	2011-12	N.J.Walker	
ANZ BANK		2011-12	A.J.Redman	
		2011-12	T.G.Atallah	
1976-77	G.G.Watson	2010-11	J.L.McNell A.J.Redman	
METROPOLIT	TAN SECOND XI	2009-10 2010-11	H.G.Campbell J.L.McNeil	
1976-77	G.G.Watson	2009-10 2009-10	J.L.McNeil H.G.Camphell	
1976-77 1076-77	M.Ray	2007-08	S.W.McKay	
1973-75	J.B.Martel	2007-08	J.A.Byrne	
		1995-96	M.J.Phelps	
METROPOLIT	TAN FIRST XI	1995-96	P.Levett	
SIUNET !	CRICKET MOSUCIATION	1995-96	M.W.Hayward	
SYDNEY	CRICKET ASSOCIATION	1995-96	P.W.Carson	
2017-18	M.R.Jeffrey (Sydney Thunder)	AUSTRAI	LIAN UNIVERSITY (SAMES (MERIT TEAM)
DEBUT	PLAYER			_
Indigenous	T20 CUP	2023	J.R.K.Attenboi	rough
2017-18	N.L.Everitt (City Thunder South)	2022	J.L.Greenberg	
2015-16	A.van Vugt (East City)	2022	K.Padmanabha	n
DEBUT	PLAYER	2018	M.A.Atalian E.C.Jamieson	
STATE CHAI	LENGE SQUAD U13s	2016 2018	H.C.McLean M.A.Atallah	
2022-23	R.Shah (NSW Metro Stallions)	2016	D.O.D.White	
2022-23	W.E.Parkinson (Country Stingrays)	2015	S.K.Thanabalas	singam
2022-23	N.P.Patel (NSW Metro Scorpions)	2014	B.P.Wakim	
2018-19 2022-23	N.L.Everitt (Metro Sixers NE) S.T.Hayes (NSW Metro Sharks)	2012	J.R.F.Day	
2018-19	J.G.Trope (Metro Sixers NE)	2012	N.J.Walker	
2017-18	E.H.G.Walker (City Sixers North)	2011 2012	D.R.Mulvenna C.A.Wakim	
2015-16	T.A.Greig (East City)	2003-04	C.M.Thomas	
2015-16	J.L.Greenberg (East City)	2003-04	S.A.Mohideen	
<i>DEBUT</i> 2015-16	PLAYER J.R.K.Attenborough (East City)	1986-87	J.M.Baker	
	LENGE SQUAD U14s	1981-82	J.S.Dixon	
		1979-80 1979-80	G.R.Livingstone G.Kirkwood	;
2018-19	J.G.Trope (Metro Sixers) J.A.Gillard (Country Sixers)	1977-78	S.G.Campbell	
_{ДЕВИТ} 2018-19	PLAYER	1976-77	G.G.Watson	
_	LENGE SQUAD U15S	1976-77	J.G.Robson	
2016-17	Y.N.A.Gunewardhane	1976-77	G.F.Lawson	
DEBUT	PLAYER	1976-77	C.J.Chapman	
EMERGING E	BLUES SQUAD U16S	1975 1976	J.B.Martel J.B.Martel	
2020-21	H.W.Sharples (NSW Metro 2)	1969-70	D.E.Wills	
	LL \ \ \ \ \ \ \ \ \ \ \ \ \ \ \ \ \ \	4000 70	D E W.	

0045 40	V NI A O	NOW LIAF Cabasia	0040 44	M M O == = = =	0 0:4 : 0-14-
2015-16	Y.N.A.Gunewardhane	NSW U15 Schools	2010-11	M.W.Creed	Coach – City Colts
2015-16	N.D.Tanner	NSW U15 Schools	2010-11	L.A.Talay	Grade XI vs. Shires XI
2016-17	Y.N.A.Gunewardhane	NSW CHS (Sydney West)	2011-12	C.P.Tremain	Grade XI vs. Shires XI
2016-17	J.R.K.Attenborough	NSW CHS (Green) U15	2013-14	C.P.Tremain	Australian Invitational XI
2017-18	T.A.Byrnes	NSW Catholic Colleges	2016	B.P.Wakim	NT Invitational XI
2017-18	M.R.Jeffrey	NSW Schoolboys Rep	2016-17	C.A.Wakim	NSWXI vs. Hong Kong
2018-19	T.A.Byrnes	NSW Catholic Colleges	2016-17	C.A.Wakim	NSW Intra Squad Match
2018-19	T.A.Byrnes	NSW Schoolboys U19	2016-17	D.O.D.White	NSWXI vs. Hong Kong
2019-20	A.Biradar	NSW CHS (Sydney East)	2016-17	D.O.D.White	CNSWXI vs. CNSW U19
2019-20	N.L.Everitt	NSW CHS (Sydney North)	2016-17	D.O.D.White	NSW Intra Squad Match
2019-20	M.Goonaratne	NSW CHS (Sydney East)	2017-18	S.U.Khan	Harmony Challenge Cup
2020-21	H.D.McCarthy	NSW Combined Ind. Schools	2017-18	S.K.Thanabalasingam	Harmony Challenge Cup
2022-23	E.S.Natkunamanickar	nNSW School Team U12	2017-18	K.M.Mack	CA XI (Womens)
_	_		2017-18	S.K.Thanabalasingam	Coach – NSW State Challenge (Womens)
OTHER	REPRESENTATI	IVE	2020-21	J.A.Carew	Scorer - WBBL

2020-21	H.D.MCCartny	NOW Combined ind. Schools	2017-18	5.K. manabalasingam	narmony Challenge Cup
2022-23	E.S.Natkunamanic	kam ^{NSW} School Team U12	2017-18	K.M.Mack	CA XI (Womens)
_	_		2017-18	S.K.Thanabalasingam	Coach – NSW State Challenge (Womens)
OTHER	R REPRESENTA	TIVE	2020-21	J.A.Carew	Scorer - WBBL
0=4004	Marie	DESCRIPTION	2021-22	J.A.Carew	Scorer – WNCL (List A) (NSW)
SEASON	NAME		2021-22	J.A.Carew	Scorer – 2 nd XI (NSW)
1983-84	D.Lemon	Scorer – Australia (Test)	2021-22	S.K.Thanabalasingam	Coach - U14 Boys (NSW)
1984-85	D.Lemon	Scorer – Australia (List A)	2021-22	0	Coach – U14 Boys (NSW)
1984-85	D.Lemon	Scorer - NSW (Sheffield Shield)		S.U.Hassan	, , ,
1984-85		Scorer – NSW (Sheffield Shield)	2022-23	J.A.Carew	Scorer - WBBL
	T.D.Boyce	,	2022-23	J.A.Carew	Scorer – WNCL (List A) (NSW)
1995-98	G.F.Lawson	Coach – NSW	2022-23	J.A.Carew	Scorer - 2nd XI (NSW)
2005-07	P.D.Richardson	Manager – SE Sydney			` `
2007-08	G.F.Lawson	Coach – Pakistan	2022-23	S.K.Thanabalasingam	(NSW Metro Scorpions)



LEFT: Jack Attenborough

in action for the combined Australian Universities side

BELOW: Adam Finkelstein representing Australia at the Maccabi Games in 2022.





AWARDS - 2022/2023

UNIVERSITY OF NEW SOUTH WALES

UNSW TEAM OF THE YEAR 1st Grade T20 Team (2020/2021)

BEN LEXEN SCHOLARSHIP C.M.Leeson (2023)

CRICKET CLUB HIGH PERFORMANCE SCHOLARSHIP T.C.Connolly (2023)

CRICKET CLUB HIGH PERFORMANCE SCHOLARSHIP E.C.Jamieson (2023)

UNIVERSITY OF NEW SOUTH WALES CRICKET CLUB

LIFE MEMBERSHIP INDUCTION D.S.Bowcock

LIFE MEMBERSHIP INDUCTION D.T.Christian

E.H. "TED" DAVIS AWARD FOR PLAYER OF THE YEAR T.A. Byrnes

PLAYERS PLAYER AWARD S.K.Thanabalasingam

ROOKIE OF THE YEAR T.Mehta

MOST OUTSTANDING NEW PLAYER

J.H.Humphreys

W. JOHN ROGERS AWARD FOR POIDEVIN-GRAY (U21) PLAYER OF THE YEAR T.P.E.Grainger-Balding

MICHAEL J. "MOB" O'BRIEN AWARD FOR A.W. GREEN SHIELD (U16) PLAYER OF THE YEAR H.D.McCarthy

CAPTAIN JOHN MORRIS FIELDING TROPHY FOR FIELDSMAN OF THE YEAR

J.L.Greenberg

PETER D. RICHARDSON AWARD FOR CLUBMAN OF THE YEAR C.Motalla


The Barr-Turn Jacket T.R. Viswasam

TEAM AWARDS		BATTING AWARD	BOWLING AWARD
	1st Grade	J.R.K.Attenborough	D.O.D.White
	2nd Grade	A.Chauhan	S.K.Thanabalasingam
	3rd Grade	T.E.Connolly	E.H.G.Walker
	4th Grade	T.Mehta	D.M.Dasanayake
	5th Grade	Not Awarded	C.Motalla

A.Rajesh



Metropolitan Cup



Not Awarded

ABOVE: (L) **Brandon McLean** holding the UNSW team of the year award at the UNSW Blues Dinner in 2022. (R) **Peter Scolari** picks up his much deserved Sport's Recognition Award.



PLAYER OF THE ROUND

W/ENDING	ROUND	PLAYER (S) OF THE ROUND	ACHIEVEMENT	GRADE	OPPOSITION
25/09/2022	1	Edwards,Samuel	60 (70)	3rd Grade	Bankstown
9/10/2022	2	Hoey,Gavin A	6/57 (18.3)	2nd Grade	Sydney University
23/10/2022	3	Gilkes,Matthew R	201* (149)	1st Grade	Eastern Suburbs
6/11/2022	4	Dasanayake,Don Dulaj M	5/47 (12)	4th Grade	Penrith
20/11/2022	5	Green,Benjamin G F	6/26 (14.2)	1st Grade	Sydney
	5	Connolly,Tom E	175 (182)	4th Grade	Sydney
4/12/2022	6	Attenborough,Jack R K	123 (205)	1st Grade	Fairfield-Liverpool
	5	Attenborough,Jack R K	73 (78)	Poidevin-Gray Shield	Gordon
	6	Attenborough,Jack R K	58 (39)	T20	St. George
11/12/2022	7	Chauhan,Annay	93 (119)	2nd Grade	Randwick-Petersham
18/12/2022	8	Hardwicke-Owen, Jack	103 (135)	2nd Grade	Mosman
8/01/2023	9	Humphreys, Jared H	69* (77) & 4/10 (5.5)	3rd Grade	Hawkesbury
15/01/2023	10	White, Declan O D	5/32 (10)	1st Grade (LO)	Parramatta
29/01/2023	11	Wolter,William S	103 (197)	1st Grade	Northern District
12/02/2023	12	Sissian-Turnbull,Oliver E	6/22 (10)	5th Grade	St. George
19/02/2023	13	White, Declan O D	4/34 (14) & 5/56 (21.4)	1st Grade	Gordon
4/03/2023	14	Scoble,Thomas J	38 (83) & 5/41 (21)	1st Grade	Manly Warringah
11/03/2023	15	Walker,Edward H G	5/2 (6.4)	4th Grade	North Sydney



UNSW Environmental Science graduate **Tom Scoble** with his parents Damon and Sandra, and partner Anna after being awarded with a presegious University Blue. A player on immeasurable talent and a fantastic bloke to boot.

































TEAM OF THE ROUND

W/ENDING	ROUND	TEAM OF THE ROUND	OPPOSITION
25/09/2022	1	5th Grade	Bankstown
9/10/2022	2	Washed Out	Sydney University
23/10/2022	3	1st Grade	Eastern Suburbs
6/11/2022	4	Metropolitan Cup	St. George (Rd 5)
20/11/2022	5	1st Grade	Sydney
4/12/2022	6	2nd Grade	Fairfield-Liverpool
11/12/2022	7	1st Grade	Randwick-Petersham
18/12/2022	8	2nd Grade	Mosman
8/01/2023	9	3rd Grade	Hawkesbury
15/01/2023	10	3rd Grade	Parramatta
29/01/2023	11	1st Grade LO (QF)	Blacktown
12/02/2023	12	5th Grade	St. George
19/02/2023	13	5th Grade	Gordon
4/03/2023	14	4th Grade	Manly Warringah
11/03/2023	15	4th Grade	North Sydney





Three of the clubs big talents....

ABOVE LEFT: Fieldsman of the year **Jake Greenberg**


ABOVE RIGHT: Most Outstanding New Player Jarad Humphreys

BOTTOM LEFT: Rookie of the Year **Tanmay Mehta**

Photo's taken by: Jamie Pavey





















LIFE MEMBERSHIP INDUCTION - Mr. DANIEL STEPHEN BOWCOCK



Dan Bowock became the Club's 40th Life Member at the Club's annual dinner on 22 April 2023. This is a repeat of the speech given by David Jebb in presenting the award to him.

Bowie joined the Club in 1995 from Easts and played the season in our 4ths, averaging 30. The following year he didn't start so well and found himself dropped to 5th Grade for, as it turned out, one game. He answered the demotion by scoring 222 - quite an afternoon out with a 12.30 start and still the Club's highest score for all comers.

From there he worked his way up to regular 3rd Grade. Jim Dixon's captain's report from the 1998/99 season gives an idea of Bowie's cricket and the role he played in the team:

"DANIEL BOWCOCK: I want to start with Bowy because I consider that his contributions to the team and the style of cricket that this Club aspires to were outstanding. He is a batsman of rare skill and ability, if perhaps still coming to terms with his own game. Crucial innings vs Mosman, North Sydney and Sutherland stand out and inevitably led to our victories. But his batting has potential way beyond this as anyone who has seen him play can attest. I think he is coming to terms with crucial aspects to his batting and if so the sky is the limit. However, it was Bowy's enthusiasm, encouragement, positive thinking and well-timed words

of inspiration that became the trademark of the side. We could have floundered badly in the last quarter of the season, and half way through the Campbelltown game it appeared we would. But it was Bowy's contributions in the field (and that Campbelltown game stands out, even though it was only indicative of his approach basically for the entire season) that, I believe, almost single handedly invigorated us as a team. My thanks to Bowy who, although never officially being made vice captain, was the vice captain both the team and I needed desperately."



BOTTOM RIGHT: Bowy teaching some of the younger lads some other "life skills" in 2017/2018.



So, it could be argued that he was at a peak when, due to family and work reasons, he left us for 4 seasons to live and play at the Central Coast from 2001, where no doubt he was a legendary figure, before returning "home" in 2005.

Bowie played 4ths in 2006/7 and took on 3rds captaincy in the season afterwards, a role he stayed in for some years, where he brought his characteristic passion and hard school mentoring to the role.

When the great Paul Serov, the Barr Turn safety in his keeping after several out of character incidents, cried "enough!", Bowie put his hand up for the Secretary role and performed it for 4 seasons from 2010. He did this whilst holding down a busy insurance job where he got ongoing grief from his supervisors about his cricket activities on the job while back at the club, like a good referee, you hardly noticed him. What wasn't so well known is that at the same time he was living with, and caring for, his terminally unwell grandmother and also balancing all this with also traveling up to the Central Coast to spend time with his daughter. In very difficult times for the club he hardly put a foot wrong - the exception being when he, emboldened by a few refreshing libations, jokingly told Roy Formica to "get fucked" at Benson's Lane at a PGs semi final. I don't think Roy thought it was as funny as Bowie and I did.

When it is said they were difficult times when he did the Secretary role, it is a nod to the quantum leap our grounds problems took when their preparation and maintenance went from in-house staff to contractors in Bowie's first season in the job. All grounds issues fell into the Secretary's lap in those days and to say that this was added to the load that only former Secretaries really understand, speaks to the remarkable

contribution it was from Bowie to do the job for 4 seasons.



Has played well over 300 matches for the club and has been something of an enigma, in that he has never had any real appetite, despite clearly having the skills to do so, for playing anywhere requiring regular 9 o'clock warm ups - and no doubt he can be a funny bugger, as his reluctance to wear helmets (although he had a Not Stupid rule when facing 1st Graders on dodgy practice decks after 7.00 p.m.) and his creed of "I

TOP: Bowy centre front as 3rd grade skipper in 2008/2009. LEFT: Playing "stumps" during the UK Ashes Tour in 2000. don't do August (pre season) have shown. His captaincy, sound, tough and considered, was marked by fastidious field placement, which treated lower grade cricket as if it was some incredibly fine tuned affair and not, in general, the result of a fairly ordinary batter hitting a fairly ordinary bowler somewhere in the ballpark of a fairly ordinary fielder. He often stood right next to the batter to get imaginarily critical angles right.

These days as an elder statesman and mentor, he's locked in a good natured battle with Bandit on their respective career run-scoring tallies. This is somewhat ironic given that he is in Bandit's three favourite left handers of all time (Lara, Gower and Bowie).

If we could just put his bowling aside for a moment, he has brought a touch of class to the Bees lower grades for nearly 30 years now - extraordinary. He has always been easy on the eye, a beautiful timer of the ball no matter what sort of pitch and a good slip fielder. Bowie, you may have morphed into someone who non-readers of annual reports would assume is already a Life Member but, as you know, they don't come along that often and aren't awarded lightly. You richly deserve to be one after many years of on and off field contributions to our club.

DAVID JEBB UNSWCC LIFE MEMBER, 2010

<u>UNSWCC CAREER STATISTICS - BOWCOCK, DANIEL S.</u> 1995/1996-2022/2023 (SEASONS PLAYED: 24)

BATTING & FIELDING - PER SEASON

Season	Mts	Inn	NO	HS	Runs	Avge	S/R	50s	100s	4s	6s	Cts	WK	St	ROD	ROID
1995 / 96	14	14	2	59	361	30.08	u/a	1	0	u/a	u/a	2	0	0	u/a	u/a
1996 / 97	16	17	1	222	547	34.19	u/a	1	1	u/a	u/a	4	0	0	u/a	u/a
1997 / 98	15	16	0	59	314	16.63	u/a	1	0	u/a	u/a	6	0	0	u/a	u/a
1998 / 99	14	16	1	106	470	31.33	u/a	3	1	u/a	u/a	2	0	0	u/a	u/a
1999 / 00	15	14	2	74	499	41.58	u/a	5	0	u/a	u/a	4	0	0	u/a	u/a
2000 / 01	13	14	3	42	253	23.00	u/a	0	0	u/a	u/a	5	0	0	u/a	u/a
2005 / 06	13	14	2	143	485	44.09	78.86	4	1	58	14	3	1	0	0	1
2006 / 07	15	17	1	77	454	28.38	69.63	3	0	65	2	15	0	0	0	0
2007 / 08	14	13	1	85	504	42.00	67.47	6	0	51	5	3	0	0	0	0
2008 / 09	14	16	0	63	483	30.19	60.98	5	0	62	9	8	0	0	0	0
2009 / 10	12	13	1	55	293	24.42	51.86	2	0	40	2	6	0	0	0	0
2010 / 11	14	15	1	80	340	24.29	50.15	1	0	38	8	5	0	0	0	0
2011 / 12	16	17	2	43	359	23.93	57.44	0	0	35	8	8	0	0	0	0
2012 / 13	15	15	1	77	340	24.29	51.28	3	0	39	3	8	0	0	0	0
2013 / 14	12	12	0	50	197	16.42	48.88	1	0	21	6	0	0	0	1	0
2014 / 15	12	12	0	145	399	33.25	72.68	2	1	43	15	6	0	0	0	0
2015 / 16	14	13	2	78	287	26.09	53.85	1	0	31	1	5	0	0	0	1
2016 / 17	12	13	2	52	202	18.36	49.63	1	0	24	2	2	0	0	0	0
2017 / 18	14	14	1	60	398	30.75	53.28	3	0	47	1	8	0	0	0	0
2018 / 19	10	10	0	39	187	18.70	41.65	0	0	22	0	2	0	0	0	0
2019 / 20	5	4	0	76	158	39.50	56.23	2	0	22	1	0	0	0	0	0
2020 / 21	14	13	2	111*	375	34.09	56.31	1	1	51	1	4	0	0	0	0
2021 / 22	13	13	2	66*	361	32.82	59.77	3	0	27	9	1	0	0	0	1
2022 / 23	7	7	0	75	173	24.71	62.33	1	0	30	1	3	0	0	0	0
CAREER	313	321	27	222	8439	28.70	n/a	50	5	n/a	n/a	110	1	0	n/a	n/a

BOWLING - PER SEASON

Season	Overs	Mdns	Wds	NB	Wkts	Runs	Avge	S/R	Econ	Best	Top6
1995 / 96	3	1	n/a	n/a	0	15	-	-	83.33	0 / 15	-
1996 / 97	1	0	n/a	n/a	0	9	-	-	150.00	0 / 9	-
2000 / 01	4	0	0	0	1	15	15.00	24.00	62.50	1 / 15	1
2005 / 06	8	1	1	1	2	46	23.00	24.00	95.83	1 / 15	1
2007 / 08	4	0	0	1	0	16	-	-	66.67	0 / 16	-
2008 / 09	11	0	1	1	0	32	-	-	48.48	0 / 1	-
2015 / 16	3	1	0	0	1	5	5.00	18.00	27.78	1 / 5	1
2016 / 17	4	0	0	0	0	21	-	-	87.50	0 / 21	-
2017 / 18	4	0	4	0	0	25	-	-	104.17	0 / 25	-
2019 / 20	9	0	0	0	2	38	19.00	27.00	70.37	2 / 21	2
2020 / 21	14.1	2	0	0	1	33	33.00	85.00	38.82	1 / 3	-
2021 / 22	6.2	0	0	0	4	21	5.25	9.50	55.26	2 / 21	1
2022 / 23	10.2	0	2	0	1	35	35.00	66.00	54.69	1 / 15	-
CAREER	81.5	5	8	3	12	311	25.92	41.83	61.95	2 / 21	6

LIFE MEMBERSHIP INDUCTION - Mr. DANIEL TREVOR CHRISTIAN

Dan Christian became Life Member number 41 at this season's annual dinner. The following is a close version of David Jebb's induction speech that night:

Dan's cricket story and his continued Bumblebees association with the remarkable. He joined the Club in 1997/98 as a 14 year old in our first Green Shield team when the strong Campbelltown club couldn't find a spot for him and we became the fortunate beneficiaries (subsequent note: it turns out that Dan missed out at the Ghosts because he was injured and we, via Henry, gave him a quick and very basic centre wicket test before signing him up). This was a tough season for our team, including one occasion when we conceded 500 in our 60 overs!!

The following year Dan found his feet in a substantial way, including an incredible performance in the game against Petersham as detailed in the 98/99 annual report:

"UNSW 5 for 280 (D Christian 160 no) defeated Petes 8 for 180 (D Christian 2-18). Clearly this match was most notable for the



awesome individual display from Daniel Christian. He strode to the wicket when the team was on the ropes at 3 for 30, but with his bludgeoning style, turned the match on its head. On a slow outfield and slow pitch he registered the Club's first Green Shield ton and the highest individual score from any Green Shield player for the season. This was followed by 12 overs of genuinely rapid bowling which killed the match as a contest after his first six overs."

After this Dan was selected for Grade where his potential was quickly further confirmed. Jim Dixon, in the same annual report as mentioned in Dan Bowcock's Life Membership spiel, spoke for where his cricket was at and the club's view of him:

"DANIEL CHRISTIAN: I think everyone in the Club has come to realise that Daniel has the potential to be a star of the future. His "numbers" both in 4th grade and 3rd grade belie his actual contribution and fail to tell the story of a 16 year old's mature approach to the arduous task of competing in senior cricket. Daniel's big asset is that he listens, he wants to learn and he loves playing his cricket. I did not mention his obvious talents because for a kid of his age those will always be wasted without the assets I mentioned and which he possesses. The Club clearly sees a very bright future for Daniel and some might say that we rushed him too quickly into 3rd grade. I don't think so and I believe his performances at the end of the year showed that he can easily handle 3rd grade. With the patience, maturity and confidence he shows the test for our club will be to ensure he has the appropriate opportunities and that senior players continue to support him



in his developing years."Dan continued to progress in the following seasons to 1st Grade at the age of 18, playing 2nd Grade finals cricket on the way, and participating in the Club's month long 2001 UK Tour. The report of that tour said:

"Dan Christian: A tour of two halves. Looked like he might break all sorts of Club records early on, threatening not just to burn both ends of the candle, but explode them. However, the news in Birmingham of his selection in the Australian Under 19 side saw him start living a little more for tomorrow."

Dan continued to be a frighteningly quick fast bowler and truly found his mark at 1st Grade level just before Xmas 2001 with a performance of 8 for 57 against the strong Penrith side, which also happened to be Warren Saunders' last game for the club (he took the other two).

However, with his cricket well on track for further representative honours, Dan suffered a serious setback a badly broken leg playing rugby for UNSW (What was the thinking? Wally Reid had/still has much to explain!) that required surgery, the insertion of metal and a significant rehabilitation at a most critical time in his career. Indeed, after he attended Rod Marsh's cricket academy in Adelaide shortly afterwards he returned as a quite different bowler with a remodeled action intended to take pressure off his leg. In fact, it could probably be said that at that stage he became more of a batsman who bowled than a quality fast bowler who batted very well.

Nonetheless, Dan's cricket continued to show excellence, including appearances and significant performances in the one and two day finals series in 2004/2005. Selection for the NSW one day side came in 2005, where he again quickly showed that he was at home at that next level and it came as a surprise when he wasn't offered a NSW contract in 2007/2008.




TOP: A very youthful looking DC at the "5 seasons, 5 flags" dinner in 2007.

BOTTOM: Dan pictured here center front, as a young PG captain in 2002/2003. Some very youthful faces (including a much younger looking team manager!).



So Dan at this stage was forced to consider an occupation other than cricket. He joined the Public Service, where he quickly developed the club nickname "Sick Note" and, despite taking on the captaincy of 1st Grade, his cricket looked to have hit something of a pause.

Then came the Rod Marsh call. Familiar with the work of both Dan and Tom Cooper, the then South Australia el supremo had become astonished to find out that both were not in the NSW setup and immediately called with an offer of all the remaining (new) T20 and one day games for South Australia for the rest of the 2007/2008 season and a contract if they performed. Co-incidentally, this call came on a "Pepsi" night when all Grade cricket had been called off due to wet weather and Dan had arranged for the club to meet at The Rocks for a mini pub crawl. That night, the news was, of course, the main topic of



TOP: Dan pictured in the center (holding the bumble bee) during the clubs 2000 UK Ashes Tour.

BOTTOM LEFT: Henry and DC pictured during the IPL in 2011 – Henry coach of Kochi Tuskers Kerala, and Dan playing with the Deccan Charges.

BOTTOM RIGHT: Dan and his mum Toni hold the Limited Overs Cup in 2004/2005.

conversation and, incredibly, Dan was agonising over the decision - saying "I'm a Bee and a Blue Bagger"! All of us of course and, most importantly, Henry when Dan consulted him for advice, told him he had to do it. That said, one can only now imagine what he would have done for our Club and NSW on the field if NSW had stayed with him as they should have. The rest of what happened from there is well known, with Dan becoming a global cricket star over the next 15 years, representing Australia in both short forms, specialising in T20 cricket around the world and coming close to a Test cap.

Throughout this time he continued the culture that Henry started as a Test player by never leaving his club behind. He stayed in touch with his best mates, including making it to some end of season trips to Byron Bay, and a high point being taking Jimmy Day and Mitch O'Connor with him to the T20 World Cup in the West Indies, which led to some quite amazing stories. He also participated in club activities whenever he could - providing a great thrill for our Green Shielders by playing in several Snake Rooter games when they were a Green Shield vs 1st Grade event and always getting to our Golf Days, where the mates he brought from his cricket networks made them all the more special.

As an example of the sort of connection and priority Dan maintained for the Bees, was his participation in our Village Green sendoff in March 2019. Contacted via our Old Boys e-mail list, he came back to me with this: "Currently in Karachi - home this week. What are the rough times of the game? I've got a bucks in Adelaide on the Saturday, I could potentially get an early flight!" He did and, alongside many of our explayers, helped make the day truly memorable.

When he came back to Sydney, one can only imagine the sort of offers Dan fielded and the money he knocked back while it remained never in doubt that he would play for us. He was also always available to have a word with potential recruits when asked, usually by Matt Sanders, and happy to have his profile used if it would help the Club. Recently I was needing to do some serious crawling to the City of Sydney to secure the lease for Royal Alexandria and mentioned that we hoped to hold some coaching clinics there featuring Dan if circumstances allowed. I thought I should perhaps run this by Dan (!) so messaged him in England, conscious that he was in the first days of settling into Nottingham with Jorgia and Harpi - he came back within minutes with "of course mate, say whatever you like". Other examples included recently holding a T20 pre game masterclass for both PGs teams when we hosted East for a DP South double

header, requiring an early morning arrival when he wasn't playing until later that day, and choosing to hold his book launch, featuring Gideon Haigh, at the Doncaster Hotel surely he could have done a star turn at the SCG featuring any number of famous players, but chose an understated night with us. Always a good bloke, a Bee, never the "star".

In a sense, through his actions, Dan already is a Life Member - that is, a Bee for life, someone who has been with us for nearly three decades, who has been a wonderful ambassador for us when his career took an incredible path, and who has automatically turned up and contributed whenever he can.

Tonight we make it formal. Dan, we are proud to be your club. Welcome to Life Membership.

DAVID JEBB UNSWCC LIFE MEMBER, 2010



<u>UNSWCC CAREER STATISTICS - CHRISTIAN, DANIEL T.</u> 1997/1998-2022/2023 (SEASONS PLAYED: 14)

BATTING & FIELDING - PER SEASON

Season	Mts	Inns	NO	HS	Runs	Avge	S/R	50s	100s	4s	6s	Cts	WK	St	ROD	ROID
1997 / 98	9	9	0	67	196	21.78	n/a	1	0	24	2	3	0	0	0	0
1998 / 99	21	21	4	163*	525	30.88	n/a	2	1	44	4	5	0	0	0	0
1999 / 00	21.5	21	3	48*	302	16.78	n/a	0	0	24	0	7	0	0	0	0
2000 / 01	19	17	3	57	295	21.07	n/a	1	0	12	1	6	0	0	1	0
2001 / 02	11.5	13	3	106*	258	25.80	n/a	0	1	n/a	n/a	6	0	0	0	0
2002 / 03	24	29	2	161	1072	39.70	n/a	6	3	n/a	n/a	7	0	0	0	0
2003 / 04	24	26	0	120	911	35.04	n/a	5	2	n/a	n/a	10	0	0	0	0
2004 / 05	23	25	4	136	581	26.41	57.35	2	1	71	3	7	0	0	3	0
2005 / 06	17	20	2	135*	647	35.94	70.56	2	2	75	10	13	0	0	2	0
2006 / 07	18	19	1	89	643	35.72	65.88	6	0	64	12	9	0	0	1	1
2007 / 08	6	6	1	106	175	35.00	70.28	0	1	27	2	4	0	0	1	1
2020 / 21	4.5	5	0	56	142	28.40	125.66	1	0	12	7	2	0	0	0	0
2021 / 22	1	1	0	40	40	40.00	129.03	0	0	3	2	2	0	0	0	0
2022 / 23	3	3	0	17	39	13.00	97.50	0	0	1	1	1	0	0	0	1
CAREER	202.5	215	23	163*	5826	30.34	n/a	26	11	357	44	82	0	0	8	3

BOWLING - PER SEASON

Season	Overs	Mdns	Wds	NB	Wkts	Runs	Avge	S/R	Econ	Best	5wi	Top 6
1997 / 98	75.3	16	29	6	7	250	35.71	64.71	55.19	2 / 29	0	5
1998 / 99	172.3	38	n/a	n/a	19	487	25.63	54.47	47.05	3 / 27	0	9
1999 / 00	241.3	50	4	24	47	778	16.55	31.43	52.67	5 / 33	1	21
2000 / 01	193.5	28	8	24	20	695	34.75	59.75	58.16	4 / 36	0	8
2001 / 02	148.3	22	n/a	n/a	29	626	21.59	30.72	70.26	8 / 57	1	n/a
2002 / 03	122	7	n/a	n/a	18	591	32.83	40.67	80.74	3 / 29	0	n/a
2003 / 04	137	11	n/a	n/a	26	610	23.46	31.62	74.21	4 / 30	0	n/a
2004 / 05	100.1	7	7	25	17	398	23.41	37.24	62.88	5 / 55	1	7
2005 / 06	196	21	8	42	33	766	23.21	37.15	62.48	6 / 33	1	16
2006 / 07	255.4	40	22	61	39	980	25.13	41.46	60.61	5 / 32	1	28
2007 / 08	92	10	9	22	14	374	26.71	41.64	64.15	3 / 35	0	9
2020 / 21	20	2	2	0	6	85	14.17	20.33	69.67	2 / 12	0	5
2021 / 22	3	0	4	0	3	15	5.00	6.00	83.33	3 / 15	0	0
2022 / 23	11.4	0	2	0	3	93	31.00	23.33	132.86	2 / 42	0	1
CAREER	1769.2	252	105	212	281	6748	24.01	38.91	61.72	8 / 57	5	109



LEFT: Poidevin
Gray Player of the
Year big **Tyler Grainger-Balding**in full flight for 1st
Grade vs. St.
George.
Photo taken by:
Mitch Law.

PLAYER OF THE YEAR POINTS

	Pr	actice Atte	ndance	1	On Field		Total
Player	No.	%	Points	Points	Mts	Avg	Points
Byrnes,Thomas A	31	83.78	310	1298	15	86.53	1608
Attenborough, Jack R K	34	91.89	340	1197	14.5	82.55	1537
Thanabalasingam,Suthangan K	33	89.19	330	1158	12	96.50	1488
White, Declan O D	25	67.57	250	1225	15	81.67	1475
Carew,Dayle H Jamieson,Ethan C	21 30	56.76 81.08	210 300	1141 905	14 11.5	81.50 78.70	1351 1205
Ho,Gavin T	16	43.24	160	1009	13	77.62	1169
Dasanayake,Don Dulaj M	18	48.65	180	962	11	87.45	1142
Humphreys, Jared H	17	45.95	170	969	14	69.21	1139
McLean,Hayden C	32	86.49	320	815	12	67.92	1135
Padmanabhan,Krishna	35	94.59	350	750	15	50.00	1100
Connolly,Tom E	10	27.03	100	994	13	76.46	1094
Greenberg,Jake L Meppem,Ryan J	32 28	86.49 75.68	320 280	745 776	15 13	49.67 59.69	1065 1056
McCarthy, Hayden D	28	75.68	280	754	12	62.83	1034
Walker,Edward H G	10	27.03	100	919	10	91.90	1019
Jesuthasan, Daniel R	10	27.03	100	912	13	70.15	1012
Grainger-Balding,Tyler P E	13	35.14	130	875	12	72.92	1005
Hoey,Gavin A	15	40.54	150	849	9	94.33	999
Green, Benjamin G F	16	43.24	160	823	9	91.44	983
Motalla,Chaitanya Bhandari,Danny	32 2	86.49 5.41	320 20	661 950	15 11	44.07 86.36	981 970
Hardwicke-Owen, Jack	17	45.95	20 170	790	15	52.67	960
Crofts,Aaron M	29	78.38	290	666	15	44.40	956
Wolter, William S	18	48.65	180	772	13	59.38	952
Hassan,Suffan U	26	70.27	260	689	15	45.93	949
Creer,Bailey A	18	48.65	180	756	11	68.73	936
Karthikeyan,Vibhu-Sadayappan	30	81.08	300	610	14	43.57	910
Mehta, Tanmay	26 23	70.27 62.16	260 230	637 664	14	45.50	897 894
Patel,Neel P Hawksworth,Luke R	11	29.73	110	781	8 13	83.00 60.08	891
Drew,Aidan T	29	78.38	290	599	14	42.79	889
Low-McMahon, Joshua A	25	67.57	250	609	13.5	45.11	859
Rajesh,Athul	14	37.84	140	698	11	63.45	838
Scoble,Thomas J	16	43.24	160	663	7.5	88.40	823
Hasan, Absaar S	19	51.35	190	622	13.5	46.07	812
Chauhan,Annay Aravinthan,Raguvaran	15 25	40.54 67.57	150 250	643 535	13 13	49.46 41.15	793 785
Forrest, Lachlan	19	51.35	190	595	13	45.77	785
Yogeswaran,Thanusraj	7	18.92	70	704	11	64.00	774
Viswasam,Tarik R	25	67.57	250	485	11	44.09	735
Pavey,Jamie	21	56.76	210	508	12	42.33	718
Calov,William J	9	24.32	90	585	14	41.79	675
McLean, Brandon J	28	75.68	280	386	13	29.69	666
Sissian-Turnbull,Oliver E Goonaratne,Menuja	9 18	24.32 48.65	90 180	575 470	4 14	143.75 33.57	665 650
Finkelstein, Adam	5	13.51	50	583	11	53.00	633
Brener, Jonathan R	23	62.16	230	380	16	23.75	610
Piyasiri,Lachlan J	34	91.89	340	270	12	22.50	610
Coates-Grayson,Benjamin	22	59.46	220	389	13	29.92	609
Kakkireni,Himanshu	11	29.73	110	498	12	41.50	608
Kaushik,Shubham	4 21	10.81 56.76	40 210	557 366	10 9	55.70 40.67	597 576
Hughes,Angus J Surana,Krish	16	43.24	160	404	12	33.67	564
Vallabhoju,Jay A	14	37.84	140	419	10	41.90	559
Gilkes,Matthew R	0	0.00	0	556	2.5	222.40	556
Siu,Daniel H	12	32.43	120	405	9	45.00	525
Gandhi,Hirav M	5	13.51	50	465	8	58.13	515
Penugodu,Rohith C	0	0.00	0	504	10	50.40	504
Ottavio,Stefano Edwards,Samuel	12 21	32.43 56.76	120 210	375 259	9 12.5	41.67 20.72	495 469
Williams, Charles D	12	32.43	120	330	9	20.72 36.67	469 450
Liguory, Michael C	8	21.62	80	359	6	59.83	439
Ahmed,Mohammad I	7	18.92	70	368	12	30.67	438
Duggal,Arunav	10	27.03	100	323	6	53.83	423
Ahmed,Hammad	9	24.32	90	329	10	32.90	419
Dettman-Campbell,Michael C	4	10.81	40	370	7	52.86	410
Jayavarapu,Adhvay N R	14	37.84	140	268	8	33.50	408

7.114.45				0.1011	Official City	/aa	0:1 =0==;=0:
Hayes,Samuel T	20	54.05	200	199	5	39.80	399
Rodrigo, Hettiarachchige S C	7	18.92	70	314	8	39.25	384
Howard,Oscar G H	2	5.41	20	360	9	40.00	380
Law,Mitchell T W	7	18.92	70	297	6.5	45.69	367
Creer, Aidan J	12	32.43	120	201	6	33.50	321
Nathan,Max	11	29.73	110	197	5	39.40	307
Jayasekera,Kieran N	2	5.41	20	286	6	47.67	306
Birch,Cadell L	10	27.03	100	201	3	67.00	301
Bowcock, Daniel S	0	0.00	0	288	7	41.14	288
Shah,Rishab	14	37.84	140	142	3	47.33	282
Hield,Patrick J	0	0.00	0	261	4	65.25	261
Heapes, Jaxon J	11	29.73	110	124	3	41.33	234
Kostopoulos, Cooper	6	16.22	60	138	7	19.71	198
Gavan, Joshua P	0	0.00	0	195	3	65.00	195
Karunasinghe, Vinod	0	0.00	0	191	4	47.75	191
Liyanage,Duvindu H	1	2.70	10	180	4	45.00	190
Herzberg,Zac H	2	5.41	20	159	6	26.50	179
Walker,William T G	7	18.92	70	63	2	31.50	133
Herzberg,Steven	0	0.00	0	130	1	130.00	130
Tuckfield,Hugo F	4	10.81	40	73	5	14.60	113
Karandeniya,Dinuk M	3	8.11	30	77	2	38.50	107
Stanish, Archie J F	6	16.22	60	42	2	21.00	102
Worthington,Benjamin E	0	0.00	0	90	2	45.00	90
Indap,Rohan	1	2.70	10	66	1	66.00	76
Prasan,Nirav N	0	0.00	0	76	1	76.00	76
Tremain,Christopher P	0	0.00	0	60	1	60.00	60
Redman,Andrew J	3	8.11	30	15	2	7.50	45
Stewart, Timothy J	0	0.00	0	40	2	20.00	40
Lupton, John C	0	0.00	0	35	1	35.00	35
Bascaran,Kabilan	1	2.70	10	1	1	1.00	11
Piyasiri,Jagathpathi	0	0.00	0	10	1	10.00	10
Liguory,Fiedelis	0	0.00	0	1	1	1.00	1
Roach, Jack P	0	0.00	0	0	1	0.00	0
Christian, Daniel T	0	0.00	0	0	0	0.00	0

Player of the Year Points - Explanatory Notes

Description	Points Obtained	Description	Points Obtained
1.Batting		2.Bowling	
1 run	1 point	1 wicket	20 points
50-99 runs / Inn	25 bonus points	3 wickets / Inn	25 bonus points
100-199 runs / Inn	100 bonus points	4 wickets / Inn	50 bonus points
>200 runs / Inn	200 bonus points	5 wickets / Inn	100 bonus points
		6 wickets / Inn	150 bonus points
3.Fielding (Catching)		4.Fielding (Wicket Keeping	ng)
1 catch	20 points	1 dismissal	15 points
3 catches / Inn	25 bonus points	3 dismissal's / Inn	25 bonus points
4 catches / Inn	50 bonus points	4 dismissal's / Inn	50 bonus points
5 catches / Inn	100 bonus points	5 dismissal's / Inn	100 bonus points
6 catches / Inn	150 bonus points	6 dismissal's / Inn	150 bonus points
5.Fielding (Run Outs)		6.For Being in a Winning	Side
Direct Hit	20 points	Per Team Member	10 points
In-Direct	10 points (to 2 players)		
7.Practice Attendance			
10 points awarded per practic	ce or fitness session attended.		

Inclusion's / Exclusion's

*Points for practice attendance are awarded to those who are absent due to representative duties.



LEFT: 5th Grade line up with Bankstown at David **Phillips**

^{*}Includes points obtained only through playing Grade's 1 - 7, regular season rounds.

*Does not include points obtained through playing 1st Grade LO games played on a Sunday, Poidevin-Gray Shield ,A.W.Green Shield ,Quarter Finals, Semi - Finals or Finals.

*Only includes official practice sessions were all club members are invited to participate.

*Includes certain designated pre-season practice sessions.

^{*}Does not include official practice sessions that have been "rained out", or that fall on or around public holidays

PLAYERS PLAYER POINTS

LEADING PLAYERS PLAYER POINTS (COMBINED GRADES)

Name	Points	Name	Points
Thanabalasingam,Suthangan K	18	Patel,Neel P	12
Attenborough, Jack R K	15	Carew,Dayle H	11
McCarthy, Hayden D	15	Hardwicke-Owen,Jack	11
Humphreys, Jared H	13	Walker,Edward H G	11
Mehta, Tanmay	13	Chauhan, Annay	10
White Declan O D	13	McLean, Hayden C	10

1ST GRADE								R	ound	t						Total
	1	2	3	4	5	6	7	8	9	10	11	12	13	14	15	Points
Attenborough, Jack R K				2		3	3			2		3			2	15
Byrnes,Thomas A					1			1								2
Calov,William J								2								2
Gilkes,Matthew R			3												3	6
Grainger-Balding, Tyler P E									2		2		1			5
Green,Benjamin G F					3						1					4
Hassan,Suffan U		2	2		2		1			1						8
Jamieson,Ethan C			1			2	2		3						1	9
McLean,Brandon J	1	1												1		3
McLean,Hayden C	2			3								1	2	2		10
Padmanabhan,Krishna		3		1												4
Scoble,Thomas J	3													3		6
White, Declan O D						1		3	1	3		2	3			13
Wolter,William S											3					3

2ND GRADE								R	ound	t						Total
	1	2	3	4	5	6	7	8	9	10	11	12	13	14	15	Points
Ahmed,Hammad								1								1
Aravinthan,Raguvaran							2									2
Calov,William J											3		2	2		7
Chauhan, Annay		1		3		1	3	2								10
Crofts,Aaron M					2				2	1						5
Drew,Aidan T			2	1					1							4
Grainger-Balding, Tyler P E															3	3
Greenberg, Jake L			1								1		3			5
Hardwicke-Owen, Jack			3					3		2				3		11
Hawksworth,Luke R				2		3					2					7
Ho,Gavin T	1															1
Hoey,Gavin A	2	3			1		1									7
Jesuthasan, Daniel R														1		1
Karthikeyan,Vibhu-Sadayappan													1			1
Low-McMahon, Joshua A												1				1
Meppem,Ryan J												2			1	3
Thanabalasingam,Suthangan K	3	2			3	2			3			3			2	18
Wolter,William S										3						3

3RD GRADE								R	ound	t						Total
	1	2	3	4	5	6	7	8	9	10	11	12	13	14	15	Points
Ahmed,Hammad							2									2
Aravinthan,Raguvaran															1	1
Bhandari,Danny					3								2		3	8
Carew,Dayle H			2	3						2		1				8
Connolly,Tom E						3		3								6
Drew,Aidan T														3	2	5
Edwards,Samuel	3															3
Forrest,Lachlan				1												1
Ho,Gavin T						2			2					1		5
Humphreys, Jared H			3		1		1		3		3	2				13
Jesuthasan, Daniel R	1												1			2
Kakkireni,Himanshu							3	2	1							6
Karthikeyan,Vibhu-Sadayappan				2		1		1		3						7
Low-McMahon, Joshua A					2											2
McCarthy, Hayden D											2	3	3			8
Walker,Edward H G	2		1							1	1			2		7
Washed Out		0														-

4TH GRADE								R	ound	t						Total
	1	2	3	4	5	6	7	8	9	10	11	12	13	14	15	Points
Connolly,Tom E					3											3
Creer, Aidan J								1								1

Dasanayake,Don Dulaj M			3	3												6
Dettman-Campbell, Michael C						1					1	2				4
Duggal,Arunav												3			2	5
Finkelstein,Adam			2								2					4
Forrest,Lachlan										1						1
Goonaratne, Menuja												1				1
Hasan, Absaar S					1	3							2	1	1	8
Jayasekera,Kieran N			1													1
McCarthy, Hayden D						2	2			3						7
Mehta,Tanmay								3					3	3		9
Patel,Neel P											3		1			4
Siu,Daniel H				1			3	2								6
Viswasam,Tarik R				2	2											4
Walker,Edward H G							1								3	4
Williams, Charles D										2				2		4
Washed Out	0	0							0							0

5TH GRADE								R	ound	d						Total
	1	2	3	4	5	6	7	8	9	10	11	12	13	14	15	Points
Bowcock,Daniel S						3		2								5
Carew,Dayle H		3														3
Coates-Grayson,Benjamin							1					2	2			5
Crofts, Aaron M	3															3
Gandhi,Hirav M										1						1
Goonaratne,Menuja				3	3											6
Heapes,Jaxon J											3					3
Hield,Patrick J								3								3
Hughes,Angus J													1			1
Jayasekera,Kieran N														2	2	4
Jayavarapu,Adhvay N R															3	3
Kaushik,Shubham			2				2						3			7
Mehta,Tanmay				2	2											4
Motalla,Chaitanya			3		1									3		7
Nathan,Max												1				1
Ottavio,Stefano										2						2
Patel,Neel P						2			3	3						8
Pavey,Jamie		2	1	1		1										5
Penugodu,Rohith C									1		1					2
Rajesh,Athul								1								1
Sissian-Turnbull,Oliver E												3		1		4
Siu,Daniel H	1														1	2
Vallabhoju,Jay A											2					2
Worthington,Benjamin E	2						3									5
Yogeswaran,Thanusraj		1							2							3

METROPOLITAN CUP								R	ound	d						Total
	1	2	3	4	5	6	7	8	9	10	11	12	13	14	15	Points
Ahmed,Mohammad I				2			3						1			6
Birch,Cadell L															1	1
Gandhi,Hirav M				3	1			1								5
Gavan,Joshua P															3	3
Hayes,Samuel T												1				1
Heapes,Jaxon J								2								2
Herzberg,Steven													2			2
Herzberg,Zac H							2							2		4
Hield,Patrick J	2															2
Howard,Oscar G H				1												1
Hughes,Angus J						1					3					4
Jayavarapu,Adhvay N R												2				2
Karunasinghe, Vinod														1		1
Liguory,Michael C															2	2
Penugodu,Rohith C	3				3											6
Prasan, Nirav N	1															1
Rajesh,Athul								3			2					5
Shah,Rishab												3				3
Stanish, Archie J F						2	1									3
Surana,Krish													3			3
Vallabhoju,Jay A						3								3		6
Yogeswaran,Thanusraj					2						1					3
Bye		0														
Washed Out			0						0	0						

AWARDS - CAREER

NSW CRICKET ASSOCIATION

HALL OF FAME

2013-14 G.F.Lawson

LIFE MEMBERSHIP

2002-03 G.F.Lawson 2016-17 M.J.Slater

SYDNEY CRICKET ASSOCIATION

LIFE MEMBERSHIP

2002 J.G.Robson

SYDNEY GRADE CRICKET CLUB OF THE YEAR

1980-81 Club

SYDNEY GRADE CRICKET - PLAYER OF THE YEAR

1976-77 M.Ray 1980-81 M.Ray

1ST GRADE - PLAYER OF THE YEAR

M.Ray 1980-81 1999-00 I.D.K.Salisbury

1ST GRADE - CAPTAIN OF THE YEAR

1976-77 W.J.Rogers 1994-95 J.S.Dixon 1999-00 I.D.K.Salisbury

1ST GRADE - PLAYER OF THE FINAL

T.E.Lang 2004-05

2ND GRADE - CAPTAIN OF THE YEAR

2002-03 M.W.Hayward

POIDEVIN-GRAY SHIELD - PLAYER OF THE YEAR

G.G.Watson 1975-76

POIDEVIN-GRAY SHIELD - PLAYER OF THE FINAL

G.F.Lawson

UNIVERSITY OF NEW SOUTH WALES

SPORTING BLUE

1956	L.J.Lawrence
1959	M.J.Reidy
1959	W.J.Rogers
1959	R.N.Warrener
1961	J.Mck.Middleton
1965	R.S.J.Levi
1965	D.March
1965	P.A.Ward
1967	J.A.Chegwyn
1967	K.Daly
1967	J.Piggott
1969	H.C.Bundy
1969	D.C.Clark
1971	J.N.Healey
1973	R.W.D.Robertson
1973	G.G.Robinson
1974	J.B.Martel
1976	M.Ray
1976	S.Van der Sluys
1977	P.J.Grattan-Smith
1978	C.J.Chapman
1978	G.G.Watson
1979	G.F.Lawson
1982	J.S.Dixon
1982	J.G.Robson
1985	J.M.Baker
1988	M.Back
1988	G.R.Livingstone
1991	Adrian White
1996	M.J.Phelps

1999	D.J.Carson
2003	T.S.Richardsor
2005	A.J.Blackwell
2007	J.R.F.Day
2008	S.L.Hungerford
2012	D.G.Dawson
2013	J.L.McNeil
2016	C.A.Wakim
2017	N.J.Walker
2019	M.A.Atallah
2021	C.M.Leeson
2022	T.J.Scoble

UNSW SPORTING HALL OF FAME

2003 G F Lawson M.J. Slater 2010 2016 A.J.Blackwell

UNSW - ALUMNI AWARD FOR SERVICES TO SPORT

A.J.Blackwell

1976

UNSW Sports Association Honorary Life MEMBERSHIP

J.B.Martel G.F.Lawson

UNSW - SPORTS RECOGNITION AWARD C.H.Barrington

	og
1977	R.W.Merrell
1978	G.M.Garland
1978	W.J.Rogers
1979	A.Epstein
1981	J.D.MacFarlane
1983	J.E.Ingleson
1986	Ms. J.Ratcliffe
2000	J.S.Dixon
2003	M.R.Sanders
2005	D.C.Jebb
2007	P.D.Richardson
2008	P.Serov
2009	D.J.Sue
2011	M.J.O'Brien
2013	A.C.Jones
2014	D.S.Bowcock
2016	T.G.Atallah
2017	A.G.Charlwood
2021	G.M.L.Greenberg
2021	G.R.Livingstone
2022	P.L.Scolari

UNSW - CLUB OF THE YEAR

2004-05 Club 2011-12 Club 2012-13 Club

UNSW – TEAM OF THE YEAR

1st Grade 2011-12 AUGs T20 2013-14 2020-21 1st Grade T20

UNSW – MALE ATHLETE OF THE YEAR

J.B.Martel 1975-76 2011-12 D.G. Dawson

UNSW - FEMALE ATHLETE OF THE YEAR

2015-16 G.Redmayne 2016-17 G.Redmayne 2017-18 G.Redmayne 2018-19 G.Redmayne

UNSW - ACAMEDIC OF THE YEAR

G.Redmayne 2017-18

UNSW - COACH OF THE YEAR

2012-13 T.E.Lang

UNSW – BEN LEXCEN SPORTING SCHOLARS

1988-89 W.Faulkner

ΗP

HP

2017-18 2017-23

7 111 01 00	
1988-89	A.Fleming
1992-93	M.J.Phelps
1998-99	D.J.Carson
1999-00	T.J.Hoare
2000-02	T.S.Richardson
2000-01	D.T.Christian
2002-04	J.R.F.Day
2003-04	S.W.McKay
2004-06	A.J.Blackwell
2004-05	G.W.Dobbie
2005-09	S.L.Hungerford
2006-07	T.L.W.Cooper
2007-08	R.J.Kember
2010-12	D.G.Dawson
2010-13	J.L.McNeil
2011-12	K.Sutherland
2012-13	T.S.Rogers
2015-18	G.Redmayne
2017-18	D.O.D.White

UNSW - ELITE ATHLETE SPORTING SCHOLARS

C.M.Leeson

UNSW –	ELITE ATHLETE	SPORTING SCH
2009-10	R.J.Medley	HP
2009-10	J.L.McNeil	HP
2009-10	C.A.Wakim	EASP
2009-10	N.J.Walker	EASP
2009-10	T.G.Atallah	EASP
2010-11	C.A.Wakim	HPT1
2010-11	N.J.Walker	HPT1
2010-11	T.G.Atallah	EASP
2011-12	C.A.Wakim	HPT1
2011-12	N.J.Walker	HPT1
2011-12	T.G.Atallah	HPT1
2011-12	H.G.Nichols	HPT3
2011-12	H.G.Campbell	UNAW
2011-12	A.J.Robson	PDR
2011-12	C.P.Tremain	PDR
2011-12	N.J.Walker	PDR
2011-12	R.C.Close	IPCM
2011-12	T.S.Rogers	UNAW
2012-13	T.S.Rogers	HPT1
2012-13	H.G.Nichols	HPT1
2012-13	D.Ferrara	HPT2
2012-13	H.G.Campbell	HPT2
2012-13	L.A. Talay	PDR
2012-13	N.J.Walker	PDR
2012-13	T.S.Rogers	PDR
2013-14	T.G.Atallah	HP
2013-14	H.G.Nichols	HP
2013-14	C.A.Wakim	HP
2013-14	H.J.Walker	HP
2013-14	J.A.Venianakis	PDR
2014-15	M.A.Atallah	EAP T2
2014-15	T.G.Atallah	EAP T2
2014-15	R.du Plessis	EAP T2
2014-15	N.J.Walker	EAP T2
2014-15	R.du Plessis	IPCM
2014-15	T.M.Skelly	PDR
2015-16	J.J.Byrnes	UNAW
2015-16	M.A.Átallah	EAP T1
2015-16	N.J.Walker	EAP T2
2015-16	G.T.Ho	PDR
2015-16	L.R.Maladay	PD
2016-17	J.J.Byrnes	UNAW
2016-17	M.A.Atallah	EAP T1
2016-17	H.C.McLean	EAP T1
2016-17	N.J.Walker	EAP T1
2016-17	L.R.Maladay	PD
2017-18	M.A.Atallah	ESCS
2017-10	T.J.Scoble	ESCS
2017-18	M.R.Gilkes	PD
2017-10	J.J.Byrnes	HP
2018-19	D.O.D.White	HP
2018-19	S.U.Khan	UNAW
2018-19	T.J.Scoble	UNAW
2019-20	T.J.Scoble	HP
2021-22	A.Biradar	CCHP
2021-22	T.E.Connolly	CCHP
2022-23	T.E.Connolly	CCHP
2022-23	D.O.D.White	CCHP

OTHER AWARDS

2023-24

2023-24

MEDAL OF THE **O**RDER OF **A**USTRALIA

T.E.Connolly

E.C.Jamieson

G.F.Lawson W.H.Smith 1990 2009

AUSTRALIA SPORTS MEDAL

2000 G.F.Lawson

OTHER AWARDS

2017-18 K.M.Mack	ACT Meteors Rising Star Award
2017-18 K.M.Mack	ACT Meteors Batting Award
2017-18 C.P.Tremain	Sheffield Shield Player of the Year
	B.Wilson Young Cricketer of the Year
2017-18 G.Redmayne	ĕ
2018-19 K.M.Mack	ACT Meteors Player of the Year
2020-21 J.A.Carew	Malcolm Gorham Scorers Award
2021-22 C.P.Tremain	Stephen Waugh Medal

UNSW CRICKET CLUB

E.H. "TED" DAVIS AWARD FOR

PLAYER OF	THE YEAR
	G.J.Cole
1967-68	
1968-69	A.J.Taylor
1969-70	G.M.Garland
1970-71	G.M.Garland
1971-72	P.J.Schofield
1972-73	G.M.Garland
1973-74	M.Ray
1974-75	M.Ray
1975-76	M.Ray
1976-77	S.G.Campbell
1978-79	M.Ray
1979-80	I.Kellaway
1980-81	M.Ray
1981-82	J.G.Robson
1982-83	N.Perger
1983-84	G.G.Robinson
1984-85	G.A.Clark
1985-86	G.R.Livingstone
1986-87	M.J.Gregg
	55
1987-88	A.P.R.Clements
1988-89	J.M.Baker
1989-90	J.G.Robson
1990-91	J.M.Baker
1991-92	M.J.Slater
1992-93	D.J.Gallop
1993-94	J.C.Young
1994-95	M.J.Phelps
1995-96	J.G.Robson
1996-97	A.Lindsay
	•
1997-98	J.Stamm
1998-99	I.D.K.Salisbury
1999-00	A.Lamb
2000-01	D.J.Carson
2001-02	R.W.Stark
2002-03	R.W.Stark
2003-04	D.T.Christian
2004-05	M.W.Creed/T.E.Lang
2005-06	D.T.Christian
2006-07	D.T.Christian
2007-08	M.W.Creed
2008-09	T.E.Lang
2009-10	D.G.Dawson
2010-11	D.G.Dawson
2011-12	D.G.Dawson
2012-13	D.G.Dawson
2013-14	D.G.Dawson
2014-15	D.G.Dawson
2015-16	D.G.Dawson
2016-17	M.A.Atallah
2017-18	S.K.Thanabalasingam
2018-19	A.Patel
2019-20	R R A Geddes

B.B.A.Geddes

2019-20

UNSW Crid	cket Club Annual Report 2022/2023		Awards
2020-21	S.K.Thanabalasingam	1999-00	T.J.Hoare
2021-22	D.H.Carew	2000-01	M.R.Elliott
2022-23	T.A.Byrnes	2001-02	A.P.Langdon
D	Di aven Avenn	2002-03 2003-04	D.T.Christian D.T.Christian
	PLAYER AWARD	2003-04	J.R.F.Day
2019-20 2020-21	A.Biradar H.Ahmed	2005-06	J.R.F.Day/S.D.Robson
2020-21	D.Bhandari / D.H.Carew	2006-07	M.Gowland
2022-23	S.K.Thanabalasingam	2007-08	H.M.J.Le Lievre
		2008-09	M.Gowland
		2009-10	B.J.Hutchison
Most Ou	ITSTANDING NEW PLAYER	2010-11	J.L.McNeil
2011-12	P.W.Molinari	2011-12 2012-13	C.A.Wakim
2012-13	R.W.Banham	2012-13	T.S.Rogers T.A.Jagot
2013-14	L.W.P.Wells	2014-15	D.O.D.White
2014-15	J.J.Connolly	2015-16	L.R.Maladay
2015-16	O.R.Batchelor	2016-17	M.A.Atallah
2016-17 2017-18	R.S.Patel M.R.Gilkes	2017-18	M.R.Gilkes
2017-10	T.Islam	2018-19	H.C.Brook
2019-20	W.J.Calov	2019-20	J.R.K.Attenborough
2020-21	A.J.Isherwood	2020-21 2021-22	A.Chauhan E.C.Jamieson
2021-22	K.Padmanabhan	2021-22 2022-23	T.P.E.Grainger-Balding
2022-23	J.H.Humphreys	2022-23	r.r.c.oraniger-balding
D			J. "MOB" O'BRIEN AWARD FOR
	F THE YEAR	A.W.GRE	EEN SHIELD (U16) PLAYER OF THE YEAR
1989-90 1990-91	B.Calver D.Trafford	1997-98	J.Hill
1990-91	M.W.Hayward	1998-99	D.T.Christian
1992-93	M.J.Phelps	1999-00	D.Tartak
1993-97	Not Awarded	2000-01 2001-02	R.A.Dooley A.R.Braid
1997-98	T.J.Hoare	2002-03	P.Aley
1998-99	T.D.Cox	2003-04	N.G.P.Matthews
1999-00	D.Bhandari	2004-05	R.J.Medley
2000-01	S.A.Bray	2005-06	M.Treuburg
2001-02	G.S.McDonald	2006-07	T.G.Atallah
2002-03 2003-04	M.W.O'Connor M.W.Creed	2007-08	A.J.Robson
2004-05	T.E.Lang	2008-09	S.Gray
2005-06	T.van der Gugten	2009-10 2010-11	S.W.R.Murn T.A.Jagot
2006-07	A.J.Robson	2010-11	T.A.Jagot T.A.Jagot
2007-08	H.M.J.Le Lievre	2012-13	D.O.D.White
2008-09	B.S.Dean	2013-14	S.K.Murthy
2009-10	B.J.Hutchison	2014-15	A.B.Melnyk
2010-11	C.P.Tremain	2015-16	N.D.Tanner
2011-12 2012-13	Z.J.Churchill T.S.Rogers	2016-17	T.A.Greig
2012-13	J.J.Byrnes	2017-18	J.R.K.Attenborough
2014-15	H.F.Stening	2018-19	W.A.Thorp
2015-16	L.R.Maladay	2019-20 2020-21	N.L.Everitt J.A.Gillard
2016-17	M.T.W.Law d	2020-21	H.D.McCarthy
2017-18	G.Singh	2022-23	H.D.McCarthy
2018-19	A.Biradar / C.D.Williams		
2019-20	J.R.K.Attenborough		
2020-21 2021-22	V.S.Karthikeyan H.D.McCarthy	CAPTAIN	JOHN MORRIS FIELDING TROPHY
2022-23	T.Mehta	1958-59	J.Mck.Middleton
2022 20	1 interitor	1959-60	R.Werley
		1960-61	D.T.Lacey
W IOHN	ROGERS AWARD FOR POIDEVIN-GRAY	1961-62	H.J.Boulton
		1962-63	R.W.Smith
•	J21) PLAYER OF THE YEAR J.G.Robson	1963-64 1964-65	G.Sylvester J.Mck.Middleton
1976-77 1983-84	M.Hoy	1965-66	D.Webster
1984-85	L.Gray	1966-67	G.J.Cole
1985-86	S.P.O'Brien	1967-68	R.S.J.Levi
1986-87	M.Back	1968-69	D.E.Wills
1987-88	Adrian White	1969-70	R.W.D.Robertson
1988-89	A.Fleming	1970-71	R.W.D.Robertson
1989-90	A.Fleming	1971-72	J.B.Martel
1990-91	P.Sinclair	1972-73 1973-74	J.B.Martel D.T.Pratt
1991-92	M.W.Hayward	1973-74 1974-75	D.T.Pratt I.E.Smith
1992-93 1993-94	D.J.A.Gainsford M.K.Paine	1974-75	C.J.Chapman
1993-94	S.A.Mohideen	1976-77	D.P.Meagher
1995-96	B.P.J.Nott	1977-78	D.P.Meagher
1996-97	P.D.Hemphill	1978-79	J.P.Barford
1997-98	A.Lamb	1979-80	C.M.Hanger
1998-99	R.M.K.Hamman	1980-81	J.Sackett

Awards	
1981-82 1982-83 1983-84 1984-85 1985-86 1986-87 1987-88 1988-89 1989-90 1991-92 1992-93 1993-94	J.Sackett B.Everett B.Everett M.Back J.S.Dixon M.Back M.Kovacs D.Cummins A.D.Pratt S.A.Norbury G.Hill A.D.Pratt
1994-95	M.Kovacs
1995-96	B.Schirmer
1996-97	A.Lamb
1997-98	S.A.Mohideen
1998-99	A.M.Neilan
1999-00	A.Lamb
2000-01	A.D.Pratt
2001-02	A.M.Neilan
2002-03	C.M.Britton
2003-04	A.M.Neilan
2004-05	A.M.Neilan
2005-06	M.C.Sykes
2006-07	M.Gowland
2007-08	A.J.Robson
2008-09	V.A.Mauric
2009-10	J.A.Henry
2010-11 2011-12	J.L.McNeil J.L.McNeil
2011-12	M.Gowland
2012-13	N.J.Walker
2014-15	G.T.Ho
2015-16	N.J.Walker
2016-17	M.A.Atallah
2017-18	A.J.Coleman
2018-19	C.R.Brown
2019-20	T.J.Scoble
2020-21	G.T.Ho
2021-22	J.R.Brener
2022-23	J.L.Greenberg

THE RADD-THOM INCKET

THE BARR-TURN JACKET		
1968-69	R.W.Lucas	
1969-70	G.M.Garland	
1970-71	R.W.D.Robertson	
1971-72	P.J.Larkin	
1972-73	P.N.Dobell-Brown	
1973-74	R.W.Merrell	
1974-75	J.E.Pym	
1975-76	R.E.Pym	
1976-77	P.J.Grattan-Smith	
1977-78	J.O'Brien	
1978-79	G.G.Robinson	
1979-80	D.T.Pratt	
1980-81	D.P.Meagher	
1981-82	J.G.Robson	
1982-83	R.W.Stark	
1983-84	G.Holt	
1984-85	P.L.Scolari	
1985-86	M.B.Ryan	
1986-87	E.Robb	
1987-88	J.S.Dixon	
1988-89	J.Gallagher	
1989-90	M.Kovacs	
1990-91	P.Sinclair	
1991-92	M.W.Hayward	
1992-93	D.Trafford	
1993-94	M.J.Phelps	
1994-95	M.J.Gregg	
1995-96	T.F.Buckett	
1996-97	D.C.Jebb	

1997-98	D.J.Stephen
1998-99	T.J.Hoare
1999-00	M.Plunkett-Cole
2000-01	M.Z.Mag
2001-02	P.W.Carson
2002-03	M.C.Leahy
2003-04	A.P.Langdon
2004-05	R.A.Dooley
2005-06	S.W.McKay
2006-07	D.J.Carson
2007-08	H.M.J.Le Lievre
2008-09	P.Serov
2009-10	M.S.Appleton
2010-11	N.J.Walker
2011-12	A.C.Jones
2012-13	D.G.Dawson
2013-14	C.P.Tremain
2014-15	D.R.Mulvenna
2015-16	J.A.Venianakis
2016-17	C.N.Ward
2017-18	V.N.Kashyap
2018-19	D.S.Bowcock
2019-20	D.S.Bowcock
2020-21	N.G.Tsoukalas
2021-22	A.Chauhan
2022-23	T.R.Viswasam

PETER D. RICHARDSON AWARD FOR

CLUBMAN OF THE YEAR 1976-77 A.T.McKendry

1976-77	A.T.McKendry
1980-81 1991-92	I.Kellaway P.W.Trimble
1992-93 1994-95	D.Downing M.Kovacs
1995-96	J.O.Carmichael
1996-97	A.C.Jones
1997-98	G.F.Lawson/J.S.Dixon
1998-99	M.R.Sanders J.Plunkett-Cole
1999-00	
2000-01 2001-02	D.C.Jebb
2001-02	P.D.Richardson D.J.Sue
2002-03	P.Serov
2003-04	
2004-05	O.W.Higgins Ms. T.Christian
2005-06	P.H.Maguire
2007-08	S.W.McKay
2008-09	M.J.O'Brien
2009-10	A.W.Reid
2010-11	D.S.Bowcock
2011-12	M.B.J.Garland
2012-13	D.Bhandari
2013-14	M.J.Stanton
2014-15	Mrs. J.A.Lawson
2015-16	A.G.Charlwood
2016-17	J.C.Lupton
2017-18	G.M.L.Greenberg
2018-19	P.L.Scolari
2019-20	M.T.W.Law
2020-21	T.J.Stewart
2021-22	T.Y.Siu
2023-23	C.Motalla
GOLE DAY	COUNTRY SCHOLARS
2021 271	TODAY OUTOLAND

SHIPS

2000-01	T.S.Richardson
2001-02	T.D.Cox
2002-03	M.W.O'Connor
2004-05	M.C.Sykes
2005-06	M.Gowland
2007-08	R.J.Medley

HISTORY AND ORIGINS OF AWARDS

E.H. "TED" DAVIS AWARD FOR PLAYER OF THE YEAR

The E.H. "Ted" Davis Award (originally named "All-Rounder" of the Year) was first presented in 1968. Edward H.Davis (known as Ted) was the UNSW Registrar and club Patron from 1967 to 1972 (taking over from G.L.Macauley - another notorious figure in UNSWCC history) Ted did an enormous amount of work behind the scenes during the club's application for entry into the Sydney Grade Competition to raise the profile of the UNSWCC.

W. JOHN ROGERS AWARD FOR POIDEVIN-GRAY SHIELD (U21) PLAYER OF THE YEAR

The W. John Rogers Award was first awarded in 1983. William J. Rogers (known as John) was a former St. George and NSW State batsmen who joined the club in 1975/1976, although his initial association can be traced back to his days as a student at UNSW in the 1960s where he played in some very successful Inter-Varsity sides. His dedication over the following seasons as an extremely skilled, inventive and intuitive 1st Grade Captain, an outstanding mentor to all players in the club, along with his innate energy assisted and directed the club through the tough years of transition into the Sydney Grade Competition. Ultimately, his influence led the club to its first big successes in Graded Cricket – in the form of a 1st Grade and Poidevin-Gray premiership in 1976/1977 (5th Grade were also finalists that season), a 2nd Grade premiership in 1977/1978, and then to arguably the clubs most outstanding achievement, a Club Championship in 1978/1979. As a consummate professional, John left the club after 1978/1979 to pursue a role as a NSW State Selector (for only two games!), then moved to WA to take the role as General Manager for the WACA. JR is the Father of Australian opening batsman Chris Rogers and was awarded Life Membership to UNSWCC 1982.

MICHAEL J. "MOB" O'BRIEN SHIELD FOR A.W.GREEN SHIELD (U16) PLAYER OF THE YEAR

The A.W.Green Shield Player of the year was instituted upon the Club's inception into the Green Shield competition in 1997/1998. In 2018/2019, the Club's general committee saw it only just to recognise the invaluable contribution by the late Michael O'Brien and renamed the award after him. Michael J. O'Brien (1953-2018), know as "MOB" to his mates, first came to the UNSWCC in 2005/2006 through the Club's connections with Randwick Juniors (notably his Son Christopher and Step Son Nicholas Bannehr who both played for the club) and at the time filled the much needed post of A.W.Green Shield Team Manager. Over the following 7 seasons, MOB poured his heart and soul into mentoring and developing our junior players, and was primarily responsible for creating our Green Shield program and pathway that we have today. MOB's love for the club was obvious, displayed by the fact he would do anything to help, be it jump on a scorebook, assist captains with match day duties - in essence anything to make the UNSWCC a better place. He was also an active member of the Club's social scene, where his trademark Hawaiian shirts were legendary. MOB was nothing if not a straight shooter - be it delivering stern words or supplying a player with some good advice - he would tell you exactly what he thought. But he was a humble and intelligent man at the core, routinely greeting you with a smile and a quip before going about the next task selflessly and totally without ego - he was one of those rare individuals that you could class as an all-round good bloke. MOB was Awarded UNSWCC Clubman of the year in 2008/2009 and a UNSW SRC in 2010/2011. Thanks must be given to Mr. Matthew Sanders for donating the perpetual shield marking the renaming of this award.

CAPTAIN JOHN MORRIS FIELDING TROPHY FOR FIELDSMAN OF THE YEAR

The Captain John Morris Fielding Trophy was first awarded to John Middleton in 1959 (who was arguably the most outstanding cricketer in the first 20 years of the club's history). The late Captain John Morris served in the Indian Army during the days of the Raj. For many years he was Vice President for both the UNSW and Sydney University cricket clubs, in addition also scored for Sydney University for many years. He had a pet theory regarding the importance of fielding in the game of cricket – and would never stop talking about it. Reportedly, he would talk about fielding to anyone who would listen. Skip was awarded Life Membership to UNSWCC in 1960.

THE BARR-TURN JACKET (TROPHY)

The Barr-Turn Trophy was instituted by the late Clem H. Barrington and A.R. Turner in 1969, and was awarded to the most notorious player of the year for both his on, and off field performances. Clem Barrington was a wicket keeper who took 137 catches and 68 stumpings over many years during the Shires era of the club, was club President from 1966 to 1976, and was one of the club's primary movers for entry into the Sydney Grade Competition. He was also an engineer on staff at UNSW. Bob Turner bowled left arm orthodox and took 255 wickets during the club's years in Shires. Bob was also on staff at UNSW. Together, they made the first ever Barr-Turn Trophy (a statuette) however, this was disposed of in 1976 by the wife of 70's fast bowler Dick Pym, due to its unsavoury, disgusting nature. Many luminaries have won the Barr-Turn - BUT never by those who have tried to win it. Clem was awarded Life Membership to UNSWCC in 1960.

PETER D. RICHARDSON AWARD FOR CLUBMAN OF THE YEAR

The Clubman of the Year was awarded for the first time in 1976/1977 but was renamed The Peter D. Richardson Award in 2009/2010. The late Peter D. Richardson (1943-2009) joined the club in 1999/2000 when his son, Tim, came to play for UNSWCC. For almost a decade until his sudden passing, Peter immersed himself in the club's unique culture, and dedicated himself to its many facets — most notably that of 1st Grade Team Manager and Training Coordinator, for which he travelled from Wollongong at least twice a week during the season to attend. A devoted family man, he was recognised as a man of dignity, wisdom, humility, wit and was totally reliable, whilst always maintaining his unassuming

nature. Peter was a fantastic advocate and representative of UNSWCC and had a profound impact on the ethos and culture of the club – truly one of nature's Gentlemen. His talents as a team manager and advocate were recognised when he was awarded with the role of team manager for the SE Sydney State League Representative Team in 2005, and a UNSW SRA in 2007.

Peter, who was known as a "cricketing tragic", early in life had a legendary career with Shires Club Burwood Briars (with whom he is also a life member) as a grafting opening batsman. He was a prominent member of the Australian Cricket Society and was very well respected in the cricketing community by team mates and opposition alike. Richo was Awarded UNSWCC Clubman of the year in 2001/2002 and became a Life Member of UNSWCC in 2008/2009.

The club would like to formally thank the following people for their insights and assistance with compiling this information – Geoff Garland, John Rogers, Mark Ray, Geoff Lawson and David Jebb.

DARREN SUE HONOURARY STATISTICIAN & RECORD KEEPER



ABOVE:

The clubs two newest Life Members: (L) **Daniel Christian** - superstar who went all they way as a player, a club advocate and even with an array of club cricket options at his feet, always called the UNSWCC Bumbee Bees his home.....(R) **Daniel "Bowy" Bowcock** – your classic club servant - 24 seasons as a player (with I suspect a few more to come), a warrior, team captain, secretary, lower grade player mentor and the only man in the clubs history to hold the Barr-Turn jacket for two seasons in a row (thanks covid!)

Photo taken by: John Lupton

CLUB HONOURS

NSW Premier/NSW Sydney Grade Competition (Entered 1973-74)

CLUB CHAMPIONSHIP

1978-79 CLUB CHAMPIONSHIP WINNERS

FIRST GRADE

- 1976-77 **PREMIERS** W.J.Rogers (c), J.B.Martel, R.E.Pym, G.G.Watson, G.R.Livingstone, C.J.Chapman, J.G.Robson, G.F.Lawson, J.O'Brien, P.G.Deegan, M.Ray, S.G.Campbell, P.J.Grattan-Smith, M.Watt.
- 1980-81 **PREMIERS (SMH Team of the Year)** M.Ray (c), T.L.Buddin, C.J.Chapman, G.F.Lawson, B.Handley, C.M.Hanger, J.S.Dixon, P.Tout, N.Perger, S.G.Campbell, N.Jansson, G.R.Livingstone, J.G.Robson, A.H.Wijeratne, D.P.Meagher.
- 1981-82 Finalists M.Ray (c), S.G.Campbell, C.J.Chapman, J.S.Dixon, B.Handley, C.M.Hanger, G.F.Lawson, G.R.Livingstone, D.P.Meagher, R.E.Pym, J.G.Robson
- 2004-05 Finalists D.J.Carson (c), C.Brown, D.T.Christian, T.L.W.Cooper, T.D.Cox, M.W.Creed, T.E.Lang, A.M.Neilan, M.W.O'Connor, I.D.K.Salisbury, E.J.W.Zehner, C.M.Thomas (12th Man)
- 2011-12 MINOR PREMIERS Semi-Finalists D.G.Dawson (c), M.D.Birrell, J.A.Byrne, G.W.Clarence, M.Gowland, T.E.Lang, J.L.McNeil, P.W.Molinari, L.A.Talay, C.P.Tremain, N.J.Walker, C.A.Wakim (12th Man), C.E.Matthews (13th Man).
- 2012-13 MINOR PREMIERS Semi-Finalists T.E.Lang (c), R.W.Banham, J.A.Byrne, J.R.F.Day, D.G.Dawson, M.Gowland, J.L.McNeil, T.S.Rogers, C.P.Tremain, B.P.Wakim, C.A.Wakim, T.A.Jagot (12th man).

LIMTED OVERS COMPETITION

- 1975-76 Quarter Finalists W.J.Rogers (c), C.J.Chapman, P.J.Grattan-Smith, J.B.Martel, D.T.Pratt, R.E.Pym, M.Ray, R.W.D.Robertson, J.G.Robson, S.Van der Sluys, G.G.Watson.
- 1987-88 Quarter Finalists J.S.Dixon (c), M.Back, J.M.Baker, M.H.Carmichael, G.F.Lawson, A.C.Shaw, A.D.Pratt, J.G.Robson, P.L.Scolari, P.W.Trimble, Adrian White.
- 1993-94 Semi Finalists J.S.Dixon (c), M.Back, M.Boyer, G.Breusch, D.J.Gallop, M.W.Hayward, J.Horley, M.J.Phelps, A.D.Pratt, J.G.Robson, D.Trafford, J.C.Young.
- 1994-95 Finalists J.S.Dixon (c), M.Boyer, D.J.Gallop, M.W.Hayward, J.Horley, M.Kovacs, M.D.Mullen, M.J.Phelps, A.D.Pratt, D.Trafford, J.C.Young.
- 2004-05 **PREMIERS** D.J.Carson (c), D.T.Christian, M.W.Creed, M.W.O'Connor, C.Brown, J.R.F.Day, T.E.Lang, I.D.K.Salisbury, A.M.Neilan, E.J.W.Zehner, T.D.Cox, M.R.Elliott.
- 2011-12 Semi-Finalists D.G.Dawson (c), M.D.Birrell, J.A.Byrne, G.W.Clarence, M.Gowland, T.E.Lang, J.L.McNeil, P.W.Molinari, L.A.Talay, C.P.Tremain, T.van der Gugten, C.A.Wakim (12th Man).
- 2012-13 Semi-Finalists T.E.Lang (c), R.W.Banham, J.A.Byrne, J.R.F.Day, D.G.Dawson, M.Gowland, J.L.McNeil, M.T.Reed, T.S.Rogers, C.P.Tremain, B.P.Wakim, C.A.Wakim.
- 2018-19 Qualifying Finalists D.G.Dawson (c), M.A.Atallah, J.M.Bennett, H.C.Brook, J.J.Byrnes, M.R.Gilkes, T.Islam, B.J.McLean, H.C.McLean, S.K.Thanabalasingam, D.O.D.White
- 2022-23 Semi Finalists B.J.McLean (c), J.R.K.Attenborough, T.A.Byrnes, T.P.E.Grainger-Balding, B.G.F.Green, S.U.Hassan, H.C.McLean, R.J.Meppem, K.Padmanabhan, T.J.Scoble, D.O.D.White

TWENTY20 COMPETITION

- 2008-09 Quarter Finalists T.E.Lang (c), M.W.Creed, B.S.Dean, M.Gowland, H.M.J.Le Lievre, R.T.Lyons, S.W.McKay, R.Nikolovski, M.W.O'Connor, B.J.Small, T.van der Gugten.
- 2011-12 Quarter Finalists D.G.Dawson (c), M.D.Birrell, J.A.Byrne, G.W.Clarence, M.Gowland, J.L.McNeil, P.W.Molinari, L.A.Talay, C.P.Tremain, T.van der Gugten, C.A.Wakim (12th Man).
- 2012-13 Finalists D.G.Dawson (c), R.W.Banham, J.A.Byrne, J.R.F.Day, M.Gowland, T.E.Lang, J.L.McNeil, M.T.Reed, T.S.Rogers, B.P.Wakim, C.A.Wakim, N.J.Walker (12th Man).
- 2020-21 Conference Premiers / Grand Finalists B.J.McLean (c), J.R.K.Attenborough, D.M.R.Bloomfield, T.A.Byrnes, S.U.Hassan, A.J.Isherwood, E.C.Jamieson, H.C.McLean, T.J.Scoble, S.K.Thanabalasingam, D.O.D.White, J.M.Bennett (Sub), J.J.Byrnes (Sub)
- 2021-22 Conference Finalists B.J.McLean (c), J.R.K.Attenborough, T.A.Byrnes, M.R.Gilkes, S.U.Hassan, E.C.Jamieson, H.C.McLean, K.Padmanabhan, T.J.Scoble, C.P.Tremain, D.O.DWhite, R.J.Meppem (12th Man), S.K.Thanabalasingam (Sub)

SECOND GRADE

- 1974-75 Encouragement Award R.W.D.Robertson (c) , G.M.Garland, A.J.Taylor, P.J.Burnett, D.G.Smith, D.R.Barbour, P.W.Watkins, C.A.Brown, G.Kirkwood, A.J.Jacobs, P.J.Grattan-Smith, A.H.Wijeratne, P.G.Noble
- 1977-78 **PREMIERS** T.L.Buddin (c), P.G.Deegan, R.Campbell, N.Jansson, P.Tout, B.Handley, G.Kirkwood, R.E.Pym, R.S.March, G.G.Robinson, I.E.Smith, J.B.Martel, N.Perger, D.T.Pratt, P.C.Emery, J.Sands, P.W. Jourdain.

- 1978-79 Finalists J.B.Martel (c)
- 1985-86 Semi Finalists
- 1990-91 Semi Finalists P.W.Trimble (c)
- 1991-92 Semi Finalists P.W.Trimble (c), G.Breusch, A.P.R.Clements, D.G.Coots, D.Downing, D.J.A.Gainsford, D.J.Gallop, M.W.Hayward, M.Kovacs, P.Sinclair.
- 1992-93 Semi Finalists P.W.Trimble (c), M.Back, M.Boyer, G.Breusch, A.P.R.Clements, D.G.Coots, D.Downing, D.J.A.Gainsford, D.J.Gallop, M.J.Phelps, A.D.Pratt.
- 1999-00 Finalists G.S.Milliken (c), D.Bhandari, T.F.Buckett, D.T.Christian, D.G.Coots, M.R.Elliott, A.Lamb, P.B.Mitchell, M.D.Mullen, A.D.Pratt, E.J.W.Zehner.
- 2000-01 Qualifying Finalists G.S.Milliken (c), D.Bhandari, S.A.Bray, T.D.Cox, D.P.Dermody, M.R.Elliott, G.T.Meredith, P.B.Searle, D.J.Stephen, C.M.Thomas, E.J.W.Zehner.
- 2002-03 Semi Finalists M.C.Leahy (c), J.Bedi, M.C.Bennett, D.Bhandari, P.W.Carson, B.S.Cox, T.D.Cox, R.M.K.Hamman, M.W.O'Connor, R.T.Smith, E.J.W.Zehner.
- 2005-06 Semi Finalists D.Bhandari (c), P.W.Carson, M.R.Elliott, M.Gowland, R.Nikolovski, A.J.O'Sullivan, T.S.Richardson, D.J.Stephen, M.C.Sykes, E.J.W.Zehner, A.D.Zell, S.W.McKay (12th Man).
- 2015-16 Finalists T.G.Atallah (c), M.A.Atallah, J.J.Byrnes, N.R.Charlwood, J.A.Henry, B.M.Irving-Holliday, L.R.Maladay, B.J.McLean, H.C.McLean, R.Rizwan, J.A.Venianakis, C.S.Jackson (12th Man)
- 2016-17 Semi Finalists T.G.Atallah (c), D.Bhandari, B.A.Chaplin, D.Ferrara, J.D.Fernandopulle, G.T.Ho, C.S.Jackson, D.N.Jones, S.A.McCormick, B.J.McLean, J.A.Venianakis, N.G.Tsoukalas (12th Man)

THIRD GRADE

- 1975-76 Encouragement Award J.E.Ingleson (c), C.P.Kiefel, I.E.Smith, B.R.Cox, G.J.Cole, G.M.Garland, S.J.Howard, M.N.Bryce, R.P.Zabell, J.N.Cutler, T.B.Haymet.
- 1978-79 Finalists J.E.Ingleson (c)
- 1979-80 Semi Finalists J.E.Ingleson (c)
- 1980-81 Semi Finalists J.E.Ingleson (c), T.L.Buddin, C.Deegan, P.Dixon, W.Hetherington, C.W.Jones, J.D.MacFarlane, James McLachlan, P.Monkerud, M.B.Ryan, J.Sands
- 1988-89 Semi Finalists D.P.Meagher (c)
- 2000-01 Semi Finalists J.S.Dixon (c), C.M.Britton, T.F.Buckett, G.M.Dennis, M.W.Hayward, A.P.Langdon, M.C.Leahy, S.A.Mohideen, H.P.E.Nott, A.D.Pratt, C.C.Vonwiller.
- 2021-22 Semi-Finalists S.Edwards (c), H.Ahmed, D.Bhandari, N.L.Everitt, G.T.Ho,J.Hardwicke-Owen, D.R.Jesuthasan, H. Kakkireni, V.S.Karthikeyan, M.T.W.Law, E.H.G.Walker, T.E.Connolly (12th Man)

FOURTH GRADE

- 1978-79 Semi Finalists A.Epstein (c)
- 1992-93 Semi Finalists D.Quinlin (c)
- 1994-95 Finalists M.J.Gregg (c), D.J.Culhane, G.Hackney, J.C.Lupton, S.A.Mohideen, M.Morson, M.K.Paine, J.G.Robson, S.Schirmer, P.Urquhart, Z.Zavos.
- 1996-97 Semi Finalists R.W.Stark (c)
- 1998-99 Semi Finalists R.W.Stark (c)
- 1999-00 Semi Finalists R.McLachlan (c)
- 2000-01 Semi Finalists R.McLachlan (c)
- 2020-21 Semi Finalists J.P.Roach (c), H.Ahmed, A.Baruah, D.Bhandari, W.P.Cameron, D.H.Carew, A.Duggal, A.Finkelstein, G.T.Ho, A.Kumanan, M.T.W.Law, M.Nathan (12th Man)
- 2021-22 Qualifying Finalists J.P.Roach (c), T.G.Atallah, Y.Bhambhani, A.Biradar, W.P.Cameron, T.E.Connolly, D.M.Dasanayake, A. Duggal, A.Finkelstein, L.Forrest, A.J.Redman

FIFTH GRADE

- 1975-76 Semi Finalists
- 1976-77 Finalists P.E.James (c)
- 1977-78 Finalists J.D.MacFarlane (c)
- 1981-82 Finalists K.Madden (c)
- 1986-87 Semi Finalists
- 1988-89 Semi Finalists
- 1995-96 PREMIERS R.W.Stark (c), P.B.Searle, C.Neal, C.W.Jameson, S.B.H.Gerber, T.F.Buckett, G.R. Shepherd, P.W.Carson, G.J.Harris, P.Levett, M.Robson, G.A.Clark, M.Hughes.
- 1996-97 Finalists M.R.Sanders (c)
- 2000-01 Finalists D.Quinlin (c)

- 2001-02 Qualifying Finalists R.W.Stark (c), P.W.Carson, G.C.Clowes, N.C.Dornan, M.J.Gregg, G.J.Harris, C.W.Jamison, P.B.Mitchell, M.Plunkett-Cole, R.T.Smith, L.R.Taylor.
- 2002-03 Semi Finalists R.W.Stark (c), N.C.Dornan, R.H.Fleming, S.B.H.Gerber, C.W.Jameson, M.Kulkarni, C.P.Maxwell, P.B.Mitchell, M.Plunkett-Cole, J.G.Robson, L.R.Taylor.
- 2005-06 Semi Finalists P.B.Mitchell (c), H.A.Bachmann, S.B.H.Gerber, J.R.Glenday, P.A.Harris, E.Kargas, C.J.Morris, C.O'Brien, J.G.Robson, D.W.Ross, M.Treuberg.
- 2017-18 Qualifying Finalists A.J.Coleman (c), A.Baruah, A.G.Charlwood, F.P.Geraghty, B.D.Hudson, N.P.Mitris, M.S.Shamas, S.P.Selverajoo, G.Singh, M.P.Rea, R.T.Rubbi, A.Finkelstein (12th man)
- 2018-19 Finalists J.P.Roach (c), D.Bhandari, D.S.Bowcock, D.H.Carew, A.Finkelstein, J.P.Gavan, F.P.Geraghty J.L.Greenberg, J.Hardwicke-Owen, M.T.W.Law, C.D.Williams, R.A.Burinaga (12th Man)
- 2020-21 Semi Finalists C.D.Williams (c), D.S.Bowcock, F.W.Chowdhury, L.Forrest, J.P.Gavan, F.P.Geraghty, K.N.Jayasekera, V.S.Kathikeyan, S.Kaushik, C.Kostopoulos, R.Selvaratnam, B.J.Naper (12th man)
- 2021-22 Finalists D.H.Carew (c), S.Banerjee, D.S.Bowcock, J.R.Brener, B.Coates-Grayson, M.C.Dettman-Campbell, M.Goonaratne, H.D. McCarthy, M.Nathan, D.H.Siu, T.R.Viswasam, W.K.Jameson (12th Man)

POIDEVIN-GRAY SHIELD (UNDER 21'S)

- 1976-77 **PREMIERS** J.G.Robson (c), M.N.Bryce, J.O.Carmichael, S.J.Howard, N.Jansson, P.W.Jourdain, G.Kirkwood, G.F.Lawson, G.R.Livingstone, D.P.Meagher, N.Perger, M.Watt.
- 1981-82 Semi Finalists J.S.Dixon (c), J.M.Baker, D.Dixon, P.Dixon, M.Hamwood, M.Hoy, M.Kilborn, John McLachlan, M.B.Ryan, I.W.Smith, R.W.Stark.
- 2005-06 Finalists J.R.F.Day (c), T.L.W.Cooper, G.W.Dobbie, R.A.Dooley, M.Gowland, S.W.McKay, R.Nikolovski, S.D.Robson, M.C.Sykes, T.van der Gugten, J.Webb, S.J.Crowl (12th Man), S.L.S.Crichton (Sub).
- 2011-12 Quarter Finalists A.J.Robson (c), T.G.Atallah, K.Bascaran, J.J.Dunning, T.D.Gallop, T.A.Jagot, H.G.Nichols, J.P.Roach, C.P.Tremain, C.A.Wakim, N.J.Walker.
- 2019-20 Semi Finalists T.J.Scoble (c) , J.R.K.Attenborough, T.A.Byrnes, B.B.A.Geddes, J.L.Greenberg, V.A.Hreszczuk, H.Kakkireni, V.N.Kashyap, V.K.Saini, S.P.Selverajoo, N.D.Tanner, A.Baruah (12th man), R.Indap (Sub)
- 2021-22 Conference Finalists T.A.Byrnes (c), T.E.Connolly, N.L.Everitt, A.Finkelstein, L.Forrest, M.Goonaratne, T.P.E.Grainger-Balding, J.L.Greenberg, E.C.Jamieson, V.S.Karthikeyan, S.P.Selverajoo, E.G.H.Walker (12th man)

A.W.GREEN SHIELD (UNDER 16'S)

- 2011-12 Finalists T.A.Jagot (c), M.A.Atallah, Z.J.Churchill, O.B.Duffy, J.A.Erickson, G.D.Gillespie, J.Habib, N.D.L.Kellaway, R.B.Lawrence Jnr, N.G.Tsoukalas, J.A.Venianakis, D.O.D.White, S.P.Furlong (sub).
- 2012-13 Quarter Finalists N.G.Tsoukalas (c), D.J.Carr, A.W.Dinclik, S.P.Furlong, T.J.Henry, S.Hoque, R.B.Lawrence Jnr, J.G.Lyras, A.Patel, M.L.Scolari, J.A.Venianakis, D.O.D.White

SYDNEY METROPOLITAN CUP COMPETITION

METROPOLITAN CUP (ENTERED FROM 1998-99)

- 2001-02 Semi Finalists P.Serov (c), V.Bourke, D.J.Dunne, D.M.Kachor, M.Kulkarni, D.A.Little, M.S.Lucas, P.H.Maguire, C.Mampityarachchi, J.Maroulis, I.Ornelis.
- 2005-06 Semi Finalists A.C.Jones (c), M.B.J.Garland, S.Halikas, S.K.Kalagara, M.Kulkarni, M.S.Lucas, M.J.Roucek, P.Serov, J.J.H.Tan, B.D.Tate, N.Weerakkody, H.Sangster (12th Man).
- 2012-13 Qualifying Finalists A.G.Charlwood (c), A.C.Autar, A.C.Jones, J.C.Lupton, T.R.R.Manoosingh, S.A.D.Nguyen, T.G.Perera, L.G.Peters, M.B.Rowe, M.J.Stanton, J.J.H.Tan, S.Hoque (12th Man).
- 2014-15 Semi Finalists M.B.J.Garland (c), M.Ali, L.J.Evans, S.Hoque, R.W.Makin, J.Mohan, T.G.Perera, L.G.Peters, A.L.Ward, A.Xu, E.Zamprogno, G.Araujo (12th Man).
- 2015-16 Semi Finalists M.J.Stanton (c), J.P.Dickens, F.P.Geraghty, O.G.H.Howard, N.R.Janzen, V.Karunasinghe, R.B.Lawrence Jnr, A.Nayak, N.R.A.Senaratha, J.J.H.Tan, A.L.Ward, R.W.Makin (12th Man)
- 2017-18 Finalists J.J.H.Tan (c), K.Agrawal, P.Dhanoa, H.R.Goldsmith, P.J.Hood, O.G.H.Howard, R.W.Makin, A.B.Melnyk, J.A.D.Morgan, P.Sharma, S.R.Shinde, A.Sivarajah.
- 2019-20 **PREMIERS (Minor Premiers)** C.Motalla (c), K.Agrawal, H.Ahmed, N.Balaguruswamy, W.P.Camerson, K.G.Kaber, H.M.Gandhi, O.G.H.Howard, D.M.Karandeniya, P.R.Parmar, H.Remala, D.H.Siu
- 2020-21 **PREMIERS (Minor Premiers)** C.Motalla (c), K.Agrawal, B Coates-Grayson, M.Goonaratne, O.G.H.Howard, D.M.Karandeniya, V.Pulikottil, A.Rajesh, O.E.Sissian-Turnbull, D.H.Siu, W.A.Thorp, A.J.Hughes (12th Man)
- 2021-22 **Semi Finalists** C.Motalla (c), M.I.Ahmed, F.W.Chowdhury, H.M.Gandhi, A.J.Hughes, D.M.Karandeniya, C.A.Manzie, S.Ottavio, J.Pavey, R.C.Penugodu, A. Rajesh, O.E.Sissian-Turnbull, H.F.Tuckfield (Sub)

TIM CREER CUP (ENTERED FROM 2011-12)

- 2011-12 Semi-Finalists A.G.Charlwood (c), R.G.Agar, A.D.Coovre, C.A.de Silva, M.B.J.Garland, B.P.Karmakar, S.Kumar, J.C.Lupton, J.J.H.Tan, T.B.Whitton, N.J.Williams, S.B.Raza (12th Man).
- 2012-13 **PREMIERS** C.A.de Silva (c), G.Araujo, M.J.Brandy, A.D.Coovre, M.B.J.Garland, B.P.Karmakar, K.Kishor, P.H.Maguire, L.G.Peters, S.B.Raza, T.L.Stening, A.Xu (12th Man), J.L.Marsden (Sub).

- 2013-14 Semi Finalists C.A.de Silva (c), C.J.Allister, K.Balasubramaniam, A.Gnyawali, B.P.Karmakar, K.Kishor, R.W.Makin, J.L.Marsden, S.B.Raza, T.L.Stening, A.Xu, A.J.Buckland (12th man).
- 2014-15 Semi Finalists C.A.de Silva (c), R.C.Autar, A.Dhar, J.P.Dickens, O.B.Duffy, M.S.Guerry, O.O.A.Kirk, K.Kishor, D.K.Senarath, N.D.Tanner, A.Tripathi.

INTER-VARSITY (AUSTRALIAN UNIVERSITY CHAMPIONSHIPS)

- 1974-75 **CHAMPIONS** J.B.Martel (c), C.J.Chapman, J.G.Robson, P.E.James, J.P.Barford, S.R.Tait, R.S.March, S.G.Wiblin, C.A.Brown, R.P.Zabell, G.Kirkwood, D.R.Barbour, M.Ray, P.J.Grattan-Smith.
- 1975-76 Finalists J.B.Martel (c), M.N.Bryce, S.G.Campbell, C.J.Chapman, P.G.Deegan, T.Heymet, C.W.Jones, C.P.Kiefel, S.Lockhart, J.G.Robson, G.G.Watson.
- 1986-87 **CHAMPIONS** J.M.Baker (c), J.Abbott, B.Cooper, A.Szabo, J.Martin, S.P.O'Brien, D.Roper, W.McKay, L.Gray, P.Warrington, M.N.Palin, N.Horne, M.Back, J.Orchard.
- 1988-89 **CHAMPIONS** A.C.Shaw (c), P.Sinclair, D.G.Coots, A.Fleming, M.Kovacs, N.Wood, A.White, A.McCallum, T.Grosser, S.Raju, D.Cummins.
- 1990-91 Finalists A.C.Shaw (c), D.Allan, R.Anderson, D.A.Little, M.Lollback, R.McLachlan, S.Rajun, B.Schirmer, S.Schirmer, D.Singer, D.Trafford, R.Wickremasena
- 1995-96 **CHAMPIONS** M.J.Phelps (c), P.W.Carson, D.J.Carson, D.J.Culhane, S.A.Mohideen, M.C.Leahy, P.Levett, P.B.Searle, S.B.H.Gerber, M.W.Hayward, A.Cavill, G.Shanthan
- 2003-04 **CHAMPIONS** C.M.Thomas (c) , S.A.Mohideen, O.M.Zafar, J.R.F.Day, D.L.Mann, D.Mitchell, J.A.Byrne, J.MacCallum, N.Singh, W.E.Sommerville, N.Ball, M.G.Watson.
- 2007-08 Semi Finalists S.W.McKay (c), F.M.Afzal, S.Ali, S.A.Butler, J.A.Byrne, R.A.Dooley, S.Maguire, V.A.Mauric, M.S.Owers, S.Sivapalan, S.J.Towers.
- 2009-10 Finalists Silver Medal R.J.Medley (c), T.G.Atallah, J.R.N.Brown, H.G.Campbell, R.C.Close, S.G.Kostoglou, V.A.Mauric, J.L.McNeil, N.Mostafa, S.Sivapalan, T.A.Yazdani, B.P.Karmakar (12th Man).
- 2010-11 Finalists Silver Medal J.L.McNeil (c), B.E.Aggar, T.G.Atallah, M.Choudhury, L.D.Ford, P.P.Hartig-Franc, J.A.Pepper, A.J.Redman, C.A.Wakim, N.J.Walker, C.S.Wills, N.E.Woellner.
- 2011-12 Bronze Medal J.L.McNeil (c), G.B.Ashmore, T.G.Atallah, D.Ferrera, T.D.Gallop, H.G.Nichols, A.J.Redman, C.P.Tremain, C.A.Wakim, N.J.Walker, N.E.Woellner, A.D.Jenkins (12th Man), P.J.Hood (Manager).
- 2012-13 **CHAMPIONS** C.A.Wakim (c), G.B.Ashmore, T.G.Atallah, M.P.Crowe, D.Ferrara, T.D.Gallop, E.J.Hannah, B.J.McLean, T.B.C.Muthanna, H.G.Nichols, T.S.Rogers, N.J.Walker, T.B.Whitton (Sub).
- 2013-14 **CHAMPIONS** C.A.Wakim (c), T.G.Atallah, T.D.Gallop, M.C.Jones, E.Leten, B.J.McLean, H.C.McLean, H.G.Nichols, J.R.Reid, T.S.Rogers, N.J.Walker, D.K.Senarath (sub), T.C.Wakim (sub).
- 2014-15 Finalists Silver Medal T.G.Atallah (c), M.A.Atallah, J.J.Byrnes, M.Dedes, R.du Plessis, T.D.Gallop, J.Green, N.D.L.Kellaway, A.E.P.May, S.A.McCormick, H.C.McLean, N.J.Walker.
- 2015-16 Finalists Silver Medal M.A.Atallah (c), J.J.Byrnes, M.Dedes, G.T.Ho, S.N.Krishnan, E.Leten, H.F.Stening, J.Mallett, H.C.McLean, A.Ramakrishnan, S.H.Smyth, L.Thorburn.
- 2017-18 **CHAMPIONS** M.A.Atallah (c), J.J.Byrnes, J.Craig-Dobson, T.Garg, L.M.Gibson, J.L.Iliffe, V.N.Kashyap, S.U.Khan, H.B.Pawar, T.J.Scoble, S.H.Smyth, D.O.D.White, S.R.Shinde (Sub)
- 2018-19 Semi Finalists T.J.Scoble (c), S.Bhasin, J.J.Byrnes, T.Garg, S.U.Khan, J.Kitchner, R.Selvaratnam, T.J.N.Martin, R.N.Vadalia, D.O.D.White, W.S.Wolter.

NSW Premier/Sydney Women's Grade Competition

UNSW CRICKET CLUB

- 1975-76 2nd Grade Finalists G.Myers (c), K.Bennett, J.Calcraft, S.Cater, J.Cowan, C.Donohue, V.Ellis, H.Godfrey, P.Grant, A.Medennis, M.Myers, S.Walker, E.Wilkinson.
- 1990-91 4th Grade Semi Finalists
- 2000-01 4th Grade Finalists A.Casamento (c)
- 2001-02 **3rd Grade PREMIERS** J. Miller, A.Martel, J.Skinner, C.Firkin, M.Hone, C.Lees, K.Soo, J.Kinna, G.Connolly, L.Caruso, N.Martel, S.Anderson, J.Kimber.

UNIVERSITIES WOMEN'S CRICKET CLUB (FROM 2002/03)

- 2008-09 1st Grade -Finalists
- 2009-10 2nd Grade Semi Finalists A.Vaughan (c), E.Bath, C.Hodgkinson, S.Issa, W.Maxwell, C.Murray, T.Seymour, J.Still, A.Street, F.Wunsch.
- 2011-12 1st Grade Semi Finalists K.Owen (c), E.Bath, F.Goodwin, H.Laughton, J.Livesey, E.Mifsud, C.Mizzi, C.Murray, A.Parkin, G.Redmayne, A.Vaughan, P.Tulloch (12th Women).
- 2011-12 3rd Grade Semi-Finalists
- 2011-12 Brewer Shield Finalists R.Hebden (c), K.Bubalo, C.Iemma, M.Kay, R.Li, G.Ohlin, G.Puckett, D.Srinivas, O.Toolin, T.Wesson, K.Wong.

- 2012-13 1st Grade Finalists A.J.Blackwell (c), R.L.Haynes, K.Sutherland, E.Burns, S.L.Hungerford, G.Redmayne, C.Mizzi, A.Parkin, E.Mifsud, C.Hodgkinson, M.Gibson, F.Goodwin.
- 2012-13 3rd Grade Qualifying Finalists W.Maxwell (c), K.Murphy, K.Holland, J.Bellamy, K.Brown, C.Birchall, A.Chisholm, B.Lutz, C.Perry, O.Toolin, V.White.
- 2013-14 1st Grade PREMIERS R.L.Haynes (c), K.Owen, G.Redmayne, K.A.Blackwell, A.Parkin, K.Sutherland, E.Mifsud, F.Goodwin, M.S.Norup, S.Miyaji, C.Hodgkinson, B.Lutz, K.Wong (sub).
- 2013-14 1st Grade T20 Finalists R.L.Haynes (c), K.Owen, G.Redmayne, A.Parkin, K.Sutherland, E.Mifsud, F.Goodwin, M.S.Norup, S.Miyaji, R.Li, B.Lutz, S.Katti.
- 2013-14 3rd Grade Semi-Finalists A.Chisholm, (c), W.Maxwell, K.Serena, B.Atkins, S.Farrar, L.M.Lam, K.Murphy, K.Regan, K.Holland, M.Anderson, C.Cushway, L.East, S.Healy.
- 2013-14 3rd Grade T20 Semi-Finalists W.Maxwell (c), A.Chisholm, K.Serena, K.Murphy, K.Regan, K.Holland, V.White, L.Barker, M.Esperon, B.Lutz, S.Miyagi.
- 2013-14 **Brewer Shield PREMIERS –** D.Srinivas (c), J.Christie, S.Liu, M.Jones, M.Darke, A.Sims, Z.Benjamin, N.Gibson, O.Porter, A.McKay, S.Robinson, J.Manchester.
- 2013-14 Brewer Shield T20 PREMIERS D.Srinivas (c), J.Christie, S.Liu, M.Jones, M.Darke, A.Sims, Z.Benjamin, N.Gibson, O.Porter, A.McKay, S.Robinson, J.Manchester.
- 2014-15 First Grade Finalists A.J.Blackwell (c), L.Askew, K.Coppack, M.Gibson, R.L.Haynes, S.Kaukiono, E.Mifsud, M.S.Norup, K.Owen, L.Poulton, G.Redmayne, K.Sutherland.
- 2014-15 **First Grade T20 PREMIERS** A.J.Blackwell (c), R.L.Haynes, D.Kannan, S.Kaukiono, E.Mifsud, M.S.Norup, K.Owen, L.Poulton, G.Redmayne, A.Sims, D.Srinivas, K.Sutherland.
- 2014-15 Second Grade T20 Semi-Finalists R.Hebden (c), K.Coppack, E.Geering, B.Harpley, E.Jackson, L.M.Lam, R.Lambe, R.Li, S.Liu, B.Lutz, C.Perry, O.Toolin.
- 2014-15 Third Grade Semi-Finalists W.Maxwell (c), B.Atkins, A.Chisholm, L.East, K.Holland, L.M.Lam, D.Martin, L.Molden, K.Murphy, K.Regan, K.Serena, F.White.
- 2014-15 Third Grade T20 Semi-Finalists J.Still (c), H.Cantrill, K.Edwards, I.Gavel, S.Healy, J.Moriarty, L.O'Brien, G.Sanderson, A.Satchell, M.Stott, C.Van Schalkwyk, M.Wherry.
- 2014-15 **Brewer Shield PREMIERS –** D.Srinivas (c), Z.Benjamin, J.Christie, M.Darke, N.Gibson, D.Kannan, S.Liu, A.McKay, O.P.Porter, S.Robinson, A.Sims, S.M.Turner.
- 2014-15 **Brewer Shield T20 PREMIERS –** D.Srinivas (c), Z.Benjamin, S.Campbell, J.Christie, M.Darke, N.Gibson, D.Kannan, S.Liu, A.McKay, O.P.Porter, S.Robinson, S.M.Turner.
- 2015-16 First Grade Semi-Finalists G.Redmayne (c), M.Gibson, N.Gibson, R.L.Haynes, R.Hebden, C.Johnston, L.Lam, B.Lutz, E.Mifsud, M.Norup, K.Owen, A.Sims.
- 2015-16 First Grade T20 Finalists G.Redmayne (c), C.Brown, A.Davidson-Richards, B.Harpley, R.Hebden, C.Johnston, E.Mifsud, J.Moriarty, M.Norup, K.Owen, S.Robinson, D.Srinivas.
- 2015-16 Third Grade T20 Semi-Finalists A.Chisholm (c), B.Atkins, Z.Benjamin, D.Brown, S.Healy, R.Hebden, B.Lutz, L.Molden, K.Murphy, L.Osborne, K.Serena.
- 2015-16 **Brewer Shield PREMIERS –** 0.Porter (c), S.Campbell, J.Christie, M.Darke, C.Johnston, D.Kannan, J.Keelan, A.McKay, S.Robinson, D.Srinivas.
- 2015-16 **Brewer Shield T20 PREMIERS –** 0.Porter (c), Z.Benjamin, S.Campbell, J.Christie, M.Darke, K.Grantham, D.Kannan, J.Keelan, A.McKay, S.Robinson, D.Srinivas, S.Turner.
- 2016-17 First Grade Semi Finalists
- 2016-17 First and Second Grade T20 Semi Finalists M.Gibson (c), A.J.Blackwell, M.Darke, N.Gibson, R.Li, B.Lutz, E.Mifsud, K.Owen, O.Porter, G.Redmayne, S.Robinson, D.Srinivas.
- 2017-18 First Grade **PREMIERS** M.Gibson (c), A.J.Blackwell, S.Campbell, M.Darke, A.Day, T.Graves, Q.Jalil, C.Leeson, M.Norup, K.Owen, O.Porter, G.Redmayne.
- 2017-18 Second Grade Finalists Z.Benjamin (c), J.Christie, K.Grantham, Y.Graves, R.Green, E.James, D.Kannan, T.Ling, A.McKay, G.Rae, S.Robinson, A.Sims.
- 2017-18 Third Grade Semi-Finalists T.Ling (c), H.Anderson, S.Bhaskar, A.Blachford, A.Capoor, J.Christie, S.Clark, S.Hegde, G.Lomis-Futeran, J.Meech, G.Rae, J.Tobin.
- 2017-18 First and Second Grade T20 Semi-Finalists M.Darke (c), D.Armstrong, S.Campbell, J.Christie, A.Day, T.Graves, Y.Graves, Q.Jalil, R.Li, M.Norup, K.Owen, O.Porter.
- 2017-18 Third Grade T20 Semi-Finalists T.Ling (c), A.Blachford, A.Capoor, S.Hegde, J.Meech, G.Rae, J.Still, M.Stott, J.Tobin.
- 2018-19 First and Second Grade T20 Semi-Finalists K.Owen (c), D.Armstrong, M.Bank, Z.Benjamin, M.Carr, L.Gordon, S.Hegde, E.James, C.Leeson, R.Li, A.McKay, S.Robinson.

MUNICIPAL AND SHIRES COMPETITION (ENTERED 1951-1973)

CLUB CHAMPIONSHIP

- 1964-65 CLUB CHAMPIONSHIP WINNERS
- 1965-66 CLUB CHAMPIONSHIP WINNERS
- 1966-67 CLUB CHAMPIONSHIP WINNERS
- 1967-68 CLUB CHAMPIONSHIP WINNERS
- 1968-69 CLUB CHAMPIONSHIP WINNERS
- 1970-71 CLUB CHAMPIONSHIP WINNERS

1971-72 CLUB CHAMPIONSHIP WINNERS

A DIVISION

- 1962-63 Semi Finalists Prof. J.H.M.Salmon (c)
- 1963-64 Semi Finalists J.A.Chegwyn (c)
- 1964-65 **PREMIERS -** J.A.Chegwyn (c), J.Mck.Middleton (vc), B.G.Andrews, D.C.Clark, R.G.Ballantyne, K.Daly, G.M.Garland, J.Piggott, G.Sylvester, M.J.Reidy, P.A.Ward.
- 1965-66 **PREMIERS -** J.A.Chegwyn (c), J.McK Middleton (vc), B.G.Andrews, H.C.Bundy, D.C.Clark, K.Daly, G.M.Garland, M.Gosling, I.Lowe, J.Pigott, G.Sylvester, M.J.Reidy.
- 1966-67 Semi Finalists J.A.Chegwyn (c)
- 1967-68 **PREMIERS -** H.C.Bundy (c), J.E.Pratley (vc), B.G.Andrews, R.G.Ballantyne, J.N.Healey, H.Herbert, R.S.J.Levi, I.Lowe, P.J.McEarchran, J.Mck.Middleton, D.E.Wills, P.C.Emery (12th man).
- 1968-69 Finalists J.E.Pratley (c)
- 1969-70 Finalists J.E.Pratley (c)
- 1970-71 **PREMIERS -** J.E.Pratley (c), G.M.Garland (vc), G.J.Cole, B.R.Cos, A.E.Dietsch, P.A.Heaney, J.B.Martel, Z.Pirjevec, R.W.D.Robertson, G.G.Robinson, D.G.Smith.
- 1971-72 **PREMIERS** G.M.Garland (c), A.E.Dietsch (vc), G.J.Cole, B.R.Cos, P.A.Heaney, J.B.Martel, G.A.N.Preston, C.A.P.Samerasekera, A.J.Taylor, P.Whalen, D.E.Wills, H.W.Hopkins, R.W.D.Robertson, G.G.Robinson.
- 1972-73 Semi Finalists G.M.Garland (c)

B Division

- 1952-53 Semi Finalists
- 1963-64 **PREMIERS -** H.C.Bundy (c), T.D.Creer (vc), R.G.Ballantyne, R.Bayfield, D.C.Clark, J.Hollington, I.Lowe, F.Martin, I.Potter , G.Sylvester, R.W.Smith, C.Relton (12th man).
- 1964-65 Semi Finalists H.C.Bundy ©
- 1966-67 **PREMIERS -** R.W.Lucas ©, P.J.Schofield, C.H.Barrington, R.Bayfield, A.Bishop, G.J.Cole, D.T.Lacey, D.Pocock, A.J.Taylor, R.A.Turner, D.E.Wills.
- 1967-68 **PREMIERS -** R.W.Lucas (c), P.J.Schofield (vc), C.H.Barrington, D.Brady, R.Bayfield, G.J.Cole, J.Piggott, C.Relton, A.J.Taylor, A.R.Turner, P.A.Ward.

C DIVISION

- 1964-65 Semi Finalists J. Tainsh (c)
- 1971-72 Semi Finalists A.Epstein (c)
- 1972-73 Semi Finalists A.Epstein (c)

D DIVISION

1986-87 **PREMIERS (One Day Competition)** - D.J.Bell (c), D.Hughes, J.Hughes, P.Bush, S.Bell, M.Howe, D.Joseph, G.Morgan, D.Graham, J.Warrington, D.Fitzsimmons.

MOORE PARK

- 1990-91 NSW Catholic Cricket Assn 1st Grade Finalists M.Phillips (c)
- 1990-91 NSW Catholic Cricket Assn 3rd Grade Semi Finalists
- 1991-92 NSW Catholic Cricket Assn 3rd Grade PREMIERS A.Burgess (c)
- 1991-92 NSW Catholic Cricket Assn 2nd Grade Semi Finalists M.Phillips (c)
- 1992-93 Randwick Catholic Youth Movement Comp 3rd Grade PREMIERS A.Sachs (c), A.Burgess, S.Fenton, A.C.Jones, L.Joseph, S.Joseph, T.Lynch, N.Mistry, M.Perkins, G.Sendall, R.Sirimanne, A.Wunsch, A.Webster.
- 1994-95 **MP&SECA 3rd Grade PREMIERS** A.C.Jones (c), W.Campion, A.Cavill, N.Conolly, P.Cranmer, A.Greenhill, A.Linsday, C.Neal, M.Plunkett-Cole, R.Wickremasena, A.Wunsch.
- 1995-96 MP&SECA 1st Grade Semi Finalists A.C.Jones (c)
- 1998-99 MP&SECA 5th Grade Finalists R.Ward (c)
- 1999-00 MP&SECA 2nd Grade Semi Finalists R.Ward (c)



LEFT: 5th Grade form a barefoot circle with Sydney in honour of Aboriginal heritage and Naidoc week..

1st GRADE CAPS

Cap 1	Name GM Garland	Debut 73.74	Cap 94	Name MH Carmichael	Debut	Cap 167	Name SW McKay	Debut 07.08
1 2	GM Garland LG Cupper	73-74 73-74	84 85	MH Carmichael S Debello	88-89 88-89	167 168	SW McKay SL Crichton	07-08 07-08
3	BG Andrews	73-74 73-74	86	S Price	88-89	169	W Lindsay	07-08
4	VE Carvalho	73-74	87	DG Coots	89-90	170	BS Dean	08-09
5	JN Cutler	73-74	88	M Boyer	89-90	171	BJ Small	08-09
6	AE Dietsch	73-74	89	A McCallum	89-90	172	AJ Robson	08-09
7	PJ Grattan-Smith	73-74	90	G Breusch	90-91	173	RT Lyons	08-09
8	AJ Jacobs	73-74	91	M Crawley	90-91	174	BP Wakim	08-09
9	AS Johnston	73-74	92	MJ Slater	90-91	175	JL McNeil	08-09
10	RC Mansfield	73-74	93	D Trafford	90-91	176	CD Stewart	08-09
11	JB Martel	73-74	94	JC Young	91-92	177	JA Henry	09-10
12	CW Meredith	73-74	95	J Horley	91-92	178	DG Dawson	09-10
13	JM Middleton	73-74	96	D Downing	91-92	179	BJ Hutchison	09-10
14	PG Noble	73-74	97	MW Hayward	91-92	180	CE Matthews	09-10
15	DT Pratt	73-74	98	D Carroll	92-93	181	ANJ Day	09-10
16 17	MG Pullen	73-74	99 100	MJ Phelps	92-93	182	NJ Walker	10-11
18	M Ray RWD Robertson	73-74 73-74	100	DJA Gainsford SA Norbury	92-93 93-94	183 184	LA Talay CP Tremain	10-11 10-11
19	GG Robinson	73-74	102	S Herzberg	94-95	185	CA Wakim	10-11
20	AJ Taylor	73-74 73-74	102	MD Mullen	94-95	186	JA Byrne	10-11
21	PJ Tonkin	73-74	103	DJ Carson	94-95	187	TP Colley	10-11
22	S Van der Sluys	73-74	105	WR Saunders	94-95	188	GW Clarence	11-12
23	PW Watkins	73-74	106	BPJ Nott	94-95	189	PW Molinari	11-12
24	GG Watson	73-74	107	AW Johnson	95-96	190	MD Birrell	11-12
25	CJ Chapman	74-75	108	G Hackney	96-97	191	TS Rogers	12-13
26	G Kirkwood	74-75	109	B Schirmer	96-97	192	RW Banham	12-13
27	JE Pym	74-75	110	TF Buckett	96-97	193	TBC Muthanna	12-13
28	RE Pym	74-75	111	P Urquhart	96-97	194	MT Reed	12-13
29	JG Robson	74-75	112	HPE Nott	96-97	195	SB Keshar	12-13
30	IE Smith	74-75	113	SA Mohideen	96-97	196	GD Whichello	12-13
31	PJ Burnett	74-75	114	DJ Stephen	96-97	197	TA Jagot	12-13
32	WJ Rogers	75-76	115	GS Milliken	97-98	198	JA Venianakis	12-13
33	AH Wijeratne	75-76	116	IDK Salisbury	97-98	199	SE McCann	13-14
34	CW Jones	75-76	117	PW Carson	97-98	200	R du Plessis	13-14
35 36	MK Grave PG Deegan	75-76 75-76	118 119	M Morson P Chin	97-98 98-99	201 202	TG Atallah LWP Wells	13-14 13-14
36 37	GF Lawson	76-77	120	RMK Hamman	98-99	202	TM Skelly	13-14
38	J O'Brien	76-77 76-77	121	MR Elliott	98-99	204	MA Atallah	13-14
39	M Watt	76-77	122	DCH Heysen	98-99	205	JJ Connolly	14-15
40	SG Campbell	76-77	123	TJ Hoare	98-99	206	JM Turner	14-15
41	GR Livingstone	76-77	124	AM Neilan	98-99	207	AJ Redman	14-15
42	P Tout	77-78	125	TD Cox	98-99	208	DR Morton	14-15
43	N Perger	77-78	126	DP Dermody	98-99	209	JJ Byrnes	14-15
44	N Jansson	78-79	127	PB Searle	98-99	210	RH Patel	14-15
45	J Sands	78-79	128	TS Richardson	99-00	211	DOD White	14-15
46	TL Buddin	79-80	129	D Langford-Smith	99-00	212	SK Thanabalasingam	14-15
47	JS Dixon	79-80	130	DT Christian	99-00	213	BJ McLean	15-16
48	CM Hanger	79-80	131	D Bhandari	99-00	214	JM Bennett	15-16
49 50	B Handley DP Meagher	79-80 80-81	132 133	A Lamb	99-00 00-01	215 216	AM Ali	15-16 15-16
50 51	M Hamwood	81-82	133	CJ Adams SA Bray	00-01	216	R Rizwan HC McLean	15-16
52	C Deegan	81-82	135	BM Day	01-02	218	BM Irving-Holliday	15-16
53	JM Baker	82-83	136	K Danenbergsons	01-02	219	LR Maladay	15-16
54	A Dillon	82-83	137	LD Sutton	01-02	220	FWA Ruffell	15-16
55	M Hoy	82-83	138	MG Watson	01-02	221	RS Patel	16-17
56	M Kilborn	82-83	139	J Bedi	01-02	222	BA Chaplin	16-17
57	RS March	82-83	140	GS McDonald	01-02	223	GT Ho	16-17
58	W Hetherington	82-83	141	EJW Zehner	01-02	224	CS Jackson	16-17
59	I Kellaway	82-83	142	AP Langdon	01-02	225	MR Gilkes	17-18
60	P Bishell	83-84	143	BS Cox	02-03	226	JAL Scriven	17-18
61	DR Pringle	83-84	144	MW O'Connor	02-03	227	SU Khan	17-18
62 63	S Keers PW Jourdain	83-84 83-84	145 146	MC Leahy MW Creed	02-03 03-04	228 229	NJ Selman AEC Dahl	17-18 17-18
63 64	B Everett	83-84 83-84	146 147	JRF Dav	03-04 03-04	229	TJ Scoble	17-18 17-18
65	P Dodd	84-85	147	RS Ferley	03-04	230 231	A Patel	17-16 17-18
66	GA Clark	84-85	149	CM Thomas	03-04	232	JD Fernandopulle	17-18
67	M Back	85-86	150	OM Zafar	03-04	233	ND Tanner	17-18
68	DJ Gallop	85-86	151	C Brown	04-05	234	VA Hreszczuk	18-19
69	G Eades	85-86	152	TE Lang	04-05	235	HC Brook	18-19
70	AD Pratt	85-86	153	TLW Cooper	04-05	236	T Islam	18-19
71	G Holt	86-87	154	GW Dobbie	04-05	237	TA Byrnes	18-19
72	MB Ryan	86-87	155	AD Jeffrey	05-06	238	WS Wolter	18-19
73	PW Godber	87-88	156	MC Sykes	05-06	239	CR Brown	18-19
74	Adrian White	87-88	157	SD Robson	05-06	240	VN Kashyap	18-19
75	E Robb	87-88	158	GP Smith	06-07	241	JRK Attenborough	19-20
76	PL Scolari	87-88	159	T van der Gugten	06-07	242	RN Vadalia	19-20
77 70	NC Dornan	87-88	160	S Lane	06-07	243	DMR Bloomfield	19-20
78 70	PW Trimble	87-88 97-99	161	M Gowland	06-07	244	T Rahman	19-20
79 80	APR Clements	87-88 88-89	162 163	R Nikolovski	06-07 07-08	245	MGK Burgess	19-20 19-20
80 81	M Kovacs AC Shaw	88-89	163 164	MZ Mag HMJ Le Lievre	07-08 07-08	246 247	H Kakkireni WJ Calov	19-20
82	A Cane	88-89	165	RJ Medley	07-08	247	BBA Geddes	19-20
83	W Faulkner	88-89	166	J Webb	07-08	249	SP Selverajoo	19-20
		55 55	.00		31 00	0	5. CCOrajoo	.0 20

Сар	Name	Debut	Сар	Name	Debut	Сар	Name	Debut
250	SU Hassan	20-21	255	K Padmanabhan	21-22	260	BGF Green	22-23
251	AJ Isherwood	20-21	256	RJ Meppem	21-22	261	BA Creer	22-23
252	CJ Richards	20-21	257	TPE Grainger-Balding	21-22	262	AM Crofts	22-23
253	EC Jamieson	20-21	258	AT Drew	22-23	263	JL Greenberg	22-23
254	NL Everitt	20-21	259	LR Hawksworth	22-23		_	

1ST GRADE CAPS (LIMITED OVERS)

ap	Name	Debut	Сар	Name	Debut	Сар	Name	Debut
•	GM Garland	73-74	19	M Kilborn	94-95	87	CE Matthews	09-10
	M Ray	73-74	20	MD Mullen	94-95	88	ANJ Day	09-10
	AS Johnston	73-74	21	BPJ Nott	94-95	89	JL McNeil	09-10
	JB Martel	73-74	22	WR Saunders	94-95	90	AJ Robson	10-11
	DT Pratt	73-74	23	AW Johnson	95-96	91	NJ Walker	10-11
	LG Cupper	73-74	24	DJ Carson	95-96	92	LA Talay	10-11
	RWD Robertson	73-74	25	B Schirmer	95-96	93	CP Tremain	10-11
	PG Noble	73-74	26	TF Buckett	96-97	94	JA Byrne	10-11
	PJ Tonkin	73-74	27	G Hackney	96-97	95	CA Wakim	10-11
	PJ Grattan-Smith	73-74	28	SA Mohideen	96-97	96	MD Birrell	11-12
	S Van der Sluys	73-74	29	P Urquhart	96-97	97	GW Clarence	11-12
	JE Sheens	73-74	30	GS Milliken	97-98	98	BP Wakim	11-12
	RC Mansfield	73-74	31	HPE Nott	97-98	99	PW Molinari	11-12
	PW Watkins	73-74	32		97-98	100		12-13
				IDK Salisbury			TS Rogers	
	GG Watson	73-74	33	DJ Stephen	97-98	101	MT Reed	12-13
	JE Pym	74-75	34	TD Cox	98-99	102	RW Banham	12-13
	RE Pym	74-75	35	RMK Hamman	98-99	103	SB Keshar	12-13
	PJ Burnett	74-75	36	TJ Hoare	98-99	104	GD Whichello	12-13
	CJ Chapman	74-75	37	PB Searle	98-99	105	LWP Wells	13-14
	CA Brown	74-75	38	MR Elliott	99-00	106	TA Jagot	13-14
	JG Robson	74-75	39	DCH Heysen	99-00	107	TM Skelly	13-14
	JE Ingleson	74-75	40	D Langford-Smith	99-00	108	MA Atallah	13-14
	CW Jones			•		100		14-15
		75-76	41	AM Neilan	99-00		R du Plessis	
	WJ Rogers	75-76	42	TS Richardson	99-00	110	JM Turner	14-15
	G Kirkwood	75-76	43	CJ Adams	00-01	111	JJ Connolly	14-15
	JM Baker	85-86	44	D Bhandari	00-01	112	RH Patel	14-15
	DP Meagher	85-86	45	DT Christian	00-01	113	DOD White	14-15
	PW Jourdain	85-86	46	DP Dermody	00-01	114	DR Morton	14-15
	G Eades	85-86	47	A Lamb	00-01	115	BJ McLean	15-16
	GF Lawson	85-86	48	J Bedi	01-02	116	JM Bennett	15-16
	JS Dixon	85-86	49	K Danenbergsons	01-02	117	AM Ali	15-16
	GA Clark	85-86	50		01-02	118	LR Maladay	16-17
				BM Day			,	
	M Back	85-86	51	LD Sutton	01-02	119	HC McLean	16-17
	S Keers	85-86	52	MG Watson	01-02	120	TG Atallah	16-17
	AD Pratt	85-86	53	EJW Zehner	01-02	121	JJ Byrnes	16-17
	DJ Gallop	85-86	54	BS Cox	02-03	122	BM Irving-Holliday	16-17
	J Large	85-86	55	MW O'Connor	02-03	123	MR Gilkes	17-18
	Patrick Crammond	85-86	56	MW Creed	03-04	124	JAL Scriven	17-18
	G Holt	85-86	57	JRF Day	03-04	125	SU Khan	17-18
	M Delgigante	85-86	58	RS Ferley	03-04	126	NJ Selman	17-18
	PL Scolari	85-86	59	CM Thomas	03-04	127	JD Fernandopulle	17-18
	GR Livingstone	86-87	60	OM Zafar	03-04	128	JA Venianakis	17-18
	MB Ryan	86-86	61	C Brown	04-05	129	VA Hreszczuk	18-19
	N Horne	86-87	62	TE Lang	04-05	130	CS Jackson	18-19
	PW Godber	87-88	63	AP Langdon	04-05	131	ND Tanner	18-19
	E Robb	87-88	64	AD Jeffrey	05-06	132	SK Thanabalasingam	18-19
	AC Shaw	87-88	65	MC Sykes	05-06	133	HC Brook	18-19
	Adrian White	87-88	66	TLW Cooper	05-06	134	T Islam	18-19
	PW Trimble	87-88	67	SD Robson	05-06	135	WS Wolter	18-19
	MH Carmichael	87-88	68	GP Smith	06-07	136	TA Byrnes	18-19
	GF Lawson	92-93	69		06-07	137	TJ Scoble	18-19
				T van der Gugten				
	JS Dixon	92-93	70	S Lane	06-07	138	JRK Attenborough	19-20
	M Back	92-93	71	M Gowland	06-07	139	VN Kashyap	19-20
	M Boyer	92-93	72	R Nikolovski	07-08	140	MGK Burgess	19-20
	DG Coots	92-93	73	MZ Mag	07-08	141	H Kakkireni	19-20
	DJ Gallop	92-93	74	HMJ Le Lievre	07-08	142	BBA Geddes	19-20
	MW Hayward	92-93	75	RJ Medley	07-08	143	SU Hassan	20-21
	J Horley	92-93	76	W Lindsay	08-09	144	AJ Isherwood	20-21
	M Kovacs	92-93	77	BS Dean	08-09	145	CJ Richards	20-21
	MJ Phelps	92-93	78 	SL Crichton	08-09	146	SP Selverajoo	20-21
	JG Robson	92-93	79	BJ Small	08-09	147	DMR Bloomfield	20-21
	MJ Slater	92-93	80	J Webb	08-09	148	EC Jamieson	20-21
	D Trafford	92-93	81	SW McKay	08-09	149	TPE Grainger-Balding	22-23
	JC Young	92-93	82	RT Lyons	08-09	150	RJ Meppem	22-23
	G Breusch	93-94	83	JA Henry	09-10	151	K Padmanabhan	22-23
	SA Norbury	93-94	84	DG Dawson	09-10	152	BGF Green	22-23
	AD Pratt S Herzberg	93-94 94-95	85	BJ Hutchison	09-10	153	WJ Calov	22-23
			86	CD Stewart	09-10	154	AM Crofts	22-23

1ST GRADE CAPS (TWENTY 20)

Сар	Players	Debut	Сар	Players	Debut	Сар	Players	Debut
1	TE Lang	08-09	33	PW Molinari	11-12	65	SU Khan	17-18
2	MW O'Connor	08-09	34	GW Clarence	11-12	66	AEC Dahl	17-18
3	BS Dean	08-09	35	JRF Day	12-13	67	A Patel	17-18
4	SL Crichton	08-09	36	TS Rogers	12-13	68	HC Brook	18-19
5	W Lindsay	08-09	37	RW Banham	12-13	69	MR Gilkes	18-19
6	SW McKay	08-09	38	BP Wakim	12-13	70	T Islam	18-19
7	R Nikolovski	08-09	39	MT Reed	12-13	71	TA Byrnes	18-19
8	SJ Towers	08-09	40	LWP Wells	13-14	72	TJ Scoble	18-19
9	BJ Small	08-09	41	R du Plessis	13-14	73	ND Tanner	18-19
10	RT Lyons	08-09	42	TG Atallah	13-14	74	WS Wolter	19-20
11	J Webb	08-09	43	JA Venianakis	13-14	75	RN Vadalia	19-20
12	MW Creed	08-09	44	TM Skelly	13-14	76	VA Hreszczuk	19-20
13	SD Gilmour	08-09	45	TA Jagot	13-14	77	DMR Bloomfield	19-20
14	M Gowland	08-09	46	MA Atallah	14-15	78	MGK Burgess	19-20
15	T van der Gugten	08-09	47	JJ Connolly	14-15	79	JD Fernandopulle	19-20
16	HMJ Le Lievre	08-09	48	JM Turner	14-15	80	VN Kashyap	19-20
17	DG Dawson	09-10	49	RH Patel	14-15	81	JRK Attenborough	19-20
18	JA Henry	09-10	50	SK Thanabalasingam	14-15	82	WJ Calov	19-20
19	BJ Hutchison	09-10	51	JJ Byrnes	14-15	83	SU Hassan	20-21
20	CD Stewart	09-10	52	DR Morton	14-15	84	AJ Isherwood	20-21
21	EJW Zehner	09-10	53	JM Bennett	15-16	85	SP Selverajoo	20-21
22	CE Matthews	09-10	54	AM Ali	15-16	86	DT Christian	20-21
23	ANJ Day	09-10	55	BJ McLean	15-16	87	EC Jamieson	20-21
24	CA Wakim	10-11	56	HC McLean	15-16	88	K Padmanabhan	21-22
25	JA Byrne	10-11	57	BM Irving-Holliday	15-16	89	RJ Meppem	21-22
26	JL McNeil	10-11	58	RS Patel	16-17	90	TPE Grainger-Balding	21-22
27	AJ Robson	10-11	59	BA Chaplin	16-17	91	LR Hawksworth	22-23
28	LA Talay	10-11	60	LR Maladay	16-17	92	DT Drew	22-23
29	CP Tremain	10-11	61	DOD White	16-17	94	BGF Green	22-23
30	TP Colley	10-11	62	GT Ho	16-17	93	BA Creer	22-23
31	NJ Walker	10-11	63	NJ Selman	17-18			
32	MD Birrell	11-12	64	JAL Scriven	17-18			



PRESIDENTS REPORT

Not our best season.

Performance regressed this year in most grades. The major highlight was First Grade qualifying second in First Grade Limited Over (50 over) competition. Sadly, we lost the semi against Sydney Uni from a strong position and that was that.

The table below summarises our performance over past few years. After a significant improvement last year, we reverted to previous levels.

UNSWCC PERFORMANCE BY SEASON

Grade	2020-21	2021-22	2022-23
1st Grade	15	9	8
2nd Grade	12	11	17
3rd Grade	9	4	11
4th Grade	4	6	13
5th Grade	3	2	16
Metro Cup	1 *	6	
FGLO	15	NA	4 #
Kingsgrove T20 Cup (Sixers Conf/Conf finals/Overall)	4/1/2 *	4/2/3	9/-/18
PGs (Sixers Conf/Conf finals/Overall)	10	3	10/-/20
A.W. Green Shield	11	14	20
Club Championship placing	12	6	15
Club Championship points	975	1142	817
Club Championship points change (total points)	203	167	-325
Club Championship points change (%)	26%	17%	-28%
# 2022/23 Finals Serie	es		
* Prior year titles		•	



Regrettably I was not much help, as work commitments with Racing Victoria saw me move to Melbourne in the pre-season. My main role during the year was to continue negotiating a settlement with UNSW over our progressive loss of grounds. Discussions are still ongoing.

Off the field, we navigated our first season without David Phillips North, now home of the NSW Waratahs. David Phillips South remained our First Grade ground, with lower grades across Cahill Park and Alexandria Park.

Our thanks again to St George DCC President **Kevin Greene** for his assistance with securing Cahill. My thanks also to all the people who did the real work during the year:

- Our Head Coach, Ben Preece and his team including assistant coaches Sutha
 Thanabalasingham and Terry Howes, batting coach Mark "Sparky" O'Neill and spin coach
 and former Bee Steven Herzberg. Plus Practice Co-ordinators Chai Motalla and Darren Sue;
- Our on-field captains, Brandon McLean, Aaron Crofts, Sam Edwards, Charles Williams, Chai Motalla, Oscar Howard & Hugo Tuckfield, Jack Attenborough and Hayden McCarthy;
- Our social and spirit captain, Mitch Law;
- Our cricket committee including Glen Greenberg and Tim Stewart;
- Our match day officials, including scorers Janelle Carew, Glen Greenberg, Peter Calov, Thomas Siu and Damian McCarthy;
- Our photographer, Saturday Sledger and SCA Delegate, the evergreen John "Rattler" Lupton;
- Our comms team Mitch Law, Jamie Pavey and Will Calov;
- Our Administrator, David Jebb, who wrangled grounds, grants and many other things with his
 usual skill;

- Our spiritual leader, Geoff "Henry" Lawson;
- The Club Committee, including **Matt Sanders**, "Springer" Scolari, Glen Greenberg and gear manager Charles Williams;
- The secret army behind this Annual Report, including stats man Chris Ward and Life Member Paul Serov;
- Our major benefactor Mike Gregg, who continues to provide an extraordinary level of support to the club, helping our Treasurer, Vice President and President sleep much more easily at night;
- Lastly, the great **Darren Sue**, who once again was club secretary, trials co-ordinator, practice co-ordinator, fee collector, head statistician, Annual Report wrangler, and the guy without whom the club would not function. We are in awe of his contribution.

In closing, we have gone from 3 great grounds to one in a 5-7 year period which has been very difficult logistically and emotionally. Many sleep-interrupted nights. Hopefully we can get our financial settlement and move on.

Andrew Jones President




ABOVE: Clubman of the Year **Chai Motalla** pictured with Dan Christian (L) and Tim Stewart (R). Chai's contributions to the club as a lower grade captain and a go to man whenever help is needed was duly recognised....Photo taken by: John Lupton

COMMERCIAL & FINANCE REPORT

It is with pleasure that I present the 2022/2023 Treasurer's Report.

The club this year has showed an operating loss of \$58,553 but please note that this was after a reimbursement from our supporters via our Foundation Account of \$109,163 last year which caused a profit in 2022 of \$82,217. Please also note \$18,377 booked to income is yet to be paid across, hence the trade debtor figure of \$18,377 in the balance sheet. We are still waiting on the 2023 funding from ARC which has not yet been determined (last year \$11,000 per year). Once again, a significant amount has been invested in coaching this year with a view to getting good results on the field and player development.

Fees income is upon last year due to discounted fees due to the shorter 2022 Covid effected season and preseason. We continue to try to keep these down wherever possible but also have to balance the books as best we can. Again thanks to our supporters including our Foundation contributors, sponsors and players.



In terms of our balance sheet, we have approximately \$68,000 sitting in bank accounts with approximately \$1.2k owed to creditors.

I would like to thank the support of our major sponsor Run With The Pak Pty Ltd (Mellick Wealth Management), also to the following supporters for giving goods, services & support, which also can never be under valued:

- The Doncaster Hotel;
- ASB Branded Merchandise (player pack);
- JP Gavan Cricket:
- Kachink Communications / Kurly Wurly Bar (Graphic design and stationary)
- · Total Physiotherapy and;
- Touchpoint Chiropractic.

As always, ("copy, paste, rinse & repeat"!!!!) thank you to **Darren "Suey" Sue** for his efforts in chasing subs and forwarding on invoices for payment. **Matt Sanders** also has been a huge help this year with the finances as always. These guys do a mountain of work in assisting me for which I am very grateful.

Thank you to **Andrew Jones** and the hardworking Committee whose contributions to the club can never be underestimated.

Finally, thank you to my team at Tribel Accountants for the work they have put in to keep the accounts, GST and invoicing up to date.

PETER SCOLARI
HONORARY TREASURER

FINANCIAL STATEMENTS

Annual Report

University of NSW Cricket Club Inc ABN 78 871 486 714 For the year ended 30 June 2023

Pregured by Tribel Accountants and Business Advisors Pty Ltd.

Contents

- 3 Income Statement
- 5 Balance Sheet
- 6 Notes to the Financial Statements.
- 9 Appropriation Statement



Income Statement

University of NSW Cricket Club Inc For the year ended 30 June 2023

	2923	MOTES	3022
Income			
Annual Dinnet	(249)		5,008
CA Grant Income	23,207		13,004
CNSW Coaching	20,265		20,675
CNSW General	21,877		21,340
Fees Income	34,464		25,255
Golf Day	*		1,640
Reimbursement Foundation Account	50,000		109,361
UNSWSER			22,000
Total Income	149,564		218,015
Other Income			
Other Revenue			1,000
Sponsorship income	4,545		5,545
Total Other Income	4,545		6,545
Total Income	154,110		224,561
Expenses			
Administration Costs	30,534		24,834
Administrator Fres			4,995
Australian Universities Cup	412		565
Red debts	4		11,000
Balls & Gear	15,051		39,331
Bank Charges	329		
Bank Merchant Fees.	273		347
Cantron Expenses	859		-
Coaching	54,374		46,566
Computer Expenses	182		340
Ground Hine	41,548		2,508
Insurance	2,366		500
Metro Cup Fees	856		902
Net Hire	8,208		5,454
Overseus Player	3,800		
Plant Purchases	2,135		
Practice Co-Ordinator	3,880		6,970
Repairs & Maintenance	9,490		
Scorer	3,668		2,866
Scoring			400
Social Wight	396		366
Subscriptions	576		583
Sundry Expenses (455)			455
Trial	-		345

	2623	NOTES	2013
Uniquires	LUS		1,595
Total Expenses	212,663		141,743
Profit/(Loss) before Taxation	(56,554)	-	62,818
Net Profit After Tax	(58,554)	-	82,838
Net Profit After Dividends Paid	(58,554)	3	62,616

Balance Sheet

University of NSW Cricket Club Inc As at 30 June 2023

5.85.9C.FG-Z451.8 (G/85CH) 	30 AN 2023	NOTES	30 JUN 2022
Assets			
Current Assets			
Cheque Account 16886015	6,590		68,103
Online Saver 10902433			5,554
Trade Debtors	18,378		50,000
Umi of NSW CC Inc Account	61,583		
Total Current Assets	84,551		143,657
Non-Current Assets			
Property, plant and equipment	635	3	635
Total Non-Current Assets	635		635
Total Assets	87,185		144,291
Liabilities			0.000
Current Liabilities			
GST Account	(5,(75)		2,437
Sundry Creditors	10,060		-
Trade Creditors	1,199		1,899
Total Current Liabilities	5,784		4,336
Total Liabilities	5,784		4,336
Net Assets	81,401		139,855
Equity			
Retained Earnings	81,401		139,955
Total Equity	81,401		139,955

Cash and Cash Equivalents

Cash and cash equivalents include cash on hand, deposits held on call with banks, other short-term highly liquid investments with original maturities of three months or less, and bank overdrafts.

Revenue Recognition

Revenue from the sale of goods is recognised upon the delivery of goods to customers. Revenue from the rendering of services is recognised upon the delivery of the services to customers, flevenue from commissions is recognised upon delivery of services to customers. Revenue from interest is recognised using the effective interest rate method.

All revenue is stated net of the amount of goods and services tax (GST).

Goods and Services Tax

Transactions are recognised net of SST, except where the amount of SST incurred is not recoverable from the Australian Taxation Office (ATO).

Not evailities and payables are stated inclusive of the amount of GST receivable or payable. The net amount of GST recoverable from, or payable to, the ATD is included with other receivables or payables in the balance sheet.

	2000	360
2. Receivables		
Current		
Trade Debtors	14374	50,000
Total Current	18,376	50,000
Total Receivables	18,379	50,000
	263	300
3. Property Plant and Equipment		
Furt and Equipment		
Plant and equipment at cost	605	439
Sotal Plant and Equipment	401	600
Total Property Plant and Equipment	405	635
	368	382
4. Cash & Cash Equivalents	2007	
Bank Accounts		
Online Saver 2019/04/00	9.5	1,354
Chesper Account 20880013	6,396	86,103
Total Bank Accounts	4,340	90,467
Notal Caids & Cash Equivalents	5,390	90,867
	3421	360
5. Payables		-
Current		

	жи	3100
Sundry Credition	20,046	
Trade Decilions	1,196	1,890
Total Current	11,259	1,896
Total Payables	11,299	1,890

Notes to the Financial Statements

University of NSW Cricket Club Inc For the year ended 30 June 2023

1. Statement of Significant Accounting Policies

The directors have determined that the company is not a reporting withly and accordingly, this financial report is a special purpose report prepared for the sole gurpose of distributing a financial report to members and must not be used for any other purpose. The directors have determined that the accounting pulsoes adopted are appropriate to meet the needs of the receiver.

The financial report has been prepared on an accrual basis and under the historical cost convention, except for certain assets, which, as noted, have been written down to fair value as a result of impairment. Unless otherwise stated, the accounting policies adupted are consistent with those of the prior year.

The accounting policies that have been adopted in the preparation of the statements are as follows:

Income Tay

The income tax expense for the year comprises current income tax expense. The company does not apply deferred tax. Current income tax expense charged to the profit or toos is the tax payable or taxable income calculated using applicable income tax rates enacted, or substantially enacted, as at 30 June 2022. Current tax liabilities are therefore measured at the amounts expected to be paid to the relevant taxation authority.

Inventories

Inventories are carried at the lower of cost or net realisable value. Cost is based on the first on, first out method and includes expenditure incurred in acquiring the inventories and bringing them to the existing condition and location.

Property, Plant and Equipment

Property, plant and equipment is initially recorded at the cost of acquirition or fair value less, if applicable, any accumulated depreciation and impairment looses. Plant and equipment that has been contributed at no cost, or far nominal cost, is valued and recognised at the fair value of the asset at the date it is acquired. The plant and equipment is reviewed annually by directors to excuse that the carrying amount is not in excess of the recoverable amount from these ascets. The recoverable amount is anosced on the basis of the expected net cash flows that will be received from the utilisation of the assets and the subsequent disposal. The expected net cash flows have been discounted to their present values in estimating recoverable amounts.

Freehold land and buildings are measured at their fair value, based on periodic, but at least triennial, valuations by independent external valuers, less subsequent depreciation for buildings.

increases in the carrying amount of land and buildings arising on revaluation are credited in equity to a revaluation surplus. Decreases against previous increases of the same asset are charged against fair value reserves in equity. All other decreases are charged to profit or loss.

Any accumulated depreciation at the date of revaluation is offset against the gross carrying amount of the asset and the net amount is restated to the revalued amount of the asset.

Trade and Other Receivables

Trade receivables and other receivables, including distributions receivable, are recognised at the nominal transaction value without taking into account the time value of money. If required a provision for doubtful debt has been created.

Trade and Other Payables

Trade and other payables represent the liabilities for goods and services received by the company that remain unpaid at 30 June 2022. Trade payables are recognised at their transaction price. They are subject to normal credit terms and do not bear interest.

Appropriation Statement

University of NSW Cricket Club Inc For the year ended 30 June 2023

	2628	MOTES	3612
Retained Earnings after Appropriation	#5%		
Retained Earnings At Start of Year	139,965		57,137
Profit / (loss) Before Taxation	(58,590)		82,893
Retained Earnings After Appropriation	81,401		139,965

HIGH PERFORMANCE – CLUB COACHES REPORT

Pre-Season

After the previous two years of Covid causing havoc with fixtures and logistics, we were looking forward to a strong pre-season program. High performance reviews and action plans were done with the top 20 players and we were ready to go in late June with fitness training.

This was facilitated via means of a 6 week team running challenge, and Sunday morning fitness sessions at Maroubra beach. The running challenge was a huge success — congratulation to **Andrew Redman** who racked up 296 km's, also to **Will Wolter**,



Tom Scoble, **Tom Connolly** & **Chai Motalla** who ran over 100 km's each during the 6 weeks.

The Sunday morning's turned out to be not as popular, and unfortunately fizzed out after only a few sessions (although mention must go to **Tim Stewart** who seriously outdid some of the younger players!). Nevertheless we arrived for the skills work in late August much fitter as a collective.

As the commencement of weekend net sessions roled around, El Nino and delays in construction of the new DP netting system saw that our preparations were largely kept to indoor training at Norm O'Neill. These sessions are great for muscle memory and general skills however lack the real time feel of turf wickets. In the end we were able to secure a few weeks of





Tuesday/Thursday on the Norm O'Neill turf wickets of which we made the most of, overall everyone was well prepared and ready for game one.

General Strategy & Club Performance Annalysis (1st half of the season)

Process targets:

- Give yoursef time;
- Play according to the game situation;
- Shot selection;
- Bowling to a plan;
- Patience:
- Self belief in all situations;
- Team first.

ABOVE: Preecy puts the lads through their paces at Marourba Beach....



There was a strong feeling that we had a very good chance of winning some trophies with the quality of players we had through the grades. Early finger injuries to three top players did not help our ambitions and there was a lot of reshuffling as a result. After such a successful season previously there were many players playing up a grade or two. This is great for the club long term however creates a vacuum to be filled below and patience is required.

Pleasingly we arrived at Christmas with all teams well in the finals race. First grade were the high achievers sitting 4th, whilst Second ,Third and Fourth grade were one game out and Fifth grade 8 points.

Unfortunately our PG and Green shield sides struggled to get any momentum and this cost us dearly in the Club Championship, and this must be addressed moving forward.

General Strategy & Club Performance Annalysis (2nd half of the season)

From a personal perspective I wanted to make sure we started well again after the break and try to build momentum.

Key areas to improve from First half of season:

- Playing according to the pressure ARC;
- Going on once in;
- Working batters out quickly;
- Reverse swing;
- Wanting to be "the one" for the team;
- Finishing the opposition off and being ruthless.

ABOVE: Session with Mark at Norm O'Neill...

Unfortunately despite our efforts, the second half of the season was really a one team show – as grades 2-6 could not get going and find consistent momentum.

By the end of the season, our teams had the following competition placing:

1 st Grade	8 th	5 th Grade	16 th
2 nd Grade	17 th	6 th Grade	10 th
3 rd Grade	11 th	Poidevin Gray	10 th (Sixers conference)
4 th Grade	13 th	A.W.Green Shield	20 th

These results – whilst devastating – are not a true reflection of the tremendous and undoubted talent within the playing group and the huge growth ceiling available over the next two years. It is now up to each player to work hard and fulfill their potential. How much do you want to it and what are you prepared to do to get it? Nobody can answer this but you!

Representative Honours & Talent

In addition to the Bee superstars **Chris Tremain**, **Matt Gilkes** & **Dan Christian** (sincerest congratulations to DC for a whole hartedly deserved Bee Life Membership), as mentioned above the talent potential at the club is enormous.



Again, **Jack Attenborough** showed he is a class above scoring the second most runs in NSW Premier Cricket, third most in 1st Grade, was again selected to play NSW 2nd XI, selected in the SCA 1st Grade Merit XI, and to top it off played against the West Indies in a Tour Match. At the time of writing this report he has taken a sebatical to play in England, where he has also been selected to play in the Combined Australian Universities team!

Ethan Jamieson put a form slump behind him to perform very well for NSW in the U19 tornament (including scoring 152 vs. ACT), where his efforts were duly recognised via selection in the Australian U19 team who played the England U19s in Brisbane.

Hayden McCarthy and **Tanmay Mehta** were both included in the NSW U16 Academy Squad. Hayden again showed his ability by progressing to, and being a valuable contributor in 3rd Grade, whilst Tanmay put in an excellent Rookie season by winning the 4th Grade batting award, as well as the Rookie of the year.

The returning **Bailey Creer** was a U18 Country Colt for Newcastle and enjoyed the opportunity to take the gloves and gain a cap in 1st Grade for the unavailable Tommy Byrnes, and is a very nice chap to boot.

A host of youngsters were rewarded with selection in various U14 State Challenge teams – **Sam Hayes**, **Rishab Shah, Will Parkinson** and **Neel Patel** (who put in a very good 1st season with the club and played some 4th Grade). All are better off for the experience, and will be the life blood of the club for years to come.

Team Performance Annalysis - 1st Grade

First grade was outstanding this season, superbly led by **Brandon McLean**. The challenge for the season - "Can we play red ball Cricket?". The answer – "Yes, we can". I find it difficult to not see 1s challenging for all trophies next season.

The team only lost 3 games all season and went within one point of making 6th place. This would have been the first finals appearance for first grade in over 10 years, so a bitter pill to swallow.

The T20 campaign was very disappointing to say the least. We were in the hunt every game, but somehow managed to find a way to lose all except one.

In the 50 over competition the team played extremely well. This led to a run all the way to the semi final against Sydney Uni. Having bowled them out for 161, we found ourselves 1/130 with 15 overs left. Somehow - I'm still not sure how - we managed to fall 10 runs short. There honest were many conversations in following week and I feel as a group there were forward strides taken to ensure this does not happen again.





Individual Standout Performances – 1st Grade

Jack Attenbourgh - Opening the innings in all formats and adjusting his tempo accordingly. A truly special talent and a joy to watch when in (and not reverse sweeping!).

Declan White - Made some improvements to his action and reaped the rewards. Standing tall at the crease, and hitting the seam at a lively pace is a real handful and genuine wicket taker. He showed great courage in round 14 against Manly when playing with a fever. He bowled 20 overs in the heat taking 4 wickets, a truly remarkable effort.

Hayden McLean – Is the heart beat of the team and his importance to the bowling unit can not be over stated. He literally will push himself uphill into the wind all day without any longing for the better end. A wonderful team man.

Tom Scoble - Suffered a finger break in the warm up of round one and was out until round 9. I believe Tom has the potential to be the best performing allrounder in the competition if he stays fit and keeps doing the simple things well to complement his incredible talent. He has the ability to turn a game in 15 mins with batt or ball and is a passionate team first player.

Will Wolter – Had a breakout season playing some memorable innings. The highlights being 102 against a very strong ND's side and 80 against an even stronger Penrith bowling attack earlier in the season.

Looking Ahead – Areas for Improvement

We are looking for all players to lift 10%!

- Commitment to all games in the season from all players. Consistency of personnel breeds success;
- Greater collective training attendance;
- Willingness to work hard and to a plan;
- Work out your own game and where you need to improve. Once you understand this the coaching staff can help;
- Greater ownership of personal fitness and conditioning levels;
- The general level of fitness needs to lift;
- Understanding your role and how best to apply your personal skills in any given situation;
- Batting as a whole needs to improve if we are to challenge for titles Flashy 30's don't win competitions 193 no's off 400 balls do as Ryan Hackney showed in the First grade final!
- Generally the bowling was very good across the grades 1st Grades was exceptional. We were a
 little light on personnel at times due to injuries, though still performed well.

Personnel - Acknowledgements:

- **Darren Sue** for his outstanding administration through the season. He makes everyone's life easier and we are lucky to have him;
- The selection committee of Darren Sue, Glen Greenberg and Tim Stewart. There are at times some very diverse opinions within this group and they always manage to be united in their decisions and get them correct;

 All the Captains for their work through the season – Brandon McLean, Aaron Crofts, Sam Edwards, Charles Williams, Chai Motalla & Oscar Howard. There is so much more than the on field side and we are lucky to have such fine leaders.





- The coaching staff Sutha Thanabalasingam, Steve Herzberg and Mark O'Neill:
 - Sutha is still arguably in our best eleven and offers outstanding guidance especially to the younger players;
 - Steve has fitted in wonderfully this year. It is a pleasure having his experience and knowledge within the club. He has really helped develop the spinners this year and been a great sounding board for myself;
 - Mark brings a vast wealth of experience and knowledge to his batting sessions. He has improved the standard of the whole club's batting in the lasttwo years and we are lucky to have such a high class and in demand operator on hand.

Last but definitely not least, I would like to thank the whole playing group for their efforts. The results did not fall our way as often as we would like, though I am hopeful the fruits of the season will be shown in 2023/2024.

BENJAMIN PREECE CLUB COACH

ABOVE: All training photo's courtesy of Ben Preece...



LEFT: For the second season in a row **Hayden McCarthy** took home the Green Shield Player of the Year...featured here for 3rd Grade vs. St. George. (Photo taken by: Mitch Law)

HIGH PERFORMANCE - PATHWAYS REPORT

A.W.Green Shield

The purpose of A.W. Green Shield is to provide players with the skills and training to prepare them with the best possible opportunity of performing at the optimum level for each contest.

We also had a great coaching team which foster our positive environment, with **Tarik Viswasam** (Team Coach) alongside with **Dayle Carew** (Assistant Coach) and **Edward Walker** (Assistant Coach). Tarik really brought the energy to the group and focused on the game awareness with batting and fielding. Dayle mentored the boys and spoke to each player to ensure their plans were correct but also bringing them up when they were down.

Green Shield had an intense pre-season where we focused on playing spin, how to rotate strike, variations for all types of bowlers, game awareness fielding drills, fitness and net session (2v2) and bowlers would set field to batters (eg; 24 balls, 16 runs). The players all had a great attitude and everyone created a supportive learning



environment. The players were prepared but they were not able to apply all the skills into the games.

UNSWCC Green Shield came 20 th this year with 1 wins (7 games). The lead up to the season our team was prepared with different skills to take on any type of bowling and batting and our fielding was at a high intensity. The games we lost, our fielding and batting lost us the game. Against Sydney University and Parramatta, we had a good start and then being bogged down against spin. Against Bankstown and Hawkesbury, our batting performance was hopeless with no grit or want to win and we dropped catches and careless misfields purely due to lack of concentration and attitude. The games against Wests we were clinical including **Hayden McCarthy's** 79* (108). Our fielding was top notch, and when Wests were ahead in the game, the boys were relentless with their attack in the field and trusting the plan and process with both bat and ball.

The team was led by **Hayden McCarthy** who did a great job as a leader and with the Bat. Hayden has never been a captain before, but he had the respect of each individual in the team and the coaches. He was a curious learner and became better every game as the skipper. The standout players were **Ben Worthington** who really shined with bat and ball. **Adhvay Jayavarapu** really started to get his rhythm at the back end of GS season and showed us his true potential. **Tanmay Mehta** has just moved from Campbelltown and his batting was also promising with plenty of starts.

The overall picture is a Green Shield team that lacks dominant performances with the bat, especially against spin, will struggle in the competition. We have done countless skills sessions over the years against spin and players need to back themselves and use the skills in the game. In hindsight, a focus for next season is to add in sessions for mental training and for players to understand their processes with bat, bowl and in the field.

Poidevin-Gray Shield

In the PG's scene, we strive to provide an atmosphere, which continually contains a very positive work rate and is enjoyable. PG's is very different to Green Shield as we focused on more of the mentoring and tactical side of the game. Unfortunately, we did not have the season hoped for, given the calibre of players available. Against Sutherland we had a great game, and it really showed the culture and attitude of the boys. We also lost to them last year in the semi-finals. However, after that game is was a slippery slope with poor fielding and lack of game awareness in key moments of the game.

This positive atmosphere was created at training and at games with **Suffan Hassan** and **Aaron Crofts**. Both are very different personalities, but really brought the best out of each other and the team. They had different ways of delivering plans and tactics to the boys but it all lead to playing attacking cricket. We also had the help of **Glen Greenberg** who managed matchdays so the players could focus on playing.

Jack Attenborough is a great captain and will be a future 1st Grade captain for us. He would always talk to everyone within the team to ensure the plans are correct with field sets and what they are going to bowl. He may have not had the best season with the bat in PG's but that would not disrupt his tactics and fielding.

Our plan this year for PG's is to attack with the bat in the first powerplay, rotate strike through the middle with hard running (e.g., hitting sweepers and always looking for 2) and not letting the spinners settle. Finally, this foundation will let us dominate in the last powerplay. Our bowling plan was to have pace at one end and spin at the other for the first two powerplays. After that we would finish off with our pace and variations. However, we did not execute these plans as much as we should have. In addition, the poor fielding decisions really cost us key moments and added more pressure to bowlers to execute.

The stand out players were **Ethan Jamieson** who is the future for UNSW and PGs. He really brought the attacking side for our team. This was a standout season for him and there are big things to come from him. We had a new face to our club, **Jared Humphreys** who did not showcase his true potential but he is a player to look out for in the coming years. Additionally, **Tyler Grainger-Balding** is always a formidable character.

In all, the season was disappointing. Players bought into the plan but we did not execute the plans and we were poor in the field. We lose a few players – our captain Jack and **Lachlan Forrest**, who went through the Green Shield pathway. They will be missed, however this will mean we have a very strong unit for the following season. Big things to come!

SUTHANGAN THANABALASINGAM SENIOR PATHWAYS COACH

BELOW: **Sutha Thanabalasingam**.....Smashes one for 2nd Grade vs. Eastern Suburbs – Players Player of the Year with Dan Christian – Bowling his chinaman's for 1st Grade in the T20 vs. Manly....Photo's taken by: John Lupton & Jamie Pavey



OPERATIONS MANAGERS REPORT

It is with pleasure that I submit my report on club activities and operations for 2022/2023.

SEASON OVERVIEW

> On-Field:

After all that had been achieved in 2021/2022, in a nut shell as a club, our season never really got off the ground. One might say that our outcomes were somewhat elusive and unreasonable as they did not match our ability, but analised by any metrics 15th in the club championship is a very disapoininting result none the less.

An objective eye might suggest factors such as restrictions to our pre-season preparation due to the David Phillips nets being



unavailable (until after Rd 1!) and a significant and unsustainable level of player unavailability – including the domino effect caused by inuries to key 1^{st} graders – were to an extent key ingredients.

However, 1st grade lead the way having a successful season in that they significantly improved outcomes in the red ball format and made the finals series in the 1LO, but would be very disappointed with their T20 results.

Our lower grades were generally competitive but underachieved, whilst the performance of our Poidevin Gray and A.W. Green Shield squads will lead to a complete review and overhaul as to how we facilitate and manage these teams next season, as well as our pathways program in it's entirety.

> Off-Field:

After two nightmarish years, it was a genuine joy not to manage the club through the confines of covid19 again, and after persistent rain in 2021/2022 La Ninas was slightly less of an issue for match day and training operations.

But, as has been the case in recent years, again our people and culture were the winners being facilitated in multiple layers – I like to use the phrase "good men lead by good men"...........

<u>Captains</u>: the men at the coal face. Managing our players, leading their teams, and styalising the way we want to play the game;

Coaches: injecting themselves week to week, teaching and supporting our playing group;

<u>Committee</u>: running the club, fighting the monsters, doing everything they can to pave the way so all club members enjoy the experience;

<u>Volunteers:</u> doing their part to assist with essential roles, and generally making UNSWCC a better place;

<u>Club Captain:</u> big **Mitch Law** is perhaps the culmination of club culture, be that injecting club values into the playing group, or organising snags and beers for members at a Sunday LO fixture.

My sincerest thanks to one and all of the above. Not withstanding the fact running our great club is very much a team effort, there are a few notable performances that are worth mentioning:

- David Jebb: tirlesly working behind the scenes on our grounds and at times taken for granted by some.
 We primarily have Jebby (and Matt Sanders) to thank for procuring, securing and the equipment set up at (Royal) Alexandria & Cahill Park's;
- William Calov & Jamie Pavey: for taking our communications and social media to levels not before seen at our club.

CRICKET NSW & METROPOLITAN CUP ACTIVITIES

NSW Premier Cricket Manager **Roy Formica** again did a great job in deliving logistics through what must have been a very tough season integrating PlayHQ. In addition CNSW sponsors **McDonalds** and **Kingsgrove Sports** played their part in keeping Premier Cricket functional as did **Darren Goodger** and the team at NSWCUSA.

The less said about the Metropolitan Cup the better as it was without a competition manager in effect diminishing a lot of the professionalism that had been built up over the years. Thankfully, CNSW have made the decision to intervene and assist in the facilitation of competition next season.

> Competition Winners:

Congratulations must be extended to teams and clubs who were premiership & award winners:

Club Championship (The Sydney Smith Cup)	Manly-Warringah CC
1st Grade (The Belvidere Cup)	Parramatta CC
1st Grade Limited Overs Cup	Northern District CC
Kingsgrove Sports Twenty20 Cup	Sydney CC
2 nd Grade (The Albert Cup)	Manly-Warringah CC
3 rd Grade (The Mitchell Cup)	Parramatta CC
4 th Grade (The Reid Cup)	Manly-Warringah CC
5 th Grade (The David Sherwood Cup)	Northern District CC
Poidevin-Gray Shield	Randwick-Petersham CC
A.W. Green Shield	Parramatta CC
Metropolitan Cup	Penrith CC

Spirit of Cricket – NSW Premier Cricket – Summary 2022/2023:

	Grade Average										
Pos	Club	1st	2nd	3rd	4th	5th	T20	PG	AWG	Club Total	Club Ave
1	St George	8.31	8.07	8.13	8.57	8.27	8.43	8.00	8.14	792	8.25
2	Eastern Suburbs	7.93	8.29	7.79	8.36	8.47	8.17	8.17	8.38	753	8.18
3	Sydney University	8.52	7.93	7.85	8.21	8.00	8.33	8.17	7.86	798	8.14
4	Hawkesbury	7.67	8.14	8.00	7.54	8.15	8.80	9.00	8.50	728	8.09
5	Sutherland	8.60	8.17	7.53	7.69	7.73	8.50	8.00	8.50	733	8.05
6	Western Suburbs	8.36	8.20	7.92	7.42	7.77	8.33	8.14	8.57	700	8.05
7	Northern District	8.16	7.73	7.43	8.15	8.33	7.00	8.75	8.43	802	8.02
8	Blacktown	7.31	7.86	8.00	8.50	8.08	8.25	8.67	8.14	705	8.01
9	Fairfield-Liverpool	7.71	8.23	8.00	6.83	8.36	8.80	8.67	8.14	679	7.99
10	Mosman	7.73	8.06	7.64	7.67	7.57	8.83	8.83	8.50	724	7.96
11	Campbelltown-Camden	8.20	7.43	8.08	7.67	7.91	8.80	7.83	8.43	676	7.95
12	UNSW	8.47	7.50	6.57	8.00	8.07	8.50	8.00	8.43	727	7.90
13	Gordon	7.15	7.50	7.69	8.07	7.69	8.13	8.29	8.71	718	7.80
14	UTS North Sydney	7.13	8.50	7.47	7.33	8.13	8.00	8.38	8.00	749	7.80
15	Bankstown	7.36	7.56	8.07	8.29	7.23	8.00	8.00	8.14	716	7.78
16	Randwick Petersham	7.81	7.57	7.93	7.36	7.93	7.71	7.56	8.38	753	7.76
17	Sydney	7.41	8.47	7.46	7.85	7.29	7.11	8.33	8.43	727	7.73
18	Penrith	6.50	8.20	7.75	7.64	7.58	8.29	8.33	8.00	713	7.67
19	Parramatta	6.50	8.53	7.67	7.59	7.31	7.20	8.00	8.00	787	7.57
20	Manly-Warringah	6.13	7.76	8.00	6.56	8.40	8.67	7.86	8.00	762	7.54
	Competition Average	7.34	7.60	7.35	7.44	7.49	7.76	7.86	7.88	737	7.91

Playing Conditions:

There were some minor changes to the PCs. The most notable however were:

- The scheduled starting time for all 1st and 2nd grade fixtures being moved to 10:00 am;
- Free Hit after any No Ball being extended to all grades;
- The providing of afternoon tea for home games only being compulsory for 1st and 2nd grades.

Match Day Events:

Every season is highlighted by honouring the passing of those who have made significant contribution to our great game or to Australian culture. This season those included:

- Round 5 Players and match officials stood in a minute's silence to honour the passing of young Archer Gray from brain cancer 17yo from Western Suburbs DCC;
- Round 12 Marked the Reconciliation round for NAIDOC week. Players and officials formed the Barefoot Circle and recited the Welcome to Country to honour Aboriginal heritage as the traditional owners of our land;

Judiciary and Protests:

Not a great season for us which saw five players receive code of conduct citations, including two suspentions. I guess the message here is that the Umpires Association are clamping down on infringements and excaimitories from players (particulary batsmen post dismissal), and that players must control their emotions.

ARC SPORT / UNSW SPORT ACTIVITIES

Throughout the season there was the usual week to week engagement with Arc Sport. The most significant event however was the return to the UniSport Nationals T20 Cricket tournament on the Sunshine Coast in August 2022. Our sincerest thanks must be extended to:

- Matthew Corso for his assistance with general operations;
- Craig Davis Facilities Manager extraordinaire who always helped with facility issues;
- **Helen Bryson** for her assistance in facilitating athlete scholarships;
- Amina Bounouar (Mina's Café) for always looking after players, officials, and spectators on match days.

> Blues Dinner:

As a follow on from the 2021/2022 Annual Report, our 2020/2021 1st Grade T20 side successfully won the UNSW Team of the Year, a well deserved achievement to **Brandon McLean** and the lads.

GARMENTS & EQUIPMENT

Garments:

Gear Steward **Charles Williams** reports our order with ISC was a simple "top up" order this season, and by seasons end we have almost sold out of every garment item except Bumble Bees. This will give the club opportunity to explore new suppliers and updated designs next season without excessive redundant and wasted stock. Again, we will look to keep the process as cost effective for players and members as possible.

Practise Balls:

In similar fashion to the previous season, an opportunity presented itself to use some significantly cheaper training balls from Focus (\$30, instead of \$50) which seemed more acceptable to the player group than the Saches. A more direct approach was taken to retain the stock of practise balls at training, and whilst this issue improved slightly, still remains a concern.

> ASB Branded Merchandise:

Legend **Glen Greenberg** once again provided sponsorship in the form of "Bee" bucket hats, cooling towles and water bottles, which were well received by all members.

HIGH PERFORMANCE - OPERATIONS

Pre-Season:

The end of COVID19 restrictions allowd Club Coach **Ben Preece** to run a much more "fluent" pre season fitness and net program, however construction of the new David Phillips turf nets and wet wheather ensured we did not really get to David Phillips for training until early November 2022.

New Player Try-Outs:

In late July 2022 a team lead by **Tim Stewart** and **Sutha Thanabalasingam** conducted our NPTO at Norm O'Neill. The numbers attending bumped up again to the usual this season (52 players), and whilst a note of thanks must be given to this sub-committee, they must be mindful about ensuring there are adequate numbers of players on the roster to cover shortages in the Metro Cup (getting parents of players and retired players to fill in is not necessarily ideal).

> Recruitment:

Ben Preece, David Jebb and Matt Sanders took point on recruitment of a more targeted nature. From this we were very fortunate to welcome Somerset professional Ben Green (kindly referred by ex bee Luke Sutton), Leinster Lightning's Gavin Hoey who was at UNSW on an exchange program, as well as Aidan Drew and Ragu Aravinthan via the Howard Grice program. All four were exceptionally nice lads, and an excellent fit for our club.

General recruitment saw the return of former Green Shielder **Baily Creer**, as well as UNSW student **Jared Humphreys** from the from the North Coast joining us after a season in Newcastle 1st Grade, as well as **Joshua Low-McMahon** from the ACT and **Luke Hawksworth** who came across from Sutherland.

From the NPTO we welcomed Aidan Creer, Absaar Hasan, Krish Surana and Thanusraj Yogeswaran, as well as Sam Hayes, Neel Patel and Rishab Shah via our Green Shield program who's talent marks them as players of the future. Other's such as Adhvay Jayavarapu and Jay Vallabhoju show a lot of promise, and Jaxon Heaps would have to mark himself as one of the hardest workers at our club.

> Trial Matches:

Despite our best intentons to get in as much pre-season match time as possible, our friend "La Ninas" guaranteed that trial's at Mandalong and versus Bankstown were washed out, leaving us only with the usual vs. Sydney University one week prior to Round 1. Thanks as always to **David Jebb** for taking charge of arranging match day operations.

> Selections:

Once again, we ran with a "hybrid" process which split up the duties of the CSO to facilitate selections this season. I would go as far as to say the selection committee did the best they could given the diabolical unavailability situation throughout the season, as well as integrating the wishes of our captains.

Although at times our opinions were diverse (i.e. the complete opposite), we always worked the issue instead of running against it – so **Tim Stewart** and **Glen Greenberg**, thanks once again for a job well done.

Club Training:

The following table will illustrate the composition of training venue and player attendance. As previously mentioned David Phillips was out until early November 2022, but apart from this we were able to get reasonably good run of days at David Phillips for the remainder of the season. Thanks once again to Norm O'Neill Cricket Centre's **Hamish Solomons** for his assistance.

Pre-Season Training	Number			
Total Sessions Available	15			
Average players per session	41.2			
David Phillips Nets	0			
Norm O'Neill Cricket Centre	12			
Cricket Central	0			
Washed Out / Cancelled	3			
In-Season Training				
Total Sessions Available	46			
Average players per session	36.8			
David Phillips Nets	25			
Norm O'Neill Cricket Centre	3			
Cricket Central	9			
Washed Out / Cancelled	9			

Again training was conducted over two sessions for focus and efficiency. Lighter training attendance around the pre Christmas rounds allowed for "combined" club sessions, which simply continued for the rest of the season with reasonable success.

> Coaching:

Ben Preece again did an excellent job of conceptualising and communicating training scheduling and content to the playing group, managing logistics and co-ordinating the duties of specialist coaches **Sutha Thanabalasingam**, **Steven Herzberg** and **Mark O'Neill**.

STATISTICS

Records:

The following table captures the partnership, individual or seasonal association records broken or achieved for 2022/2023. All seasonal association records are based on the information provided by the SCA who complie information from PlayHQ. Unfortunately due to it's limitations, information relating to fielding and partnerships are not available this season. Furthermore, association information for the Metropolitan Cup as not compiled.

Club / Association	Grade	Description	Achievement	Player (s) / Opposition
New Club Record	1st Grade	Batting Average	98.33	M.R.Gilkes
New Club Record	1st Grade 1LO	Bowling Aggregate	18	D.O.D.White
New Club Record	1st Grade 1LO	7th Wicket Partnership	98	R.J.Meppem & K.Padmanabhan
New Club Record	3rd Grade	Highest Team Score	4/486 dec.	Sydney
New Club Record	4th Grade	2nd Wicket Partnership	284	T.E.Connolly & T.R.Viswasam
New Club Record (Equal)	Metropolitan Cup	7th Wicket Partnership	102	J.A.Vallabhoju & A.J.F.Stanish
SCA Record 2022/2023	Combined SCA	Batting Average	98.33	M.R.Gilkes
SCA Record 2022/2023	Combined SCA	50's Scored	11	J.R.K.Attenborough
SCA Record 2022/2023	1st Grade	Batting Average	98.33	M.R.Gilkes

SCA Record 2022/2023	1st Grade	Batting Strike Rate	127.16	M.R.Gilkes
SCA Record 2022/2023	1st Grade	50's Scored	10	J.R.K.Attenborough
SCA Record 2022/2023	1st Grade 1LO	50's Scored	4	J.R.K.Attenborough
SCA Record 2022/2023	1st Grade 1LO	4's Hit in the Season	35	J.R.K.Attenborough
SCA Record 2022/2023	1st Grade 1LO	5 Wickets in an Innings	2	D.O.D.White
SCA Record 2022/2023	3rd Grade	Highest Score	175	T.E.Connolly
SCA Record 2022/2023	4th Grade	5 Wickets in an Innings	3	D.M.Dasanayake

▶ Batting – Centuries - 2022/2023:

NAME	SCORE	BALLS	GRADE	OPPOSITION
Gilkes,Matthew R	201*	149	1	Eastern Suburbs
Connolly,Tom E	175	182	4	Sydney
Bhandari,Danny	130	151	3	Sydney
Viswasam,Tarik R	127*	183	4	Sydney
Attenborough,Jack R K	123	205	1	Fairfield-Liverpool
Hawksworth,Luke R	122	105	2	Fairfield-Liverpool
Low-McMahon,Joshua A	114*	69	3	Sydney
Connolly,Tom E	103*	109	3	Mosman
Penugodu,Rohith C	103	157	6	St.George
Wolter,William S	103	118	2	Parramatta
Hardwicke-Owen,Jack	103	135	2	Mosman
Wolter,William S	103	197	1	Northern Districts
Rajesh,Athul	101*	77	6	Blacktown

▶ Bowling – 5 Wickets in an Innings - 2022/2023:

NAME	FIGURES	OVERS	GRADE	OPPOSITION
Sissian-Turnbull,Oliver E	6/22	10	5	St.George
Green,Benjamin G F	6/26	14.2	1	Sydney
Carew,Dayle H	6/40	20	3	Eastern Suburbs
Hoey,Gavin A	6/57	18.3	2	Sydney University
Walker,Edward H G	5/2	6.4	4	North Sydney
Yogeswaran,Thanusraj	5/9	4.4	6	St.George
Bhandari,Danny	5/29	10	3	North Sydney
White,Declan O D	5/32	9.3	1LO	Sydney University
White,Declan O D	5/32	10	1LO	Parramatta
Calov,William J	5/32	6.5	1LO	Mosman
Scoble,Thomas J	5/41	21	1	Manly Warringah
Patel,Neel P	5/42	9	5	Parramatta
Dasanayake,Don Dulaj M	5/47	12	4	Penrith
White,Declan O D	5/56	21.4	1	Gordon
Liguory,Michael C	5/58	14	6	Penrith
Carew,Dayle H	5/60	31	5	Sydney University
Dasanayake,Don Dulaj M	5/62	20.1	4	Eastern Suburbs
Dasanayake,Don Dulaj M	5/72	9	4	Fairfield-Liverpool

Milestones:

Special mention must go to **Danny Bhandari** who passed 8000 career runs for the Bee's, **Declan White** who passed 300 wickts, and **Thomas Byrnes** who passed 200 dismissals as a wicket keeper (Declan and Tom being at the club since their days in Green Shield). Congratulations gents, huge effort. Full career statistics and club records can be found later in this annual report.

Scoring & Database:

As I have said in past seasons – a hugh thanks must go to our contingent of scorers who's commitment to our club must not be under valued. So to **Janelle Carew**, **Glen Greenberg**, **Peter Calov** and **Thomas Siu**, thanks once again for your contributions. Additionally, thanks to **Chris Ward** who seamlessly and efficiently (and on time this season!) produced the statistics contained in this annual report and at the annual dinner. Thank you all – the club is a better place because of you.

AWARDS

Congratulations to all the award winners listed earlier in this annual report. Although all are worthy of mention, there were a couple that stood out:

• Jared Humphreys & Tanmay Mehta – a couple of club Rookies and real finds for the future;

- **Thomas Byrnes** despite questioning the mathematics behind the award, he is a bee to the core, would take the gloves in any "best blokes" XI, talented and a deserving POY;
- Chai Motalla again, one of the best blokes going around, and a deserving Clubman of the Year after years of service:
- **Dan Bowcock & Dan Christian** last but not least. One a club warrior, the other a superstar, both advocating and contributing to our club for many years;

Blues Award & Life Member's Profiles:

The club would like to thank club heavy hitters **Brandon McLean**, **David Carson** headed up by **Greg Livingstone** who over the last few years have been working to update and modernise the criteria for our University Blue award. This was done to incorporate evolutionary factors such as T20 cricket, and finished the project in 2022.

For those not familiar with this award – "The UNSW Blues Award aims to recognise and celebrate UNSW Students who have achieved the highest level of sporting excellence in their chosen sport and are a person of outstanding character and values, who have made a contribution to sport at UNSW".

Additionally, club legends **Greig Robinson** and **Greg Livingstone** all but finalised a project researching and compiling profiles for all of our life members both living and deceased, a project that took them about 3 years.

ADMINISTRATION

PlayHQ:

What a disaster. We were to hold so much promise that this platform would outdo My Cricket, and in the end didn't even get a half baked ham (more like a raw one..). After it's first season in use, PlayHQ must get a report card of far (far) from satisfactory compared to My Cricket. With it's general functionality being rather basic and clunky we had to turn to google forms for admin tasks such as player availability, and the Umpires association being force to do something similar for captains match reports. In addition to this it did not contain links to player statistics (this being facilitated via the My Cricket phone app), which is essentially the most basic, and most important, purpose of any cricket platform. In retrospect there should have been blanket pushback from all clubs demanding that PlayHQ be re-introduce once it provided the functionality one would except from a cricket platform.

Registrations & Data Collection:

If there was a silver lining, the transition to PlayHQ "forced" players to facilitate their own on-line registrations (otherwise, they simply couldn't play), and had we enabled the function it would have been very good at facilitating money collection for fees and gear (which, is about it's extent). However, there was no customisation available for us to collect additional information, so we needed to turn to google forms for this. As in recent years we continued using google forms for data collection for new player try-outs, the annual dinner, and other tasks such as surveys.

> Annual Report Production:

At lot of work goes into producing our annual reports, so for this I would like to thank those who wrote submissions, as well as those who producted other content – photography by **John Lupton**, **Mitch Law**, **Jamie Pavey** also a bit from **Ben Preece**, **Chris Ward** for the statistics, as well as my partner in crime **Paul Serov** for his editorial genius.

> Player Defaulters:

As at the time of writing this report we were in pretty good shape with our receivables, and during the course we even managed to get payment from last seasons defaulter. However whichever way you break it down, it can be very hard work to get some players to part with their money!

SOCIAL EVENTS & OTHER CLUB ENGAGEMENT

Thanks to Club Captain **Mitch Law**, the club social scene was robust this season. There was a good mixture of semi-formal events, as well as casual encounters featuring beers, sausage sandwiches, and some pretty lively banter on Henrey's Hill.

The scene kicked off in early September 2022 with The Season Launch at The Doncaster Hotel (thanks to the Donny for putting on a bit of a spread), soon followed by The 5th Grade BBQ early October at DP for a fixture played on Sundays.

In mid November we saw the first mid week game of Premier Cricket played on a Thursday afternoon in the form of a T20 vs. Manly. There was a large turn out of club members, plenty of banter, with a couple of our English imports displaying their wares on the BBQ.

The run into Christmas in early December saw the club celebrate it's inaugural "O'Brien / Richardson Memorial Day", which turned into more of a festival – starting on the Thursday with the T20 vs. Gordon, The Club Golf Day on Friday, Rd 6 at DP vs. Fairfield-Liverpool on the Saturday, then a 1st grade T20 & PG's T20 double header on Sunday vs. St George. Thanks to all club members and old boys who attended one or all of these days.

Late December the club celebrated is sponsor endorsed Christmas party (thanks once again to The Doncaster for putting on food) including sponsor dontated raffle prizes and the world famous putting competition, as well as some pretty loose behaviour (so I'm told!)

In the new year the club rounded out it's social with good turn out's for 1st Grades 1LO finals series campaign in February, both games being played at DP incorporating a lively Henry's Hill.

Additional BBQ's were put on for all of the 1st Grade T20 / PG T20 double headers. So, in all, a fantasitic job done by Mitch this season.

> Annual Dinner:

Given none of our teams made finals series this season we got our annual dinner in early at the beginning of April. In the end there was a good turn out of about 65 members, with many old boys putting in the effort to witness the induction of our most recent two life members. As always the service and food quality at the Bonnie Doon Golf Club was first class, our bar tab took an absolute punishing, and a huge thanks must go to their event manager **Alisa Angell** and her staff for their hospitality.

Hightlights of the evening included some outstanding media presentations put together by **Mitch Law** for Dan Christian's presentation and **Jamie Pavey's** season review. Additionally, **David Jebb** provided us with his usual high quality and entertaining Life Membership speeches, **Tim "Sensei" Stewart's** clubman of the year speech was enough that one might shed the odd centimental tear, and **Mitch Law's** Q & A put Dan Christian under the spot light like never before. These, thrown in with the scintillating repartee and rolling "Top 3s" of MC **Glen Greenberg**, a great night is guaranteed.



I mentioned earlier some of the noteworthy award winners this season – but nothing about the "anti-award", the informous Tarr-Turn. This season – and absolutely rightly so as it one of the most bizarre occurrences

of which there is video evidence of – it went to none other than **Tarik Viswasam**. We look forward to Tarik's speech next season, hopefully between now and then he will learn the no ball rules for two day cricket.

Unfortunately with **Henry** traveling overseas at the time (did he every make it through immigration in Africa ?) **Julie Lawson** also decided to take a sebatical from the annual dinner this season. But, as they say the show must go on as did the tradition of "The Lawson Raffel", with **Charles Williams** and belated helper **Greg Livingstone** running proceedings.

In closing, I would be remise by not mentioning **John "Rattler" Lupton** who again produced some excellent photography of the evening (has just about mastered the poor lighting in the BDGC's function room!), as well as **Aaron Crofts, Mitch Law** & **Glen Greenberg** for co-managing the event this season.

> Shires Era Reunion Lunch:

In August 2022 a group of "Classic" Bees who played for the club during its heady days in the Shires competition during the 1950s and 1960s, gathered at The Doncaster Hotel for a reunion lunchion for a few lemonades and grape juice. By all reports the event went very well – organisers would like to make it a regular on the clubs social calendar – so for those reading this report and would like to attend in the future, please contact Greig Robinson, Tel: 0404 993 767 or email: greigrobbo@gmail.com



UNSWCC Shires Reunion Lunch, August 4 2022

Back Row: John Middleton, Mark Ray, Jim Pratley, Paul Emery, Alec Dietsch, Darryl Smith, Rodger Robertson, Mike Reidy, Graham Cole, Geoff Garland, Don Orrock, Greig Robinson, Rob Lucas, Dave Wills.

Middle Row: John Chegwyn, Jock Martel, Alan Lindsay, John Pigott. **Front Row:** Margaret Middleton (Scorer), Peter James, James Healey, Phil McEachran.

DARREN SUE
HONORARY SECRETARY / OPERATIONS MANAGER

OPERATIONS – FACILITIES REPORT

Looking back at Season 2022/23 it was with a mixed bag of results across the grades, yet the Club is still pushing forward and is certainly on the way up. Whilst our position on the Club Championship ladder may not reflect the effort and attitude from the playing group, there was plenty to like about how our teams played their cricket throughout the season.

Lead by our First Grade team, who missed the finals by the narrowest of margins this season, our best and most consistent performance in many years. They deserved to make the finals after some outstanding wins and solid fight backs – however the standard was set for next season as we push for the rewards they deserve. Watch this team continue to set the bar for the rest of the Club to follow.



Our performances for 1st and 2nd Grade at DP saw many wins and good performances – and our home ground is one that all players and spectators enjoy. Still with the biggest dressing rooms in Sydney Grade Cricket, DP improved post the Christmas break to be a great place to play cricket with good batting conditions and a better outfield. We surely hope that the ground commences in better condition next season, and that our fellow clubs are kind to the surface.

Our other grounds in Cahill Park and Alexandria Oval were both pleasantly surprising for our teams and each ground improved over the course of the season to enjoy good wickets with excellent outfields producing quality games of cricket. The loss of DP North whilst disappointing for all the Club, the addition of Cahill Park was a very good solution and a ground punching above its weight. Royal Alexandria also developed over the course of the season, with an improved and updated outfield, and it has become our own Village type ground tucked away in suburban Sydney.

Training at DP nets was at times a challenge with wickets being inconsistent, but with far betting netting and new structures built it made for better training sessions and input by the coaches.

Our use of Frogbox live streaming games was again well received by many across the Club as this medium becomes more common across Grade Cricket. We will continue to use Frogbox for all DP fixtures next season across the grades, PG's and Green Shield.

UNSWCC was extremely well lead this year by our Coaches and Captains. Our Club Coach **Ben Preece** in his 2nd season was able to employ a pre-season he couldn't in his first season, which had direct benefits to our playing group. Ben was instrumental in ensuring practice sessions were well drilled and players held accountable. As assistant coach **Sutha Thanabalasingam** was once again a crucial part of our leadership and coaching structure, and is heavily invested in the playing group. **Steve Herzberg** joined our coaching

staff this season, and had a big impact to our players particularly the spinners within the Club. Steve has so much passion and a lot to offer, so we look forward to more of the same next season.

Our Captains were the backbone of our leadership across the Club this season. They lead from the front in all aspects, from selections to planning and to game day performances. Leading First Grade to our best position in some years, **Brandon McLean** picked up where he left of the previous season and kept our young group moving forward. Our First Grade side has a wonderful culture which so much can be attributed to Brandon, and this filters down the grades.

GLEN GREENBERG FACILITIES MANAGER



Yet another wet summer.....effecting training and match day operations regulary at David Phillips...

OPERATIONS – GROUNDS BOOKING & ADMINISTRATOR'S REPORT

The Administrator position, and hence this report, is completely dominated by our ongoing ground matters at present. 2022/23 we faced regular challenges at both our Saturday venues and practice facilities.

Match Venues

The loss of DP North to the Waratahs at the end of the 21/22 season saw us on the hunt for a second ground, essentially for 4ths. 5ths and Metro Cup, which assumed that St George would again lend us Olds Park for 3rds. Our first port of call was an application for Alexandria Park, albeit on understanding that there was an incumbent

David Jebb & Daniel Bowcock there (sub-district cricket) who would have "first refusal" on the ground. Upon submitting our application,

we did receive some promising noise about that user possibly no longer wanting the ground. This ultimately proved to be the case and, on reflection, given the extremely wet previous summer, the situation of zero Council weekend overtime and a bit of imagination about the sort of season they had probably just come off in those circumstances, their decision to move on, when it came, was probably unsurprising and great news for us.

However, whilst we had been waiting for our answer about Alexandria, the news came that at the Saints AGM the question had been asked about entering a Metro Cup side in that competition, with their fixtures to be played at Olds. After this was agreed at their committee level, we found ourselves (with still no formal word about Alexandria) with a genuine continuing existence crisis at the beginning of August. Fortunately, a week later, after some gentle

"following up", we got the news that Alexandria was ours and we at least had something to work with. In addition, thanks to St George's President Kevin Greene. guaranteed Cahill Park during December/January school holidays, although this still left us with most of the season to sort out a ground for 3rds, if we played 4ths and 5ths at (the soon to be Royal) Alexandria with Metro sharing Sundays there with the Women's club.

To attempt to address our problem, and with not a small amount of optimism, we submitted a fairly left field suggested draw for 3rds to Cricket NSW, combining a mix of Sunday play at DP South and strategic away games around the availability of Cahill but, understandably, they didn't want to go down that path of messing with the draws of various clubs and grades to that extent and directed us to play 3rds at Alexandria.

So, the challenge became to make a ground that had rarely ever tasted Grade cricket and benefitted from some unique quirks (i.e. "art deco" changerooms, tiny centre square routinely flogged each winter by Rugby League. trees inside the existing picket fence necessitating an



MIDDLE LEFT: "Royal" Alexandria Park.

BOTTOM RIGHT: A few of the regular helpers - Oscar Howard, Damian McCarthy, Tim Stewart, Hayden McCarthy & Glen Greenberg. unusually shaped boundary and, for good measure, no sightscreens or covers) into something satisfactory for the gig.

So there was plenty to do and some positive energy required from everyone, including the players who, once they had the situation and our strategy explained to them, were fantastic. North's old sightscreens were transferred, unfortunately in the fairly shabby state they had deteriorated into (and left that way) at DP. A new sopper, a cut to size cover, a made to measure and imported from Queensland trolley (thanks, Matty) were sorted - so, straight away, a bill of just under \$10K for the club. Add to that, a hefty monthly overtime bill for the council contractor, Green Options, to do some Saturday duty.

There are so many stories that flowed from these challenges in a post-lockdown world, and perhaps it's best to save them all for elsewhere and just thank the legends who helped us hit our target of Grade cricket at Royal Alexandria, including 3rds, not being a joke. Five guys, especially, did some serious hard yards for us, and further stood out because they often helped without it being for a team they or their kids were playing in. **Glen Greenberg, Tim Stewart, Chai Motalla, Peter Byrnes** ("I'll bring the hammers") and **Oscar Howard** were, week in, week out, willing and mostly able (sorry for stuffing your back, Glen) and endlessly committed to doing the best thing for the club, and **Matt Sanders** did some important work (and found the money for us to do it) at various times. I love you all - you are the heart and soul of the place and to have willing helpers made the coordination job a lot easier than it might have been. Tim even volunteered that he enjoyed things like urgent Saturday morning sightscreen repairs, coming as they did with some silly banter and a sense of achievement when we got it done.

To all the other guys (and their Dads - we know who they are) who helped, including **Brandon McLean** (how many 1sts skippers would do that?) and **Sam Edwards** (how many skippers out for extended time due to injury would keep helping?), thank you as well. That sort of assistance takes the sting out of many a frustrating day and only occurs because of the great culture our club has. And last but not least, **Craig Davis**, who could easily join in with the rest of the UNSW hierarchy in thinking we are a bit of a pain in the arse but never does, and has provided real practical help for us, especially in the sightscreen projects because he loves UNSW sporting clubs and cares about us. His organising of his very handy son to help with the screens was gold for us.

Our strategy of being the best tenant we could be at all our grounds paid dividends halfway through the season when circumstances at Cahill changed. Let's just say that our willingness to reliably sort out covering was not matched by the previous incumbent and we became a better option and now look to be top of the pecking order to use this facility, which is eminently suitable for lower grades and has the "bones" to be a venue for higher levels with a few infrastructure improvements. 3rds and



4ths played the second half of the season there and we benefited from the very dedicated and knowledgeable groundsman, Shane, who is a rare bird for a lower grade council ground. Thanks Shane, and we look forward to times ahead with you producing good cricket wickets for us. Many thanks also to Kevin Greene who, as President of an opposition club, goes over and above for us and acts purely in the best interests of the game of cricket whenever he can.



DP South

It was a season of two halves at South. In the first half there weren't too many complaints about the pitch, but the outfield was very slow to recover from a difficult winter and actually deteriorated badly towards the end of November, probably due to the overuse by other codes that was directly related to the loss of DP North.

MIDDLE RIGHT: David Phillips South. BOTTOM LEFT: New David Phillips netting system. Some carefully worded emails of complaint, and the willingness of **Dan Christian** to be quoted and to write to UNSW if necessary, saw some substantial renovation action occur going into Xmas and the outfield returned to a good standard for the New Year.

Sadly, at the same time, we lost our groundsman (Luke Hodges) when the workload and stressors of the DP role saw him look for another job. Curators of 1st Grade level are an increasingly scarce resource in Sydney and to lose one in the middle of the season at short notice was always going to create some problems - for a start, there's always an acclimatisation period for any new groundsman at any new venue and our new man was also pitched into a very busy period, including the 1st Grade 50 over finals. That said, Cameron looks to be dedicated, level headed and keen, so we look forward to working with him next season (and hope the turnover of groundsmen hits "pause"!).

Practice Nets

At the end of 21/22, our turf practice nets, the result of a UNSW tendering process, were in a non-operational state and had been shown to be unfit for purpose for our unique site. With it clearly a critical and urgent issue for the club, a "subcommittee" of myself, **Matt Sanders** and **Craig Davis** (Arc) worked on a new simpler design and Matt took on the job of dealing with our old friends, Gabba. This process, hampered by an extraordinarily wet winter, funding issues, (with UNSW Facilities not agreeing to help) and some last minute engineering issues, ultimately took six months. The final product was a success and for the rest of the season sat in the category of "no news is good news".

From Arc, Craig Davis continued to be an ally in the middle of a challenging situation balancing the needs of many sports competing for resources and time. Thanks, Craig.

Grants and Funding

In 2022/2023 we were successful in securing the following grants and funding (all figures have GST included):

Coaching

We received the full Cricket NSW Premier Cricket coaching grant of \$22,291, which was approved after consideration of our training facilities, intended coaching program, structure and staffing. Again our application was extremely strong due to the significant dedicated resources we were able to outline and the coaches we employ, which was further enhanced by the addition of **Steve Herzberg** this season.

General Cricket NSW Grant

The club continued to meet the criteria set by Cricket NSW for Premier Cricket to receive a full general grant of \$24,064. by satisfying our registration, financial reporting, uniform and competition sponsor requirements, as well as providing scorers and canteens in 1st Grade and adhering to the SCA Code of Conduct. Most of the background oversight and coordination of delivering these requirements on time is performed by the great **Darren Sue**.

Cricket Australia (CA) Funding

Rather than a grant, this assistance is funding from CA on the basis of direct reimbursement for costs associated with approved activities that are seen to promote the growth in participation of the game. Our support of Women's Cricket (grounds and grounds administration for the Universities teams), our Woolworths Blast activities, our Junior pathway/Academy/Green Shield trial processes and our conduct of an additional (to Grade) Metro Cup team all met this category but, this season, were not required to be included in our submission due to the club's sole funding of the new turf practice nets, which more than covered the maximum allocation of \$18377 available - which we received.

ACA Premier Cricket Program

This program assists us in gaining access to ex-first class players and employing them as coaches. We received the maximum allocation of \$7150 this season.

UNSW High Performance Club Funding

We received our usual UNSW funding, a base figure of \$8,000 due to our status as a High Performance Club, with a "top up", linked to the number of student and/or active alumni members that we have, to make a total of around \$10,000.

DAVID JEBB

GROUND BOOKING MANAGER & ADMINISTRATOR

COMMUNICATIONS REPORT

I was happy to take on the role of Communications Manager this year to boost relationships not only with players, but with all supporters, parents, coaches, volunteers and the wider UNSW Cricket community.

Over the past year, the club has made significant strides in enhancing its communication strategy, which has led to increased engagement from the club and sponsors. The club's strategy is centered on creating content that is fun, engaging and informative. Social media platforms, such as Facebook, WhatsApp and Instagram, are the primary channels used to communicate. We have added a Tik Tok account this year to bring in as many new viewers onto our club's content.

The benefit of increasing our online presence has already had an impact on attracting new players and sponsors to our club. Media relations are essential for the club to gain exposure and enhance its brand image. I would encourage everyone to follow and share UNSW Cricket content to increase the breadth of our community. I'd also like to encourage the club's community to get in contact about any news that is noteworthy around the club. While our team hears about most things, the more content the better so please pass on newsworthy information about UNSW Cricket Club to either Darren Sue or myself.

The players came out in force for its initial media day this season with more than 30 players getting head shots for posts throughout the season. These were used is posts that included:

- Team Selections:
- Milestones:
- Photos;
- Awards:
- Representative Selections;
- Player and Team Results;
- Team and Player of the Round;
- Sponsorship News;
- 'Pump up' Montages and Videos.

Having proper photos of players meant our team could become more creative and therefore more effective in our posts. There was even rumours of head shots being used by players on dating profiles......no names mentioned!

While we had a good turnout for our first year, we are looking to increase next season to have multiple media days so everyone can attend as well as adding to our photo library. I'd like to thank **Jamie Pavey** for his role in the media day and also **Mitch Law** for his efforts this year in providing some great photos of players in action during the season.





Jamie Pavey on the job at the clubs media day.....

Media Platforms Summary:

- Multiple WhatsApp Groups Main Group with over 200 participants;
- Facebook Over 2.6K followers;
- Instagram Over 1800 followers;



- Tik Tok Over 40,000 views in just a few months of operation;
- Saturday Sledge Facebook Over 650 followers;
- The club also has a website that is being maintained with important information for new players, green shield trials and events.

All of these have significantly increased over this year in comparison to previous years and is a reflection of the great work from **Jamie Pavey**. I'd like to personally thank Jamie for all the hard work he's put into making posts and montages for the pages. He's an outstanding young man who has a real future in the media. I'd also like to thank **John Lupton** for running the Saturday Sledge Facebook Page which has existed as part of the club's culture for over 40 years. It provides a unique insight into the games on the weekend. Sometimes while reading you aren't quite sure what actually happened in the match, but you can always count on getting a feel for the 'comradery' amongst the players.

Effective communication with players is crucial for the success of the club. The team ensures that all players are kept up to date with the latest information on game schedules, team selections, and training sessions. For this, I'd like to thank our Secretary **Darren Sue** for all the work he's done this season to make sure all the correct information is passed through the correct channels. I'd also like to thank our coaching staff and captains for their work with all the players. I'd also like to add that if anyone would like to become involved in the media team feel free to contact myself as there is plenty to post about at this great club!

#gothebees

WILLIAM CALOV COMMUNICATIONS MANAGER

ABOVE & RIGHT:

Henry's Hill during the T20 vs. Manly

Photo's taken by: John Lupton



COMPETITION TABLES - 2022/2023

NSW PREMIER CRICKET - CLUB CHAMPIONSHIP - THE SYDNEY SMITH CUP

Manly Warringah	1566	Mosman	1015
Parramatta	1391	Gordon	988
St George	1297	Western Suburbs	967
Northern District	1237	Sydney	959
Bankstown	1228	UNSW	817
UTS North Sydney	1198	Sutherland	751
Randwick Petersham	1168	Fairfield-Liverpool	729
Sydney University	1074	Blacktown Mounties	655
Eastern Suburbs	1069	Hawkesbury	520
Penrith	1061	Campbelltown Camden	492

Grade	Weighting Factor	Grade	Weighting Factor
First Grade	6.00	Fourth Grade	3.00
Kingsgrove Sports Twenty20 Cup	0.00	Fifth Grade	2.00
First Grade Limited-Overs Cup	0.00	Poidevin-Gray Shield	4.00
Second Grade	5.00	AW Green Shield	3.00
Third Grade	4.00		

NSW PREMIER CRICKET - F	IRS	ST	GR	ADE	(1	Гні	E B	BEL	.VI	DER	E (ວັບ	P)					
TEAM	Р	PTS	Q	NRR	w	L	TIE	N/R	BYE	FORF	DISQ	ADJ	RF	OF	WL R	Α	ОВ	WT
1 Sydney University	15	66	1.102	0.476	10	4	0	0	0	0	0	1	3160	895.4	128 30	46 9	98.1	136
2 Manly Warringah	15	61.9	1.625	0.498	9	4	0	2	0	0	0	-2	2967	845.1	99 26	92 8	393.4	146
3 Parramatta	15	60	1.261	0.537	9	5	0	1	0	0	0	1	3421	964.4	125 29	95 9	95.3	138
4 St George	15	59	1.566	0.487	9	3	0	1	0	0	0	2	3056	916.1	94 27	40	962	132
5 Northern District	15	56	1.151	0.238	8	4	0	0	0	0	0	1	2803	860.4	121 32	58 1	079.3	162
6 Randwick Petersham	15	54	1.134	-0.048	8	5	0	1	0	0	0	0	3438	967	118 31	33 8	369.2	122
7 Penrith	15	53	1.435	0.833	8	4	0	1	0	0	0	2	3736	870.3	95 35	07 ′	1014	128
8 UNSW	15	53	1.149	0.244	8	3	0	0	0	0	0	1	3809	1063.1	126 34	99 1	048.1	133
9 Bankstown	15	52	1.305	0.676	8	6	0	1	0	0	0	1	3362	902.4	122 31	04 1	018.3	147
10 Sydney	15	51	1.099	0.420	7	5	0	0	0	0	0	2	3425	967.2	121 35	011	122.1	136
11 Western Suburbs	15	40	0.891	-0.533	6	8	0	1	0	0	0	1	3149	994.3	139 31	52	852	124
12 Fairfield-Liverpool	15	37	0.916	-0.590	5	5	1	2	0	0	0	0	2858	941.5	112 34	54 9	952.5	124
13 Mosman	15	37	0.879	-0.006	6	7	0	1	0	0	0	-1	3842	988.4	138 37	68	968	119
14 Blacktown Mounties	15	33	0.620	-0.736	5	8	0	0	0	0	0	1	2982	999	161 36	10	970	121
15 UTS North Sydney	15	32	0.902	-0.517	5	8	0	0	0	0	0	0	3596	1083.3	137 35	49	925	122
16 Campbelltown Camden	15	29	0.866	-0.494	4	9	1	1	0	0	0	1	3269	967.2	121 35	25 9	909.5	113
17 Eastern Suburbs	15	28	0.887	-0.196	4	7	0	2	0	0	0	0	3488	943.1	122 35	12 9	901.4	109
18 Sutherland	15	20	0.738	-0.290	3	10	0	0	0	0	0	0	4026	1095.2	149 37	68	950	103
19 Gordon	15	15	0.705	-0.527	2	10	0	2	0	0	0	0	3662	934	142 35	08 7	788.4	96
20 Hawkesbury	15	14	0.600	-0.792	2	11	0	0	0	0	0	0	3287	1013.5	154 40	15 9	95.1	113

NSW PREMIER CRICKET	T - SEC	01	ID (S RA	DE	(1	Гні	ΕA	\LB	BER	r Cı	UF	<u>')</u>				
TEAM	Р	PTS	Q	NRR	w	Ĺ	TIE	N/R	BYE	FORF	DISQ A	NDJ	RF	OF	WL R	ов	WT
1 Manly Warringah	15	64	1.606	0.815	10	3	0	2	0	0	0	2	2990	798.4	102 248	1 847.	1 136
2 Northern District	15	60	1.345	0.361	9	2	1	3	0	0	0	0	2807	807.4	85 240	5 772.	2 98
3 Mosman	15	57	1.173	0.397	9	4	0	1	0	0	0	1	3158	871.2	100 314	9 975.	5 117
4 Gordon	15	56	1.143	0.357	9	4	0	2	0	0	0	0	3318	823	96 338	6 921.	3 112
5 Bankstown	15	55	1.032	0.312	9	6	0	0	0	0	0	1	3425	872.3	121 364	6 1009	9 133
6 St George	15	54	1.254	0.154	8	5	0	1	0	0	0	0	3405	926.3	114 314	3 892.	5 132
7 Eastern Suburbs	15	53		0.299	8	3	0	1	0	0	0	1	3131	897.3	93 326	8 1024	4 138
8 UTS North Sydney	15	52	1.269	0.293	8	5	0	2	0	0	0	2	2685	821	103 229	9 772.	1 112
9 Sydney University	15	51	1.243	0.645	8	5	0	0	0	0	0	1	3632	967.4	131 296	6 954.	2 133
0 Sydney	15	46	1.002	0.106	7	6	1	1	0	0	0	0	3147	837	104 323	80 884	107
1 Parramatta	15	43	0.931	-0.156	7	7	0	0	0	0	0	0	3650	1118.1	126 31	3 927.	4 102
2 Western Suburbs	15	39	0.970	0.301	6	7	0	1	0	0	0	1	3261	884	125 303	9 897.	1 113
3 Penrith	15	37	0.884	-0.254	6	8	0	0	0	0	0	0	2846	909.2	125 32°	7 950.	3 125
4 Campbelltown Camden	15	32	1.010	-0.445	5	8	0	2	0	0	0	0	2407	840.4	105 267	7 809	118
15 Randwick Petersham	15	31	0.804	-0.027	5	9	0	1	0	0	0	0	3211	798.5	127 352	0 869.	4 112
16 Hawkesbury	15	26	0.629	-0.884	4	9	0	2	0	0	0	0	2532	771.2	128 289	0 693.	3 92
17 UNSW	15	25	0.922	-0.039	4	10	0	0	0	0	0	0	3215	914.5	124 340	0 956.	5 121
18 Fairfield-Liverpool	15	21	0.605	-0.873	3	9	0	3	0	0	0	0	2575	812.3	112 330	6 817.	4 87
9 Sutherland	15	20.9	0.871	-0.649	3	8	0	3	0	0	0	-1	2711	868.3	106 27	8 731.	2 94
0 Blacktown Mounties	15	13	0.577	-0.878	2	12	0	1	0	0	0	0	2955	936.4	140 310	8 770.	3 85

NSW PREMIER CRICKET	r - T HII	RD	GR	ADE	E (Тн	Εľ	VIII	ГCI	HELI	L CI	UP	<u>)</u>					
TEAM		PTS		NRR	w	L				FORF			-	OF	WL	RA	ОВ	WT
1 Randwick Petersham	15	71	1.585	0.916	10	2	0	2	0	0	0	4 2	2635	694.2	96	2371	823.5	137
2 Parramatta	15	71	1.560	0.678	10	3	0	1	0	0	0	1 3	3016	747.4	99	2713	808.3	139
B Manly Warringah	15	68	1.781	0.851	10	4	0	1	0	0	0	3 2	2869	789.4	109	2128	765	144
UTS North Sydney	15	63	1.293	0.718	9	4	0	1	0	0	0	3 2	2917	724.3	110	2624	793.2	128
5 St George	15	60	1.196	0.762	9	4	1	1	0	0	0	2 2	2872	732.2	113	2677	847.2	126
6 Penrith	15	58	1.259	0.546	8	3	0	2	0	0	0	2 2	2581	774.4	112	2268	814.1	124
7 Eastern Suburbs	15	57	1.274	0.183	9	4	0	1	0	0	0	1 2	2874	765.3	99	3120	873.4	137
B Bankstown	15	56	1.194	-0.445	9	4	0	1	0	0	0	0 2	2914	854.5	98	2912	755.3	117
Western Suburbs	15	49	1.280	0.232	7	5	0	2	0	0	0	0 2	2590	724.3	96	2486	743.5	118
0 Sutherland	15	44	1.122	-0.004	7	7	0	0	0	0	0	1 2	2640	808.2	102	3183	973.1	138
1 UNSW	15	40	1.098	0.355	6	6	0	1	0	0	0	1 2	2871	787.5	121	2766	841.1	128
2 Gordon	15	39	1.117	0.285	6	6	0	2	0	0	0	0 3	3068	809.2	109	2846	811.5	113
3 Northern District	15	35	1.033	0.163	5	9	0	1	0	0	0	0 3	3220	831.5	119	3167	854.1	121
4 Fairfield-Liverpool	15	34	0.743	-0.480	4	7	1	1	0	0	0	0 2	2511	845.5	146	2382	690.4	103

15 Mosman	15	33	0.708 -0.262	5	8	0	1	0	0	0	1 31	39 800.5	149 3152	753.4	106	
16 Sydney University	15	26	0.766 -0.362	4	9	0	2	0	0	0	0 24	40 744.3	118 2672	734	99	
17 Blacktown Mounties	15	21	0.613 -1.428	3	9	0	2	0	0	0	0 25	96 829.1	I 144 3028	664.1	103	
18 Hawkesbury	15	20	0.661 -1.070	3	10	0	2	0	0	0	0 25	12 813.1	137 2745	659.5	99	
19 Sydney	15	10	0.630 -0.629	1	10	0	2	0	0	0	0 29	23 767.2	2 106 3194	719.3	73	
20 Campbelltown Camden	15	4	0.317 -1.780	0	11	0	4	0	0	0	0 16	57 625.2	2 130 2411	544.1	60	

NSW PREMIER CRICKET - F	OU	RT	гн (GRA	DE	(1	Гні	E F	REI	D C	UP)						
TEAM	Р	PTS	Q	NRR	w	Ĺ	TIE	N/R	BYE	FORF	DISQ	ADJ	RF	OF	WL	RA	ОВ	WT
1 Manly Warringah	15	76	1.965	0.747	11	2	0	2	0	0	0	0	2604	688.4	85 2	2385	786.1	153
2 Parramatta	15	64	1.692	1.469	10	3	0	1	0	0	0	2	2654	625.3	77 2	2729	984	134
3 Gordon	15	57	1.438	0.903	8	5	0	2	0	0	0	3	2123	604.4	94 2	2136	819.1	136
4 UTS North Sydney	15	56	1.151	0.105	8	5	0	2	0	0	0	2	2319	747.4	109 2	2107	703.1	114
5 Eastern Suburbs	15	53	1.272	0.531	8	3	0	2	0	0	0	1	2615	775	102 2	2337	822.1	116
6 Sydney	15	52	1.112	-0.133	8	4	0	3	0	0	0	1	2124	701.5	87 2	2414	764	110
7 Bankstown	15	52	1.104	-0.304	8	4	0	2	0	0	0	1	2535	811	1012	2704	788.2	119
8 St George	15	46	1.341	0.100	7	4	0	3	0	0	0	0	2492	773.3	84 2	2454	786.2	111
9 Northern District	15	46	1.080	0.200	7	4	0	3	0	0	0	0	2534	726.2	95 2	2469	750.5	100
10 Fairfield-Liverpool	15	45	1.061	0.455	7	5	0	3	0	0	0	0	2484	707.4	1112	2340	766	111
11 Western Suburbs	15	45	0.982	0.040	7	5	0	3	0	0	0	0	2519	731.5	107 2	2468	725.3	103
12 Randwick Petersham	15	38	0.855	-0.029	6	8	0	1	0	0	0	1	2708	825.4	134 2	2670	806.5	113
13 UNSW	15	34	1.104	0.047	5	7	0	3	0	0	0	1	2279	667.5	92 2	2400	713.1	107
14 Sutherland	15	34	0.976	-0.199	5	6	0	3	0	0	0	0	2342	748.4	1132	2272	682.4	107
15 Mosman	15	28	0.669	-0.727	4	8	0	3	0	0	0	1	2313	742.3	129 2	2438	634.3	91
16 Penrith	15	26	0.931	-0.149	4	9	0	1	0	0	0	0	2697	885.2	131 2	2476	774.5	112
17 Sydney University	15	26	0.767	-0.504	4	9	0	2	0	0	0	0	2081	783.2	129	1996	631.3	95
18 Blacktown Mounties	15	21	0.599	-0.674	3	9	0	3	0	0	0	0	1818	672.1	117 2	2177	644.1	84
19 Hawkesbury	15	17	0.632	-0.461	2	8	0	3	0	0	0	0	2216	749	127 2	2290	669.4	83
20 Campbelltown Camden	15	1	0.517	-1.417	0	14	0	1	0	0	0	0	2413	938.5	170 2	2608	654	95

NSW PREMIER CRICKET	- FIFT	Ή	GR	ADE	: (1	Гн	EΓ)Δ	VID	SH	I ER	W	000	C	UP)		
TEAM		PTS		NRR	w	L					DISQ			OF	WL	-	ОВ	WT
1 Manly Warringah	15	70	1.658	0.588	9	2	0	3	0	0	0	0	2029	588.4	83	2211	773.3	150
2 UTS North Sydney	15	70	1.500	0.733	11	3	0	1	0	0	0	3	2408	738	115	2037	805.2	146
3 Northern District	15	65	1.389	0.346	10	4	0	1	0	0	0	0	2544	744.5	109	2537	826.4	151
4 St George	15	59	1.427	1.287	9	2	0	3	0	0	0	1	2246	542.1	80	2399	840.2	122
5 Parramatta	15	53	1.658	1.122	7	3	0	3	0	0	0	2	2485	661.5	100	1573	597.4	105
6 Eastern Suburbs	15	51	1.132	0.508	7	5	0	2	0	0	0	2	2248	657.5	113	2178	748.4	124
7 Sutherland	15	51	1.124	0.428	8	6	0	0	0	0	0	2	2792	804.1	120	2546	836.4	123
8 Mosman	15	44	1.019	-0.142	7	6	0	2	0	0	0	0	2312	763	121	2361	744.1	126
9 Sydney University	15	44	0.993	-0.073	6	6	0	2	0	0	0	1	2028	735.1	122	2092	738.4	125
10 Randwick Petersham	15	42	0.984	0.016	6	8	0	1	0	0	0	1	2536	773.3	133	2634	807.3	136
11 Penrith	15	40	1.124	-0.210	6	6	0	3	0	0	0	1	1961	714.3	101	1951	660.1	113
12 Blacktown Mounties	15	40	0.993	0.150	6	6	0	3	0	0	0	1	1993	659.5	112	1970	686.3	110
13 Gordon	15	33	1.114	0.153	5	7	0	3	0	0	0	0	2122	673	102	1885	628.3	101
14 Bankstown	15	33	0.913	-0.399	5	7	0	2	0	0	0	0	2603	865.2	134	2489	730.2	117
15 Fairfield-Liverpool	15	33	0.818	0.173	5	8	0	1	0	0	0	1	2441	755	133	2423	791.5	108
16 UNSW	15	32	0.729	-0.720	5	8	0	0	0	0	0	0	2361	830.5	140	2774	778.5	120
17 Hawkesbury	15	31	0.715	-0.541	3	8	0	3	0	0	0	1	2140	747.5	156	2568	754.4	134
18 Western Suburbs	15	30	0.800	-0.463	4	7	0	3	0	0	0	2	1819	722.5	115	1819	610.2	92
19 Sydney	15	14	0.498	-1.945	2	11	0	2	0	0	0	0	2131	823.4	160	2644	583.2	99
20 Campbelltown Camden	15	11	0.495	-0.922	1	9	0	4	0	0	0	0	1732	661	112	1840	519.2	59

NSW Premier Cricket - First Grade Limited-Overs Cup

TEAM	Р	PTS	NRR	W	L	TIE	N/R	ADJ	RF	OF	RA	OB
1 St George	5	26	1.157	4	1	0	0	2	803	183	707	219
2 UNSW	5	25	1.127	4	1	0	0	1	1029	214.2	821	223
3 Campbelltown Camden	5	22	0.063	3	1	1	0	1	1095	244.5	1003	227
4 Penrith	5	20	1.030	3	2	0	0	2	921	186.1	940	240
5 Sydney	5	20	0.935	3	2	0	0	2	936	211	853	243
6 Northern District	5	19	0.351	3	2	0	0	1	718	181.3	787	218
7 Blacktown Mounties	5	19	-0.046	3	2	0	0	1	867	220	923	231
8 Sydney University	5	19	-0.129	3	2	0	0	1	720	199.5	731	196
9 Bankstown	5	18	0.484	3	2	0	0	0	995	218	920	225
10 Mosman	5	18	-0.978	3	2	0	0	0	987	232.2	1223	234
11 Parramatta	5	13	0.667	2	3	0	0	1	1017	224	865	223
12 Manly Warringah	5	13	-0.250	2	2	0	1	0	756	198.2	677	166
13 Sutherland	5	12	0.607	2	3	0	0	0	1072	220.2	929	218
14 Randwick Petersham	5	12	-0.295	2	3	0	0	0	1049	225	1080	218
15 UTS North Sydney	5	12	-0.580	2	3	0	0	0	985	231	1015	209
16 Western Suburbs	5	12	-1.141	2	3	0	0	0	843	242	831	179
17 Fairfield-Liverpool	5	11	-0.086	1	1	1	2	0	657	150	670	150
18 Eastern Suburbs	5	7	-1.149	1	3	0	1	0	815	200	882	169
19 Gordon	5	2	-0.880	0	3	0	2	0	645	142	761	140
20 Hawkesbury	5	0	-1.512	0	5	0	0	0	820	224.5	1112	215

KINGSGROVE SPORTS T20 CUP (SIXERS CONFERENCE)

TEAM	Р	PTS	NRR	W	L	TIE	N/R	ADJ	RF	OF	RA	OB
1 Gordon	6	15	1.212	5	1	0	0	0	922	118	791	120
2 St George	6	15	0.892	5	1	0	0	0	787	106.2	781	120
3 Sydney	6	12	0.421	4	2	0	0	0	902	119.5	810	114
4 Randwick Petersham	6	12	-0.116	4	2	0	0	0	911	120	916	119
5 Manly Warringah	6	12	-0.241	4	2	0	0	0	767	120	796	120
6 Mosman	6	6	-0.192	2	4	0	0	0	813	112.5	852	115
7 Sutherland	6	6	-0.266	2	4	0	0	0	772	113.4	847	120
8 Eastern Suburbs	6	6	-0.527	2	4	0	0	0	827	120	831	112
9 UNSW	6	3	-0.485	1	5	0	0	0	914	120	956	118
10 UTS North Sydney	6	3	-0.751	1	5	0	0	0	834	120	869	113

KINGSGROVE SPORTS T20 CUP (THUNDER CONFERENCE)

TEAM	Р	PTS	NRR	W	L	TIE	N/R	ADJ	RF	OF	RA	ОВ	
1 Bankstown	6	15	2.491	5	1	0	0	0	945	110.3	698	115	
2 Sydney University	6	15	2.181	5	1	0	0	0	920	98.5	784	110	
3 Penrith	6	15	1.365	5	1	0	0	0	900	107	768	109	
4 Blacktown Mounties	6	12	0.788	4	2	0	0	0	838	110	716	105	
5 Northern District	6	9	0.217	3	3	0	0	0	799	107.4	832	115	
6 Parramatta	6	6.5	-1.745	2	3	0	1	0	655	95.5	808	94	
7 Western Suburbs	6	6	-1.206	2	4	0	0	0	694	105.1	761	97	
8 Fairfield-Liverpool	6	3.5	-1.870	1	4	0	1	0	591	100	778	100	
9 Campbelltown Camden	6	3.5	-0.437	1	4	0	1	0	694	100	680	92	
10 Hawkesbury	6	0.5	-2.367	0	5	0	1	0	536	100	747	96	

POIDEVIN-C	ЭR	ΑY	SH	IIELI	D (Si	ΧE	RS	Co	NFER	ENCE)								
TEAM	Р	PTS	Q	NRR	W	L	TIE	N/R	BYE	FORF	DISQ	ADJ	RF	OF	WL	RA	ОВ	WT	
1 UTS North Sydney	6	24	1.380	0.341	6	0	0	0	0	0	0	0	935	169	41	892	171.5	54	
2 Manly Warringah	6	22	1.463	1.377	5	1	0	0	0	0	0	1	1098	180	45	850	180	51	
3 Randwick Petersham	6	15	1.592	0.199	4	2	0	0	0	0	0	0	894	158.5	32	912	168	52	
4 Gordon	6	15	0.761	0.329	3	3	0	0	0	0	0	0	973	160.5	50	920	160.5	36	
5 Sydney	6	13	1.211	1.204	2	4	0	0	0	0	0	1	798	138.3	43	720	158	47	
6 Mosman	6	12	0.844	0.395	3	3	0	0	0	0	0	0	1144	162	38	1141	171.1	32	
7 Eastern Suburbs	6	9	1.115	-0.363	3	3	0	0	0	0	0	0	816	162.2	41	910	168.5	51	
8 St George	6	6	0.677	-1.732	2	4	0	0	0	0	0	0	830	178.5	47	886	139	34	
9 Sutherland	6	3	0.854	-0.952	1	5	0	0	0	0	0	0	842	166	38	985	163.3	38	
IO UNSW	6	3	0.503	-0.951	1	5	0	0	0	0	0	0	926	155	46	1040	150.1	26	

POIDEVIN-G	ìR	ΔΥ	SH	IELI	n (Tı	W	1D	FR (CONF	ERENC	:E)							
TEAM	P		Q	NRR	w	L			BYE	FORF	DISQ	ADJ	RF	OF	WL	RA	ОВ	WT	
1 Northern District	6	25	1.974	2.107	6	0	0	0	0	0	0	1	1051	166.2	33	758	180	47	
2 Campbelltown Camden	6	19.5	1.837	0.861	4	1	0	1	0	0	0	1	719	128.2	21	708	149.2	38	
3 Parramatta	6	19.5	1.290	0.644	4	1	0	1	0	0	0	1	812	152.5	35	719	154	40	
4 Western Suburbs	6	12	1.041	-1.033	3	3	0	0	0	0	0	0	822	157.3	35	1015	162.2	45	
5 Bankstown	6	12	0.751	-0.215	2	4	0	0	0	0	0	0	955	171	54	989	170.3	42	
6 Blacktown Mounties	6	9	0.926	-0.486	3	3	0	0	0	0	0	0	777	180	42	859	178.5	43	
7 Fairfield-Liverpool	6	6.5	0.713	-0.893	2	3	0	1	0	0	0	0	764	149.1	35	765	127.1	25	
8 Sydney University	6	6	0.936	-0.544	2	4	0	0	0	0	0	0	838	170	44	915	167.1	45	
9 Penrith	6	6	0.696	0.110	1	5	0	0	0	0	0	0	875	160	41	827	154.2	27	
10 Hawkesbury	6	3.5	0.621	-0.711	1	4	0	1	0	0	0	0	803	152.5	36	861	144.2	24	

AW GREEN SHIELD (U16)

TEAM	Р	PTS	NRR	W	L	TIE	N/R	ADJ	RF	OF	RA	OB
1 Mosman	7	40	1.280	6	1	0	0	4	1286	300.4	1046	349
2 Parramatta	7	39	1.481	6	1	0	0	3	1422	313.2	1047	342
3 Sutherland	7	33	0.732	5	1	1	0	0	1378	328	1214	350
4 Hawkesbury	7	32	0.904	5	2	0	0	2	980	270.5	921	339
5 Gordon	7	25	0.395	4	3	0	0	1	1264	311.4	1259	344
6 Manly Warringah	7	25	0.472	4	3	0	0	1	1361	320.4	1222	324
7 Eastern Suburbs	7	25	0.554	4	3	0	0	1	1643	350	1446	349
8 Randwick Petersham	7	25	-0.203	4	2	0	1	0	1114	291.2	1178	292
9 Sydney	7	25	0.184	4	3	0	0	1	1106	310	1067	315
10 UTS North Sydney	7	24	-0.208	4	3	0	0	0	1147	349	1147	328
11 St George	7	21	-0.589	3	3	1	0	0	1297	349	1367	317
12 Bankstown	7	19	-0.285	3	4	0	0	1	1225	348.3	1220	321
13 Blacktown Mounties	7	19	-0.397	3	4	0	0	1	1205	324.2	1321	321
14 Western Suburbs	7	19	-0.476	3	4	0	0	1	994	306.2	1256	337
15 Penrith	7	18	-0.941	3	4	0	0	0	1094	340	1389	334
16 Northern District	7	13	0.053	2	4	0	1	0	1157	300	1122	295
17 Sydney University	7	13	-0.507	2	5	0	0	1	1137	324.1	1272	317
18 Campbelltown Camden	7	6	-0.859	1	6	0	0	0	1171	349.2	1196	284
19 Fairfield-Liverpool	7	6	-0.933	1	6	0	0	0	961	338	1147	303
20 UNSW	7	6	-0.796	1	6	0	0	0	1124	337.3	1229	298

	METROPOLITAN CUP										
	TEAM	Р	BYE	W1	wo	L1	LO	D	ВР	PTS	
1	Randwick Petersham (Gold)	13	1	8	0	2	0	3	3	60	
2	Penrith	13	1	9	0	2	0	2	0	56	
3	Warringah	13	1	7	0	2	0	4	3	55	(Q:1.114)
4	St George	13	1	3	2	3	0	5	2	55	(Q:1.282)
5	Gordon	13	1	8	0	2	0	3	3	54	, ,
6	Sydney University (Blue)	13	1	6	1	4	0	2	0	54	
7	Sydney University (Gold)	13	1	4	1	4	0	4	3	51	
8	Randwick Petersham (Green)	13	1	5	0	5	0	3	4	37	
9	UNSW	13	1	4	0	5	0	4	2	36	
10	North West Sydney (Gold)	13	1	4	0	3	1	5	3	32	
11	Blacktown Mounties (Black)	13	1	1	0	7	0	4	0	20	
12	North West Sydney (Maroon)	14	0	1	0	7	0	6	1	18	
13	Blacktown Mounties (Gold)	13	1	2	0	7	1	3	2	17	
14	Mosman	13	1	2	0	8	0	3	2	16	
15	Georges River	13	1	1	0	3	1	7	0	13	

CAPTAIN'S RECORDS - 2022/2023

Grade	Captain	Mts	Result OW ¹	ts OW ²	W1	T1	Draw	NR	L1	OL1	OL ²	WF	ВР	Tot. Pts	Win %	Pos
1st	Attenborough, Jack R K	2	-	-	1	-	-	-	1	-	-	-	-	6	50.0	
	McLean,Brandon J	8	-	-	3	-	3	1	1	-	-	-	-	22	42.9	
	Total	10	-	-	4	-	3	1	2	-	-	-	-	28	44.4	8th
1LO	McLean,Brandon J	7	-	-	5	-	-	-	2	-	-	-	-	24	71.4	
	Total	7	-	-	5	-	-	-	2	-	-	-	-	24	71.4	2nd
1T20	McLean,Brandon J	6	-	-	1	-	-	-	5	-	-	-	-	3	16.7	
	Total	6	-	-	1	-	-	-	5	-	-	-	-	3	16.7	9th
2nd	Calov,William J	1	-	-	1	-	-	-	-	-	-	-	-	6	100.0	
	Crofts, Aaron M	13	-	-	2	-	-	1	10	-	-	-	-	13	16.7	
	Hoey, Gavin A	1	-	-	1	-	-	-	-	-	-	-	-	6	100.0	
	Total	15	-	-	4	-	-	1	10	-	-	-	-	25	28.6	17th
3rd	Bhandari,Danny	1	-	-	1	-	-	-	-	-	-	-	-	6	100.0	
	Edwards,Samuel	13	-	-	4	-	2	1	6	-	-	-	-	27	33.3	
	Jesuthasan, Daniel R	1	-	-	1	-	-	-	-	-	-	-	-	6	100.0	
	Total	15	-	-	6	-	2	1	6	-	-	-	-	40	42.9	11th
4th	Siu,Daniel H	3	-	-	1	-	-	-	2	-	-	-	-	6	33.3	
	Viswasam,Tarik R	1	-	-	-	-	-	1	-	-	-	-	-	1	0.0	
	Williams, Charles D	11	-	-	4	-	-	2	5	-	-	-	-	26	44.4	
	Total	15	-	-	5	-	-	3	7	-	-	-	-	34	41.7	13th
5th	Bowcock, Daniel S	1	-	-	-	-	-	-	1	-	-	-	-	0	0.0	
	Motalla,Chaitanya	13	-	-	5	-	-	2	5	-	1	-	-	32	45.5	
	Roach, Jack P	1	-	-	-	-	-	-	-	-	1	-	-	0	0.0	
	Total	15	-	-	5	-	-	2	6	-	2	-	-	32	38.5	16th
6th	Howard, Oscar G H	12	-	-	3	-	-	3	5	-	-	-	-	21	33.3	
	Rajesh,Athul	2	-	-	2	-	-	-	-	-	-	-	1	13	100.0	
	Stewart, Timothy J	1	-	-	-	-	-	1	-	-	-	-	-	1	0.0	
	Total	15	-	-	5	-	-	4	5	-	-	-	1	35	45.5	9th
GS	McCarthy, Hayden D	7	-	-	1	-	-	-	6	-	-	-	-	6	14.3	
	Total	7	-	-	1	-	-	-	6	-	-	-	-	6	14.3	20th
PG	Attenborough,Jack R K	6	-	-	1	-	-	-	5	-	-	-	-	3	16.7	
	Total	6	-	-	1	-	-	-	5	-	-	-	-	3	16.7	10th
Club	Total	111	-	-	37	-	5	12	54	-	2	-	1	228	37.4	15th

Explanation of Headings

Mts = Matches as Captain

OW¹ = Outright win after leading on first innings
OW² = Outright win after trailing on first innings

W1 = Win on first innings
T1 = Tie on first innings
Draw = Drawn match
NR = No Result
L1 = Loss on first innings

OL¹ = Outright loss after leading on first innings
OL² = Outright loss after trailing on first innings

Bye = Bye (Metropolitan Cup Only – Maximum Points Gained in the Round Awarded for Bye)

WF = Win on Forfeit

BP = Bonus Points Gained (Limited Overs matches only)

Tot. Pts = Total Points Obtained

Win % = Percentage of matches won from matches played with a result

Pos = Final position/placing in competition



LEFT: Sutha and his victorious U14 State Challenge side in Dubbo.

FIRST GRADE REPORT



ABOVE: Dan Christian leads 1st Grade off after their T20 fixture vs Manly....Photo taken by: John Lupton

Season 23/23 was one where we took a number of steps closer to where we want to be, holding silverware up at the end of the year. As a side, we went from being competitive in most games, to feeling we could win any game from any situation. Our batting underbelly strengthened, our bowling attack toiled all year as a unit and we were strong in the field taking the majority of chances when we had to. We have been building over the last few years after blooding a many of younger players and we are on the precipice of it paying dividends. A huge thank you must go upfront to all the support the team received throughout the year. Janelle Carew, our loyal scorer was there week in and week out, listening to our dribble on the sidelines and always cracking a joke when she gets the chance. Ben Preece, Sutha Thanabalasingam, the Byrnes, Glen Greenberg and many more provided a stack of help and we are incredibly grateful for it.

The highlight of the season was our limited overs campaign where me made the semi-final. Strong throughout that format, we finished second in the round games only losing a single fixture and that form continued early in the finals with a very convincing win over Blacktown in the quarter final. Unfortunately in the semi against Sydney Uni we were only able to get half of the job. After a cracking performance with the ball managing to restrict the students to 161, we fell a dozen short with the bat meaning our time in the comp was done and a golden opportunity to play in the final went with it. An incredibly bitter pill to swallow but one that will no doubt hold us in good stead for next time we have that opportunity.

Our performance in the Belvidere Cup were also very strong, but was a case of close enough but not quite good enough, falling short of the final by a measly one point. We only lost three games throughout the season, which turned out to be the least in the whole comp. We did however have a number of draws and if we were being critical, there are a couple in there that we could've risked the loss of one point for the carrot of 6 points. It did though show that we were willing to get in to a tough grind with any opponent and ensured that every team knew they were in for a tough contest. A much improved output to what we have seen in years gone past and absolutely trending in the right direction.

A few players I want to call out who were incredible this year, **Jack Attenborough** once again showed that he is one of the brightest talents in NSW cricket scoring over 900 runs for the club across all formats, including 1 ton and 10 fifties. This led to his selection in second XI towards the end of the season and scoring his maiden ton in that format, a sign of no doubt what is to come. **Declan White** is another one who was superb, big Chair bowled arguably as well as I have ever seen him do. He collected 41 wickets at 23 including 3 michelle's, often taking important wickets at bloody important times when we needed him to do so. The final player to call out is overseas **Ben Green**, an absolute ripping lad from Somerset. He was a great addition to the team and felt like one of the lads almost instantaneously. We were very thankful for his experience and brain around the ground and is welcome any time he wants to come back!

On a personal level as captain, I want to say a huge thanks to all the team for their attitude and efforts throughout the season. It is such an honour to get to lead the team out every week and in addition to the positive results, it is the mateship that makes it such an enjoyable environment to be a part of.

Look out 23/24, the lads are going to be hunting for a flag.

BRANDON MCLEAN 1ST GRADE CAPTAIN



ABOVE:

(L) Suffan Hussan and Will Calov in his delivery stride, (R) and Ben Green vs. St. George.
Photo's taken by: Mitch Law.

RIGHT:

Suffan Hassan solid in defence in the 1LO QF vs. Blacktown.

BELOW:

1st Grades workhorse quicks would be satisfied with their results this season....(L) Declan White here vs. Manly returned an impressive 41 wickets, and (R) Hayden McLean against Eastern Suburbs was again a picture of consistency with 25 wickets. Photo's taken by: Jamie Pavey



	Venue		st Grade Two Day Matche Inns of:	Score	Ov	Inns of:	Score	Ov
2	Sydney	2D	University of NSW	163	73.4	Sydney University	1/82	23
	University 1		Padmanabhan,Krishna	58	(134		1/11	7
			Hassan,Suffan U	22	(77)			
	Captain:		n,Brandon J (Toss : Lost)	W	I A la		- Dt- AT D	
	Result: David Phillips					oned at 13:50 UNSWCC 1st Grad		00
	David Phillips South	2D	Eastern Suburbs Jamieson, Ethan C	9/375 d. 4/82	96 19	University of NSW Gilkes, Matthew R	5/378 201*	86. (149
	South		White, Declan O D	2/75	19	Hassan,Suffan U	92	(200
			McLean,Hayden C	1/42	20	Meppem,Ryan J	35	(58
			Wolcouri, raydori o	1742	20	Attenborough,Jack R K	23	(68
	Captain:	Attenbo	prough, Jack R K (Toss : Lost)			,		(00
	Result:		1st Innings (6 points) - (Match	4)				
	Howell Oval	2D	Penrith	8/353 d.	91	University of NSW	8/312	99
			Padmanabhan,Krishna	4/58	18	Attenborough, Jack R K	85	(141
			White,Declan O D	1/34	13	Wolter,William S	61	(59
						McLean, Hayden C	61	(206
	Captain:	Mcl ear	n,Brandon J (Toss : Lost)			Hassan,Suffan U	27	(56
	Result:		1 points) - (Match 6)					
	David Phillips	2D	University of NSW	220	110.	5 Sydney	214	71.5
	South		Hassan,Suffan U	91	(240	, ,	6/26	14.
			Byrnes, Thomas A	40	(94)		2/25	16
			Meppem,Ryan J	25	(109		2/54	17
			Green,Benjamin G F	23	(98)			
	Captain:		n,Brandon J (Toss : Won)					
_	Result:		1st Innings (6 points) - (Match					
	Rosedale Oval	2D	University of NSW	8/360 d.	100		9/313	90
			Attenborough, Jack R K	123	(205		4/69	21
			Jamieson,Ethan C	78 56*	(128		3/97	28
			Byrnes,Thomas A Meppem,Ryan J	56 ² 47	(72) (104			
	Captain:	Mcl ear	n,Brandon J (Toss : Won)	41	(104	,		
	Result:		1 points) - (Match 10)					
	David Phillips	2D	Northern Districts	352	96	University of NSW	8/314	96
	South		Grainger-Balding, Tyler P E	4/83	20	Wolter, William S	103	(197
			Jamieson,Ethan C	2/62	17	Green,Benjamin G F	61	(125
			White, Declan O D	2/82	22	Attenborough, Jack R K	56	(106
			Scoble,Thomas J	1/7	3.4	Scoble,Thomas J	45*	(65
	Captain:		n,Brandon J (Toss : Lost)	5 4 50 1				
	Result:		1 points) - (Match 17) Bracketin				2/22=	
	Hurstville Oval	2D	University of NSW	204	(150	St.George	8/207	84.
			Attenborough, Jack R K White, Declan O D	80 34*	(158		2/45 2/66	22 22.3
			Byrnes,Thomas A	28	(115 (52)		1/19	10
			McLean, Hayden C	24	(103		1/32	13
	Captain:	Attenbo	prough,Jack R K (Toss : Won)		(100	, calco, villian c	1702	10
				19) UNSWCC 1	st Grade I	Debut: JL Greenberg. Bracketing -	Day 1: MR Gilkes	(0.5
	Result:	match (only) / Day 2: JL Greenberg					
;	David Phillips	2D	Gordon	99	37	University of NSW	8/192 d.	50
	South		McLean, Hayden C	4/17	10	Scoble,Thomas J	51	(54
			White, Declan O D	4/34	14 5	Wolter, William S	48 24	(81
			Scoble, Thomas J	1/12	_	Grainger-Balding,Tyler P E	24	(26
			(2nd Inns)	1/12 196	5 82 .4	(2nd Inns)	6/57	15.3
			White, Declan O D	5/56	21.4		18	(19
			Grainger-Balding, Tyler P E	4/25	16	3.33.,23.,ja 3.		(.0
			McLean, Hayden C	1/48	23			
	Captain:	McLea	n,Brandon J (Toss : Lost)					
	Result:		1st Innings (6 points) - (Match					
	David Phillips	2D	Manly Warringah	268	103.		160	62.
	South		Scoble,Thomas J	5/41	21	McLean,Brandon J	41	(83
			McLean, Hayden C	3/44	23.1		38	(83
			Padmanabhan,Krishna	1/34	11	Hassan,Suffan U Grainger-Balding,Tyler P E	29 24	(103
	Captain:	McI ac	n,Brandon J (Toss : Lost)			Grainger-Daluing, Tyler P E	24	(64
	Capiain. Result:		n,Brandon J (1088 : L081) n 1st Innings (0 points) - (Match	1 22)				
	North Sydney		University of NSW	6/302	50	North Sydney	219	49.
	Oval	_5	Gilkes, Matthew R	79	(58)		4/45	9.2
			Attenborough, Jack R K	71	(83)		3/31	9
			Hassan,Suffan U	49	(50)		2/46	10
			Byrnes,Thomas A	45*	(25)	Tremain, Christopher P	1/36	10
	Captain:		n,Brandon J (Toss : Lost)	00/16				
	Result:	Win on	1st Innings (6 points) - (Match	23) LO not formi	ng part of	the 1LO competiton		
			st Grade Limited-Overs Co					
		t Inns o		Score		nns of:	Score	Ov
			rsity of NSW	8/212		Bankstown	1/122	28.3
P	Oval		e,Thomas J	58	(87)			
١			in,Brandon J	36	(54)			
١			ın,Hayden C	26* 23*	(33)			
L	antain: Mal		em,Ryan J	23"	(40)			
			andon J (Toss : Lost) Innings (0 points) - (Match 1) (Rd1) Rankstown	DIS Par	Score Target = 98. Match abandon	ed at 5.11 nm III	ופאורר
1			TPE Grainger-Balding, RJ Me			Score ranger - 30. Match abandon	ου αι σ. π η μπ. ΟΓ	100000
F			vick-Petersham	9/209		University of NSW	2/210	40.5
			er-Balding,Tyler P E	3/39		Attenborough, Jack R K	79	(100)
2	hillips		,					
2 E	hillips South		em.Rvan J	2/20	5	Hassan.Suffan U	56*	(62)
2 E	Phillips South	Мерре	em,Ryan J son.Ethan C	2/20 1/27		Hassan,Suffan U Jamieson.Ethan C	56* 43	(62) (47)
E F		Meppe	em,Ryan J son,Ethan C anabhan,Krishna	2/20 1/27 1/32	10 ,	Hassan,Suffan U Jamieson,Ethan C Green,Benjamin G F	56* 43 26*	(62) (47) (37)

Result: O3 David	Win on 1st Innings (6 points) - (Match 1 LO University of NSW	3) (R0 7) UNSWO	48	Mosman	112	25.5
Phillips	Byrnes,Thomas A	57	(60)	Calov,William J	5/32	6.5
South	Meppem,Ryan J	55 54*	(56)	White, Declan O D	3/20	6
	Padmanabhan,Krishna	51*	(44)	Meppem,Ryan J	1/10	3
0	McLean,Brandon J	39	(43)			
Captain:	McLean,Brandon J (Toss: Lost)	4) (D 10) D 1		10		
Result:	Win on 1st Innings (6 points) - (Match 1					
O4David	LO University of NSW	238	45.3	Hawkesbury	179	39.5
Phillips	Jamieson,Ethan C	98	(97)	Grainger-Balding,Tyler P E	3/26	7
South	Attenborough, Jack R K	31	(32)	White, Declan O D	3/38	7
	Grainger-Balding, Tyler P E	26	(29)	McLean, Hayden C	2/19	7.5
	Byrnes,Thomas A	20	(28)	Jamieson,Ethan C	1/23	8
Captain:	McLean,Brandon J (Toss : Lost)					
Result:	Win on 1st Innings (6 points) - (Match 1					
O5 David	LO University of NSW	202	46	Parramatta	8/199	47
Phillips	Attenborough, Jack R K	51	(86)	White, Declan O D	5/32	10
South	Hassan,Suffan U	45	(63)			
	Jamieson,Ethan C	28	(54)			
	McLean,Brandon J	25	(25)			
Captain:	McLean, Brandon J (Toss: Lost)					
Result:	Win on 1st Innings (6 points) - (Match 1	6) (Rd 10) Rain r	educed to	47 overs per side.		
QF David	LO Blacktown	184	39.3	University of NSW	2/189	38.5
Phillips	Tremain, Christopher P	3/34	7.3	Attenborough, Jack R K	64	(76)
South	Grainger-Balding, Tyler P E	3/38	8	Hassan,Suffan U	57*	(92)
	Padmanabhan,Krishna	2/26	9	Green,Benjamin G F	34*	(48)
	McLean, Brandon J	1/10	2	•		. ,
Captain:	McLean, Brandon J (Toss: Lost)					
Result:	Win on 1st Innings - (Match 18)					
SF David	LO Sydney University	161	48.3	University of NSW	9/149	50
Phillips	White, Declan O D	5/32	9.3	Attenborough, Jack R K	67	(118
South	Meppem,Ryan J	3/38	10	Hassan,Suffan U	26	(84)
	McLean, Hayden C	1/18	10	Scoble,Thomas J	20	(24)
Captain:	McLean,Brandon J (Toss : Lost)	** **				(/
Result:	Loss on 1st Innings - (Match 20)					

MATCH SUMMARIES - Kingsgrove Sports Twenty20 Cup 2022/2023

	Venue	Fmt	Inns of:	Score	Ov	Inns of:	Score	Ov
2	Caringbah	T20	University of NSW	7/129	20	Sutherland	5/132	18.2
	Oval		Ho,Gavin T	28*	(19)	Jamieson,Ethan C	2/21	4
			Attenborough, Jack R K	22	(19)	Calov,William J	1/15	3
			McLean,Brandon J	20	(22)	McLean, Hayden C	1/25	3
	Captain:		n,Brandon J (Toss : Lost)					
	Result:	Loss or	n 1st Innings (0 points) - (Match 5) UNS					
1	Waverley	T20		3/150	20	University of NSW	6/136	20
	Oval		Padmanabhan,Krishna	2/22	4	Byrnes,Thomas A	37	(26)
			Meppem,Ryan J	1/29	4	Attenborough, Jack R K	30	(35)
						Meppem,Ryan J	22*	(15)
	Captain:		n,Brandon J (Toss : Won)					
			n 1st Innings (0 points) - (Match 3) Was	hed Out (Gr	ound Close	d) 9/10/22. Match Re-scheduled for	30/10/22. UNSW	/CC 1T20
	Result:		AT Drew.					
3	David	T20	University of NSW	7/180	20	Mosman	8/159	20
	Phillips		McLean,Brandon J	54	(31)	Grainger-Balding,Tyler P E	4/31	4
	South		Attenborough, Jack R K	53	(30)	Jamieson,Ethan C	1/12	2
			Hassan,Suffan U	43	(29)	McLean,Hayden C	1/21	4
	Captain:		n,Brandon J (Toss : Won)					
	Result:		1st Innings (3 points) - (Match 7)					
4	David	T20		4/170	20	University of NSW	7/165	20
	Phillips		Green,Benjamin G F	2/41	4	Grainger-Balding,Tyler P E	71	(40)
	South		Padmanabhan,Krishna	1/23	4	Green,Benjamin G F	27	(26)
						McLean,Hayden C	20*	(5)
	Captain:		n,Brandon J (Toss : Lost)					_
_	Result:		n 1st Innings (0 points) - (Match 9) UNS					
5	David	T20		8/196	20	University of NSW	156	20
	Phillips		Christian, Daniel T	2/42	4	Attenborough, Jack R K	40	(23)
	South		Grainger-Balding, Tyler P E	2/42	3	Grainger-Balding, Tyler P E	32	(17)
	0		Jamieson,Ethan C	1/20	4	Green,Benjamin G F	26	(18)
	Captain:		n,Brandon J (Toss : Lost)					
_	Result:		n 1st Innings (0 points) - (Match 11)	7/1.40		0.0	E/4.40	40.4
6	David	T20		7/148	20	St.George	5/149	19.4
	Phillips		Attenborough, Jack R K	58	(39)	Calov, William J	1/22	4
	South	Mala	Green,Benjamin G F	35	(35)	Jamieson,Ethan C	1/25	4
	Captain:		n,Brandon J (Toss : Won)					
	Result:	LOSS O	n 1st Innings (0 points) - (Match 12)					

BATTING - 1st Grade Combined 2022/2023

Nama	Mto Inn No US Dung
Lowest Score For:	156 vs Gordon (Rd5)
Highest Score For:	5/378 vs Eastern Suburbs (Rd3)
Runs / Over:	4.00
Balls / Wicket:	41.98
Average / Wicket:	27.96
Wickets Lost:	181
Runs Scored For:	5061
Overs Faced:	1266.3

LOWCSI OCOIC I OI.	100 13 0	oraori	(1100	,													
Name	Mts	lnn	No	HS	Runs	Avg	50	100	S/R	4s	6s	Ct	Wk	St	RD	RI	Pts
Gilkes, Matthew R	3.5	4	1	201*	295	98.33	1	1	127.16	28	15	-	3	1	-	-	556 **
Attenborough, Jack R K	21.5	23	-	123	991	43.09	10	1	70.18	104	15	13	2	-	1	1	1197
Scoble,Thomas J	8	9	1	58	269	33.63	2	-	68.97	24	10	4			-	-	659
Hassan,Suffan U	22	23	2	92	616	29.33	4	-	49.84	52	21	6			-	-	689
McLean, Hayden C	19	14	7	61	190	27.14	1	-	37.77	11	4	5			-	1	815
Wolter, William S	8.5	10	-	103	262	26.20	1	1	61.07	32	3	2			-	-	467

Meppem,Ryan J	15	14	3	55	271	24.64	1	-	56.69	16	5	4			-	4	433
Green,Benjamin G F	14	15	2	61	312	24.00	1	-	56.01	20	9	13			-	-	823
Byrnes, Thomas A	21	20	3	57	370	21.76	2	-	71.15	34	7	3	35	1	-	5	1298
Jamieson, Ethan C	17.5	17	1	98	332	20.75	2	-	65.48	32	4	4			-	1	905
McLean, Brandon J	21	20	2	54	340	18.89	1	-	66.80	32	6	10			-	-	386
Grainger-Balding, Tyler P E	14	13	1	71	203	16.92	1	-	78.68	7	16	3			1	-	619
Padmanabhan,Krishna	23	18	7	58	185	16.82	2	-	57.99	13	1	5			-	2	750
White, Declan O D	21	11	8	34*	48	16.00	-	-	30.00	4	1	4			-	1	1225
Also Batted:																	
Ho,Gavin T	3	3	2	28*	32	32.00	_	_	133.33	2	1	-			-	_	-
Hawksworth,Luke R	1	1	-	14	14	14.00	-	_	93.33	2	-	-			-	-	-
Christian, Daniel T	3	3	_	17	39	13.00	_	_	97.50	1	1	1			-	1	-
Drew, Aidan T	2	1	-	12	12	12.00	-	_	21.43	-	-	-			-	-	12
Calov, William J	9	1	-	0	0	0.00	-	_	0.00	-	-	2			-	-	250
Thanabalasingam,Suthangan K	1	1	-	0	0	0.00	-	_	0.00	-	-	-			-	-	-
Tremain, Christopher P	2	1	1	10*	10	-	-	-	142.86	-	1	1			-	-	60
Creer,Bailey A	1	-	-	-	-	-	-	-	-	-	-	-	1	-	-	-	-
Crofts, Aaron M	1	-	-	-	-	-	-	-	-	-	-	-			-	-	10
Greenberg, Jake L	0.5	-	-	-	-	-	-	-	-	-	-	1			1	-	40
Extras	•				270												
LINCW 1st Crade Debut		DA (2000	- ^ ^ ^ _	rofto	AT Drow	DO	Cro	on II C	roonh	ora I	Вυ	NA JAONA	orth			

UNSW 1st Grade Debut:

BA Creer, AM Croft
** New club record (Batting Average – 1st Grade Combined Competitions) BA Creer, AM Crofts, AT Drew, BGF Green, JL Greenberg, LR Hawksworth.

BATTING - 1st Grade Two Day Matches 2022/2023

Overs Faced: Runs Scored For: 827.2 2662 Wickets Lost: 89 Average / Wicket: 29.91 Balls / Wicket: 55.78 Runs / Over: 3.22

Highest Score For: Lowest Score For: 5/378 vs Eastern Suburbs (Rd3) 160 vs Manly Warringah (Rd14)

Lowest Score For:	160 VS IV	⁄ianiy v	varrin	gan (Ro	114)												
Name	Mts	lnn	No	HS	Runs	Avg	50	100	S/R	4s	6s	Ct	Wk	St	RD	RI	Pts
Gilkes,Matthew R	2.5	3	1	201*	281	140.50	1	1	131.92	27	14	-	1	1	-	-	556
Scoble,Thomas J	4	5	1	51	177	44.25	1	-	67.05	12	9	2			-	-	502
White, Declan O D	10	6	5	34*	44	44.00	-	-	30.56	4	1	2			-	-	784
Attenborough, Jack R K	9.5	11	-	123	463	42.09	4	1	57.30	49	5	7			1	-	863
Hassan,Suffan U	10	11	-	92	325	29.55	2	-	40.93	38	6	2			-	-	455
Byrnes,Thomas A	10	11	3	56*	211	26.38	1	-	59.94	19	3	3	23	1	-	1	931
Wolter,William S	7.5	9	-	103	232	25.78	1	1	58.44	26	3	2			-	-	427
McLean, Hayden C	9	7	2	61	121	24.20	1	-	28.01	7	1	3			-	-	686
Green,Benjamin G F	5	6	-	61	142	23.67	1	-	40.34	9	3	9			-	-	737
Meppem,Ryan J	6	6	-	47	130	21.67	-	-	41.27	11	1	1			-	1	220
Padmanabhan,Krishna	10	8	3	58	104	20.80	1	-	45.61	5	-	1			-	-	479
Jamieson,Ethan C	7.5	7	-	78	121	17.29	1	-	48.79	10	-	1			-	-	601
McLean,Brandon J	8	9	1	41	125	15.63	-	-	47.89	12	2	2			-	-	195
Grainger-Balding,Tyler P E	4	5	1	24	52	13.00	-	-	39.69	-	4	1			-	-	362
Also Batted:																	
Drew,Aidan T	1	1	-	12	12	12.00	-	-	21.43	-	-	-			-	-	12
Calov,William J	4	1	-	0	0	0.00	-	-	0.00	-	-	-			-	-	30
Tremain, Christopher P	1	1	1	10*	10	-	-	-	142.86	-	1	1			-	-	60
Greenberg, Jake L	0.5	-	-	-	-	-	-	-	-	-	-	1			1	-	40
Evtras					112												

BATTING - 1st Grade Limited-Overs Cup 2022/2023

Overs Faced: Runs Scored For: 319.1 1485 Wickets Lost: 48 Average / Wicket: 30.94 Balls / Wicket: 39.90 Runs / Over: 4.65

Highest Score For: Lowest Score For: 7/285 vs Mosman (LO3) 202 vs Parramatta (LO5)

Lowest Score For:	202 VS F	arram	αττα (L	.05)													
Name	Mts	lnn	No	HS	Runs	Avg	50	100	S/R	4s	6s	Ct	Wk	St	RD	RI	Pts
Attenborough, Jack R K	7	7	-	79	325	46.43	4	-	70.96	35	1	5			-	1	334
Hassan,Suffan U	7	7	2	57*	212	42.40	2	-	56.68	12	9	3			-	-	234
Jamieson,Ethan C	4	4	-	98	169	42.25	1	-	84.92	19	4	2			-	-	304
Meppem,Ryan J	4	3	1	55	81	40.50	1	-	77.14	4	2	2			-	1	213
McLean, Hayden C	5	4	3	26*	33	33.00	-	-	60.00	2	-	1			-	-	129
Padmanabhan,Krishna	7	5	2	51*	76	25.33	1	-	95.00	8	1	3			-	1	271
Scoble,Thomas J	4	4	-	58	92	23.00	1	-	73.02	12	1	2			-	-	157
McLean,Brandon J	7	5	-	39	111	22.20	-	-	75.51	14	-	4			-	-	191
Green,Benjamin G F	6	6	2	34*	82	20.50	-	-	65.08	5	3	3			-	-	86
Byrnes,Thomas A	7	5	-	57	100	20.00	1	-	80.65	9	2	-	10	-	-	2	367
Grainger-Balding,Tyler P E	6	4	-	26	47	11.75	-	-	72.31	1	3	1			-	-	257
White,Declan O D	7	4	2	3*	4	2.00	-	-	25.00	-	-	-			-	1	441
Also Batted:																	
Wolter,William S	1	1	-	30	30	30.00	-	-	93.75	6	-	-			-	-	40
Gilkes,Matthew R	1	1	-	14	14	14.00	-	-	73.68	1	1	-	2	-	-	-	-
Calov,William J	2	-	-	-	-	-	-	-	-	-	-	-			-	-	220
Crofts,Aaron M	1	-	-	-	-	-	-	-	-	-	-	-			-	-	10
Tremain, Christopher P	1	-	-	-	-	-	-	-	-	-	-	-			-	-	-
Extras					109												

BATTING - Kingsgrove Sports Twenty20 Cup 2022/2023

Overs Faced: 120 Runs Scored For: 914 Wickets Lost: 44 Average / Wicket: 20.77 Balls / Wicket: 16.36 Runs / Over: Highest Score For: 7.62

7/180 vs Mosman (Rd3)

Lowest Score For:	156 vs 0	ordon	(Rd5)													
Name	Mts	Inn	No	HS	Runs	Avg	50	100	S/R	4s	6s	Ct	Wk	St	RD	RI	Pts
Attenborough, Jack R K	5	5	-	58	203	40.60	2	-	139.04	20	9	1	2	-	-	-	-
McLean,Hayden C	5	3	2	20*	36	36.00	-	-	225.00	2	3	1			-	1	-
Ho,Gavin T	3	3	2	28*	32	32.00	-	-	133.33	2	1	-			-	-	-
Green,Benjamin G F	3	3	-	35	88	29.33	-	-	111.39	6	3	1			-	-	-
Grainger-Balding,Tyler P E	4	4	-	71	104	26.00	1	-	167.74	6	9	1			1	-	-
McLean,Brandon J	6	6	1	54	104	20.80	1	-	102.97	6	4	4			-	-	-
Meppem,Ryan J	5	5	2	22*	60	20.00	-	-	103.45	1	2	1			-	2	-
Hassan,Suffan U	5	5	-	43	79	15.80	-	-	116.18	2	6	1			-	-	-
Byrnes,Thomas A	4	4	-	37	59	14.75	-	-	134.09	6	2	-	2	-	-	2	-
Christian, Daniel T	3	3	-	17	39	13.00	-	-	97.50	1	1	1			-	1	-
Jamieson,Ethan C	6	6	1	14	42	8.40	-	-	70.00	3	-	1			-	1	-
Padmanabhan,Krishna	6	5	2	2	5	1.67	-	-	45.45	-	-	1			-	1	-
Also Batted:																	
Hawksworth,Luke R	1	1	-	14	14	14.00	-	-	93.33	2	-	-			-	-	-
Thanabalasingam,Suthangan K	1	1	-	0	0	0.00	-	-	0.00	-	-	-			-	-	-
White,Declan O D	4	1	1	0*	0	-	-	-	-	-	-	2			-	-	-
Drew,Aidan T	1	-	-	-	-	-	-	-	-	-	-	-			-	-	-
Creer,Bailey A	1	-	-	-	-	-	-	-	-	-	-	-	1	-	-	-	-
Calov,William J	3	-	-	-	-	-	-	-	-	-	-	2			-	-	-
Extras					49												



An elegant looking **Jack Attenborough** (R), and skipper **Brandon McLean** (L) getting on with the job in 1st Grades T20 fixture vs. Sutherland.

Photo's taken by: Mitch Law

BOWLING-	· 1st Grade -	Combined	2022/2023
-----------------	---------------	----------	-----------

Overs Bowled:	1221.1
Runs Scored Against:	4800
Wickets Taken:	186
Average / Wicket:	25.81
Balls / Wicket:	39.39
Runs / Over:	3.93

Highest Score Against: Lowest Score Against: 9/375 vs Eastern Suburbs (Rd3) 99 vs Gordon (Rd13)

Lowoot Cool o 7 igain lot.	00 10 0010	2011 (1 tu	.0)								
Name	0	М	W	R	Best	Avg	Econ	S/R	5wi	Wd	Nb
Grainger-Balding, Tyler P E	123	23	25	518	4/25	20.72	4.21	29.52	-	17	11
White, Declan O D	251.4	34	41	956	5/32	23.32	3.80	36.83	3	27	5
McLean, Hayden C	216	57	25	624	4/17	24.96	2.89	51.84	-	5	1
Scoble, Thomas J	61.4	12	7	198	5/41	28.29	3.21	52.86	1	6	1
Jamieson,Ethan C	156.2	11	21	638	4/45	30.38	4.08	44.67	-	8	2
Meppem,Ryan J	67.5	2	10	320	3/38	32.00	4.72	40.70	-	6	8
Padmanabhan,Krishna	212.2	26	22	818	4/58	37.18	3.85	57.91	-	17	7
Calov,William J	69.5	9	8	309	5/32	38.63	4.42	52.38	1	8	2
Also Bowled:											
Green,Benjamin G F	18.2	4	8	67	6/26	8.38	3.65	13.75	1	1	-
Tremain, Christopher P	17.3	3	4	70	3/34	17.50	4.00	26.25	-	1	-
McLean,Brandon J	5	-	1	30	1/10	30.00	6.00	30.00	-	2	-
Christian, Daniel T	11.4	-	3	93	2/42	31.00	7.97	23.33	-	2	-
Crofts, Aaron M	4	-	-	20	0/20	-	5.00	-	-	-	-
Thanabalasingam,Suthangan K	1	-	-	5	0/5	-	5.00	-	-	2	-
Drew,Aidan T	5	-	-	42	0/17	-	8.40	-	-	-	-
Extras	•			92							

BOWLING - 1st Grade Two Day Matches 2022/2023

824
2678
95
28.19
52.04
3.25

Highest Score Against:
Lowest Score Against: 9/375 vs Eastern Suburbs (Rd3) 99 vs Gordon (Rd13)

Name	0	M	W	R	Best	Avg	Econ	S/R	5wi	Wd	Nb
Scoble, Thomas J	45.4	12	7	111	5/41	15.86	2.43	39.14	1	2	1
McLean, Hayden C	159.1	52	17	367	4/17	21.59	2.31	56.18	-	3	-
Grainger-Balding, Tyler P E	72	21	9	218	4/25	24.22	3.03	48.00	-	-	8
White, Declan O D	185.1	30	23	587	5/56	25.52	3.17	48.30	1	2	4
Jamieson,Ethan C	109.2	9	14	429	4/45	30.64	3.92	46.86	-	1	1
Padmanabhan,Krishna	137.2	20	12	460	4/58	38.33	3.35	68.67	-	3	6
Meppem,Ryan J	40	2	2	179	1/47	89.50	4.48	120.00	-	-	7
Calov,William J	47	9	1	179	1/32	179.00	3.81	282.00	-	-	1
Also Bowled:											
Green,Benjamin G F	14.2	4	6	26	6/26	4.33	1.81	14.33	1	-	-
Tremain, Christopher P	10	3	1	36	1/36	36.00	3.60	60.00	-	1	-
McLean, Brandon J	1	-	-	2	0/2	-	2.00	-	-	-	-
Drew, Aidan T	3	-	-	25	0/25	-	8.33	-	-	-	-
Extras	•			59							

BOWLING - 1st Grade Limited-Overs Cup 2022/2023

Overs Bowled:	279.1
Runs Scored Against:	1166
Wickets Taken:	58
Average / Wicket:	20.10
Balls / Wicket:	28.88
Runs / Over:	4.18

9/209 vs Randwick-Petersham (LO2) 112 vs Mosman (LO3) Highest Score Against:

Lowest Score Against:

LOWOOL GOOLG / Igainot.	1 12 40 14100	,,,,a,, (E.	00,								
Name	0	М	W	R	Best	Avg	Econ	S/R	5wi	Wd	Nb
Meppem,Ryan J	19.3	-	6	78	3/38	13.00	4.00	19.50	-	6	1
White,Declan O D	54.3	4	18	258	5/32	14.33	4.73	18.17	2	19	1 **
Grainger-Balding,Tyler P E	39	2	10	169	3/26	16.90	4.33	23.40	-	16	2
Padmanabhan,Krishna	52	6	6	175	2/26	29.17	3.37	52.00	-	7	-
McLean, Hayden C	39.5	5	4	123	2/19	30.75	3.09	59.75	-	1	-
Jamieson,Ethan C	31	2	2	108	1/23	54.00	3.48	93.00	-	5	1
Also Bowled:											
Tremain, Christopher P	7.3	-	3	34	3/34	11.33	4.53	15.00	-	-	-
Calov,William J	11.5	-	5	69	5/32	13.80	5.83	14.20	1	7	-
McLean,Brandon J	4	-	1	28	1/10	28.00	7.00	24.00	-	2	-
Crofts,Aaron M	4	-	-	20	0/20	-	5.00	-	-	-	-
Scoble,Thomas J	16	-	-	87	0/40	-	5.44	-	-	4	-
Extras				17							

^{**} New Club Record (Bowling Aggregate – 1st Grade LO)

BOWLING - Kingsgrove Sports Twenty20 Cup 2022/2023

Overs Bowled:	118
Runs Scored Against:	956
Wickets Taken:	33
Average / Wicket:	28.97
Balls / Wicket:	21.45
Runs / Over:	8.10
Highest Score Against:	8/196 vs Gordon (Rd5)
Lowest Score Against:	156 vs Gordon (Rd5)

Name	0	M	W	R	Best	Avg	Econ	S/R	5wi	Wd	Nb
Jamieson,Ethan C	16	-	5	101	2/21	20.20	6.31	19.20	-	2	-
Grainger-Balding,Tyler P E	12	-	6	131	4/31	21.83	10.92	12.00	-	1	1

Calov,William J	11	-	2	61	1/15	30.50	5.55	33.00	-	1	1
Christian, Daniel T	11.4	-	3	93	2/42	31.00	7.97	23.33	-	2	-
Meppem,Ryan J	8.2	-	2	63	1/21	31.50	7.56	25.00	-	-	-
McLean, Hayden C	17	-	4	134	1/21	33.50	7.88	25.50	-	1	1
Padmanabhan,Krishna	23	-	4	183	2/22	45.75	7.96	34.50	-	7	1
White, Declan O D	12	-	-	111	0/23	-	9.25	-	-	6	-
Also Bowled:											
Green,Benjamin G F	4	-	2	41	2/41	20.50	10.25	12.00	-	1	-
Drew,Aidan T	2	-	-	17	0/17	-	8.50	-	-	-	-
Thanabalasingam,Suthangan K	1	-	-	5	0/5	-	5.00	-	-	2	-
Extras				16							

PARTNERSHIPS - 1st Grade Two Day Matches 2022/2023

Wkt	Rd	Opponent	Inn	Bat 1	Sc	Bat 2	Sc	P/S
1st	15	North Sydney	1	Gilkes,Matthew R	79	Attenborough, Jack R K	71	117
1st	3	Eastern Suburbs	1	Attenborough, Jack R K	23	Hassan,Suffan U	92	68
2nd	6	Fairfield-Liverpool	1	Jamieson,Ethan C	78	Attenborough,Jack R K	123	168
2nd	3	Eastern Suburbs	1	Hassan,Suffan U	92	Gilkes,Matthew R	201*	148
2nd	4	Penrith	1	Attenborough, Jack R K	85	McLean,Hayden C	61	140
2nd	11	Northern Districts	1	Attenborough, Jack R K	56	Wolter,William S	103	105
3rd	11	Northern Districts	1	Wolter,William S	103	Green,Benjamin G F	61	89
3rd	5	Sydney	1	Green,Benjamin G F	23	Hassan,Suffan U	91	67
4th	14	Manly Warringah	1	McLean,Brandon J	41	Hassan,Suffan U	29	74
5th	3	Eastern Suburbs	1	Meppem,Ryan J	35	Gilkes,Matthew R	201*	89
5th	12	St.George	1	Byrnes,Thomas A	28	Attenborough, Jack R K	80	66
6th	6	Fairfield-Liverpool	1	Meppem,Ryan J	47	Byrnes,Thomas A	56*	89
6th	4	Penrith	1	Wolter,William S	61	Meppem,Ryan J	18	55
7th	14	Manly Warringah	1	Grainger-Balding, Tyler P E	24	Scoble,Thomas J	38	60
8th	2	Sydney University	1	Drew,Aidan T	12	Padmanabhan,Krishna	58	29
9th	12	St.George	1	McLean, Hayden C	24	White, Declan O D	34*	62
10th	5	Sydney	1	Byrnes,Thomas A	40	White,Declan O D	5*	15

Partnership Averages

Partnership Averages					
Wkt	Inns	NO	Runs	Avg	_
1st	11	=	318	28.91	-
2nd	11	-	618	56.18	
3rd	11	-	329	29.91	
4th	11	-	233	21.18	
5th	11	-	320	29.09	
6th	11	1	333	33.30	
7th	10	1	244	27.11	
8th	8	-	92	11.50	
9th	8	4	159	39.75	
10th	4		16	4.00	

PARTNERSHIPS - 1st Grade Limited-Overs Cup 2022/2023

PARII	NEKSH	<u> 13° Grade Limited-Ov</u>	<u>'ers Cu</u>	p 2022/2023					
Wkt	Rd	Opponent	lnn	Bat 1	Sc	Bat 2	Sc	P/S	
1st	LO2	Randwick-Petersham	1	Jamieson,Ethan C	43	Attenborough,Jack R K	79	105	
1st	LO5	Parramatta	1	Jamieson,Ethan C	28	Attenborough, Jack R K	51	69	
2nd	QF	Blacktown	1	Attenborough, Jack R K	64	Hassan,Suffan U	57*	78	
2nd	SF	Sydney University	1	Hassan,Suffan U	26	Attenborough, Jack R K	67	76	
2nd	LO3	Mosman	1	Wolter,William S	30	Attenborough, Jack R K	31	60	
2nd	LO2	Randwick-Petersham	1	Attenborough, Jack R K	79	Hassan,Suffan U	56*	58	
3rd	QF	Blacktown	1	Hassan,Suffan U	57*	Green,Benjamin G F	34*	67*	
4th	LO1	Bankstown	1	Scoble,Thomas J	58	McLean,Brandon J	36	72	
5th	LO3	Mosman	1	McLean,Brandon J	39	Byrnes,Thomas A	57	104	
6th	LO4	Hawkesbury	1	Byrnes, Thomas A	20	Jamieson,Ethan C	98	56	
7th	LO3	Mosman	1	Meppem,Ryan J	55	Padmanabhan,Krishna	51*	98	
8th	LO4	Hawkesbury	1	Padmanabhan,Krishna	16	Grainger-Balding, Tyler P E	26	34	
9th	LO1	Bankstown	1	Meppem,Ryan J	23*	McLean, Hayden C	26*	46*	
10th	SF	Sydney University	1	McLean, Hayden C	4*	White, Declan O D	3*	5*	

New club record.

Partnership Averages	
Partnersnib Averages	

Wkt	Inns	NO	Runs	Avg
1st	7	=	324	46.29
2nd	7	-	388	55.43
3rd	7	2	160	32.00
4th	5	-	104	20.80
5th	5	-	173	34.60
6th	5	-	79	15.80
7th	5	-	119	23.80
8th	5	1	60	15.00
9th	4	1	70	23.33
10th	3	1	8	4.00

PARTNERSHIPS - Kingsgrove Sports Twenty20 Cup 2022/2023

Wkt	Rd	Opponent	InnBat 1	Sc Bat 2	Sc	P/S
1st	1	Eastern Suburbs	1 Attenborough,Jack R K	30 Byrnes,Thomas A	37	71
1st	5	Gordon	1 Grainger-Balding, Tyler P E	32 Attenborough, Jack R K	40	60
2nd	4	Manly Warringah	1 Green,Benjamin G F	27 Grainger-Balding, Tyler P E	71	96
2nd	6	St.George	1 Attenborough, Jack R K	58 Green, Benjamin G F	35	95
3rd	3	Mosman	1 Attenborough, Jack R K	53 Hassan,Suffan U	43	65
4th	3	Mosman	1 Hassan,Suffan U	43 McLean, Brandon J	54	29
5th	3	Mosman	1 Jamieson,Ethan C	14 McLean,Brandon J	54	56
6th	5	Gordon	1 Hassan,Suffan U	10 Meppem,Ryan J	19	17
7th	2	Sutherland	1 Meppem,Ryan J	16 Ho,Gavin T	28*	14
8th	2	Sutherland	1 Ho,Gavin T	28*McLean,Hayden C	9*	32*

9th	5 Gordon	1 Meppem,Ryan J	19 McLean, Hayden C 7	8
10 th	5 Gordon	1 McLean.Havden C	7 White Declan O D 0*	4

Partnership Averages				
Wkt	Inns	NO	Runs	Avg
1st	6	-	169	28.17
2nd	6	-	261	43.50
3rd	6	-	127	21.17
4th	6	-	92	15.33
5th	6	-	117	19.50
6th	6	-	39	6.50
7th	6	1	39	7.80
8th	5	4	58	58.00
9th	1	-	8	8.00
10th	1	-	4	4.00



SECOND GRADE REPORT



ABOVE: 2nd Grade (as well as a few others...) look on from the DP Pavilliion deck vs. Penrith....

Photo taken by: John Lupton

If you asked me how I would sum up 2022/2023 it would be replied with one powerful phrase; 'unfulfilled'. Off the back of a well-improved season in 2021/2022, second grade looked stronger, more equipped, and more capable of being a true contender for finals cricket. Second grade is tough - with every game this season either going down to the wire or only winning by the barest of margins. Tight games and stress points age a team guickly and if I put one finger on the pitfall of our season it was sheer tiredness.

We started the season very positively which ironically has been one UNSWCC downfalls of recent seasons. A win against Bankstown and a draw against Sydney University (where we finished 60 runs short in a rain-affected match) gave the impression we were in for a bumper season. Our Irish overseas import **Gavin Hoey** was an overwhelming addition to the team as well as our club. His figures of 6/54 against Sydney University were outstanding. Gavin was the complete all-round cricketer full of hunger, desire & a foot-on-throat attitude that inevitably saw batsman surrender to mercy as he spun the ball around their legs.

Narrow defeats & controversial finishes became a habit throughout our season. I would argue we had a better season than 2021/2022 but we didn't have the results to show for it. Round 3 vs Eastern Suburbs, Round 5 vs Sydney, Round 10 vs Parramatta, Rd 11 vs Northern District & Rd 15 vs North Sydney all go down as 'what could've been' results. All five games oozing mental fatigue, stress, and a struggle for 6 points that went beckoning in most of our losses this season. I cannot fault the effort in a lot of our close matches, where the first time as captain I witnessed anger and extreme disappoint when we lost a wicket, game or decisions that didn't go our way.

However, I would like to touch on some shining lights of our season that most certainly showed the growth of our playing group throughout the season;

- Annay Chauhan was the best batter in second grade prior to Christmas. Notably, Annay failed to
 register a century throughout the season but his 500 runs @ 40 did not go unnoticed where he setup most of our victories earlier in the season. Annay continues to grow as a cricketer & is not far
 off a 1st Grade appearance. This was a stella season Annay.
- **Gavin Hoey** was an outstanding addition to our side before Christmas. He took 22 wickets in the grade and was leading the wicket tally before he departed back to Dublin. The team thanks him for his invaluable contributions as a cricketer and as a human-being.
- Sutha Thanabalasingam was this season 'players player' and again proved his experience is undoubtedly irreplaceable. Aside from his wickets and runs, Sutha was charismatic in the field, in

- a season where our sides fielding was often at the demise of our losses. I thank Sutha for his contributions again this season.
- **Will Calov** did not play every round game with second grade this season but should be commended for his strong performances in 1st Grade when the call came his way. Will is now ready to play 1st Grade more frequently and that is a testament to his commitment to top-grade cricket and desire to perform at the top of amateur cricket.

Despite on-going losses & gruelling games of cricket, the culture within the team remained strong. This is a by-product of the mainstays at our club and cohesion fostered amongst the group. This portrayed our desire to fight in every game & where push came to shove, we scrapped for any advantage we could take to win the game. Once again, the never say die 'team-first' attitude is paramount to our continued endeavour to be the best team in the competition. Nothing beats a united team that has the desire to push for victory no matter the individual success or failure in a match. With the majority of 'club-men' returning to the club next season I have no doubt second grade is only moments away from delivering big results.

I would like to personally thank the committee for their continued support of my captaincy and leadership capabilities. Leading this side is a privilege and I look forward to taking us to the next level in 2023/2024.







TOP RIGHT: skipper Aaron Crofts turns one off his legs vs. Penrith...Photo taken by: John Lupton

BOTTOM LEFT: Sutha Thanabalasingam solid vs Eastern Suburbs.


BOTTOM RIGHT: breakout season for **Will Wolter** who played plenty of 1st grade, and again was a dominant performer in 2nd grade...pictured here during his ton vs. Parramatta...Photo's taken by: Jamie Javey

₹d	CH SUMMARIES - Venue		Inns of:	Score	Ov	Inns of:	Score	Ov
1	David Phillips		University of NSW	7/258	47	Bankstown	246	44.
	South		Thanabalasingam,Suthangan K	65	(54)	Law,Mitchell T W	2/24	4
			Low-McMahon, Joshua A	37	(47)	Hoey, Gavin A	2/37	10
			Ho,Gavin T	34	(33)	Calov, William J	2/37	6
			Hoey, Gavin A	30*	(12)	Thanabalasingam,Suthangan K	2/49	9
	Captain:		,William J (Toss : Lost)					
	Result:		n 1st Innings (6 points) - Wet outfiel					
2	David Phillips	2D	Sydney University	194	66.3	University of NSW	2/103	34
	South		Hoey,Gavin A	6/57	18.3	Chauhan, Annay	56*	(11
	Contain	Croffo	Thanabalasingam,Suthangan K	3/46	22	Hardwicke-Owen,Jack	29	(66
	Captain: Result:		,Aaron M (Toss : Lost) esult (1 points) - Day 1 start of play o	dolayod 12:3F	Day 2 r	ain stopped play (Play Abandoned)		
3	Waverley Oval	2D	Eastern Suburbs	276	93.1	University of NSW	252	85.
	Traversey evan		Thanabalasingam,Suthangan K	3/73	29	Greenberg, Jake L	47	(90
			Drew,Aidan T	2/16	12	Hardwicke-Owen, Jack	43	(12
			Ho,Gavin T	2/23	11.1	Low-McMahon, Joshua A	39	(77
			-,			Aravinthan, Raguvaran	35	(48
	Captain:	Crofts	,Aaron M (Toss : Lost)					
	Result:		on 1st Innings (0 points)					
ŀ	David Phillips	2D	University of NSW	218	83.3	Penrith	5/219	74.
	South		Ho,Gavin T	67	(157)	Hoey,Gavin A	3/77	23.
			Hawksworth, Luke R	53	(75)	Ho,Gavin T	1/13	7
			Hardwicke-Owen, Jack	30	(97)	Drew,Aidan T	1/27	17
	Captain:		,Aaron M (Toss : Won)					
5	Result:		on 1st Innings (0 points)	404	77.4	Cudnay	E/0.4.4	
•	Drummoyne Oval	∠U	University of NSW	181 45*	77.4	Sydney Grainger Palding Tyler P.E.	5/211	63
			Thanabalasingam,Suthangan K Crofts,Aaron M	45* 34	(95) (50)	Grainger-Balding,Tyler P E Hoey,Gavin A	2/28 2/48	11 20
			Chauhan, Annay	34 23	(123)	Drew,Aidan T	2/48 1/42	1
	Captain:	Crofte	,Aaron M (Toss : Won)	23	(123)	Digw,Aluan I	1/42	1
	Result:		on 1st Innings (0 points)					
;	David Phillips		University of NSW	7/402 d.	81	Fairfield-Liverpool	284	85
	South		Hawksworth,Luke R	17 402 d. 122	(105)	Thanabalasingam,Suthangan K	4/52	20
			Chauhan, Annay	76	(138)	Hoey,Gavin A	3/69	23.
			Thanabalasingam,Suthangan K	73	(99)	Greenberg, Jake L	1/30	10
	Captain:	Crofts	,Aaron M (Toss: Won)		()	· - · - U ,- - · · · -		
	Result:		n 1st Innings (6 points)					
	Petersham Oval	LO	University of NSW	7/292	50	Randwick-Petersham	8/291	50
			Chauhan, Annay	93	(119)	Hoey,Gavin A	3/57	10
			Aravinthan, Raguvaran	75	(74)	Crofts, Aaron M	2/53	10
			Wolter, William S	42	(49)	Hardwicke-Owen,Jack	1/27	5
			Hoey,Gavin A	27*	(20)	Greenberg,Jake L	1/30	6
	Captain:		,Aaron M (Toss : Lost)					
	Result:		n 1st Innings (6 points)					
3	Allan Border	LO	University of NSW	6/255	50	Mosman	197	46.
	Oval		Hardwicke-Owen, Jack	103	(135)	Ahmed,Hammad	3/42	10
			Chauhan, Annay	87	(121)	Ho,Gavin T	2/46	10
						Humphreys, Jared H	1/14	3
	Captain:	Hoove	Gavin A (Toss : Won)			Greenberg,Jake L	1/21	3.1
	Result:		n 1st Innings (6 points)					
)	David Phillips		Hawkesbury	7/182	42	University of NSW	118	31.
	South		Thanabalasingam,Suthangan K	3/29	8	Thanabalasingam,Suthangan K	35	(35
			Drew,Aidan T	2/32	8	Crofts,Aaron M	30	(26
			Crofts,Aaron M	1/17	9	•		,
	Captain:		,Aaron M (Toss: Won)					
	Result:		on 1st Innings (0 points) - Rain redu		_			
)	Old Kings Oval	LO	University of NSW	6/235	50	Parramatta	8/237	50
			Wolter, William S	103	(118)	Thanabalasingam,Suthangan K	3/54	10
			Hardwicke-Owen, Jack	69	(100)	Crofts, Aaron M	2/43	10
	0	0 "	Aravinthan,Raguvaran	23	(15)	Drew,Aidan T	2/55	10
	Captain:		,Aaron M (Toss : Won)					
_	Result:		on 1st Innings (0 points)	450	70.4	Northorn Districts	C/4 E 4	
1	Asquith Oval	∠U	University of NSW	150	78.1 (114)	Northern Districts	6/151 2/8	62 .
			Hawksworth, Luke R	42 27	(114)	Hardwicke-Owen, Jack	2/8	20
			Greenberg, Jake L	27 21	(91) (74)	Calov,William J	2/41	20.
			Hardwicke-Owen,Jack Wolter,William S	21 20	(74) (93)	Drew,Aidan T	2/44	17
	Captain:	Crofts	,Aaron M (Toss : Lost)	20	(33)			
	Result:		on 1st Innings (0 points) - Bracketing	g - Dav 1: WS	Wolter /	day 2: Sub (M Goonaratne)		
2	David Phillips		St.George	308	94	University of NSW	236	76.
-	South		Drew,Aidan T	2/32	11	Thanabalasingam,Suthangan K	74	(10
			Crofts,Aaron M	2/54	9	Aravinthan, Raguvaran	41	(45
			Thanabalasingam,Suthangan K	2/68	22	Low-McMahon, Joshua A	44	(11
			Meppem,Ryan J	2/69	29	Meppem,Ryan J	22	(45
	Captain:	Crofts	,Aaron M (Toss : Lost)					•
	Result:			g - <u>Day 1</u> : JL	<u>Gree</u> nbe	rg / Day 2: TJ Scoble (0.5 match only)	
3	Chatswood Oval		University of NSW	9/210	50	Gordon	3/212	46.
			Greenberg, Jake L	57	(71)	Calov,William J	2/33	10
			Thanabalasingam,Suthangan K	44	(55)	Thanabalasingam,Suthangan K	1/35	10
			Karthikeyan, Vibhu-Sadayappan	28	(40)			
			Meppem,Ryan J	20	(39)			
	Captain:		,Aaron M (Toss : Won)					
	Result:	Loss o	on 1st Innings (0 points)					
1	Manly Oval	2D		227	82.4	University of NSW	141	59.
			Calov,William J	4/41	12.4	Hardwicke-Owen,Jack	30	(95
	1		Hardwicke-Owen, Jack	2/12	4	Hawksworth,Luke R	27	(70
			Crofts,Aaron M Thanabalasingam,Suthangan K	1/24 1/32	13 9	Meppem,Ryan J Chauhan,Annay	24* 22	(75 (38

	Captain: Result:	Crofts, Aaron M (Toss: Won) Loss on 1st Innings (0 points)					
15	David Phillips	LO University of NSW	164	48.4	North Sydney	9/165	49
	South	Grainger-Balding, Tyler P E	67	(83)	Meppem,Ryan J	3/14	10
		Thanabalasingam, Suthangan K	22	(31)	Crofts,Aaron M	2/35	7
		-			Thanabalasingam, Suthangan K	1/20	10
	Captain:	Crofts, Aaron M (Toss : Lost)					
	Result:	Loss on 1st Innings (0 points)					

RIGHT: **Annay Chauhan**was the rock of 2nd grades batting this season, pictured here vs. Parramatta

Photo taken by: Jamie Pavey



LEFT:

Jake Greenberg smashes one through the off side vs. Eastern Suburbs. A bumble bee through and through...

Photo taken by: Jamie Pavey

BATTING – 2nd Grade 2022/2023 Overs Faced: 903.1 Runs Scored For: 3215 124 Wickets Lost: Average / Wicket: Balls / Wicket: 25.93 43.70 3.56 Runs / Over:

7/402 vs Fairfield-Liverpool (Rd6) 118 vs Hawkesbury (Rd9) Highest Score For: Lowest Score For:

Lowest ocore i or.	110 431	Idvinc	Soul y	(IXUO)													
Name	Mts	Inn	No	HS	Runs	Avg	50	100	S/R	4s	6s	Ct	Wk	St	RD	RI	Pts
Thanabalasingam,Suthangan K	12	11	1	74	413	41.30	3	-	68.26	44	6	2			-	-	1158
Wolter, William S	4.5	5	-	103	175	35.00	-	1	61.62	10	3	1			-	-	305
Ho,Gavin T	5	5	1	67	138	34.50	1	-	59.48	17	2	3			-	1	383
Grainger-Balding, Tyler P E	4	4	1	67	101	33.67	1	-	74.81	11	3	2			-	-	256
Chauhan, Annay	13	13	1	93	403	33.58	4	-	50.31	36	1	5			-	-	643
Hoey, Gavin A	9	7	4	30*	84	28.00	-	-	112.00	6	5	3			-	2	849
Hardwicke-Owen, Jack	15	15	-	103	405	27.00	1	1	44.65	39	1	5			-	-	790
Hawksworth, Luke R	13	13	1	122	311	25.92	1	1	57.38	34	7	-	15	2	-	1	781
Aravinthan,Raguvaran	10	10	-	75	245	24.50	1	-	90.41	33	5	6			-	-	420
Meppem,Ryan J	4	4	1	24*	73	24.33	-	-	41.01	7	-	5			-	-	343
Low-McMahon, Joshua A	9	8	-	44	179	22.38	-	-	57.19	23	2	4			1	-	319
Greenberg, Jake L	14.5	12	1	57	235	21.36	1	-	48.06	16	2	13			-	-	705
Karthikeyan, Vibhu-Sadayappan	7	6	2	28	69	17.25	-	-	32.24	4	1	1			1	-	119
Crofts, Aaron M	13	11	2	34	123	13.67	-	-	69.49	16	1	6			-	-	508
Calov,William J	8	5	2	12	35	11.67	-	-	70.00	4	-	1			-	-	335
Drew,Aidan T	10	7	1	15*	42	7.00	-	-	45.16	3	1	3			-	-	402
Also Batted:																	
Jesuthasan, Daniel R	3	2	-	11	11	5.50	-	-	28.95	-	-	-	7	1	-	-	216
Scoble,Thomas J	0.5	1	-	4	4	4.00	-	-	40.00	-	-	-			-	-	4
Humphreys, Jared H	2	1	-	0	0	0.00	-	-	0.00	-	-	-			-	-	30
Law,Mitchell T W	4	2	-	0	0	0.00	-	-	0.00	-	-	1			-	-	110
Forrest,Lachlan	1	1	1	5*	5	-	-	-	41.67	1	-	-			-	-	5
Carew, Dayle H	2	1	1	2*	2	-	-	-	66.67	-	-	-			-	-	32
Ahmed, Hammad	1	-	-	-	-	-	-	-	-	-	-	-			-	-	95
Extras					162												

BOWLING - 2nd Grade 2022/2023

Overs Bowled: 950.2 Runs Scored Against: 3400 121 28.10 47.12 3.58 Wickets Taken: Average / Wicket: Balls / Wicket: Runs / Over:

Highest Score Against: 308 vs St.George (Rd12) Lowest Score Against: 194 vs Sydney University (Rd2)

Name	0	М	W	R	Best	Avg	Econ	S/R	5wi	Wd	Nb
Hoey,Gavin A	131.1	20	21	445	6/57	21.19	3.39	37.48	1	13	5
Thanabalasingam, Suthangan K	167	18	23	527	4/52	22.91	3.16	43.57	-	11	3
Grainger-Balding, Tyler P E	31	7	4	105	2/28	26.25	3.39	46.50	-	-	2
Ho,Gavin T	40.3	3	6	161	2/23	26.83	3.98	40.50	-	4	-
Drew, Aidan T	115	22	14	379	2/16	27.07	3.30	49.29	-	14	5
Meppem,Ryan J	67	12	6	166	3/14	27.67	2.48	67.00	-	-	4
Calov,William J	85.1	16	11	307	4/41	27.91	3.60	46.45	-	12	1
Law, Mitchell T W	34	7	4	119	2/24	29.75	3.50	51.00	-	-	1
Crofts, Aaron M	113	24	11	418	2/35	38.00	3.70	61.64	-	9	4
Greenberg, Jake L	62.1	10	6	249	1/19	41.50	4.01	62.17	-	4	2
Karthikeyan, Vibhu-Sadayappan	44.2	3	-	194	0/10	-	4.38	-	-	1	2
Also Bowled:											
Hardwicke-Owen, Jack	17	3	6	54	2/8	9.00	3.18	17.00	-	2	2
Ahmed, Hammad	10	-	3	42	3/42	14.00	4.20	20.00	-	4	-
Humphreys, Jared H	11	2	1	37	1/14	37.00	3.36	66.00	-	-	-
Carew, Dayle H	18	-	1	81	1/35	81.00	4.50	108.00	-	-	-
Forrest, Lachlan	4	-	-	21	0/21	-	5.25	-	-	-	-
Extras	•			94							
Difference				1							

PARTNERSHIPS - 2nd Grade 2022/2023

LAKII		III O L CIUGE LULL/LULU						
Wkt	Rd	Opponent	Inn	Bat 1	Sc	Bat 2	Sc	P/S
1st	7	Randwick-Petersham	1	Aravinthan,Raguvaran	75	Chauhan, Annay	93	156
1st	6	Fairfield-Liverpool	1	Aravinthan,Raguvaran	36	Chauhan, Annay	76	53
2nd	8	Mosman	1	Chauhan, Annay	87	Hardwicke-Owen, Jack	103	178
2nd	4	Penrith	1	Hardwicke-Owen, Jack	30	Chauhan, Annay	1	74
2nd	7	Randwick-Petersham	1	Wolter,William S	42	Chauhan, Annay	93	71
2nd	2	Sydney University	1	Hardwicke-Owen, Jack	29	Chauhan, Annay	56*	69
2nd	6	Fairfield-Liverpool	1	Hardwicke-Owen, Jack	30	Chauhan, Annay	76	57
3rd	10	Parramatta	1	Hardwicke-Owen, Jack	69	Wolter,William S	103	160
3rd	6	Fairfield-Liverpool	1	Chauhan, Annay	76	Thanabalasingam,Suthangan K	73	87
3rd	15	North Sydney	1	Hardwicke-Owen, Jack	13	Grainger-Balding,Tyler P E	67	51
4th	6	Fairfield-Liverpool	1	Thanabalasingam,Suthangan K	73	Hawksworth,Luke R	122	65
4th	3	Eastern Suburbs	1	Hardwicke-Owen, Jack	43	Low-McMahon, Joshua A	39	57
4th	13	Gordon	1	Meppem,Ryan J	20	Thanabalasingam,Suthangan K	44	51
5th	11	Northern Districts	1	Hawksworth,Luke R	42	Greenberg, Jake L	27	62
6th	12	St.George	1	Thanabalasingam,Suthangan K	74	Low-McMahon, Joshua A	44	117
6th	6	Fairfield-Liverpool	1	Low-McMahon, Joshua A	36	Hawksworth, Luke R	122	71
6th	1	Bankstown	1	Thanabalasingam,Suthangan K	65	Greenberg, Jake L	26	71
7th	7	Randwick-Petersham	1	Greenberg, Jake L	18	Hoey,Gavin A	27*	36

_	8th	13	Gordon	1	Greenberg,Jake L	57	Karthikeyan,Vibhu-Sadayappan	28	68
	9th	3	Eastern Suburbs	1	Greenberg, Jake L	47	Karthikeyan, Vibhu-Sadayappan	21*	61
	10th	5	Sydney	1	Calov,William J	12	Thanabalasingam, Suthangan K	45*	17

Partnership Averages

Wkt	Inns	NO	Runs	Avg
1st	15	-	459	30.60
2nd	15	-	618	41.20
3rd	15	1	474	33.86
4th	14	-	329	23.50
5th	14	-	271	19.36
6th	14	-	434	31.00
7th	13	1	160	13.33
8th	12	3	219	24.33
9th	9	-	171	19.00
10th	8	-	80	10.00



LEFT: English import **Aidan Drew** driving vs Penrith...

> Photo taken by: John Lupton

RIGHT:

A much improved **Jack Hardwick-Owen** flicks off his toes vs.
Parramatta...

Photo taken by: Jamie Pavey

BELOW:

Aiden Drew bowls to a full slips cordon vs. Penrith... Photo taken by: John Lupton



THIRD GRADE REPORT

A disappointing season for a promising 3rd grade side in 2022/23. After a finals berth the year prior we set out with ambitions to go a step further and play deep into the post season, however, inconsistency in both team selections/availability and execution on the field held us back. Ultimately finishing 11th place it was a season characterised by underachievement on our potential leaving a lot to be desired. Although at times outcomes and decisions on the field did not go our way, cricket is a game that rewards consistency which we were unable to show on a weekly basis.

A return to 2 day cricket brought plenty of excitement about the style of cricket we were hoping to play, and a new home ground in Cahill Park also presented new challenges to our 3rd grade side. We started the season with a mixed bag of results, a win in round 1 vs last years Grand Finalists Bankstown, a loss vs Easts in round 3 and "winnable" draws in rounds 4 & 5 against Penrith and Sydney respectively left us at the bottom half of the table. Although a dominant win vs Fairfield got us up and about pre-christmas consecutive losses to close 2022 against Randwick-Petersham and Mosman made it sombre reading for any supporters following our team. The Highlights for our pre-christmas performances were our record setting total against Sydney of 4-486d including 2 centuries (**Danny Bhandari** & **Josh Low-McMahon**) and also **Tom Connelly** belting his second ton of the year against mosman in round 8.

A trip out to Hawkesbury in the new year revitalised our energy and season as we came away with a dominant 129 run win. Shout-out to young gun and new Bees recruit **Jared Humphreys** who scored 69* and took 4/10. A win against top ranked Parramatta on the last ball of the day (credit **Mitch Law**) gave us hopes of creeping into the top 6, however, inconsistent performances for the rest of the year proved to be our downfall.

Our inconsistency proved to be a thorn in our side this season, if we had been even 10% better (or at times luckier) it could have resulted in a significant improvement on the ladder in the points department.

Players:

Ash Kakkerini - was one of our most consistent performers this year, a massive part of this was his improved fitness and it definitely showed out in the field and at the crease. Class with a bat in his hand as always, going on with a good start is what could have taken his season to the next level.

Danny Bhandari - a tremendous leader in the team, a ton early doors set up his season and his bowling was a staple in the limited overs fixtures. Probably would have liked to contribute with some more runs, however his leadership and experience around the group was invaluable yet again.

Tarik Viswasam - played with us for part of the year after earning a much deserved promotion from 4th grade. Tarik couldn't quite convert his form to results on the pitch in 3rd grade, but looking back on his year at the club, a ton and a successful season overall.

Jared Humphreys - A gun new players for the Bees. A talented all-rounder and fielder. Jared was a consistent performer with the bat and an x-factor with the ball. In a team that lacked an express new ball bowler Jared held the balance of the bowling unit together and was often the go-to bowler when we needed a wicket or to create a chance. As Bandit would say, he's a first grader playing third grade.

Gavin Ho - As always, Gavin was an X-factor player for us and contributed helpfully with both bat and ball. Between 2s and 3s again this season, at times we missed him in our side when we needed him. Our best fielder by a long way and an experienced player I could always lean on for advice.

Tom Connolly - Last year Tom showed a lot of promise and this year he delivered in a big way for the club. 2 centuries pre-christmas was a great way to announce himself as a future top grader for the club and was only a catalyst for building some much needed self-confidence. Our top run scorer this year in 3rd grade despite not playing all of the games. I'm sure it won't be long before he's up in the higher grades!

Daniel Jesuthasan - Keeping was top class all year, probably one of the best keepers in grade cricket (not just 3rd grade) and he earnt a well deserved promotion to 2nd grade by the end of the year. Always a keen contributor for tactical advice and field settings. And finally could hit some boundaries this season with the bat too...

Dayle Carew - Our most consistent player for the year and a rock for our side. Often bowling on grass covered seamer friendly decks at Chaill park, Dayle's offies ever so reliable always hit the spot. A match saving 90* vs Penrith in round 4 showed he's got the ability to deliver in 3s with both bat and ball. A well

deserved promotion in some of 2nd Grades one day fixtures will be a great experience as well as I hope he looks to extend his form into 2023/24.

Edward Walker - Was away for a lot of the season with mixed availability, however, this didn't stop Ed cleaning up with wickets this year and still finishing with the bowling award. 20 wickets @ 12.35 in just 8 games. Great season for the young lefty.

Lachlan Forrest - Always dangerous with his ripping leggies. Lachy was always around the wickets, however, like our team was a little more inconsistent then the previous year. 15 poles in 9 games was still very handy for us and a much deserved experience in a second grade appearance will do him the world of good moving into next year.

SAMUEL EDWARDS 3RD GRADE CAPTAIN

₹d	Venue	Fmt	Inns of:	Score	Ov	Inns of:	Score	Ov
1	Grahame Thomas	LO	University of NSW	161	46.5	Bankstown	7/112	37.4
	Oval		Edwards,Samuel	60	(70)	Walker,Edward H G	4/14	5
			Bhandari, Danny	36	(49)	Bhandari,Danny	1/15	6.4
			Jesuthasan, Daniel R	28	(56)	Forrest,Lachlan	1/17	6
	Captain:		ds,Samuel (Toss: Won)	DI O D				
_	Result:		n 1st Innings (6 points) - Bankstown	DLS Par Sco	re Targe			
2	St.Pauls	2D	Sydney University			University of NSW		
	Captain:		ds,Samuel (Toss : N/A)	4 Out				
3	Result:	2D	sult (1 points) - Day's 1 & 2 Washed Eastern Suburbs	145	70	University of NOW	116	67.:
3	Snape Park	20	Carew,Dayle H	6/40	20	University of NSW Humphreys, Jared H	48	(116
			Walker,Edward H G	2/19	10	Tumpmeys,Jareu 11	40	(110
			Humphreys, Jared H	1/26	14			
	Captain:	Edwar	ds,Samuel (Toss : Lost)	1/20	17			
	Result:		on 1st Innings (0 points)					
4	Cook Park		University of NSW	8/209 d.	99	Penrith	8/157	59
•	OOOK I UIK		Carew,Dayle H	90*	(228)	Karthikeyan,Vibhu-Sadayappan	4/42	19
			Karthikeyan, Vibhu-Sadayappan	29	(150)	Forrest, Lachlan	3/55	19
			Forrest, Lachlan	23*	(40)			
			Kakkireni,Himanshu	23	(40)			
	Captain:	Edwar	ds,Samuel (Toss : Won)		` ,			
	Result:	Draw	(1 points)					
5	Alexandria Park	2D	University of NSW	4/486 d.	72	Sydney	9/291	89
			Bhandari, Danny	130	(151)	Karthikeyan,Vibhu-Sadayappan	2/102	32
			Low-McMahon, Joshua A	114*	(69)	Ho,Gavin T	1/7	1
			Humphreys,Jared H	93	(91)	Carew,Dayle H	1/14	16
			Kakkireni, Himanshu	73	(76)	Humphreys, Jared H	1/26	14
	Captain:		rds,Samuel (Toss: Won)					
_	Result:		(1 points)					
6	Fairfield Oval	2D	Fairfield-Liverpool	168	68.1	University of NSW	9/237 d.	51
			Ho,Gavin T	3/25	10	Connolly,Tom E	69	(10
			Karthikeyan, Vibhu-Sadayappan	2/18	7	Ho,Gavin T	41	(40
			Humphreys, Jared H	2/23	10.1	Karthikeyan, Vibhu-Sadayappan	40*	(46
			Forrest, Lachlan	2/36	14 13	Edwards,Samuel	27	(30
			(2nd Inns) Karthikeyan, Vibhu-Sadayappan	1/60 1/8	3			
	Captain:	Edwar	ds,Samuel (Toss : Lost)	1/0	3			
	Result:		n 1st Innings (6 points)					
7	Cahill Park		University of NSW	9/207	50	Randwick-Petersham	7/208	39.
'	Oalilli Faik	LO	Kakkireni, Himanshu	41	(50)	Ahmed,Hammad	3/48	10
			Connolly,Tom E	36	(58)	Humphreys, Jared H	2/41	10
			Carew,Dayle H	29*	(17)	Trampinioyo,ourou Tr	2,	
			Creer, Bailey A	26	(52)			
	Captain:	Edwar	ds,Samuel (Toss : Won)		(/			
	Result:		on 1st Innings (0 points)					
8	Cahill Park		University of NSW	4/249	50	Mosman	5/250	48.
	1		Connolly, Tom E	103*	(109)	Rodrigo, Hettiarachchige S C	2/41	10
	1		Kakkireni, Himanshu	40	(53)	Walker,Edward H G	1/35	8
			Rodrigo, Hettiarachchige S C	31*	(30)	Karthikeyan,Vibhu-Sadayappan	1/43	10
			Karthikeyan,Vibhu-Sadayappan	24	(47)			
	Captain:		ds,Samuel (Toss : Won)					
	Result:		on 1st Innings (0 points)					
9	Owen Earle Oval	LO	University of NSW	6/243	50	Hawkesbury	114	27.
			Humphreys, Jared H	69*	(77)	Humphreys,Jared H	4/10	5.5
			Ho,Gavin T	40	(42)	Bhandari,Danny	2/15	4
			Connolly,Tom E	40	(69)	Ho,Gavin T	2/37	8
			Kakkireni,Himanshu	37	(67)	Forrest,Lachlan	1/2	1
	Captain:		ds,Samuel (Toss : Lost)					
	Result:		n 1st Innings (6 points)				4	
10	Cahill Park	LO	University of NSW	155	48	Parramatta	153	49
	1		Ho,Gavin T	27	(29)	Walker,Edward H G	3/35	9
	1		Low-McMahon, Joshua A	24	(50)	Karthikeyan, Vibhu-Sadayappan	2/15	10
	1		Edwards,Samuel	22	(39)	Carew,Dayle H	2/17	10
	L					Law,Mitchell T W	2/42	10
	Captain:	Edwar	ds,Samuel (Toss : Won)					

Ciddo Hopoit						
Cahill Park	2D University of NSW McCarthy, Hayden D	126 40*	60.1 (119)	Northern Districts Humphreys,Jared H	6/127 4/38	59 21
		37	(83)	Walker,Edward H G	1/30	16
Captain:	Edwards,Samuel (Toss : Lost)					
	Loss on 1st Innings (0 points)					
Harold Fraser				University of NSW	175	75.4
Reserve	Forrest,Lachlan	3/102	13	McCarthy,Hayden D	69	(172
	Bhandari,Danny	2/56	13	Jesuthasan,Daniel R	37	(100
	Carew,Dayle H	1/68	23	Connolly,Tom E	21	(68)
Captain:	Edwards,Samuel (Toss : Lost)					
Result:	Loss on 1st Innings (0 points)					
Cahill Park	LO University of NSW	9/200	50	Gordon	185	46.3
	McCarthy, Hayden D	64	(83)	Bhandari, Danny	3/21	10
	Jesuthasan, Daniel R	45*	(72)	Forrest,Lachlan	2/27	5
	Ho,Gavin T	24	(28)	Carew, Dayle H	2/45	10
			` '	Walker.Edward H G	2/51	10
Captain:	Jesuthasan, Daniel R (Toss: Won)					
Result:						
Cahill Park	2D Manly Warringah	57	27.2	University of NSW	7/59 d.	31
	Walker,Edward H G	4/19	8	Kakkireni, Himanshu	14	(29)
	Carew.Davle H	2/10	3.2	, , , , , , , , , , , , , , , , , , , ,		
		1/12	6			
		8/148 d.	55	(2nd Inns)	5/76	33.4
		3/34	16		28	(54)
	Drew.Aidan T	3/56	21	•	22*	(68)
Captain:	Bhandari.Danny (Toss : Won)			,, ,		()
Result:		ng - Day 1: JA L	ow-McMa	ahon / Day 2: S.Edwards (Cond	cussion Replaceme	ent)
North Sydney 2	LO University of NSW	172	42.3	North Sydney	8/261	50
		36	(61)		5/29	10
			` '			10
				,,		
Captain:		0-	(30)			
Result:	Loss on 1st Innings (0 points)					
	Captain: Result: Harold Fraser Reserve Captain: Result: Cahill Park Captain: Result: Cahill Park Captain: Result: Cahill Park	Cahill Park 2D University of NSW McCarthy,Hayden D Humphreys,Jared H Captain: Edwards,Samuel (Toss: Lost) Loss on 1st Innings (0 points) Captain: Edwards,Samuel (Toss: Lost) Loss on 1st Innings (0 points) Captain: Edwards,Samuel (Toss: Lost) Carew,Dayle H Captain: Edwards,Samuel (Toss: Lost) Caseult: Loss on 1st Innings (0 points) Cahill Park Captain: Jesuthasan,Daniel R Ho,Gavin T Captain: Jesuthasan,Daniel R (Toss: Won) Win on 1st Innings (6 points) Cahill Park 2D Manly Warringah Walker,Edward H G Carew,Dayle H Drew,Aidan T Bhandari,Danny (2nd Inns) Walker,Edward H G Drew,Aidan T Bhandari,Danny (2nd Inns) Walker,Edward H G Drew,Aidan T Bhandari,Danny (1ns) Walker,Edward H G Drew,Aidan T Bhandari,Danny (Toss: Won) Win on 1st Innings (6 points) - Bracketi North Sydney 2 LO University of NSW Connolly,Tom E Aravinthan,Raguvaran McCarthy,Hayden D	Cahill Park	Cahill Park	Cahill Park	Cahill Park

Some regular 3rd Graders in action playing PGs...

LEFT:

Bailey Creer smashes one to cow corner vs. Eastern Suburbs...

Photo taken by: Jamie Pavey



Ed Walker put in a very good display with the ball in 3s this season taking 20 wickets in only 8 matches...

Photo taken by: Jamie Pavey

BATTING - 3rd Grade 2022/2023

Overs Faced:	827.1
Runs Scored For:	2871
Wickets Lost:	121
Average / Wicket:	23.73
Balls / Wicket:	41.02
Runs / Over:	3.47

Highest Score For: 4/486 vs Sydney (Rd5) **
Lowest Score For: 116 vs Eastern Suburbs (Rd3)

Lowest Score For:	116 vs I	116 vs Eastern Suburbs (Rd3)															
Name	Mts	Inn	No	HS	Runs	Avg	50	100	S/R	4s	6s	Ct	Wk	St	RD	RI	Pts
McCarthy, Hayden D	5	6	2	69	233	58.25	2	-	44.98	18	-	-			-	-	303
Low-McMahon, Joshua A	4.5	5	1	114*	150	37.50	-	1	99.34	16	4	-			-	1	290
Connolly,Tom E	11	12	1	103*	343	31.18	1	1	53.68	26	2	4			-	-	608
Humphreys, Jared H	12	12	1	93	329	29.91	2	-	58.33	33	5	5			-	1	939
Ho,Gavin T	8	9	-	64	246	27.33	1	-	87.54	18	14	5			1	-	626
Karthikeyan,Vibhu-Sadayappan	7	6	1	40*	131	26.20	-	-	43.96	14	-	1			-	-	491
Jesuthasan, Daniel R	10	9	2	45*	171	24.43	-	-	46.09	14	1	-	16	6	-	3	696
Kakkireni,Himanshu	12	13	-	73	313	24.08	1	-	61.37	34	5	4			-	2	498
Carew,Dayle H	11	9	2	90*	144	20.57	1	-	45.86	9	6	7			-	-	889
Bhandari,Danny	11	12	-	130	225	18.75	-	1	62.85	31	-	9			-	-	950
Forrest,Lachlan	9	5	3	23*	34	17.00	-	-	50.75	2	1	1			-	-	444
Edwards,Samuel	12.5	10	1	60	124	13.78	1	-	61.69	12	2	3			-	-	259
Aravinthan,Raguvaran	3	4	-	32	55	13.75	-	-	72.37	5	-	2			-	-	115
Creer,Bailey A	5	6	2	26	49	12.25	-	-	28.16	6	-	-	9	-	-	4	269
Viswasam,Tarik R	5	5	-	18	46	9.20	-	-	32.39	6	-	-			1	1	86
Walker,Edward H G	8	6	1	15	29	5.80	-	-	21.80	1	-	2			-	1	669
Ahmed,Hammad	6	4	3	2*	2	2.00	-	-	18.18	-	-	2			-	-	167
Also Batted:																	
Rodrigo, Hettiarachchige S C	3	3	1	31*	36	18.00	-	-	66.67	2	-	2			-	-	166
Law,Mitchell T W	1	1	-	11	11	11.00	-	-	34.38	-	-	1			1	-	101
Drew,Aidan T	3	3	2	7*	10	10.00	-	-	27.78	1	-	-			-	1	185
Redman, Andrew J	2	2	-	12	15	7.50	-	-	41.67	2	-	-			-	-	15
Dasanayake,Don Dulaj M	2	2	-	3	3	1.50	-	-	10.71	-	-	1			-	-	23
Hasan, Absaar S	2	-	-	-	-	-	-	-	-	-	-	-			-	-	10
Finkelstein,Adam	1	-	-	-	-	-	-	-	-	-	-	-			-	-	-
Extras	•				171												
Difference					1												

^{**} New Club Record (Highest Team Score - 3rd Grade)



ABOVE:

Jared Humphrey's pictured here for PGs vs Eastern Suburbs...would be very happy with his first season of Premier Cricket under his belt scoring 405 runs and taking 17 wickets. An exceptionally nice bloke, and a real player of the future...

Photo taken by: Jamie Pavey

BOWLING - 3rd Grade 2022/2023

Overs Bowled:	815.3
Runs Scored Against:	2766
Wickets Taken:	128
Average / Wicket:	21.61
Balls / Wicket:	38.23
Runs / Over:	3.39
Llimboot Coons Assissts	0/000

Highest Score Against: 9/330 vs St.George (Rd12)
Lowest Score Against: 57 vs Manly Warringah (Rd14)

Name	0	M	W	R	Best	Avg	Econ	S/R	5wi	Wd	Nb
Walker,Edward H G	85	22	20	247	4/14	12.35	2.91	25.50	-	8	6
Bhandari, Danny	79.4	29	14	209	5/29	14.93	2.62	34.14	1	2	1
Carew, Dayle H	136.2	49	17	344	6/40	20.24	2.52	48.12	1	4	-
Karthikeyan, Vibhu-Sadayappan	92	21	13	285	4/42	21.92	3.10	42.46	-	6	7
Humphreys, Jared H	131	31	15	387	4/10	25.80	2.95	52.40	-	8	2
Ho, Gavin T	41.3	3	8	207	3/25	25.88	4.99	31.13	-	4	2
Drew, Aidan T	46	9	6	157	3/56	26.17	3.41	46.00	-	4	5
Forrest, Lachlan	91.4	10	15	449	3/55	29.93	4.90	36.67	-	3	3
Ahmed, Hammad	53	16	4	163	3/48	40.75	3.08	79.50	-	1	7
Also Bowled:											
Law, Mitchell T W	10	1	2	42	2/42	21.00	4.20	30.00	-	6	1
Rodrigo, Hettiarachchige S C	28	6	4	94	2/41	23.50	3.36	42.00	-	1	-
Hasan, Absaar S	11	1	-	67	0/24	-	6.09	-	-	5	-
Dasanayake, Don Dulaj M	5	1	-	22	0/10	-	4.40	-	-	-	-
McCarthy, Hayden D	3	-	-	7	0/7	-	2.33	-	-	-	-
Finkelstein, Adam	2.2	-	-	25	0/25	-	10.71	-	-	1	-
Extras	•			61							

PARTNERSHIPS - 3rd Grade 2022/2023

	D.			B:14	•	D. (0	•	D/0
Wkt	Rd	Opponent	ınn	Bat 1	Sc	Bat 2	Sc	P/S
1st	5	Sydney	1	Kakkireni,Himanshu	73	Bhandari,Danny	130	156
1st	9	Hawkesbury	1	Ho,Gavin T	40	Kakkireni,Himanshu	37	54
1st	7	Randwick-Petersham	1	Viswasam,Tarik R	14	Kakkireni,Himanshu	41	53
2nd	5	Sydney	1	Bhandari, Danny	130	Humphreys, Jared H	93	131
2nd	9	Hawkesbury	1	Kakkireni, Himanshu	37	Bhandari, Danny	17	54
3rd	5	Sydney	1	Humphreys, Jared H	93	Low-McMahon, Joshua A	114*	41
4th	5	Sydney	1	Ho,Gavin T	64	Low-McMahon, Joshua A	114*	136
4th	9	Hawkesbury	1	Connolly, Tom E	40	Humphreys, Jared H	69*	94
4th	8	Mosman	1	Jesuthasan, Daniel R	22	Connolly,Tom E	103*	77
4th	6	Fairfield-Liverpool	1	Ho,Gavin T	41	Connolly,Tom E	69	68
4th	11	Northern Districts	1	Humphreys, Jared H	37	McCarthy, Hayden D	40*	57
5th	8	Mosman	1	Connolly,Tom E	103*	Rodrigo, Hettiarachchige S C	31*	72*
5th	15	North Sydney	1	McCarthy, Hayden D	32	Connolly,Tom E	36	63
6th	12	St.George	1	Jesuthasan, Daniel R	37	McCarthy, Hayden D	69	73
7th	13	Gordon	1	McCarthy, Hayden D	64	Jesuthasan, Daniel R	45*	94
7th	4	Penrith	1	Karthikeyan, Vibhu-Sadayappan	29	Carew, Dayle H	90*	63
7th	1	Bankstown	1	Jesuthasan, Daniel R	28	Edwards,Samuel	60	53
8th	7	Randwick-Petersham	1	Karthikeyan,Vibhu-Sadayappan	22	Carew,Dayle H	29*	52
9th	4	Penrith	1	Carew,Dayle H	90*	Forrest,Lachlan	23*	65*
10th	1	Bankstown	1	Edwards,Samuel	60	Ahmed,Hammad	2*	17

Partnership Averages

Wkt	Inns	NO	Runs	Avg
1st	15	-	496	33.07
2nd	15	-	338	22.53
3rd	15	-	182	12.13
4th	15	-	559	37.27
5th	15	2	347	26.69
6th	13	-	254	19.54
7th	12	1	332	30.18
8th	11	1	174	17.40
9th	10	1	139	15.44
10th	8	2	50	8.33

FOURTH GRADE REPORT

ld	Venue	Fmt Inns of:	Score	Ov	Inns of:	Score	O۷
1	Punchbowl Oval				University of NSW		
	Captain:				,		
	Result:		round unfit for pl	av due to	rain		
2	Marrickville Oval	2D Sydney University		,	University of NSW		
	Captain:				,		
	Result:	LO Bankstown Viswasam, Tarik R (Toss: N/A) No Result (1 points) - Washed Out. 2D Sydney University Williams, Charles D (Toss: N/A) No Result (1 points) - Days 1 & 2 W 2D Eastern Suburbs Dasanayake, Don Dulaj M McCarthy, Hayden D Williams, Charles D (Toss: Won) Loss on 1st Innings (0 points) 2D Penrith Dasanayake, Don Dulaj M Creer, Aidan J Connolly, Tom E Duggal, Arunav (2nd Inns) Williams, Charles D (Toss: Lost) Win on 1st Innings (6 points) 2D University of NSW Connolly, Tom E Viswasam, Tarik R Williams, Charles D (Toss: Won) Win on 1st Innings (6 points) 2D Fairfield-Liverpool Hasan, Absaar S McCarthy, Hayden D Goonaratne, Menuja (2nd Inns) Dasanayake, Don Dulaj M Law, Mitchell T W Dettman-Campbell, Michael Williams, Charles D (Toss: Lost) Loss on 1st Innings (0 points) - Bra Eo Ord Prinkelstein, Adam Rodrigo, Hettiarachchige S (2 Williams, Charles D (Toss: Won) Loss on 1st Innings (0 points) - Bra LO University of NSW Siu, Daniel H McCarthy, Hayden D Finkelstein, Adam Rodrigo, Hettiarachchige S (2 Williams, Charles D (Toss: Won) Loss on 1st Innings (0 points) - Bra LO University of NSW Mehat, Tanmay Siu, Daniel H Coates-Grayson, Benjamin Creer, Bailey A Siu, Daniel H Coates-Grayson, Benjamin		d unfit fo	r play		
3	Trumper Park		231	71.1	University of NSW	163	60.
	·	Dasanayake, Don Dulaj M	5/62	20.1	Finkelstein, Adam	60	(73
			2/53	20	Jayasekera, Kieran N	34	(42
	Captain:				•		,
	Result:						
ļ	Alexandria Park	2D Penrith	156	60	University of NSW	8/211 d.	4
		Dasanayake, Don Dulaj M	5/47	12	Viswasam,Tarik R	54	(9
		Creer, Aidan J	2/9	5	Siu,Daniel H	42	(78
			2/13	5	McCarthy, Hayden D	37	(5)
		Duggal, Arunav	1/12	8	Connolly, Tom E	31	(2
		(2nd Inns)	0/49	12	-		
	Captain:	Williams, Charles D (Toss: Lost)					
	Result:	Win on 1st Innings (6 points)					
;	Birchgrove Oval	2D University of NSW	2/347 d.	69	Sydney	220	71.
		Connolly, Tom E	175	(182)	Finkelstein,Adam	3/14	3.
		Viswasam,Tarik R	127*	(183)	Hasan, Absaar S	3/36	12
		Williams, Charles D	22	(49)	McCarthy, Hayden D	1/19	1;
	Captain:	Williams, Charles D (Toss: Won)		. ,			
_	Result:	Win on 1st Innings (6 points)					
	Alexandria Park		186	48.4	University of NSW	174	58
			4/50	12	Rodrigo, Hettiarachchige S C	29	(4
			3/22	11	Creer,Bailey A	24	(2
			1/10	2	McCarthy, Hayden D	24	(5
			8/138	30	** *		,,
			5/72	9			
			2/14	10			
		Dettman-Campbell, Michael C	1/3	4			
	Captain:						
	Result:	Loss on 1st Innings (0 points) - Brack	eting - Day 1: AS	Hasan ((COVID19) / Day 2: MTW Law		
	Coogee Oval		5/229	50	Randwick-Petersham	7/234	49
	1 -		68	(105)	Hasan,Absaar S	3/50	8
			56	(104)	Dasanayake,Don Dulaj M	2/42	g
			40*	(29)	Walker,Edward H G	1/32	9.
		Rodrigo, Hettiarachchige S C	38	(34)			
	Captain:	Williams, Charles D (Toss: Won)					
	Result:	Loss on 1st Innings (0 points)					
	Rawson Oval	LO University of NSW	8/205	50	Mosman	203	49
			56	(79)	Dasanayake,Don Dulaj M	3/46	1
		Siu,Daniel H	48	(106)	Motalla,Chaitanya	2/35	9.
		Coates-Grayson,Benjamin	22	(22)	Creer,Aidan J	2/37	10
			21	(29)	McCarthy, Hayden D	1/29	1
	Captain:	Siu,Daniel H (Toss : Won)					
	Result:						
	Alexandria Park				University of NSW		
	Captain:						
	Result:	No Result (1 points) - Washed Out. W	licket unfit for pla	ıy.			
)	Alexandria Park		174	44.2	Parramatta	3/175	37
			47	(82)	McCarthy, Hayden D	1/22	6.
		Williams, Charles D	32	(43)	Walker, William T G	1/23	4
		Forrest,Lachlan	26	(18)	Dasanayake,Don Dulaj M	1/29	ç
		Duggal,Arunav	22	(43)			
	Captain:	Williams, Charles D (Toss: Won)					
	Result:	Loss on 1st Innings (0 points)					
	Storey Park	2D Northern Districts	188	61.2	University of NSW	159	5
		Patel,Neel P	4/49	15.2	Finkelstein,Adam	51	(7
		Dettman-Campbell, Michael C	3/59	16	Creer,Bailey A	41	(9
		Kostopoulos,Cooper	2/29	10			
	Captain:	Siu,Daniel H (Toss: Won)					
	Result:	Loss on 1st Innings (0 points)					
2	Cahill Park	2D University of NSW	9/198 d.	80	St.George	8/201	78
		Duggal,Arunav	81	(151)	Dettman-Campbell,Michael C	4/44	21
	L	Goonaratne, Menuja	25	(47)	Hasan,Absaar S	2/45	1
	Captain:	Williams, Charles D (Toss: Lost)					
	Result:	Loss on 1st Innings (0 points)					
3	Killara Oval	LO University of NSW	116	43.2	Gordon	2/119	20
		Mehta,Tanmay	39	(73)	Hasan, Absaar S	2/33	4.
	Captain:	Siu,Daniel H (Toss : Lost)					
	Result:	Loss on 1st Innings (0 points)					
ļ	LM Graham	2D Manly Warringah	9/209 d.	73	University of NSW	8/211	77
	Reserve	Hasan, Absaar S	3/45	13	Mehta, Tanmay	94	(15
		Forrest,Lachlan	2/55	21	Williams, Charles D	40	(13
		Ahmed,Hammad	1/23	14	Duggal,Arunav	29	(84
	Captain:	Williams, Charles D (Toss: Won)			33- /		,5
	Result:	Win on 1st Innings (6 points)					
	- Journ				Hairranita of NOW	0/00	18
_	Alexandria Dark	LO North Sydney	01	7//			
5	Alexandria Park	LO North Sydney Walker,Edward H G	91 5/2	27.4 6.4	University of NSW Duggal,Arunav	2/92 44*	(56

Forrest,Lachlan
Captain: Williams,Charles D (Toss : Won)
Result: Win on 1st Innings (6 points)

2/27 3



LEFT:
Crowd favourate
Don Dulaj
Dasanayake
pictured here taking
5/47 vs Penrith.
Some modifications
to his action lead to
some vast
improvements this
season.....
Photo taken by:
John Lupton

BATTING - 4th Grade 2022/2023

 DATTING - 4
 Glade 2022/2023

 Overs Faced:
 655.3

 Runs Scored For:
 227

 Wickets Lost:
 92

 Average / Wicket:
 24.77

 Balls / Wicket:
 42.75

 Runs / Over:
 3.48

Highest Score For: 2/347 vs Sydney (Rd5)
Lowest Score For: 116 vs Gordon (Rd13)

Lowest Score For:	116 VS (oraor	ı (Ra ı	ა)													
Name	Mts	Inn	No	HS	Runs	Avg	50	100	S/R	4s	6s	Ct	Wk	St	RD	RI	Pts
Duggal,Arunav	6	6	1	81	208	41.60	1	-	57.46	27	2	1			-	-	323
Viswasam,Tarik R	6	6	1	127*	194	38.80	1	1	53.89	27	1	2			-	-	399
Finkelstein,Adam	10	9	3	60	218	36.33	2	-	64.31	19	8	9			-	1	583
Mehta,Tanmay	8	8	1	94	238	34.00	2	-	54.09	24	1	3			-	-	378
Siu,Daniel H	6	5	-	68	167	33.40	1	-	49.70	20	-	2			-	-	262
McCarthy, Hayden D	7	6	-	56	171	28.50	1	-	49.85	17	2	2			-	-	451
Creer,Bailey A	6	5	-	41	117	23.40	-	-	39.66	17	1	-	12	2	1	2	487
Rodrigo,Hettiarachchige S C	5	4	-	38	68	17.00	-	-	80.00	7	-	2			-	-	148
Dettman-Campbell, Michael C	4	4	2	16*	33	16.50	-	-	19.64	4	-	2			-	-	308
Williams, Charles D	9	8	-	40	120	15.00	-	-	40.68	20	-	3	6	-	-	2	330
Ottavio,Stefano	4	4	1	18	41	13.67	-	-	50.62	4	-	4			-	2	151
Hasan, Absaar S	10.5	7	5	7*	17	8.50	-	-	41.46	1	-	-			-	-	562
Goonaratne,Menuja	9	9	-	25	75	8.33	-	-	45.18	12	-	4			-	-	225
Dasanayake,Don Dulaj M	9	6	1	18	34	6.80	-	-	38.20	4	-	4			-	-	939
Kostopoulos, Cooper	4	4	1	11	15	5.00	-	-	28.30	-	-	1			-		105
Also Batted:																	
Connolly,Tom E	2	2	-	175	206	103.00	-	1	98.10	33	3	1			-	-	386
Jayasekera,Kieran N	1	1	-	34	34	34.00	-	-	80.95	5	1	-			-	1	44
Coates-Grayson,Benjamin	1	1	-	22	22	22.00	-	-	100.00	2	-	-			-	-	32
Law,Mitchell T W	1.5	1	-	16	16	16.00	-	-	21.92	3	-	-			-	-	86
Forrest,Lachlan	3	2	-	26	26	13.00	-	-	113.04	2	2	1			-	-	146
Creer, Aidan J	6	3	1	4	11	5.50	-	-	50.00	2	-	-			-	-	201
Patel, Neel P	3	3	-	7	14	4.67	-	-	17.95	1	-	-			-	-	164
Ahmed,Hammad	3	2	-	6	7	3.50	-	-	33.33	1	-	1			-	-	67
Nathan,Max	1	1	-	1	1	1.00	-	-	7.69	-	-	-			-	-	1
Motalla,Chaitanya	2	1	-	0	0	0.00	-	-	0.00	-	-	-			-	-	50
Bowcock, Daniel S	1	1	-	0	0	0.00	-	-	0.00	-	-	-			-	-	-
Walker,William T G	2	2	2	12*	13	-	-	-	59.09	1	-	-			-	-	63
Carew,Dayle H	-	-	-	-	-	-	-	-	-	-	-	-			-	-	-
Walker,Edward H G	2	-	-	-	-	-	-	-	-	-	-	1			-	-	250
Extras					215												
Difference					-2												

BOWLING - 4th Grade 2022/2023

 Overs Bowled:
 690

 Runs Scored Against:
 2400

 Wickets Taken:
 107

Average / Wicket:	22.43
Balls / Wicket:	38.69
Runs / Over:	3.48
Highest Score Against:	7/234 vs R

Highest Score Against: 7/234 vs Randwick-Petersham (Rd7)
Lowest Score Against: 91 vs North Sydney (Rd15)

Lowest Score Against: 91 vs North Sydney (Rd15)											
Name	0	М	W	R	Best	Avg	Econ	S/R	5wi	Wd	Nb
Patel,Neel P	30.2	4	5	95	4/49	19.00	3.13	36.40	-	-	-
Dasanayake, Don Dulaj M	118.1	20	23	448	5/47	19.48	3.79	30.83	3	15	3
Dettman-Campbell, Michael C	55.1	12	8	161	4/44	20.13	2.92	41.38	-	3	1
Hasan, Absaar S	106.4	18	19	384	4/50	20.21	3.60	33.68	-	10	6
Creer,Aidan J	53.4	6	8	218	2/9	27.25	4.06	40.25	-	9	18
Forrest,Lachlan	32	6	4	120	2/27	30.00	3.75	48.00	-	-	-
Kostopoulos, Cooper	31	5	3	90	2/29	30.00	2.90	62.00	-	13	1
McCarthy, Hayden D	89.1	19	8	268	3/22	33.50	3.01	66.88	-	7	-
Also Bowled:											
Walker,Edward H G	15.5	8	6	34	5/2	5.67	2.15	15.83	1	2	-
Connolly,Tom E	7	-	2	19	2/13	9.50	2.71	21.00	-	-	1
Law,Mitchell T W	14	5	3	34	2/14	11.33	2.43	28.00	-	4	-
Finkelstein, Adam	9.5	1	3	58	3/14	19.33	5.90	19.67	-	6	1
Goonaratne, Menuja	7	-	2	41	1/10	20.50	5.86	21.00	-	-	-
Motalla, Chaitanya	17.1	5	2	47	2/35	23.50	2.74	51.50	-	3	-
Duggal, Arunav	24	2	2	61	1/12	30.50	2.54	72.00	-	3	1
Walker, William T G	14	-	2	74	1/23	37.00	5.29	42.00	-	1	-
Ahmed,Hammad	26	6	1	71	1/23	71.00	2.73	156.00	-	6	-
Rodrigo, Hettiarachchige S C	26	5	1	80	1/19	80.00	3.08	156.00	-	2	-
Nathan,Max	4	1	-	12	0/12	-	3.00	-	-	-	-
Viswasam,Tarik R	4	-	-	16	0/16	-	4.00	-	-	-	1
Williams, Charles D	3	-	-	13	0/13	-	4.33	-	-	-	-
Bowcock, Daniel S	2	-	-	10	0/10	-	5.00	-	-	-	-
Extras	•			46							

PARTNERSHIPS - 4th Grade 2022/2023

Wkt	Rd	Opponent	Inn	Bat 1	Sc	Bat 2	Sc	P/S	
1st	12	St.George	1	Creer,Bailey A	19	Duggal,Arunav	81	67	_
2nd	5	Sydney	1	Connolly,Tom E	175	Viswasam,Tarik R	127*	284	-#
2nd	4	Penrith	1	Siu,Daniel H	42	Viswasam, Tarik R	54	84	
3rd	7	Randwick-Petersham	1	Siu,Daniel H	68	McCarthy, Hayden D	56	125	
3rd	15	North Sydney	1	Duggal, Arunav	44*	Mehta, Tanmay	17*	57*	
4th	14	Manly Warringah	1	Mehta, Tanmay	94	Williams, Charles D	40	108	
4th	4	Penrith	1	Connolly,Tom E	31	McCarthy, Hayden D	37	61	
5th	8	Mosman	1	Siu,Daniel H	48	Mehta,Tanmay	56	89	
5th	7	Randwick-Petersham	1	Rodrigo, Hettiarachchige S C	38	Finkelstein,Adam	40*	77	
6th	12	St.George	1	Duggal,Arunav	81	Finkelstein,Adam	12	65	
6th	11	Northern Districts	1	Dettman-Campbell, Michael C	7	Finkelstein,Adam	51	59	
6th	3	Eastern Suburbs	1	Dasanayake,Don Dulaj M	18	Finkelstein,Adam	60	55	
7th	10	Parramatta	1	Forrest,Lachlan	26	McCarthy, Hayden D	47	39	
8th	3	Eastern Suburbs	1	Finkelstein, Adam	60	Dettman-Campbell, Michael C	9*	22	
9th	6	Fairfield-Liverpool	1	Law, Mitchell T W	16	Dettman-Campbell, Michael C	16*	32	_
10th	3	Eastern Suburbs	1	Creer.Aidan J	4	Dettman-Campbell, Michael C	9*	16	_

[#] New club record.

Partnership Averages

Wkt	Inns	NO	Runs	Avg
1st	12	-	283	23.58
2nd	12	-	518	43.17
3rd	12	2	387	38.70
4th	10	-	321	32.10
5th	10	-	249	24.90
6th	10	1	224	24.89
7th	9	-	120	13.33
8th	9	-	68	7.56
9th	9	3	71	11.83
10th	6	1	38	7.60



LEFT:

Daniel Siu featured here for 5th Grade vs. Bankstown. Steadily improved his game this season regularly playing 4th Grade, also captained a few games as well.... Photo taken by: Jamie Pavey

FIFTH GRADE REPORT



ABOVE: 5th Grade skipper Chai Motalla leads his team off after their Rd 1 fixture vs. Bankstown...
Photo taken by: Mitch Law

It has been a highly productive season of learning for a talented, up-and-coming team, we secured 5 victories and a couple of washouts in 15 games. The club experienced several issues with unavailability, which led to a decrease in the overall quality of teams. As a result, the selectors had to make some challenging decisions to ensure that the strongest possible team was fielded for each game.

Round 1 vs. Bankstown: In the first game of the season against Bankstown, we emerged with a convincing victory. Lachy and **Aaron (73)** set a strong foundation, with Aaron's explosive batting taking the pressure off Lachlan. Although they were dismissed, **Daniel (53)** and **Stefano (52)** picked up where they left off, forming a partnership that added more runs to our total. In the end, we amassed a respectable 3/249 runs in 50 overs.

When Bankstown came to bat, Absaar took an early wicket, putting them under pressure from the start. Ben W (2/18) bowled an outstandingly tight spell, which made it difficult for Bankstown to score. Jamie (3/48), Absaar (2/23), and Aaron (2/28) continued to take wickets at regular intervals, putting Bankstown further behind the required run rate. Bankstown was eventually all out for 160, with Ben and Aaron cleaning up the tail. However, some sloppy fielding and a couple of dropped catches cost us a bonus point.

Round 2 vs. Sydney Uni: In round 2 against Sydney Uni, our team carried forward the momentum from the previous game and put in a strong effort on Day 1. We managed to dismiss the opposition for 187 runs, impressive bowling from **Dayle (5/60)** made him the pick of the bowlers. At the end of Day 1, we had a solid start with 0/15 on the board. However, Day 2 was unfortunately washed out due to heavy downpour, causing DP South to become waterlogged and rendering any chance of play impossible.

Round 3 vs. Eastern Suburbs: In Round 3 against Eastern Suburbs, we returned to Alexandria with hopes for a full game after the previous match was washed out. However, Easts took advantage of the small ground and posted a formidable total of 8/264, with some power-hitting. Despite the challenge, our bowlers Chai (3/23), Shubham (2/54), and Jamie (2/47) managed to take wickets. At the end of the day, we lost an early wicket, leaving the game evenly poised. Unfortunately, rain on Day 2 forced the match to be abandoned.



ABOVE: 5th Grade applaude **Oliver Sissian-Turnbull** off after he takes 6/22 vs. St George... Photo taken by: Mitch Law

Round 4 vs. Penrith: Unfortunately, Day 1 of our Round 4 match against Penrith was washed out due to rain. On Day 2, we started with an early morning 120-over match. **Menuja (57)** played well and gave us a solid start. However, the rest of our batting line-up struggled on a gripping and turning wet deck. **Max** (2/33) managed to take an early wicket, but it didn't make much of a dent in Penrith's chase. They went on to win the match comfortably, only losing 3 wickets.

Round 5 vs. Sydney: Following our first loss to Penrith, we were resolute in our determination to secure a victory against Sydney at Ryde Park. Winning the toss, we opted to bat first. However, we were quickly reduced to 2/0. A resilient partnership between **Menuja (62)** and **Tanmay (69)** saw us pass the 100-run mark. Unfortunately, after Menuja's dismissal and several batsmen throwing away their wickets to mediocre spin bowling, **BCG (37*)** was left as the last man standing, and we were ultimately dismissed for 218.

With the ball in hand, we were determined to put pressure on the Sydney side. Our efforts paid off as we quickly dismissed their first two batters for ducks, leaving the score at 2/0. Another quick wicket from **Chai** (2/31) saw us end Day 1 with the momentum in our favour. On Day 2, **Shubham** (3/47) made a breakthrough by dismissing the skipper and another well-set batsman. **Max** (2/36) also put in an impressive effort alongside Shubham and Jamie, taking key wickets and swinging the game in our favor. Consistent pressure allowed us to dismiss Sydney for 199, securing a close and hard-earned victory.

Round 6 vs. Fairfield-Liverpool: Following the recent flooding, the return of Don Dawson added an element of optimism as we headed to the pitch, which felt like a solid concrete slab, giving the impression of a favorable surface for batting. With this in mind, we elected to bat first after winning the toss. However, the pitch proved to have more demons than expected, with the ball ragging and bouncing unpredictably, causing us to lose two quick wickets. Bowy (40) tried to steady the ship but ran out of partners, eventually falling to a contentious LBW decision to an inside edge. Several questionable calls coupled with poor shot selection saw us dismissed for 150 in 75 overs on Day 1. Day 2 saw us start with an early wicket, but we failed to bowl with enough discipline to apply consistent pressure. Neel (3/38) and Jamie (3/38) managed to take wickets at regular intervals, but some crucial catches were dropped, allowing Fairfield-Liverpool to surpass our score with six wickets down. We had the opportunity to restrict them to 6/95, with not much quality of batting left, we could have had a victory.

Round 7 vs. Randwick Petersham: RP won the toss and elected to bat first on a flat pitch. Our bowlers started off with tight bowling, limiting the scoring opportunities for the opposition but bowled the occasional bad ball which got the treatment. Though the first wicket fell at 1/90 in 26 overs, the following batsmen played aggressively and took the score to 6/230 by the end of their 50 overs. Our batting began well, with Shubham and Bowy looking comfortable at the crease. Tanmay (42) and Ben W (40*) steadied the innings and brought us closer to a potential win, but wickets fell around them. Unfortunately, the lower order's inability to build partnerships, coupled with two poor umpiring decisions, resulted in us finishing on 10/202 with 6.1 overs remaining. It was a game we could have won if we had been more patient and focused on rotating the strike.

Round 8 vs. Mosman: In the last round before Christmas, we faced Mosman. Winning the toss, we opted to bat first. Despite a slow start, we managed to post a competitive 8/272 on the scoreboard, thanks to impressive performances from **Bowy (75)**, **Pat (73*)**, and **Shubham (34)**. However, Mosman's quality batting made our chances of winning challenging, as they lost their first wicket at 184 and chased down the score 2 wickets down with 6.3 overs to spare.

Round 9 against Hawkesbury: Our team had a long drive to Bensons Lane for our first game of the New Year. Fortunately, it was a One Day game as the thought of driving there for two days would have been taxing. We won the toss and elected to bowl on a soft deck. Our bowling efforts were inconsistent, and coupled with poor fielding, we allowed Hawkesbury to score 184 all out in 41.1 overs, with **Thanusraj (3/34)** and **Neel (3/43)** being our standout bowlers. Our batting got off to a shaky start, and Hawkesbury's tight bowling lines made it difficult for us to score. The varying bounce and the soft wicket put our batsmen under pressure, resulting in us losing quick wickets and never fully recovering from it. Eventually, we were all out for 101 with 14.2 overs to spare.

Round 10 vs. Parramatta: The match was reduced to 44 overs due to rain, and we won the toss and elected to bowl first. Despite a couple of early wickets by Chai (2/32), Parramatta continued to score freely. Neel (5/42) took his first five-wicket haul in adult cricket. Parramatta ended their innings with 8/221, which was a chaseable target. We started our chase well, with the top order getting starts, but they were unable to convert them into substantial scores, resulting in wickets falling due to forced shots. The pressure caused the tail to collapse, and we fell 28 runs short of the target, with two overs to spare.

Round 11 vs. Northern District: A tough round for us as we had to field a makeshift team due to unavailability of players. After winning the toss, we decided to bat first and managed to put up 107 runs on the board before getting all out in 59.5 overs. Northern District made a light work of the chase and declared with 3 wickets down for 235 runs off 50 overs, leaving them with a chance to go for an outright win. However, our second innings batting performance was no different from the first and we were all out for just 63 runs in 32.4 overs, giving Northern Districts the full 10 points.

Round 12 vs. St George: A crucial game after our disappointing loss to Northern Districts. Having won the toss, we elected to bat first on the MCG-sized field of Olds Park. Our batting got off to a shaky start, and we found ourselves under negative pressure after losing wickets at regular intervals. Despite **Dinuk's (29)** valiant effort, we were all out for 92 in 70.4 overs.

We started off well with the ball and managed to take an early wicket, leaving St. George at 1/21 at the end of day one. With only 71 runs to defend, on day two, St. George had their sights set on an outright win, but they had not accounted for **Oliver (6/22)**, who ran through their batting lineup, picking up 5/1 and leaving them reeling at 7/23. **Chai (2/18)** and **Max (2/10)** sealed off the game, and we won by 32 runs in the first innings. Despite having 56 overs left in the day, St. George decided to go for a reverse-outright, with the plan of dismissing us cheaply and chasing down the runs to salvage some points.

Our second innings start was like the first, with wickets falling quickly until **Sam H(23)** and **BCG (33)** stepped up and displayed the young talent we have at the club. **Angus** (32*) and **Jamie** (8*) held the fort while we batted for the whole 56 overs and finished with 8/132. We sang the song loud and feeling proud of the effort and determination shown by the team.

Round 13 vs. Gordon: A one-day fixture at Beauchamp Oval with the UK return Rohan Indap making a special appearance in this one-off game of the season. After winning the toss, Gordon chose to bat first. Our team applied pressure from the very beginning, bowling tight lines and forcing the opposition to take risks early on. This strategy resulted in a couple of early wickets and some half-chances that saw us on the front foot. Oliver (3/38), Shubham (2/28), and Angus (2/15) performed exceptionally well and ran through Gordon's batting line-up, with KJ's top-class runout helping to dismiss them for 110. Although Shubham (39) and Rohan (16) were dismissed on the first ball, both were declared not out by the umpire, allowing them to take apart Gordon's bowling. Kieran (15) made a meaningful contribution with the bat, and the young duo from the previous game, Sam H (14*) and BCG (21*), saw us home in 32.1 overs.

Round 14 vs. Manly Warringah: A crucial 2-day game at Mike Pawley. Despite the heavy rain earlier in the week, the ground staff worked hard to get the pitch ready for the game, which was important for the home side's aspirations for a minor premiership. Manly won the toss and decided to bowl first. Shubham (37) was in fine form, but unfortunately, he got out due to a lapse in concentration. Kieran (40) played a valuable innings, but fell shortly after tea, and the rest of the team collapsed, ending with only 118 runs in 50.5 overs. Oliver (3/39) and Chai (3/50) bowled well but were unable to create enough pressure on Manly. In response, Manly declared on 6/155, taking a 37-run lead. UNSW's second innings fared no better, with Kieran (22) being the only batsman to score some runs. With only 36 runs required in remaining 7 overs, Manly comfortably chased it down for an outright win.

Round 15 vs. UTS North Sydney: Final game of the season against the table-toppers at the picturesque Tunks Oval. We won the toss and elected to bowl first, with **Shubham (2/27)** and **Oliver** (1/18) leading the attack with quality bowling and putting pressure on the opposition from the start. This resulted in early wickets, with debutant **Adhvay (3/15)** emerging as the main destroyer of the day. A couple of run outs and some newly learned spin bowling from **Angus** (1/24) saw us restrict their innings to 122 runs.

Although we lost Shubham (6) quickly, young **Cadell** (11) and **Daniel** (33) steadied the innings with a good partnership. **Kieran** (26) and **BCG** (10) also made meaningful contributions with the bat, while **Angus** (12*) and **Oliver** (7*) steered us home to a well-deserved victory in our final game of the season.

This season witnessed some commendable performances from the younger players, who exhibited a high level of maturity and character in the face of difficult circumstances. These players are now poised to take on more significant challenges and continue to contribute to the team's success. In total, 32 players proudly represented 5th Grade throughout the season.

Ben Preece, Sutha Thanabalasingam, Steve Herzberg have made remarkable contributions to the team's improvement by conducting training sessions that focus on drills and scenarios. These sessions helped the team to contextualize game situations during training and continuously challenge themselves to perform better.

I must acknowledge **David Jebb's** essential contributions behind the scenes, particularly in ensuring that the ground and training decks were adequately prepared for our games.

Darren Sue, **Tim Stewart**, and **Glen Greenberg**'s tireless efforts in team selection, combined with Tim's invaluable insights from game-day observations, have consistently ensured that the team was well-prepared, despite availability constantly changing due to various factors.

I appreciate the invaluable contributions of **All the Captains** (with special thanks to Crofty for his insightful talks each week) throughout the season. Your inputs have been instrumental in the team's success and have helped me immensely in my role. I apologize if I have inadvertently missed mentioning anyone else.

GO THE BEES!

CHAITANYA MOTALLA 5TH GRADE CAPTAIN

MATCH	SHMMADIES	_ 5th Gra	de 2022/2032
WAICH	SUIVINARIES	– 5tii Gra	lue 2022/2032

Rd	Venue Fmt Inns of:		Score	Ov	Inns of:	Score	Ov
1	David Phillips	LO University of NSW	3/249	50	Bankstown	160	44.4
	South	Crofts, Aaron M	73	(62)	Pavey,Jamie	3/48	10
		Siu,Daniel H	53	(66)	Worthington, Benjamin E	2/18	9
		Ottavio,Stefano	52*	(63)	Hasan, Absaar S	2/23	8
		Piyasiri,Lachlan J	39	(100)	Crofts, Aaron M	2/28	7.4
	Captain:	Motalla, Chaitanya (Toss: Won)					
	Result:	Win on 1st Innings (6 points)					
2	David Phillips	2D Sydney University	187	76.4	University of NSW	0/15	6
	South	Carew, Dayle H	5/60	31	-		
		Motalla,Chaitanya	1/11	7			
	Captain:	Motalla, Chaitanya (Toss: Lost)					
	Result:	No Result (1 points) - Day 2 Washed	Out (Ground Clo	sed)			
3	Alexandria Park	2D Eastern Suburbs	8/265 d.	64	University of NSW	1/21	14
		Motalla,Chaitanya	3/23	13			
		Pavey, Jamie	2/47	9			
		Kaushik,Shubham	2/55	10			
	Captain:	Motalla, Chaitanya (Toss: Lost)					
	Result:	No Result (1 points) - Washed Out Da	nd)				
4	Rance Oval	2D University of NSW	121	49.2	Penrith	5/155	45
		Goonaratne, Menuja	57	(66)	Nathan,Max	2/33	8
	1	Mehta, Tanmay	23	(80)	Goonaratne, Menuja	1/14	2

	Captain:		a,Chaitanya (Toss : Lost)	Noohad Out 1	round II.	fit for Dlaw) 100 aver de deservice	match Dec 0	
;	Result:	Loss o	on 1st Innings (0 points) - Day 1 \ University of NSW	Washed Out (0 218	Fround Un 58.5	fit for Play). 120 over declaration Sydney	match Day 2 199	79.2
•	Ryde Oval	20	Mehta, Tanmay	218 69	(109)	Sydney Kaushik,Shubham	1 99 3/47	7 9
			Goonaratne,Menuja	62	(58)	Motalla,Chaitanya	2/31	25
			Coates-Grayson,Benjamin	37*	(97)	Nathan,Max	2/36	19
			, ,	51	(31)	Pavey, Jamie	2/57	14.
	Captain: Result:		a,Chaitanya (Toss : Won) n 1st Innings (6 points)					
	Don Dawson Oval	2D	University of NSW	150	75	Fairfield-Liverpool	9/179	56.
			Bowcock, Daniel S	40	(82)	Pavey, Jamie	3/38	11
			Motalla,Chaitanya	19	(57)	Patel,Neel P Yogeswaran,Thanusraj	3/38 1/14	11.: 8
	Captain: Result:		a,Chaitanya (Toss : Won) on 1st Innings (0 points)					
	Alexandria Park	LOSS		6/230	50	University of NSW	202	43.
'	Alexandria i dik		Kaushik,Shubham	2/44	10	Mehta, Tanmay	42	(52
			Gandhi,Hirav M	1/32	9	Worthington,Benjamin E	40*	(66
			,·		-	Kaushik,Shubham	26	(50
	Captain:	Motalla	a,Chaitanya (Toss : Lost)			Coates-Grayson,Benjamin	20	(22
	Result:		n 1st Innings (0 points)					
3	Alexandria Park	LO		8/272	50	Mosman	2/275	43.3
			Bowcock,Daniel S	75 70*	(79)	Rajesh,Athul	1/22	7
			Hield, Patrick J	73*	(49)			
			Kaushik,Shubham	34	(45)			
	Cantain:	Down-	Rajesh,Athul ock,Daniel S (Toss : Won)	31	(32)			
	Captain: Result:		ock,Daniei S (10ss : Won) on 1st Innings (0 points)					
)	Bensons Lane 2	LOSS C	Hawkesbury	184	41.1	University of NSW	101	35.
	Donatha Lane 2	LU	Yogeswaran, Thanusraj	3/34	10	Penugodu,Rohith C	20	(55
			Patel, Neel P	3/43	9.1	r chagoda,rtomar o	20	(00
			Motalla, Chaitanya	2/20	6			
			Penugodu,Rohith C	1/23	6			
	Captain:	Motalla	a,Chaitanya (Toss : Won)					
	Result:	Loss o	on 1st Innings (0 points) - Rain re	duced to 42 ov	ers per si	de.		
)	Alexandria Park	LO	Parramatta	8/221	44	University of NSW	193	42
			Patel,Neel P	5/42	9	Ottavio,Stefano	36	(49
			Motalla,Chaitanya	2/32	9	Goonaratne,Menuja	30	(40
						Coates-Grayson,Benjamin Gandhi,Hirav M	30 25	(49 (36
	Captain:		a,Chaitanya (Toss : Won)			,		(
1	Result: Alexandria Park		on 1st Innings (0 points) - Rain re University of NSW	107		Northern Districts	3/235 d.	50
	Alexandria Park	2D	Vallabhoju, Jay A	27	59.5 (81)	Penugodu,Rohith C	3/235 a. 1/37	50
			(2nd Inns)	63	32.4	r enagoda,rtonian c	1757	10
			Jayasekera,Kieran N	20	(27)			
	Captain:	Roach	,Jack P (Toss : Won)		(=.)			
	Result:		ht Loss after Trailing on 1st Innir	ngs (0 points)				
2	Olds Park	2D	University of NSW	92	70.4	St.George	60	28.
			Karandeniya, Dinuk M	29	(117)	Sissian-Turnbull,Oliver E	6/22	10
						Nathan,Max	2/10	4.3
						Motalla,Chaitanya	2/18	10
			(2nd Inns)	8/132	56			
			Coates-Grayson,Benjamin	33	(48)			
			Hughes, Angus J	32*	(63)			
	Captain:	Motalle	Hayes,Samuel T a,Chaitanya (Toss : Won)	23	(72)			
	Capiain. Result:		a,Chailanya (1088 . Won) n 1st Innings (6 points)					
3	Beauchamp Park		Gordon	110	39.2	University of NSW	4/112	32.
-	aaaa.np i aik		Sissian-Turnbull,Oliver E	3/38	10	Kaushik,Shubham	39	(48
			Hughes, Angus J	2/15	8	Coates-Grayson,Benjamin	21*	(28
			Kaushik,Shubham	2/28	8	, , - <u>,</u> ,		, -
			Motalla, Chaitanya	1/12	6			
	Captain:	Motalla	a,Chaitanya (Toss : Lost)					
	Result:		1st Innings (6 points)					
1	Mike Pawley	2D	University of NSW	118	50.5	Manly Warringah	6/155 d.	45
	Oval		Jayasekera,Kieran N	40	(90)	Sissian-Turnbull, Oliver E	3/39	15
			Kaushik,Shubham	37	(48)	Motalla,Chaitanya	3/50	18
			(2nd Inns)	72	50.5	(2nd Inns)	3/38	4.2
	Contain:	Motoll	Jayasekera,Kieran N	22	(57)	Motalla,Chaitanya	2/9	2.2
	Captain: Result:		a,Chaitanya (Toss : Lost) ht Loss after Trailing on 1st Innir	nas (A nointe)				
		LO		122	47.4	University of NSW	6/123	38.
_		LU				Siu, Daniel H	6/1 23 33	38. (61
5	Tunks Park		lavavaranji Adhvav N D	3/15				
5	Tunks Park		Jayavarapu,Adhvay N R	3/15 2/27	9.4 8	· · · · · · · · · · · · · · · · · · ·		
5	Captain:	Motall	Jayavarapu,Adhvay N R Kaushik,Shubham a,Chaitanya (Toss : Won)	3/15 2/27	9.4 8	Jayasekera,Kieran N	26	(22



RATTIN	IG - 5th	Grade	2022/2023
DALIII	IG — 3111	Graue	2022/2023

816.2 2361 Overs Faced: Overs Faced:
Runs Scored For:
Wickets Lost:
Average / Wicket:
Balls / Wicket:
Runs / Over:
Highest Score For:
Lowest Score For: 140 16.86

10.80 34.99 2.89 8/272 vs Mosman (Rd8) 63 vs Northern Districts (Rd11)

LOWEST SCOIL LOI.	03 V3 IV	ווסווו	ווסוטו	icio (ivi	<i>.</i>												
Name	Mts	Inn	No	HS	Runs	Avg	50	100	S/R	4s	6s	Ct	Wk	St	RD	RI	Pts
Hield,Patrick J	3	3	1	73*	91	45.50	1	-	105.81	12	-	4			-	-	196
Mehta, Tanmay	6	3	-	69	134	44.67	1	-	55.60	16	-	4			-	-	259
Ottavio, Stefano	5	3	1	52*	89	44.50	1	-	73.55	7	-	4			-	-	224
Siu,Daniel H	3	3	1	53	88	44.00	1	-	60.27	7	-	-			-	1	143
Goonaratne, Menuja	5	5	1	62	165	41.25	2	-	83.76	21	-	-			-	-	245
Bowcock, Daniel S	5	5	-	75	156	31.20	1	-	61.66	26	1	2			-	-	251
Patel, Neel P	4	5	2	22*	66	22.00	-	-	33.33	4	-	1			1	-	476
Jayasekera, Kieran N	5	7	-	40	152	21.71	-	-	56.09	19	1	2			1	-	242
Kaushik,Shubham	10	10	1	39	162	18.00	-	-	71.68	19	7	4			-	1	557
Gandhi, Hirav M	3	3	-	25	51	17.00	-	-	65.38	5	2	-			2	-	131
Coates-Grayson, Benjamin	12	14	2	37*	197	16.42	-	-	42.09	18	-	6			-	-	357
Hayes, Samuel T	3	5	1	23	59	14.75	-	-	27.44	2	-	-	3	-	-	-	149
Vallabhoju,Jay A	3	5	-	27	65	13.00	-	-	33.85	7	1	-			-	-	75
Hughes, Angus J	6	8	3	32*	61	12.20	-	-	45.52	6	-	3			1	-	231
Pavey, Jamie	11	9	5	11	45	11.25	-	-	16.01	3	-	3			-	2	495
Penugodu,Rohith C	7	8	1	20	57	8.14	-	-	21.92	3	-	3			-	1	207
Piyasiri,Lachlan J	10	12	1	39	83	7.55	-	-	22.62	4	-	1			-	-	133
Rajesh, Athul	4	6	-	31	41	6.83	-	-	68.33	2	2	-			-	-	71
Motalla, Chaitanya	13	9	1	19	51	6.38	-	-	27.27	6	1	4			-	-	611
Sissian-Turnbull, Oliver E	4	5	2	7*	15	5.00	-	-	13.76	-	-	2			-	1	575
Brener, Jonathan R	14	10	1	14*	41	4.56	-	-	28.87	5	-	-	12	2	-	6	351
Yogeswaran, Thanusraj	4	4	-	11	18	4.50	-	-	28.13	-	-	1			-	-	143
Nathan,Max	4	5	-	14	16	3.20	-	-	26.67	1	-	2			-	-	196
Also Batted:																	
Crofts, Aaron M	1	1	-	73	73	73.00	1	-	117.74	8	2	-			-	-	148
Karandeniya, Dinuk M	1	2	-	29	33	16.50	-	-	23.24	1	-	-			-	-	43
Indap,Rohan	1	1	-	16	16	16.00	-	-	51.61	1	-	2			-	-	66
Heapes, Jaxon J	1	2	-	13	26	13.00	-	-	26.53	3	-	1			-	-	46
Surana,Krish	4	2	-	13	22	11.00	-	-	73.33	2	-	1			-	-	82
Birch,Cadell L	1	1	-	11	11	11.00	-	-	31.43	1	-	-			-	-	21
Ahmed, Mohammad I	2	2	-	15	18	9.00	-	-	33.96	3	-	-			-	-	18
Kostopoulos, Cooper	2	2	-	8	13	6.50	-	-	100.00	2	-	-			-	-	13
Roach, Jack P	1	2	-	0	0	0.00	-	-	0.00	-	-	-			-	-	-
Dettman-Campbell, Michael C	2	2	-	0	0	0.00	-	-	0.00	-	-	-			-	-	20
Worthington, Benjamin E	2	1	1	40*	40	-	-	-	60.61	5	1	-			-	-	90
Hasan, Absaar S	1	-	-	-	-	-	-	-	-	-	-	-			-	-	50
Carew, Dayle H	1	-	-	-	-	-	-	-	-	-	-	1			-	-	220
Jayavarapu,Adhvay N R	1	-	-	-	-	-	-	-	-	-	-	-			-	-	95
Extras	•				207												
Difference					-1												

BOWLING – 5th Grade 2022/2023
Overs Bowled:
Runs Scored Against:
Wickets Taken:
Average / Wicket:
Balls / Wicket:
Runs / Over:
Highest Score Against:
Lowest Score Against: 759.4 2775 120 23.12 37.98 3.65 2/275 vs Mosman (Rd8) 60 vs St.George (Rd12)

Lowest Score Against:	60 vs St.G	eorge (F	Rd12)								
Name	0	М	W	R	Best	Avg	Econ	S/R	5wi	Wd	Nb
Sissian-Turnbull, Oliver E	45	10	14	146	6/22	10.43	3.24	19.29	1	3	-
Carew,Dayle H	31	7	5	60	5/60	12.00	1.94	37.20	1	-	-
Patel, Neel P	35.4	2	11	143	5/42	13.00	4.01	19.45	1	4	-
Nathan,Max	35.3	7	6	94	2/10	15.67	2.65	35.50	-	2	2
Motalla,Chaitanya	131.2	37	19	299	3/23	15.74	2.28	41.47	-	14	-
Yogeswaran, Thanusraj	29	7	4	73	3/34	18.25	2.52	43.50	-	1	-
Kaushik,Shubham	84	10	12	333	3/47	27.75	3.96	42.00	-	19	5
Pavey,Jamie	95.5	13	14	444	3/38	31.71	4.63	41.07	-	2	1
Hughes,Angus J	29	3	3	116	2/15	38.67	4.00	58.00	-	12	7
Penugodu,Rohith C	54	13	3	159	1/23	53.00	2.94	108.00	-	-	3
Also Bowled:											
Jayavarapu,Adhvay N R	9.4	2	3	15	3/15	5.00	1.55	19.33	-	2	-
Hasan, Absaar S	8	1	2	23	2/23	11.50	2.88	24.00	-	3	-
Crofts,Aaron M	7.4	-	2	28	2/28	14.00	3.65	23.00	-	2	-
Goonaratne,Menuja	2	-	1	14	1/14	14.00	7.00	12.00	-	1	-
Worthington,Benjamin E	14	3	2	34	2/18	17.00	2.43	42.00	-	5	-
Bowcock,Daniel S	8.2	-	1	25	1/15	25.00	3.00	50.00	-	2	-
Ottavio,Stefano	11	2	1	45	1/29	45.00	4.09	66.00	-	-	-
Gandhi,Hirav M	25	2	2	116	1/32	58.00	4.64	75.00	-	3	-
Surana,Krish	26.4	2	2	132	1/23	66.00	4.95	80.00	-	4	1
Rajesh,Athul	14	3	1	71	1/22	71.00	5.07	84.00	-	7	-
Dettman-Campbell, Michael C	19	3	1	73	1/31	73.00	3.84	114.00	-	4	1
Ahmed,Mohammad I	3	-	-	12	0/12	-	4.00	-	-	3	-
Vallabhoju,Jay A	7	1	-	35	0/6	-	5.00	-	-	-	3
Kostopoulos, Cooper	15	-	-	84	0/35	-	5.60	-	-	14	-
Piyasiri,Lachlan J	11	-	-	69	0/14	-	6.27	-	-	-	2
Hield,Patrick J	8	-	-	53	0/20	-	6.63	-	-	10	-
Extras				76							

Difference 3

PARTNERSHIPS - 5th Grade 2022/2023

Wkt	Rd	Opponent	Inn	Bat 1	Sc	Bat 2	Sc	P/S
1st	1	Bankstown	1	Crofts, Aaron M	73	Piyasiri,Lachlan J	39	106
1st	8	Mosman	1	Kaushik,Shubham	34	Bowcock, Daniel S	75	68
1st	10	Parramatta	1	Gandhi,Hirav M	25	Goonaratne,Menuja	30	60
2nd	8	Mosman	1	Gandhi,Hirav M	17	Bowcock, Daniel S	75	52
3rd	5	Sydney	1	Goonaratne, Menuja	62	Mehta,Tanmay	69	108
3rd	1	Bankstown	1	Siu,Daniel H	53	Ottavio,Stefano	52*	101
4th	7	Randwick-Petersham	1	Coates-Grayson,Benjamin	20	Mehta,Tanmay	42	51
5th	5	Sydney	1	Mehta, Tanmay	69	Coates-Grayson, Benjamin	37*	41
6th	8	Mosman	1	Rajesh,Athul	31	Hield,Patrick J	73*	77
7th	8	Mosman	1	Surana,Krish	13	Hield,Patrick J	73*	30
8th	7	Randwick-Petersham	1	Motalla,Chaitanya	14	Worthington,Benjamin E	40*	35
9th	12	St.George	2	Pavey, Jamie	8*	Hughes,Angus J	32*	44
10th	5	Sydney	1	Motalla, Chaitanya	4	Coates-Grayson, Benjamin	37*	29

Partnership Averages

Wkt	Inns	NO	Runs	Avg
1st	18	1	417	24.53
2nd	17	1	301	18.81
3rd	16	-	417	26.06
4th	16	1	298	19.87
5th	15	1	205	14.64
6th	14	-	251	17.93
7th	14	1	115	8.85
8th	13	-	93	7.15
9th	13	1	106	8.83
10th	11	-	158	14.36



MIDDLE: Leggie and social media guru **Jamie Pavey**....

BOTTOM LEFT: Lachlan Payasiri...

POIDEVIN GRAY SHIELD REPORT



ABOVE: Poidevin Gray Shield side vs. Gordon

Back Row (L to R): Jonathan Brenner, Ethan Jameson, Jack Attenborough ©, Tyler Grainger-Balding, Gavin Hoey, Sutha Thanabalasingam (Team Coach), Suffan Hussan (Assistant Coach). Front Row: Aaron Crofts (Assistant Coach), Tom Connolly, Vibu Karthikeyan, Jake Greenberg, Aidan Drew, Ragu Aravinthan, Jared Humphreys....Photo taken by: Glen Greenberg

To say this PG's season was disappointing and gut wrenching is an understatement. To have such a talented group both locally and with the addition of 3 overseas guns as well as the best coaching group in the comp makes a single win out of 6 games almost inconceivable. One of my biggest goals as a UNSW player has always been to win a PG's premiership and the heart wrenching loss in the semi finals the year before which I was unable to be a part of coupled with the results of this year frustrates me to no end and will always be a regret of mine.

Having captained for the last 3 years and experienced the massive difference in results over those campaigns has definitely helped both myself and the players involved grow as cricketers. The power of momentum and confidence within a young team is truly something that many people under estimate and while that is no excuse for some of our performances, I hope our players understand the importance a single game changing performance can have not only on a single game but an entire season. Anyone in a team can have a vital impact, no matter where you bat, bowl or field. The fact that I was only able to have that impact in 1 out of my 5 seasons as a PG's player shows how frustrating this game we all love is. I know that no one player this year was happy with how they performed, myself chief among them, but all I hope at the end of the day is that they learned from those mistakes and come back next year a better player.

To the group of boys whose journeys as PG's players are now over. We had a hell of a ride. I'm sure you'll enjoy your Sundays in the coming years but hope you'll feel that stab of pain in your gut when a PG's game is on and you're not walking out to the middle, because I know I will. Having gone from a lanky 16-year-old debuting with Harry Brook and being totally awestruck to a lanky 21-year-old that lead this great team, I can say my growth as a person was my greatest gift from this experience.

Sutha Thanabalasingam, Aaron Crofts, Suffan Hassan - you three have once again been an incredible coaching team that is unparalleled in any grade in any club, I hope every player who has the privilege of playing a game this year realises how lucky they are.

Thanks to everyone involved in this incredible team.

JACK ATTENBOROUGH POIDEVIN-GRAY CAPTAIN

MATCH SUMMARIES - Poidevin-Gray Shield 2022/2023

Rd Venue	Fmt Inns of:	Score	Ov	Inns of:	Score	Ov
PG2 Glenn McGrath	T20 Sutherland	3/55	8	University of NSW	2/66	5.1
Oval	Karthikeyan,Vibhu-Sadayappan	2/7	2	Jamieson, Ethan C	31	(16)
	Greenberg, Jake L	1/11	1	Aravinthan,Raguvaran	19*	(9)
Captain:	Attenborough, Jack R K (Toss : Lost)					
Result:	Win on 1st Innings (3 points) - Rain stopped	l play after 6.3	overs (M	aximum of 8 overs) DLS par score	e for UNSWCC	C = 64
PG1 Waverley Oval	T20 University of NSW	116	18.1	Eastern Suburbs	2/118	13.3
	Humphreys, Jared H	42	(31)	Drew,Aidan T	1/13	2.3
	Greenberg,Jake L	38	(35)	Walker,Edward H G	1/18	3
	Attenborough, Jack R K	23	(19)			
Captain:	Attenborough, Jack R K (Toss: Won)					
Result:	Loss on 1st Innings (0 points) - Washed Ou	t (Ground Clos	sed) 9/10/	22. Match Re-scheduled for 30/10)/22	
G3 David Phillips	T20 Mosman	3/219	20	University of NSW	6/202	20
South	Jamieson,Ethan C	2/37	4	Aravinthan,Raguvaran	70	(37)
	Karthikeyan,Vibhu-Sadayappan	1/29	3	Attenborough, Jack R K	27	(16)
				Grainger-Balding, Tyler P E	26	(14)
				Greenberg, Jake L	26	(16)
Captain:	Attenborough, Jack R K (Toss : Lost)			-		
Result:	Loss on 1st Innings (0 points)					
G4 David Phillips	LO Manly Warringah	254	48.3	University of NSW	159	39.5
South	Drew,Aidan T	4/50	8.3	Greenberg, Jake L	38	(62)
	Grainger-Balding, Tyler P E	3/40	10	Connolly, Tom E	26	(27)
	Hoey, Gavin A	2/42	10	•		
Captain:	Attenborough, Jack R K (Toss : Lost)					
Result:	Loss on 1st Innings (0 points)					
G5 Chatswood Ova	LO University of NSW	8/314	50	Gordon	6/247	39.5
	Attenborough, Jack R K	73	(78)	Grainger-Balding, Tyler P E	3/43	8.5
	Jamieson,Ethan C	64	(59)	Drew, Aidan T	1/39	7
	Grainger-Balding, Tyler P E	35	(34)			
	Greenberg, Jake L	35	(52)			
Captain:	Attenborough, Jack R K (Toss: Won)					
Result:	Loss on 1st Innings (0 points) - Rain stoppe	d play. Gordor	n won on	DLS (Par Score = 246)		
G6 David Phillips	T20 University of NSW	137	19.5	St.George	2/138	18.5
South	Hoey,Gavin A	47	(27)	Forrest, Lachlan	1/11	2
	Jamieson,Ethan C	35	(28)	Grainger-Balding, Tyler P E	1/34	4
Captain:	Attenborough, Jack R K (Toss: Won)		` '	3 3. 1		
Result:	Loss on 1st Innings (0 points)					



ABOVE: PGs boys looking on vs. Sutherland – Adam Finkelstein, Jared Humphreys, Sutha Thanabalasingam, Tom Connolly (deep in thought....), Glen Greenberg in the front...

Photo taken by: Jamie Pavey

BATTING - Poidevin-Gray Shield 2022/2023

Overs Faced: Runs Scored For: 994 Wickets Lost: Average / Wicket: Balls / Wicket: 46 21.61 19.96 Runs / Over: 6.50 Highest Score For:

8/314 vs Gordon (PG5) 116 vs Eastern Suburbs (PG1) Lowest Score For:

owest Score For. The vs Lastern Suburbs (FOT)																	
Name	Mts	Inn	No	HS	Runs	Avg	50	100	S/R	4s	6s	Ct	Wk	St	RD	RI	Pts
Greenberg, Jake L	6	6	1	38	137	27.40	-	-	81.07	8	3	3			-	-	227
Jamieson, Ethan C	6	6	-	64	155	25.83	1	-	105.44	11	4	2			-	-	290
Humphreys, Jared H	5	4	1	42	76	25.33	-	-	122.58	6	2	1			-	-	126
Connolly, Tom E	4	3	-	34	76	25.33	-	-	96.20	6	-	4			-	-	191
Hoey, Gavin A	5	4	-	47	97	24.25	-	-	131.08	10	4	-			-	-	157
Attenborough, Jack R K	6	6	-	73	144	24.00	1	-	108.27	18	3	1			-	-	199
Aravinthan, Raguvaran	6	6	1	70	116	23.20	1	-	136.47	14	4	1			-	-	171
Grainger-Balding, Tyler P E	4	4	-	35	81	20.25	-	-	89.01	9	4	1			-	-	291
Karthikeyan, Vibhu-Sadayappan	6	4	2	8	20	10.00	-	-	86.96	2	-	1			-	-	110
Drew, Aidan T	5	4	2	11*	18	9.00	-	-	75.00	2	-	3			-	-	258
Creer, Bailey A	5	3	-	7	17	5.67	-	-	60.71	1	-	-	1	-	-	-	42
Also Batted:																	
Finkelstein, Adam	3	2	-	2	2	1.00	-	-	40.00	-	-	3			-	-	72
Walker, Edward H G	3	2	1	1*	1	1.00	-	-	16.67	-	_	1			-	-	51
Forrest, Lachlan	1	1	1	0*	0	-	-	-	-	-	_	-			-	-	20
Brener, Jonathan R	1	_	-	-	-	-	-	-	-	-	_	-	-	-	-	-	-
Extras	•				54												

[^] Poidevin-Gray Shield points do not contribute to overall Club Player of the Year Points.

 BOWLING – Poidevin-Gray Shield 2022/2023

 Overs Bowled:
 148.4

 Runs Scored Against:
 1031

 Wickets Taken:
 26

 Average / Wicket:
 39.68

 Balls / Wicket:
 34.3
 148.4 1031 26 39.65 34.31 Runs / Over: 6.93

254 vs Manly Warringah (PG4) 254 vs Manly Warringah (PG4) Highest Score Against: Lowest Score Against:

Name	0	М	W	R	Best	Avg	Econ	S/R	5wi	Wd	Nb
Grainger-Balding, Tyler P E	26.5	2	7	160	3/40	22.86	5.96	23.00	-	11	3
Drew,Aidan T	22	1	6	147	4/50	24.50	6.68	22.00	-	7	1
Karthikeyan, Vibhu-Sadayappan	17	-	3	124	2/7	41.33	7.29	34.00	-	-	-
Jamieson,Ethan C	26.5	-	3	169	2/37	56.33	6.30	53.67	-	3	2
Hoey, Gavin A	28	-	3	193	2/42	64.33	6.89	56.00	-	10	-
Also Bowled:											
Forrest,Lachlan	2	-	1	11	1/11	11.00	5.50	12.00	-	-	-
Humphreys, Jared H	7	-	1	42	1/39	42.00	6.00	42.00	-	1	-
Walker,Edward H G	7	-	1	46	1/18	46.00	6.57	42.00	-	1	2
Greenberg, Jake L	12	-	1	111	1/11	111.00	9.25	72.00	-	1	1
Extras				28							

PARTNERSHIPS - Poidevin-Gray Shield 2022/2023

Wkt	Rd	Opponent	Inn	Bat 1	Sc	Bat 2	Sc	P/S
1st	PG5	Gordon	1	Grainger-Balding, Tyler P E	35	Attenborough,Jack R K	73	69
1st	PG3	Mosman	1	Attenborough, Jack R K	27	Grainger-Balding, Tyler P E	26	50
2nd	PG5	Gordon	1	Attenborough, Jack R K	73	Jamieson,Ethan C	64	77
3rd	PG6	St.George	1	Connolly,Tom E	16	Jamieson,Ethan C	35	37
4th	PG3	Mosman	1	Greenberg, Jake L	26	Aravinthan,Raguvaran	70	66
4th	PG5	Gordon	1	Jamieson,Ethan C	64	Greenberg,Jake L	35	56
5th	PG4	Manly Warringah	1	Connolly,Tom E	26	Greenberg,Jake L	38	53
6th	PG4	Manly Warringah	1	Hoey,Gavin A	16	Greenberg,Jake L	38	23
7th	PG5	Gordon	1	Hoey,Gavin A	34	Connolly,Tom E	34	64
8th	PG6	St.George	1	Creer,Bailey A	7	Hoey, Gavin A	47	41
9th	PG6	St.George	1	Karthikeyan,Vibhu-Sadayappan	2	Hoey, Gavin A	47	12
10th	PG4	Manly Warringah	1	Karthikeyan,Vibhu-Sadayappan	8	Walker,Edward H G	1*	9

Partnership Averages

r dranoromp Avoragoo				
Wkt	Inns	NO	Runs	Avg
1st	6	-	163	27.17
2nd	6	=	156	26.00
3rd	6	1	127	25.40
4th	5	=	168	33.60
5th	5	-	112	22.40
6th	5	=	40	8.00
7th	5	1	122	30.50
8th	4	-	66	16.50
9th	4	1	25	8.33
10th	3	-	15	5.00



Photos taken by: Jamie Pavey

A.W.GREEN SHIELD REPORT



ABOVE: A.W. Green Shield team & squad vs. Blacktown

Back row (L to R): Sutha Thanabalasingam (Pathways Coach), Edward Walker (Assistant Coach), Rishab Shah, Tanmay Mehta, Sam Hayes, Patrick Hield, Ben Worthington, Archie Stanish, Adhvay Jayavarapu, Hugh Taylor, Tarik Viswasam (Team Coach)

Front row: Will Parkinson, Manav Rindani, Hayden McCarthy ©, Neel Patel, Cadel Birch, Jagbir Malhi, Jaxon Heaps, Jay Vallabhoju.....Photo taken by: Jamie Pavey

The 2022/23 A.W. Green Shield season was expected to be a rebuilding one. Selectors picked a mix of quality U14 players, plus U16 boys from the country and my previous South Eastern rep team. Despite having a young team, we thought the combination of experienced returning players with some exciting younger/new prospects would get it done. Sadly, that wasn't the case. We would have liked to finish higher than we did, but as we all know... that's cricket for you.

Unfortunately, we lost our first two games to St George and Sydney University by close margins, affecting confidence. Our fielding was not of the highest standard in those games, proving to be the difference.

We had control of our first game against St George. They required seven an over towards the end, but we ultimately lost in the last over after going toe-to-toe with them all day. It was a brutal way to start our campaign.

We travelled to Sydney University for our second game. We batted first on a very unusual green top. After a strong start, we collapsed to finish at 220, which ultimately proved to be 20-30 runs short. Some super bowling had them 4 for 30, but we couldn't take the early chances their number 3 gave us, and he went on to make a 100 and ice the game.

We then ran into Parramatta (eventual premiers) and lost winnable games against Bankstown and Blacktown. Unfortunately, we were unable to convert winning positions into victories. Runners up Hawkesbury gave us a hiding at Benson's Lane.

Despite these setbacks, the boys kept their heads high. We had a great culture within the squad throughout the season. I was really proud of how we showed up against Wests in a rain-shortened final game. They were fighting for a finals spot, and we managed to knock them out of contention with a superb all-round performance. Our fielding was spot on, and we comfortably managed a four an over run chase. It was a great way to finish the campaign and the last Green Shield game for myself and a few of the others.

The last game displayed our blueprint for winning games, which we only managed to show glimmers of throughout the campaign. The game showed our potential to perform against some of the best teams when we stuck to our plans and held our catches.

There is an extremely bright future for UNSW Greenies, with lots of talent still rising through the ranks. Four members from this season's squad were recently selected in NSW Metropolitan Academy squads: **Neel Patel, Sam Hayes and Rishab Shah** (U15s). These boys still have two seasons of Green Shield remaining. I also managed to make the U17s squad.

Young gun **Ethan Natkuna** (2022/23 Development Squad) also represented the CIS Primary Boys Team at the NSW PSSA State Championships in 2022 and 2023. He is an outstanding batter and leg spinner and also a great character. He went on to be selected for the NSW PSSA U12 Boys team following the championships.

Hayden McCarthy (c) - I was very grateful to get the opportunity to captain the Green Shield side this year. This was my second year opening the batting. I would have liked more runs and wickets. I had some unlucky dismissals and a few bad decisions, but that is cricket. I managed two 50s, but some bigger scores would have helped the team win more games. Against Sydney Uni, I should have converted a 50 to a 100, but I hit a full toss-up in the air when I was set.

My favourite innings was against Wests, making 79 not out and hitting the winning runs in my final Green Shield game of the season/ever- a moment I will never forget. The boys and coaches were excited to get the win!

Although we were less successful than I expected, I loved every minute of the season, and I am very thankful to the club for allowing me to captain. I loved being a part of the Green Shield program for the last four years. It has given me invaluable experience and some life-long friendships.

Ben "Buckets" Worthington (vc) - I loved working aside Ben this season. I have played a lot of rep cricket with him. He offered excellent assistance and insights as vice-captain, making my job easier. Ben had a great year with the ball, being our highest wicket-taker (8 @ 28). He took vital wickets upfront with the new ball and could always be relied upon to tie down an end. As a slipper, he has some of the safest hands in the club. You know it's not going down if he's there.

Hugh Taylor - Hugh was a great addition to the squad this season. Being from Canberra and mates with Nick Allen (2021/22 opener) made him a bigger target for some banter. He provided great energy in the team environment and some good laughs. Hugh batted well in the first two games against St George and Sydney University, creating some crucial partnerships that nearly got us over the line in both games. Unfortunately, he fell just short, scoring in the 40s both times.

Adhvay Jayavarapu - Advhay had a great first season of Green Shield, taking 7 wickets @ 25.86. He was our second-highest wicket-taker. Adhvay is a skilful bowler who can adapt to any situation, whether that may be with the new ball or at the death. He effectively took the pace off the ball at the death and took key wickets. His best performance was in the last game against Wests, taking 3-25 off 8. We thought he struck with the first ball of the innings- a massive thick edge that everyone in the grandstands heard. Unfortunately, that was not given, but he still had a great day and was very impressive.

Archie Stanish - Archie impressed everyone with his bowling this season. Often opening the bowling, he steamed in and bowled some intimidating balls, where he wasn't always rewarded. His opening spell against Parramatta was as good as I have seen in Green Shield. But his highlight was against Bankstown, taking 4 for 30 off 10, featuring some ripping deliveries and genuine pace. He invented a new shot with the bat that day, a back-foot lofted cover drive!

Duvindu Liyanage - Duvindu only featured with the bat in one game but was a great bloke to have around the team with an upbeat attitude. He always put in 100% at training and would do it with a smile, making him a great asset to the squad.

Tanmay Mehta - Tanmay joined the club from Campbelltown-Camden this season. He is one of my good cricket mates from a CIS rep team I played in back in 2017. I was excited to have Tanmay in the team this year. He has high standards and was probably slightly disappointed with his Green Shield campaign. He was always there for the team, though- the energiser bunny of the group. He would go all day in the field, always lifting the unit. Despite any disappointments, he always turned up with a smile. He had a tremendous work ethic and attitude- he was always one of the first at training and put in 100% effort. I really enjoyed opening with Tanmay in our last Green Shield game together. He got us off to a fast start, which was crucial in us getting the win. Tanmay also had a great year in grade, receiving the Rookie of the Year Award and the 4th Grade Batting Award, a great reward for his commitment to his cricket.

Cadell Birch - He had a great start to his career at the club. As a player who hasn't played a lot of rep cricket, he handled the step up to Green Shield well for a 14-year-old. He is a busy batsman who uses his feet well to spin. I look forward to seeing Cadell progress in the next two years of Green Shield.

Will "Parko" Parkinson - Parko is the type of player you want in every team. Being from Maitland, he provides a laid-back approach. You can always expect a good laugh around him. Parko was a significant asset to the group on and off the field with his valuable offies and power-hitting game. Parko took crucial wickets, often opening the bowling by tieing down an end with his darts. One of the most notable moments was against Wests when he hit a giant bomb over the roof of Mina's Cafe onto the rugby field- undoubtedly one of the most enormous hits I've seen at Dave Phillips. I loved having Parko on the team this year, providing some needed experience and comedic relief.

Neel Patel – Neel is an exciting prospect for the future. He bowls quality right-arm offies and is an elegant top-order batter. Neel played some crucial innings this year as a first-year U14 player. He made a quick 15 off 11 at Hurstville Oval against St George (included a six onto the bike track) and an important 25 off 22 not out against Sydney University, with three fours and some outstanding stroke play. He was unlucky not to get a few more but ran out of partners. Neel is an excellent player who will undoubtedly continue to improve quickly and could set the competition on fire in the next two years! He also had a great start to his grade career in 5s and 4s.

Rishab Shah – Rishab was another U14 player. He only bowled in one game but picked up his first Green Shield wicket. He showed outstanding commitment being at most games and helping where he could. I'm excited to see how he continues to improve and become a team leader in future years.

Manav Rindani - Being an experienced team player, Manav always led by example and provided significant input during team discussions. He would always inject his energy into the team, fielding at point and providing some fielding masterclasses with his safe hands and direct hits aiming at one stump. He batted well against Parramatta with a run-a-ball 42, not out. I've enjoyed having Manav as a teammate in Green Shield and reps for the last few years.

Sam Hayes - Sam was among the team's most outgoing characters. I can see him being good on the circuit in future years. Great chat. In the games he played, you could tell he loved being out there and injected lots of energy. He kept well in the one game he was involved in and possessed all the qualities of a great leader. Sam has a great attitude and work ethic and is already engaged with grade cricket, coming to training weekly.

Patrick "Patty" Hield - Patty was Mr Reliable. He had some great cameos with the bat and displayed some expansive play. He showed aggressive intent at the crease, looking to move the game on, which I loved about his game this season. He also provided some valuable overs with the ball when needed.

Jay Vallabhoju - Jay looked good in some of his cameos at the crease, showing good intent and looking to run hard between the wickets. He bowled well in the last game when he got an opportunity and picked up a wicket. Jay is an athletic guy with a great arm.

Thanks should also go to the development squad members: **Zac Herzberg**, **Jaxon Heapes**, **Jack Flintoft**, **Jagbir Malhi**, **Michael Liguory** and **Ethan Natkuna** for their weekly commitment to training and attending games to support the team.

Finally, I would like to thank the coaches **Sutha Thanabalasingam**, **Tarik Viswasam**, **Dayle Carew** and **Ed Walker**. They spent countless hours coaching and mentoring the players, attending games and trial matches, organising sessions with sports psychologists, arranging for 1st graders to attend training, fitness sessions and lots more. They also spend a lot of their time planning, and outside-hours calls with the boys.

Regardless of the results, the coaches commitment helped us all improve our cricket and make the transition from junior to men's cricket. I could not be more thankful for all your help this and previous seasons. All the coaches created a great environment where we could ask questions, improve as cricketers, become better people and have some laughs.

Thank you also to **Janelle Carew** for scoring once again this year. All the boys were very grateful for your scoring throughout the campaign. You are the best in the business!

Finally, thank you to everyone else at the club involved in supporting the Green Shield program and making it happen behind the scenes – **Darren Sue, Glen Greenberg**, and **Tim "Sensei" Stewart** as well as others. Good luck to all the boys involved in Green Shield this coming season.

HAYDEN MCCARTHY A.W.GREEN SHIELD CAPTAIN

Rd	Venue	Fmt Inns of:	Score	Ov	Inns of:	Score	Ov
GS1	Hurstville Oval	LO University of NSW	9/221	50	St.George	5/222	49
		Worthington,Benjamin E	57	(104)	Worthington,Benjamin E	1/31	9
		Taylor,Hugh R	43	(90)	McCarthy, Hayden D	1/36	10
		Parkinson,William E	29	(39)			
		Hield,Patrick J	26	(29)			
	Captain:	McCarthy, Hayden D (Toss: Lost)					
	Result:	Loss on 1st Innings (0 points)					
GS2	Sydney	LO University of NSW	218	48.2	Sydney University	6/219	45.3
	University 1	McCarthy, Hayden D	55	(91)	Stanish, Archie J F	2/26	5.3
	<u>-</u>	Taylor,Hugh R	48	(66)	Parkinson, William E	2/31	10
		Patel, Neel P	25*	(22)	Jayavarapu, Adhvay N R	1/29	6
	Captain:	McCarthy, Hayden D (Toss: Won)		` ,			
	Result:	Loss on 1st Innings (0 points)					
GS3	David Phillips	LO Parramatta	7/211	50	University of NSW	6/184	50
	South	Worthington, Benjamin E	3/30	10	Rindani,Manav N	42*	(41)
		Jayavarapu, Adhvay N R	2/40	9	Mehta, Tanmay	35	(70)
		Parkinson, William E	1/37	8	Parkinson, William E	25	(75)
					Worthington, Benjamin E	20	(45)
	Captain:	McCarthy, Hayden D (Toss: Lost)					, ,
	Result:	Loss on 1st Innings (0 points)					
GS4	Grahame Thomas	LO Bankstown	172	45.2	University of NSW	97	25.3
	Oval	Stanish, Archie J F	4/30	10	McCarthy, Hayden D	24	(27)
		Hield,Patrick J	1/10	1.2			` '
		Parkinson, William E	1/22	10			
	Captain:	McCarthy, Hayden D (Toss: Lost)					
	Result:	Loss on 1st Innings (0 points)					
GS5	David Phillips	LO University of NSW	152	48.1	Blacktown	4/153	41.2
	South	Hield.Patrick J	34	(63)	Worthington, Benjamin E	2/30	8
		Rindani, Manav N	27	(69)	McCarthy, Hayden D	1/33	10
		Mehta, Tanmay	22	(53)	,, ,		
	Captain:	McCarthy, Hayden D (Toss: Won)		()			
	Result:	Loss on 1st Innings (0 points)					
GS6	Owen Earle Oval	LO University of NSW	94	40.4	Hawkesbury	1/97	22
		McCarthy, Hayden D	18	(35)	Worthington, Benjamin E	1/28	6
	Captain:	McCarthy, Hayden D (Toss: Lost)		()			
	Result:	Loss on 1st Innings (0 points)					
GS7	David Phillips	LO Western Suburbs	7/154	40	University of NSW	2/158	37.3
	South	Jayavarapu, Adhvay N R	3/25	8	McCarthy,Hayden D	79*	(108)
		Parkinson, William E	2/29	8	Parkinson.William E	37	(58)
		Vallabhoju,Jay A	1/19	4	Mehta, Tanmay	26	(42)
	Captain:	McCarthy, Hayden D (Toss: Won)	.,	•			()
		modality, mayacir b (1000 . Woll)					

BATTING - A.W.Green Shield 2022/2023

 Overs Faced:
 300.1

 Runs Scored For:
 1124

 Wickets Lost:
 57

 Average / Wicket:
 19.72

 Balls / Wicket:
 31.60

 Runs / Over:
 3.74

Highest Score For: 9/221 vs St.George (GS1)
Lowest Score For: 94 vs Hawkesbury (GS6)

201100100010101	0		· · · · · · ·														
Name	Mts	Inn	No	HS	Runs	Avg	50	100	S/R	4s	6s	Ct	Wk	St	RD	RI	Pts
McCarthy, Hayden D	7	7	1	79*	192	32.00	2	-	62.75	21	-	2			2	-	432
Taylor,Hugh R	7	7	2	48	107	21.40	-	-	51.69	7	-	-	5	-	-	1	202
Rindani, Manav N	6	5	1	42*	83	20.75	-	-	54.25	4	-	2			-	1	143
Parkinson,William E	7	7	-	37	128	18.29	-	-	50.59	10	2	4			-	2	358
Hield,Patrick J	7	6	-	34	106	17.67	-	-	53.00	9	-	2			-	-	176
Worthington,Benjamin E	7	6	-	57	98	16.33	1	-	49.25	7	-	2			-	-	358
Mehta,Tanmay	7	7	-	35	94	13.43	-	-	51.09	6	-	-			-	-	104
Birch,Cadell L	4	4	1	11*	32	10.67	-	-	31.68	-	-	-			-	-	32
Vallabhoju,Jay A	6	5	1	19*	40	10.00	-	-	67.80	6	-	-			1	-	90
Stanish, Archie J F	7	5	1	12	29	7.25	-	-	60.42	1	-	-			-	-	209
Also Batted:																	
Patel, Neel P	3	2	1	25*	40	40.00	-	-	121.21	3	1	-			-	-	40
Liyanage,Duvindu H	2	1	-	14	14	14.00	-	-	35.90	-	-	-			-	-	24
Hayes,Samuel T	1	1	-	9	9	9.00	-	-	60.00	1	-	-	1	-	-	-	24
Shah,Rishab	1	1	-	8	8	8.00	-	-	88.89	1	-	1			-	-	48
Jayavarapu,Adhvay N R	5	2	1	4*	6	6.00	-	-	46.15	-	-	1			-	-	201
Extras	•				138												

[^] Green Shield points do not contribute to overall Club Player of the Year Points.

BOWLING - A.W.Green Shield 2022/2023

Overs Bowled: 293.1 Runs Scored Against: 1228

Wickets Taken:	40										
Average / Wicket:	30.70										
Balls / Wicket:	43.98										
Runs / Over:	4.19										
Highest Score Against:	5/222 vs St	.George	(GS1)								
Lowest Score Against:	172 vs Ban										
Name	0	М	W	R	Best	Avg	Econ	S/R	5wi	Wd	Nb
Jayavarapu,Adhvay N R	38	2	7	181	3/25	25.86	4.76	32.57	-	4	1
Worthington, Benjamin E	56	4	8	224	3/30	28.00	4.00	42.00	-	11	1
Stanish, Archie J F	41.5	5	6	189	4/30	31.50	4.52	41.83	-	26	2
Parkinson, William E	61	5	6	199	2/29	33.17	3.26	61.00	-	11	1
McCarthy, Hayden D	64	8	5	233	1/31	46.60	3.64	76.80	-	1	-
Also Bowled:											
Vallabhoju,Jay A	4	-	1	19	1/19	19.00	4.75	24.00	-	1	-
Hield, Patrick J	3.2	-	1	25	1/10	25.00	7.50	20.00	-	5	1
Shah, Rishab	6	-	1	31	1/31	31.00	5.17	36.00	-	-	-
Patel, Neel P	19	-	-	91	0/24	-	4.79	-	-	3	-
Extras				36							

PARTNERSHIPS - A.W.Green Shield 2022/2023

Wkt	Rd	Opponent	Inn	Bat 1	Sc	Bat 2	Sc	P/S
1st	GS2	Sydney University	1	Parkinson,William E	11	McCarthy, Hayden D	55	37
2nd	GS7	Western Suburbs	1	Parkinson,William E	37	McCarthy, Hayden D	79*	98
3rd	GS2	Sydney University	1	Taylor,Hugh R	48	McCarthy, Hayden D	55	95
4th	GS1	St.George	1	Taylor,Hugh R	43	Worthington, Benjamin E	57	77
5th	GS1	St.George	1	Worthington, Benjamin E	57	Hield,Patrick J	26	50
6th	GS3	Parramatta	1	Hield,Patrick J	16	Rindani,Manav N	42*	20
7th	GS3	Parramatta	1	Rindani, Manav N	42*	Birch,Cadell L	11*	49*
8th	GS2	Sydney University	1	Vallabhoju,Jay A	7	Stanish, Archie J F	12	9
9th	GS1	St.George	1	Patel,Neel P	15	Stanish, Archie J F	6*	20
10th	GS4	Bankstown	1	Shah,Rishab	8	Vallabhoju,Jay A	19*	26

r artifership Averages				
Wkt	Inns	NO	Runs	Avg
1st	7	=	157	22.43
2nd	7	-	158	22.57
3rd	7	1	229	38.17
4th	6	-	137	22.83
5th	6	-	138	23.00
6th	6	-	65	10.83
7th	6	1	98	19.60
8th	5	-	32	6.40
9th	5	-	52	10.40
10th	4	-	58	14.50



ABOVE: **Sam Hayes** taking the gloves for 5th Grade vs. St. George. Loves a chat in the BCG style....has the potential to join the liyanage of the "classic" Bee wicket keepers.....

Photo taken by: Mitch Law

METROPOLITAN CUP REPORT

This season, I was surprised to be offered an opportunity to lead the club's Metropolitan Cup side taking over from the highly successful **Chai Motalla** after a well-earned promotion to lead the 5th Grade side. Of course, I was delighted to take up the offer. As always in the Metro Cup side, the team was a bit of a revolving door of players thanks to the usual availability and injury constraints but despite a different XI lining up every week, all the players did a fantastic job of working together to form a strong team on the field. After several COVID interrupted seasons, it was fantastic to return to the regular season structure including two-day cricket though this produced its own challenges with a young playing group, many of whom had little experience in the longer form.

Of particular note this season was the number of talented Green Shield youngsters coming through. Typically, we try and structure our Metro Cup side as an even mixture of washed-up old blokes (like me) and younger guys to provide some mentorship around playing the game. A lengthy injury list and consistent unavailability made striking that balance difficult but this handed a larger than normal number of Green Shield players an opportunity in senior cricket which they all grabbed with both hands. It was a pleasure to see all of these players improved massively over the course of the season and I'm confident that, as they grow and continue to learn from the opportunities that they get, they will all continue to improve and develop the ability to win matches for their teams.

When it comes to results, there weren't as many that went our way as we would have liked which, for anyone who had become accustomed to the success of previous seasons, came as a bit of a rude shock. However, a key philosophy of mine irrespective of results is that enjoying and playing the game in the right spirit comes before all else and I can confidently say that each and every player who played for our side this season did exactly that. I couldn't have been more pleased at how our season ended defeating first placed Penrith in the final over of a 120 over day by 4 runs. A great all-round performance which perfectly encapsulated how far we had come as a side over the season and what we have to look forward to in years to come.

As a side, we could not find ways to consistently bowl opposition sides out which hurt us throughout the season. Having said that, enduring difficult situations is how lessons are learned and the crop of young bowlers that we have coming through were certainly tested in a number of different and unfamiliar situations, all of which I'm confident they would have learned a great deal from. Special shoutout to **Michael Liguory** for his maiden 5 wicket haul for the club and the lone haul for the team.

Similar to the bowling, our batting lineup struggled to consistently post large scores. In particular, hitting gaps and turning over the strike were big areas for improvement and more match experience will help those skills come more naturally. Congratulations to our centurions for the season **Rohith Penugodu** with a well-constructed 103 in Round 5 vs. St George, and **Athul Rajesh** with a destructive 101* (77 balls) in Round 14 vs. Blacktown.

A massive thanks to all the parents for their support throughout the season, selectors, UNSWCC Committee, coaches and other support staff. Thanks to Athul for standing in as skipper for a few rounds and capably leading the side (from the front) in my absence. Lastly, to all the players, a big thanks to you all for turning out each week with a positive attitude and a commitment to playing your best cricket. It made for a very enjoyable season. I hope to see you all back next year to give me a reason to renew my contract with cricket for another year.

OSCAR HOWARD METROPOLITAN CUP CAPTAIN

MATCH SUMMARIES - Metropolitan Cup 2022/2023

Rd	Venue	Fmt	Inns of:	Score	Ov	Inns of:	Score	Ov
1	St.Pauls	LO	University of NSW	7/209	45	Sydney University	8/210	44.3
	College, Sydne	y	-					
	University	-	Penugodu,Rohith C	59	(116)	Rajesh,Athul	2/28	6
	_		Prasan, Nirav N	26	(50)	Tuckfield, Hugo F	1/21	9
			Hield,Patrick J	25*	(37)	Hield,Patrick J	1/37	7.3
	Captain:	Howard	,Oscar G H (Toss : Won)					
	Result:	Loss on	1st Innings (0 points) - (Blue)	45 over match. 1	2 players	per side.		
3	Alexandria Pk	LO	Blacktown			University of NSW		
	Captain:	Howard	,Oscar G H (Toss : N/A)			-		
	Result:	No Res	ult (1 points) - (Gold) 45 over i	match. 12 players	per side.	Washed Out		
4	Charles	2D	University of NSW	9/217 d.	76.4	North West Sydney	0/4	2
	McLaughlin Re	serve	Gandhi,Hirav M	63	(80)	, ,		

	I		Karandeniya,Dinuk M	34	(75)			
			Ahmed, Mohammad I	33	(101)			
			Liyanage,Duvindu H	25	(66)			
	Captain:		,Oscar G H (Toss : Won)			_		
_	Result:		ult (1 points) - (Gold). 12 play				100	4=
5	Alexandria Park	2D	University of NSW Penugodu, Rohith C	8/314 d. 103	72 (157)	St.George Yogeswaran,Thanusraj	163 5/9	47. 4
	Faik		Gandhi,Hirav M	54	(89)	Gandhi,Hirav M	2/14	7
			Liyanage, Duvindu H	37	(56)	Rajesh,Athul	2/40	12
			Howard,Oscar G H	35	(52)	Hughes, Angus J	1/36	7
						(2nd Inns)	4/59	28
	Captain:		Oscar G H (Toss : Lost)					
_	Result:		1st Innings (6 points) - 12 pla		40.5		=/400	
6	Alexandria Park	2D	University of NSW Vallabhoju, Jay A	178 63	42.5 (69)	Warringah Jayavarapu,Adhvay N R	5/188 1/4	58. 3
	I air		Stanish.Archie J F	35	(72)	Dettman-Campbell, Michael C	1/29	15
					()	Yogeswaran, Thanusraj	1/29	9
	Captain:		,Oscar G H (Toss : Won)					
	Result:		1st Innings (0 points) - 12 pl					
7	Alexandria	2D	University of NSW	196	58	Gordon	1/333 d.	63
	Park		Karunasinghe, Vinod	52	(118)	Vallabhoju,Jay A	1/28	10
			Ahmed, Mohammad I	49 36	(75)			
			Yogeswaran,Thanusraj Gandhi,Hirav M	23	(69) (22)			
			(2nd Inns)	2/3 6	19.3			
			Howard, Oscar G H	2/30 24*	(49)			
	Captain:	Howard	Oscar G H (Toss : Won)	4 -T	(40)			
	Result:		1st Innings (0 points) - 12 pl	ayers per side.				
3	Petersham	LO	University of NSW	9/278	50	Randwick-Petersham	4/279	48.4
	Oval		Rajesh,Athul	68	(50)	Rajesh,Athul	1/28	10
			Howard,Oscar G H	39	(61)	Patel,Neel P	1/22	5
			Gandhi,Hirav M	32	(43)			
			Heapes, Jaxon J	28	(50)			
	Captain:		Oscar G H (Toss : Won)	an) 10 players per	منطم			
<u> </u>	Result: Alexandria Pk		1st Innings (0 points) - (Gree	en) 12 players per	side.	University of NCW		
9	Captain:	LO Howard	Georges River ,Oscar G H (Toss : N/A)			University of NSW		
	Result:	No Res	ult (1 points) - Washed Out. F	Pitch too wet for pla	av. 12 pla	vers per side.		
0	Alexandria Pk	LO	Sydney University		, ,	University of NSW		
	Captain:		Timothy J (Toss : N/A)					
_	Result:		ult (1 points) - Washed Out. \				0/400	
1	Kanebridge Oval	LO	North West Sydney	189 3/32	46.5	University of NSW	6/193	35.1
	Ovai		Yogeswaran,Thanusraj Rajesh,Athul	2/38	6.5 10	Hughes,Angus J Vallabhoju,Jay A	42 32*	(68) (34)
			Heapes, Jaxon J	2/44	10	Birch,Cadell L	30	(57)
			Vallabhoju,Jay A	1/4	3	Birch, Odden E	00	(01)
	Captain:	Rajesh,	Athul (Toss : Won)		-			
	Result:		1st Innings (6 points + 1BP)	- (Maroon) 12 playe	ers per sid	de.		
2	Snape Park	2D	University of NSW	179	83.5	Randwick-Petersham	6/218	60
			Shah,Rishab	55	(110)	Shah,Rishab	2/30	11
			Liyanage,Duvindu H	36	(92)	Karunasinghe, Vinod	1/14	2
	Contain	Howard	Hayes, Samuel T	35	(120)	Liguory,Michael C	1/24	8
	Captain: Result:	Howard	Oscar G H (Toss : Won)	d) 12 players per ci	ide			
	Alexandria		1st Innings (0 points) - (Gold			Mosman	1/1	50 4
3		2D	University of NSW Ahmed, Mohammad I	231 71	62.5 (99)	Mosman Surana,Krish	141 4/33	50. ′ 12
3	Park		, willieu, wionallilliau i	1.1	(100)	Lupton, John C	4/33 1/15	9
3	Park		Herzberg.Steven	65				10
3	Park		Herzberg,Steven Liguory,Michael C	65 41*	٠,		1/23	10
3	Park Captain:	Howard	Herzberg,Steven Liguory,Michael C ,Oscar G H (Toss : Won)		(67)	Herzberg,Steven	1/23	10
3			Liguory, Michael C	41*	٠,		1/23	
	Captain: Result: Alexandria		Liguory, Michael C ,Oscar G H (Toss: Won) 1st Innings (6 points) - 12 pla University of NSW	41* ayers per side. 5/315	٠,	Herzberg,Steven Blacktown	201	
	Captain: Result:	Win on	Liguory,Michael C ,Oscar G H (Toss: Won) 1st Innings (6 points) - 12 pla University of NSW Rajesh,Athul	41* ayers per side. 5/315 101*	(67) 50 (77)	Herzberg,Steven Blacktown Herzberg,Zac H	201 2/30	37. !
	Captain: Result: Alexandria	Win on	Liguory,Michael C ,Oscar G H (Toss: Won) 1st Innings (6 points) - 12 pla University of NSW Rajesh,Athul Vallabhoju,Jay A	41* ayers per side. 5/315 101* 51	(67) 50 (77) (50)	Herzberg,Steven Blacktown	201	37.5
	Captain: Result: Alexandria	Win on	Liguory,Michael C ,Oscar G H (Toss: Won) 1st Innings (6 points) - 12 pla University of NSW Rajesh,Athul Vallabhoju,Jay A Surana,Krish	41* ayers per side. 5/315 101* 51 32	(67) 50 (77) (50) (36)	Herzberg,Steven Blacktown Herzberg,Zac H	201 2/30	37. !
	Captain: Result: Alexandria Park	Win on LO	Liguory,Michael C ,Oscar G H (Toss: Won) 1st Innings (6 points) - 12 pla University of NSW Rajesh,Athul Vallabhoju,Jay A Surana,Krish Karunasinghe,Vinod	41* ayers per side. 5/315 101* 51	(67) 50 (77) (50)	Herzberg,Steven Blacktown Herzberg,Zac H	201 2/30	37. !
	Captain: Result: Alexandria Park Captain:	Win on LO	Liguory,Michael C ,Oscar G H (Toss: Won) 1st Innings (6 points) - 12 pla University of NSW Rajesh,Athul Vallabhoju,Jay A Surana,Krish Karunasinghe,Vinod Athul (Toss: Won)	41* ayers per side. 5/315 101* 51 32 30	(67) 50 (77) (50) (36) (60)	Herzberg,Steven Blacktown Herzberg,Zac H	201 2/30	37. !
4	Captain: Result: Alexandria Park Captain: Result:	Win on LO Rajesh, Win on	Liguory,Michael C ,Oscar G H (Toss: Won) 1st Innings (6 points) - 12 pla University of NSW Rajesh,Athul Vallabhoju,Jay A Surana,Krish Karunasinghe,Vinod Athul (Toss: Won) 1st Innings (6 points) - (Black	41* syers per side. 5/315 101* 51 32 30 c) 12 players per si	50 (77) (50) (36) (60)	Herzberg,Steven Blacktown Herzberg,Zac H Piyasiri,Lachlan J	201 2/30 2/35	37. 8 5 7
4	Captain: Result: Alexandria Park Captain: Result: Alexandria	Win on LO	Liguory, Michael C ,Oscar G H (Toss: Won) 1st Innings (6 points) - 12 pla University of NSW Rajesh, Athul Vallabhoju, Jay A Surana, Krish Karunasinghe, Vinod Athul (Toss: Won) 1st Innings (6 points) - (Black University of NSW	41* ayers per side. 5/315 101* 51 32 30 a) 12 players per si 6/217 d.	50 (77) (50) (36) (60) de.	Herzberg,Steven Blacktown Herzberg,Zac H Piyasiri,Lachlan J Penrith	201 2/30 2/35	37.5 5 7
4	Captain: Result: Alexandria Park Captain: Result:	Win on LO Rajesh, Win on	Liguory, Michael C ,Oscar G H (Toss: Won) 1st Innings (6 points) - 12 pla University of NSW Rajesh, Athul Vallabhoju, Jay A Surana, Krish Karunasinghe, Vinod Athul (Toss: Won) 1st Innings (6 points) - (Black University of NSW Gavan, Joshua P	41* ayers per side. 5/315 101* 51 32 30 c) 12 players per si 6/217 d. 91	50 (77) (50) (36) (60) (de. 71 (76)	Blacktown Herzberg,Zac H Piyasiri,Lachlan J Penrith Liguory,Michael C	201 2/30 2/35 213 5/58	37. 8 5 7 7 47. 4 14
4	Captain: Result: Alexandria Park Captain: Result: Alexandria	Win on LO Rajesh, Win on	Liguory, Michael C ,Oscar G H (Toss: Won) 1st Innings (6 points) - 12 pla University of NSW Rajesh, Athul Vallabhoju, Jay A Surana, Krish Karunasinghe, Vinod Athul (Toss: Won) 1st Innings (6 points) - (Black University of NSW Gavan, Joshua P Birch, Cadell L	41* 8yers per side. 5/315 101* 51 32 30 8) 12 players per si 6/217 d. 91 45	50 (77) (50) (36) (60) (de. 71 (76) (147)	Herzberg,Steven Blacktown Herzberg,Zac H Piyasiri,Lachlan J Penrith	201 2/30 2/35	37. 8
4	Captain: Result: Alexandria Park Captain: Result: Alexandria Park	Rajesh, Win on 2D	Liguory, Michael C ,Oscar G H (Toss: Won) 1st Innings (6 points) - 12 pla University of NSW Rajesh, Athul Vallabhoju, Jay A Surana, Krish Karunasinghe, Vinod Athul (Toss: Won) 1st Innings (6 points) - (Black University of NSW Gavan, Joshua P Birch, Cadell L Yogeswaran, Thanusraj	41* ayers per side. 5/315 101* 51 32 30 c) 12 players per si 6/217 d. 91	50 (77) (50) (36) (60) (de. 71 (76)	Blacktown Herzberg,Zac H Piyasiri,Lachlan J Penrith Liguory,Michael C	201 2/30 2/35 213 5/58	37.8 5 7 47.4
4	Captain: Result: Alexandria Park Captain: Result: Alexandria	Rajesh, Win on 2D	Liguory, Michael C ,Oscar G H (Toss: Won) 1st Innings (6 points) - 12 pla University of NSW Rajesh, Athul Vallabhoju, Jay A Surana, Krish Karunasinghe, Vinod Athul (Toss: Won) 1st Innings (6 points) - (Black University of NSW Gavan, Joshua P Birch, Cadell L Yogeswaran, Thanusraj ,Oscar G H (Toss: Lost)	41* syers per side. 5/315 101* 51 32 30 4) 12 players per si 6/217 d. 91 45 21	50 (77) (50) (36) (60) de. 71 (76) (147) (51)	Blacktown Herzberg,Zac H Piyasiri,Lachlan J Penrith Liguory,Michael C	201 2/30 2/35 213 5/58 2/17	37. : 5 7 7 47. : 14 9.4

BATTING – Metropolitan Cup 2022/2023

Lowest Score For:	178 vs Warringah (Rd6) Mts Inn No HS
Highest Score For:	5/315 vs Blacktown (Rd14)
Runs / Over:	3.84
Balls / Wicket:	43.49
Average / Wicket:	27.86
Wickets Lost:	92
Runs Scored For:	2563
Overs Faced:	666.5

Name	Mts	Inn	No	HS	Runs	Avg	50	100	S/R	4s	6s	Ct	Wk	St	RD	RI	Pts
Rajesh,Athul	7	7	3	101*	232	58.00	1	1	101.31	26	8	4			-	-	627
Penugodu,Rohith C	3	3	-	103	162	54.00	1	1	59.12	19	3	-			-	-	297
Vallabhoju,Jay A	7	6	1	63	184	36.80	2	-	78.63	26	1	-			-	1	344

Gavan,Joshua P	3	3	-	91	105	35.00	1	-	103.96	5	10	-	3	-	-	-	195
Gandhi,Hirav M	5	6	-	63	194	32.33	2	-	65.10	21	5	1			1	-	334
Liyanage,Duvindu H	4	4	-	37	100	25.00	-	-	44.05	10	-	2			-	-	180
Liguory,Michael C	6	6	3	41*	69	23.00	-	-	45.10	7	1	1			-	-	359
Karunasinghe,Vinod	4	4	-	52	86	21.50	1	-	40.00	12	4	1			-	-	191
Stanish, Archie J F	2	3	1	35	42	21.00	-	-	36.52	5	1	-			-	-	42
Ahmed, Mohammad I	10	11	-	71	215	19.55	1	-	46.94	20	1	1	-	-	-	4	350
Howard, Oscar G H	9	10	1	39	165	18.33	-	-	58.72	20	6	6			1	-	360
Surana,Krish	8	6	2	32	62	15.50	-	-	49.60	9	-	1			1	2	322
Yogeswaran, Thanusraj	7	7	-	36	101	14.43	-	-	50.00	13	1	3			-	-	561
Jayavarapu,Adhvay N R	7	4	2	9*	13	6.50	-	-	56.52	-	-	1			-	1	173
Herzberg,Zac H	6	3	1	5	9	4.50	-	-	13.43	-	-	2			-	1	159
Tuckfield, Hugo F	5	3	1	3	3	1.50	-	-	9.68	-	-	-			-	-	73
Also Batted:																	
Herzberg, Steven	1	1	-	65	65	65.00	1	-	65.00	9	-	-			-	1	130
Hughes, Angus J	3	2	1	42	55	55.00	-	-	67.07	7	-	-			-	-	135
Birch,Cadell L	2	2	-	45	75	37.50	-	-	36.76	7	-	3			-	-	180
Karandeniya, Dinuk M	1	1	-	34	34	34.00	-	-	45.33	3	-	-			-	-	34
Shah,Rishab	3	2	-	55	67	33.50	1	-	48.91	6	-	-			-	-	142
Piyasiri,Lachlan J	2	1	-	27	27	27.00	-	-	112.50	3	-	2			-	1	137
Prasan, Nirav N	1	1	-	26	26	26.00	-	-	52.00	3	-	-	-	2	-	2	76
Hayes, Samuel T	2	2	-	35	35	17.50	-	-	28.00	1	-	-	-	1	-	-	50
Bowcock, Daniel S	1	1	-	17	17	17.00	-	-	94.44	4	-	1			-	-	37
Heapes, Jaxon J	2	2	-	28	28	14.00	-	-	54.90	3	-	-			-	-	78
Dettman-Campbell, Michael C	1	1	-	12	12	12.00	_	-	36.36	2	_	-			_	1	42
Lupton, John C	1	1	-	5	5	5.00	-	-	45.45	1	-	-			-	-	35
Brener, Jonathan R	2	1	-	4	4	4.00	-	-	44.44	1	-	-	1	-	-	-	29
Patel.Neel P	1	1	-	4	4	4.00	-	-	40.00	_	-	-			-	_	24
Liguory, Fiedelis	1	1	-	1	1	1.00	-	-	25.00	_	-	-			-	_	1
Bascaran.Kabilan	1	1	-	1	1	1.00	_	-	14.29	_	_	-			_	_	1
Stewart, Timothy J	2	1	-	0	0	0.00	_	-	0.00	_	_	-			_	_	40
Hield,Patrick J	1	1	1	25*	25	-	_	_	67.57	1	1	1			_	-	65
Pavey, Jamie	1	1	1	3*	3	-	_	-	13.64	_	-	-			_	_	13
Kostopoulos,Cooper	1	1	1	0*	0	-	_	_	-	_	_	-			_	-	20
Piyasiri,Jagathpathi	1	_	-	-	-	-	_	-	_	_	_	-			_	_	10
Extras					324												-
					13												
Difference					13												



BOTTOM (Previous Page): Some of the players that floated between Metro Cup and 5s...L to R... **Rohith Penugodu** bowling his meds for 5s vs. Sydney uni... 2. **Athul Rajesh** pictured after scoring his maiden century for the club vs. Blacktown...3. Thanusraj Yogeswaran bowling his mystery cutters for 5s vs Sydney Uni...4. Krish Surana in his follow through for 5s vs Sydney Uni... Photos taken by: Mitch Law (No's 1,3 & 4).

BOWLING - Metropolitan Cup 2022/2023

Runs Scored Against: 2198 Wickets Taken: 78 Average / Wicket: 28.18 Balls / Wicket: 41.14 Runs / Over: 4.11 Highest Score Against: 1/333 vs Gordon (Rd7) Lowest Score Against: 141 vs Mosman (Rd13) Name O M W R Best Avg Econ S/R 5wi Yogeswaran,Thanusraj 44.3 10 11 142 5/9 12.91 3.19 24.27 1	Wd	Nb
Average / Wicket: 28.18 Balls / Wicket: 41.14 Runs / Over: 4.11 Highest Score Against: 1/333 vs Gordon (Rd7) Lowest Score Against: 141 vs Mosman (Rd13) Name O M W R Best Avg Econ S/R 5wi		Nh
Balls / Wicket: 41.14 Runs / Over: 4.11 Highest Score Against: 1/333 vs Gordon (Rd7) Lowest Score Against: 141 vs Mosman (Rd13) Name O M W R Best Avg Econ S/R 5wi		Nh
Runs / Over: 4.11 Highest Score Against: 1/333 vs Gordon (Rd7) Lowest Score Against: 141 vs Mosman (Rd13) Name O M W R Best Avg Econ S/R 5wi		Nh
Highest Score Against: 1/333 vs Gordon (Rd7) Lowest Score Against: 141 vs Mosman (Rd13) Name O M W R Best Avg Econ S/R 5wi		Nh
Lowest Score Against: 141 vs Mosman (Rd13) Name O M W R Best Avg Econ S/R 5wi		Nh
Name O M W R Best Avg Econ S/R 5wi		Nh
		Nh
Yogeswaran,Thanusrai 44.3 10 11 142 5/9 12.91 3.19 24.27 1	4	110
	4	-
Liguory,Michael C 37.5 10 7 144 5/58 20.57 3.81 32.43 1	3	9
Rajesh,Athul 54.3 14 8 189 2/28 23.63 3.47 40.88 -	11	-
Jayavarapu,Adhvay N R 45.4 8 5 158 2/17 31.60 3.46 54.80 -	3	1
Hughes,Angus J 30 7 3 101 1/28 33.67 3.37 60.00 -	8	3
Vallabhoju,Jay A 35 6 4 165 1/4 41.25 4.71 52.50 -	15	9
Herzberg, Zac H 35 2 3 150 2/30 50.00 4.29 70.00 -	3	8
Surana, Krish 66.4 9 5 281 4/33 56.20 4.22 80.00 -	16	6
Also Bowled:		
Lupton, John C 9 2 1 15 1/15 15.00 1.67 54.00 -	2	-
Piyasiri,Lachlan J 7 - 2 35 2/35 17.50 5.00 21.00 -	2	2
Heapes, Jaxon J 10 2 2 44 2/44 22.00 4.40 30.00 -	2	-
Patel, Neel P 5 - 1 22 1/22 22.00 4.40 30.00 -	1	-
Herzberg, Steven 10 3 1 23 1/23 23.00 2.30 60.00 -	-	-
Liyanage, Duvindu H 9 4 1 26 1/5 26.00 2.89 54.00 -	-	-
Tuckfield, Hugo F 21 4 2 55 1/4 27.50 2.62 63.00 -	2	1
Stewart, Timothy J 9 1 1 29 1/29 29.00 3.22 54.00 -	-	1
Dettman-Campbell, Michael C 15 6 1 29 1/29 29.00 1.93 90.00 -	-	-
Karunasinghe, Vinod 10.1 1 2 66 1/14 33.00 6.49 30.50 -	5	4
Shah,Rishab 18 3 2 69 2/30 34.50 3.83 54.00 -	2	1
Hield,Patrick J 7.3 2 1 37 1/37 37.00 4.93 45.00 -	-	-
Gandhi,Hirav M 22 6 2 100 2/14 50.00 4.55 66.00 -	4	1
Kostopoulos,Cooper 9 - 1 69 1/69 69.00 7.67 54.00 -	14	-
Gavan, Joshua P 1 4 0/4 - 4.00	-	-
Stanish,Archie J F 19 3 - 91 0/33 - 4.79	1	1
Pavey, Jamie 4 24 0/24 - 6.00	-	-
Absent 2		
Extras 126		
Difference 4		

PARTNERSHIPS - Metropolitan Cup 2022/2023

Wkt	Rd	Opponent	Inn	Bat 1	Sc	Bat 2	Sc	P/S
1st	1	Sydney University	1	Gandhi,Hirav M	22	Penugodu,Rohith C	59	38
2nd	5	St.George	1	Gandhi,Hirav M	54	Penugodu,Rohith C	103	98
2nd	4	North West Sydney	1	Gandhi,Hirav M	63	Liyanage,Duvindu H	25	84
3rd	11	North West Sydney	1	Birch,Cadell L	30	Hughes, Angus J	42	91
3rd	12	Randwick-Petersham	1	Hayes,Samuel T	35	Shah,Rishab	55	72
3rd	5	St.George	1	Liyanage,Duvindu H	37	Penugodu,Rohith C	103	72
3rd	14	Blacktown	1	Karunasinghe,Vinod	30	Vallabhoju,Jay A	51	71
3rd	1	Sydney University	1	Prasan, Nirav N	26	Penugodu,Rohith C	59	70
4th	13	Mosman	1	Ahmed, Mohammad I	71	Herzberg,Steven	65	103
4th	5	St.George	1	Penugodu,Rohith C	103	Howard, Oscar G H	35	77
5th	7	Gordon	1	Yogeswaran,Thanusraj	36	Karunasinghe, Vinod	52	93
5th	15	Penrith	1	Yogeswaran, Thanusraj	21	Gavan, Joshua P	91	82
5th	14	Blacktown	1	Surana,Krish	32	Rajesh,Athul	101*	65
5th	4	North West Sydney	1	Karandeniya, Dinuk M	34	Ahmed, Mohammad I	33	61
6th	14	Blacktown	1	Rajesh,Athul	101*	Liguory, Michael C	19*	86*
6th	8	Randwick-Petersham	1	Gandhi,Hirav M	32	Heapes, Jaxon J	28	51
7th	6	Warringah	1	Vallabhoju,Jay A	63	Stanish, Archie J F	35	102**
7th	8	Randwick-Petersham	1	Heapes, Jaxon J	28	Rajesh,Athul	68	56
8th	1	Sydney University	1	Hield,Patrick J	25*	Surana,Krish	7*	16*
9th	8	Randwick-Petersham	1	Rajesh,Athul	68	Kostopoulos,Cooper	0*	37
10th	4	North West Sydney	1	Rajesh,Athul	11*	Jayavarapu,Adhvay N R	9*	15*

^{**} Equal Club Record (7th Wicket Partnership – Metropolitan Cup)

Partnership Averages

Wkt	Inns	NO	Runs	Avg
1st	12	-	200	16.67
2nd	12	-	341	28.42
3rd	12	-	506	42.17
4th	11	-	416	37.82
5th	11	-	420	38.18
6th	11	1	233	23.30
7th	10	2	253	31.63
8th	8	1	50	7.14
9th	6	-	103	17.17
10th	6	2	41	10.25

UNISPORT NATIONALS – T20 CRICKET

The 2022 UniSport Nationals took place on the Sunshine coast after a year hiatus due to COVID. The break between tournaments meant UNSW was fielding a relatively inexperienced group of cricketers. In typical uni games fashion, the playing kit that ARC organised did not materialise in time for the tournament which meant I had to pilfer a pile of first grade one day kit the day I had to fly up. Special mention to **Glen Greenberg** who let me in to the David Phillips sheds when he should have been watching his children's basketball game.

All eleven of us made it up to the Sunshine coast and we set our sights on the first game on Monday afternoon against Swinburne University of Technology. After getting sent in on a tacky August wicket at Kev Hackney Oval we managed to post a respectable 2/156 with **Abishek Mohanaraj** (64) and **Henry Pike** (43) scoring the majority of runs. The bowling innings started interestingly as I could not hit the cut stuff and pulled myself after bowling 0/9 off 2 overs with 7 wides. **Krishna Kangatharan** and **Shreeram Thanjan Radhakrishnan** were the pick of the bowlers with 3 and 2 wickets respectively. Tight bowling saw Swinburne limp to 7/101 off their allotted 20 overs and all the UNSW boys were thinking that this tournament was going to be a cakewalk. The team did not come out of it unscathed as **Prosha Rahman** had to go to hospital with a dislocated finger meaning we were down to 10 men.

Debate raged after the game about the transportation options that ARC and Australian Uni Games had given us. The two venues, Maroochydore Cricket Club and Caloundra Cricket Club were approximately a 30 minute drive apart and there was a scheduled 1 hour change over time between the morning and afternoon games. ARC's option of public transport was seen as untenable as was UniSport's option of nothing. Therefore, instead of expensive Ubers, I took it upon myself as captain to hire a 13 seater van that I would pick up from the airport the next morning.

The team started with 9 players Tuesday morning against Macquarie University as I was picking up the van and **Prosha Rahman** had been ordered to get an MRI on his finger. **Josh Low-McMahon** won an important toss and batted first. UNSW limped to 5/60 off 14 overs and when I arrived and took back control of the team they responded to be all out for 81. Macquarie University bowled with great control and backed that up with a clinical chase. They made the required runs in the 15th over with only 2 down. **Akshay Prasan** was the only bowler to take wickets.

After that reality check we hopped in the van and zoomed back up the highway to meet Queensland University. Before the game, two UniSport assistants pulled me aside to ask about UNSW's playing kit. The problem was that multiple of the same numbers were being worn and that if it continued a fine would be levied against the team. After I found out the University would have to pay I told them to fine us for as much as they wanted.

With that over we had a game to play. Queensland University won the toss and elected to bat. They ran remarkably hard for a Uni Games team but in fairness they did out-compete us ending on 2/162 off their allotted 20 overs. The two wickets came from runouts. In response UNSW slumped to 9/99 after a good opening partnership of 59 by **Henry Pike** (27) and **Josh Low-McMahon** (33). We licked our wounds heading onto the van knowing the next morning we were playing our rivals Sydney University.

The game against Sydney University was shaping up to be a big one. We needed to win to keep any chance of a finals berth alive and they needed to win to keep their undefeated record intact. UNSW won the toss and batted on a dewy 9am wicket. After being 3/16 we limped to 7/86 with myself hitting 49. Sydney Uni in reply had some familiar faces stride to the crease to open, Jack Attenborough and Tom Byrnes. With a pitch that was quickly hardening up, they made short work of the total making 34 and 44 respectively to chase down the runs in 10 overs.

The afternoon game on Wednesday was a tight affair against the University of Wollongong. UNSW won the toss again and batted first again. **Josh Low-McMahon** was the highlight scoring 45 but UNSW could only manage 112 from the 20 overs. In response Wollongong came out swinging but tight bowling from **Akshay Prasan, Chirag Patel** and **Shreeram Thanjan Radhakrishnan** kept UNSW in the contest. Unfortunately we did not have enough runs and Wollongong got over the line with 5 balls to spare.

This loss meant that we were relegated to the losers round robin. We would have to play Swinburne University and Southern Cross University who were rumored to be both low in morale and players.

This turned out to be true as our game on Thursday against Southern Cross was against 9 men. This called for some order reshuffling but somehow Josh Low-McMahon kept his place at the top of the order. Even with a sub fielder from UNSW there were plenty of gaps to hit and Josh took full advantage of them, scoring 116 not out off 69 which was the highest score in the tournament. UNSW set Southern Cross 196 which seemed an insurmountable chase. It was. They finished on 8/49 all out with wickets and overs spread evenly throughout the team.

Little did we know but that was going to be the last game UNSW played in the tournament. Swinburne University had had a full on mutiny/injury crisis and could not field a team for the Friday morning clash. This completely devastated the team so we spent the morning driving Go Carts, hitting golf balls at a range, playing putt putt and generally trying to get as far away from a cricket field as possible.

After the most enjoyable day of the tour the lads headed to the Maroochydore airport, I handed back the keys to the beloved van and we jetted home safe in the knowledge that Sydney Uni lost in the final against UTS.

DECLAN WHITE UNISPORT NATIONALS TEAM CAPTAIN

Rd	Venue	Fmt Inns of:	Score	Ov	Inns of:	Score	Οv
1	Kev Hackney	T20 University of NSW	2/156	20	Swinburne University of Technology	7/101	20
	Oval	Mohanaraj, Abishek	64*	(52)	Kangatharan,Krishna	3/19	4
		Pike,Henry	43	(41)	Thanjan Radhakrishnan,Shreeram	2/22	4
		Low-McMahon, Joshua A	27*	(21)	Somasi,Rahul	1/4	1
	Captain:	White, Declan O D (Toss: Lost)					
	Result:	Win on 1st Innings (4 points)					
3	John Blanck	T20 University of Queensland	2/162	20	University of NSW	9/99	20
	Oval				Low-McMahon, Joshua A	33	(32)
					Pike,Henry	27	(43)
	Captain:	White, Declan O D (Toss: Lost)					
	Result:	Loss on 1st Innings (0 points)					
2	Roy Henzell	T20 University of NSW	81	19.2	Macquarie University	2/82	14.3
	Park (Oval 1)	Kangatharan,Krishna	15	(26)	Prasan, Akshay	2/31	4
	Captain:	White, Declan O D (Toss: Won)					
	Result:	Loss on 1st Innings (0 points)					
5	Kev Hackney	T20 University of NSW	6/112	20	University of Wollongong	6/113	19.1
	Oval	Low-McMahon, Joshua A	45	(46)	Prasan, Akshay	2/19	4
					Thanjan Radhakrishnan,Shreeram	2/20	4
	Captain:	White, Declan O D (Toss: Won)					
	Result:	Loss on 1st Innings (0 points)					
4	Ron McMullen	T20 University of NSW	7/86	20	Sydney University	2/87	10
	Oval	White, Declan O D	49*	(56)	Patel, Chirag	1/13	2
	Captain:	White, Declan O D (Toss: Won)					
	Result:	Loss on 1st Innings (0 points)					
QF	Roy Henzell	T20 University of NSW	3/196	20	Southern Cross University	49	16
	Park (Oval 1)	Low-McMahon, Joshua A	116*	(69)	Prasan, Akshay	2/4	2
		Somasi,Rahul	31	(20)	Kangatharan,Krishna	2/6	3
					Patel, Chirag	2/18	4
					Somasi,Rahul	1/6	2
	Captain:	White, Declan O D (Toss: Won)					
	Result:	Win on 1st Innings					
SF	Roy Henzell	T20 Swinburne University of Technology	ology		University of NSW		
	Captain:	White, Declan O D (Toss: N/A)					
	Result:	Win on 1st Innings - Won on Forfeit					

BATTING - UniSport Nationals - Twent	y20 - 2022/2023
Overs Faced:	119.2
	_ : .

Runs Scored For:	730																
Wickets Lost:	37																
Average / Wicket:	19.73																
Balls / Wicket:	19.35																
Runs / Over:	6.12																
Highest Score For:	3/196 v	s Sou	thern (Cross Ui	niversity	(QF)											
Lowest Score For:	81 vs N	/lacqua	arie Ur	niversity	(Rd2)												
Name	Mts	Inn	No	HS	Runs	Avg	50	100	S/R	4s	6s	Ct	Wk	St	RD	RI	Pts
Low-McMahon, Joshua A	6	6	2	116*	244	61.00	-	1	123.23	27	5	-			-	-	
Mohanaraj,Abishek	6	5	1	64*	103	25.75	1	-	85.12	6	2	4			-	-	-
White, Declan O D	6	4	1	49*	75	25.00	-	-	89.29	5	2	4			-	-	-
Pike,Henry	6	5	-	43	81	16.20	-	-	71.05	6	1	-			-	-	-
Thanjan Radhakrishnan,Shreeram	6	3	2	9	12	12.00	-	-	52.17	-	-	1			-	-	-
Somasi,Rahul	6	5	1	31	38	9.50	-	-	115.15	2	1	-			-	-	-
Brener,Jonathan R	6	4	1	18	24	8.00	-	-	85.71	2	-	-	2	3	-	2	-
Patel, Chirag	6	4	1	9	23	7.67	-	-	56.10	2	-	-			-	1	-
Prasan, Akshay	6	6	1	15	34	6.80	-	-	82.93	-	2	-			-	-	-
Kangatharan,Krishna	6	4	-	15	18	4.50	-	-	43.90	1	-	-			-	-	
Also Batted:																	
Rahman, Prosha A	6	-	-	-	-	-	-	-	-	-	-	-			-	1	-
Absent		1															
Extras					78												

BOWLING - UniSport Nationals - Twenty20 - 20	2022/2023
--	-----------

9.4
594
29
0.48
0.62
.96

Highest Score Against: 2/162 vs University of Queensland (Rd3)

Lowest Score Against: 49 vs Southern Cross University (QF)

Name	0	М	W	R	Best	Avg	Econ	S/R	5wi	Wd	Nb
Thanjan Radhakrishnan,Shreeram	11.3	1	4	49	2/20	12.25	4.26	17.25	-	5	-
Prasan, Akshay	19	-	7	112	2/4	16.00	5.89	16.29	-	6	1
Kangatharan, Krishna	16	1	6	100	3/19	16.67	6.25	16.00	-	13	1
Patel, Chirag	21	-	4	126	2/18	31.50	6.00	31.50	-	4	-
White, Declan O D	15.1	-	1	90	1/20	90.00	5.93	91.00	-	15	-
Rahman, Prosha A	11	-	-	87	0/5	-	7.91	-	-	3	1
Also Bowled:											
Somasi,Rahul	3	-	2	10	1/4	5.00	3.33	9.00	-	3	-
Brener, Jonathan R	3	-	1	10	1/10	10.00	3.33	18.00	-	1	1
Absent			2								
Extras				10							

PARTNERSHIPS - UniSport Nationals - Twenty20 - 2022/2023

Wkt	Rd Opponent	Inn Bat 1	Sc Bat 2	Sc	P/S
1st	3 University of Queensland	1 Pike,Henry	27 Low-McMahon, Joshua A	33	59
2nd	QF Southern Cross University	1 Somasi,Rahul	31 Low-McMahon, Joshua A	116*	85
2nd	Swinburne University of Technology	1 Pike,Henry	43 Mohanaraj,Abishek	64*	75
3rd	Swinburne University of Technology	 Mohanaraj, Abishek 	64* Low-McMahon, Joshua A	27*	61*
4th	QF Southern Cross University	 Low-McMahon, Joshua A 	116* Prasan,Akshay	8*	39*
5th	2 Macquarie University	1 Patel,Chirag	9 Kangatharan,Krishna	15	17
6th	4 Sydney University	1 Patel,Chirag	6 White, Declan O D	49*	14
7th	2 Macquarie University	1 Somasi,Rahul	2 White, Declan O D	10	10
8th	4 Sydney University	1 White, Declan O D	49* Brener, Jonathan R	2*	19*
9th	2 Macquarie University	 Brener, Jonathan R 	4 Thanjan Radhakrishnan, Shreeram	3*	7
10th			<u> </u>	-	-

Partnership Averages

Wkt	Inns	NO	Runs	Avg	
1st	6	=	124	20.67	_
2nd	6	-	234	39.00	
3rd	6	1	135	27.00	
4th	5	1	111	27.75	
5th	4	-	40	10.00	
6th	4	-	32	8.00	
7th	4	1	22	7.33	
8th	3	1	23	11.50	
9th	2	-	9	4.50	
10th	1	-	_	-	



ABOVE: **Max Nathan** in his follow through for 5s vs St. George... Photo taken by: Mitch Law

COMBINED CLUB STATISTICS - 2022/2023

BATTING - Combined Club Statistics 2022/2023 (All Grades & Competitions - Grade,1LO,T20C,MC, PG & GS)

 Overs Faced:
 5588.4

 Runs Scored For:
 20468

 Wickets Lost:
 853

 Average / Wicket:
 24.00

 Balls / Wicket:
 39.31

 Runs / Over:
 3.66

Runs / Over:	3.66																
Highest Score For:		3rd Gr	ade v	s Sydn	ey (Rd5)												
Lowest Score For:					Districts	(Rd11)											
Name	Mts	Inn	No	HS	Runs	Avg	50	100	S/R	4s	6s	Ct	Wk	St	RD	RI	Pts
Attenborough,Jack R K	27.5	29	-	123	1135	39.14	11	1	73.46	122	18	14	2	-	1	1	1396
Connolly,Tom E	17	17	1	175	625	39.06	1	2	67.35	65	5	9			-	-	1185
Hassan,Suffan U	22	23	2	92	616	29.33	4	-	49.84	52	21	6			-	-	689
McCarthy,Hayden D	19	19	3	79*	596	37.25	5	-	51.07	56	2	4			2	-	1186
Jamieson,Ethan C	23.5	23	1	98	487	22.14	3	-	74.46	43	8	6			-	1	1195
Mehta, Tanmay	21	18 15	1	94 103	466	27.41	3	2	53.87	46 42	1 6	7 3			-	-	741
Wolter,William S Ho,Gavin T	13 16	17	3	67	437 416	29.13 29.71	1 2	-	61.29 77.47	37	17	ა 8			1	1	772 1009
Aravinthan,Raguvaran	19	20	1	75	416	21.89	2	-	96.30	52	9	9			-	-	706
Thanabalasingam,Suthangan K	13	12	1	74	413	37.55	3	_	68.15	44	6	2			_	_	1158
Humphreys, Jared H	19	17	2	93	405	27.00	2	-	64.49	39	7	6			-	1	1095
Hardwicke-Owen, Jack	15	15	-	103	405	27.00	1	1	44.65	39	1	5			-	-	790
Chauhan,Annay	13	13	1	93	403	33.58	4	-	50.31	36	1	5			-	-	643
Grainger-Balding,Tyler P E	22	21	2	71	385	20.26	2	-	79.55	27	23	6			1	-	1166
Greenberg, Jake L	21	18	2	57	372	23.25	1	-	56.53	24	5	17			1	-	972
Byrnes,Thomas A	21	20	3	57	370	21.76	2	-	71.15	34	7	3	35	1	-	5	1298
Meppem,Ryan J	19	18	4	55 54	344	24.57	1	-	52.44	23 32	5	9			-	4	776
McLean, Brandon J	21 13.5	20 13	2 1	54 114*	340 329	18.89	1	- 1	66.80 70.91	32 39	6 6	10 4			1	1	386 609
Low-McMahon,Joshua A Hawksworth,Luke R	13.5	14	1	122	329 325	27.42 25.00	1	1 1	70.91 58.35	36	7	-	15	2	-	1	781
Kakkireni,Himanshu	12	13	-	73	313	24.08	1	-	61.37	34	5	4	10	_	_	2	498
Green,Benjamin G F	14	15	2	61	312	24.00	1	_	56.01	20	9	13			_	-	823
Gilkes, Matthew R	3.5	4	1	201*	295	98.33	1	1	127.16	28	15	-	3	1	-	_	556
Vallabhoju,Jay A	16	16	2	63	289	20.64	2	-	59.59	39	2	-			1	1	509
Scoble,Thomas J	8.5	10	1	58	273	30.33	2	-	68.25	24	10	4			-	-	663
Rajesh,Athul	11	13	3	101*	273	27.30	1	1	94.46	28	10	4			-	-	698
Siu,Daniel H	9	8	1	68	255	36.43	2	-	52.90	27	-	2			-	1	405
Gandhi,Hirav M	8	9	-	63	245	27.22	2	-	65.16	26	7	1			3	-	465
Viswasam,Tarik R	11	11	1	127*	240	24.00	1	1	47.81	33	1	2			1	1	485
Goonaratne, Menuja	14	14	1	62	240	18.46	2	-	66.12	33	-	4			-	-	470
Ahmed, Mohammad I	12	13	-	71	233	17.92	1 -	- 1	45.60	23 31	1	1 9	-	-	-	4	368
Bhandari,Danny Hield,Patrick J	11 11	12 10	2	130 73*	225 222	18.75 27.75	1	-	62.85 68.73	22	1	7			-	-	950 437
Finkelstein,Adam	14	11	3	60	220	27.73	2	_	63.95	19	8	12			-	1	655
Karthikeyan,Vibhu-Sadayappan	20	16	5	40*	220	20.00	-	-	41.12	20	1	3			1	-	720
Penugodu,Rohith C	10	11	1	103	219	21.90	1	1	41.01	22	3	3			-	1	504
Coates-Grayson,Benjamin	13	15	2	37*	219	16.85	-	-	44.69	20	-	6			-	-	389
Duggal,Arunav	6	6	1	81	208	41.60	1	-	57.46	27	2	1			-	-	323
Crofts,Aaron M	15	12	2	73	196	19.60	1	-	82.01	24	3	6			-	-	666
McLean,Hayden C	19	14	7	61	190	27.14	1	-	37.77	11	4	5			-	1	815
Jayasekera,Kieran N	6	8	_	40	186	23.25	-	-	59.42	24	2	2			1	1	286
Padmanabhan,Krishna	23	18	7	58	185	16.82	2	-	57.99	13	1	5	00	_	-	2	750
Creer,Bailey A	17	14	2	41	183	15.25	-	-	36.82	24	1	-	23	2	1	6	798
Jesuthasan,Daniel R Hoey,Gavin A	13 14	11 11	2 4	45* 47	182 181	20.22 25.86	-	-	44.50 121.48	14 16	1 9	- 3	23	7	-	3 2	912 1006
Bowcock,Daniel S	7	7	-	75	173	24.71	1	-	62.23	30	1	3			-	-	288
Howard,Oscar G H	9	10	1	39	165	18.33	-	_	58.72	20	6	6			1	_	360
Kaushik,Shubham	10	10	1	39	162	18.00	_	_	71.68	19	7	4			-	1	557
Carew, Dayle H	14	10	3	90*	146	20.86	1	-	46.06	9	6	8			-	-	1141
Worthington,Benjamin E	9	7	1	57	138	23.00	1	-	52.08	12	1	2			-	-	448
Ottavio,Stefano	9	7	2	52*	130	26.00	1	-	64.36	11	-	8			-	2	375
Parkinson, William E	7	7	-	37	128	18.29	-	-	50.59	10	2	4			-	2	358
Patel, Neel P	11	11	3	25*	124	15.50	-	-	38.87	8	1	1			1	-	704
Edwards,Samuel	12.5	10	1	60	124	13.78	1	-	61.69	12	2	3	^		-	-	259
Williams, Charles D Yogeswaran, Thanusraj	9 11	8 11	-	40 36	120 119	15.00 10.82	-	-	40.68 44.74	20 13	- 1	3 4	6	-	-	2	330 704
Birch,Cadell L	7	7	1	45	118	19.67	-	-	34.71	8	-	3			-	-	233
Hughes,Angus J	9	10	4	42	116	19.33	-	-	53.70	13	-	3			1	_	366
Liyanage,Duvindu H	6	5	-	37	114	22.80	_	_	42.86	10	_	2			-	_	204
Pivasiri.Lachlan J	12	13	1	39	110	9.17	_	_	28.13	7	_	3			_	1	270
Taylor, Hugh R	7	7	2	48	107	21.40	-	-	51.69	7	-	-	5	-	-	1	202
Gavan, Joshua P	3	3	-	91	105	35.00	1	-	103.96	5	10	-	3	-	-	-	195
Rodrigo, Hettiarachchige S C	8	7	1	38	104	17.33	-	-	74.82	9	-	4			-	-	314
Hayes,Samuel T	6	8	1	35	103	14.71	-	-	29.01	4	-	-	4	1	-	-	223
Karunasinghe,Vinod	4	4	-	52	86	21.50	1	-	40.00	12	4	1			-	-	191
Surana,Krish	12	8	2	32	84	14.00	-	-	54.19	11	-	2			1	2	404
Rindani,Manav N	6	5	1	42*	83	20.75	-	-	54.25	4	-	2			-	1	143
Drew,Aidan T	20 4	15	5	15*	82 75	8.20	- 1	-	39.23	6	1	6			-	1	857 100
Shah,Rishab Stanish,Archie J F	9	3 8	2	55 35	75 71	25.00 11.83	1 -	-	51.37 43.56	7 6	- 1	1			-	-	190 251
Liguory, Michael C	6	6	3	აა 41*	69	23.00	-	-	45.10	7	1	1			-	-	359
Karandeniya,Dinuk M	2	3	-	34	67	22.33	-	_	30.88	4	-	-			_	_	77
Herzberg, Steven	1	1	-	65	65	65.00	1	-	65.00	9	-	-			-	1	130
Forrest,Lachlan	14	9	5	26	65	16.25	-	-	63.73	5	3	2			-	-	615

errerr errerrer eras / arriada r tep	···										00	•	0.00	- 010			
Heapes, Jaxon J	3	4	-	28	54	13.50	_	_	36.24	6	_	1			_	_	124
Motalla, Chaitanya	15	10	1	19	51	5.67	_	_	26.98	6	1	4			-	-	661
White Declan O D	21	11	8	34*	48	16.00	-	-	30.00	4	1	4			-	1	1225
Pavey, Jamie	12	10	6	11	48	12.00	_	_	15.84	3	-	3			-	2	508
Dettman-Campbell, Michael C	7	7	2	16*	45	9.00	-	-	21.74	6	-	2			-	1	370
Brener, Jonathan R	17	11	1	14*	45	4.50	-	-	29.80	6	-	-	13	2	-	6	380
Christian, Daniel T	3	3	-	17	39	13.00	-	-	97.50	1	1	1			-	1	-
Dasanayake, Don Dulaj M	11	8	1	18	37	5.29	-	-	31.62	4	-	5			-	-	962
Calov, William J	17	6	2	12	35	8.75	-	-	67.31	4	-	3			-	-	585
Walker,Edward H G	13	8	2	15	30	5.00	-	-	21.58	1	-	4			-	1	970
Kostopoulos, Cooper	7	7	2	11	28	5.60	-	-	42.42	2	-	1			-	-	138
Law,Mitchell T W	6.5	4	-	16	27	6.75	-	-	24.77	3	-	2			1	-	297
Prasan, Nirav N	1	1	-	26	26	26.00	-	-	52.00	3	-	-	-	2	-	2	76
Jayavarapu, Adhvay N R	13	6	3	9*	19	6.33	-	-	52.78	-	-	2			-	1	469
Hasan, Absaar S	13.5	7	5	7*	17	8.50	-	-	41.46	1	-	-			-	-	622
Nathan, Max	5	6	-	14	17	2.83	-	-	23.29	1	-	2			-	-	197
Indap,Rohan	1	1	-	16	16	16.00	-	-	51.61	1	-	2			-	-	66
Redman, Andrew J	2	2	-	12	15	7.50	-	-	41.67	2	-	-			-	-	15
Sissian-Turnbull,Oliver E	4	5	2	7*	15	5.00	-	-	13.76	-	-	2			-	1	575
Walker,William T G	2	2	2	12*	13	-	-	-	59.09	1	-	-			-	-	63
Creer, Aidan J	6	3	1	4	11	5.50	-	-	50.00	2	-	-			-	-	201
Tremain, Christopher P	2	1	1	10*	10	-	-	-	142.86	-	1	1			-	-	60
Herzberg,Zac H	6	3	1	5	9	4.50	-	-	13.43	-	-	2			-	1	159
Ahmed,Hammad	10	6	3	6	9	3.00	-	-	28.13	1	-	3			-	-	329
Lupton, John C	1	1	-	5	5	5.00	-	-	45.45	1	-	-			-	-	35
Tuckfield, Hugo F	5	3	1	3	3	1.50	-	-	9.68	-	-	-			-	-	73
Bascaran,Kabilan	1	1	-	1	1	1.00	-	-	14.29	-	-	-			-	-	1
Liguory, Fiedelis	1	1	-	1	1	1.00	-	-	25.00	-	-	-			-	-	1
Stewart, Timothy J	2	1	-	0	0	0.00	-	-	0.00	-	-	-			-	-	40
Roach, Jack P	1	2	-	0	0	0.00	-	-	0.00	-	-	-			-	-	-
Piyasiri,Jagathpathi	1	-	-	-	-	-	-	-	-	-	-	-			-	-	10
Extras					1541												
Difference					11												

BOWLING - Combined Club Statistics 2022/2023 (All Grades & Competitions - Grade, 1LO, T20C, MC, PG & GS)

Overs Bowled: Runs Scored Against: Wickets Taken: 5413.2 20598 806 Average / Wicket:
Balls / Wicket:
Runs / Over:
Highest Score Against: 25.56 40.30

3.81 515 - 6B vs Penrith (SF) 20 - 6th Grade vs Warring

Lowest Score Against:	20 - 6th Gr	ade vs \	Narring	ah (Rd14)	ı						
Name	0	M	W	R	Best	Avg	Econ	S/R	5wi	Wd	Nb
White, Declan O D	251.4	34	41	956	5/32	23.32	3.80	36.83	3	27	5
Grainger-Balding,Tyler P E	180.5	32	36	783	4/25	21.75	4.33	30.14	-	28	16
Walker,Edward H G	107.5	30	27	327	5/2	12.11	3.03	23.96	1	11	8
Drew,Aidan T	188	32	26	725	4/50	27.88	3.86	43.38	-	25	11
McLean,Hayden C	216	57	25	624	4/17	24.96	2.89	51.84	-	5	1
Hoey,Gavin A	159.1	20	24	638	6/57	26.58	4.01	39.79	1	23	5
Jamieson,Ethan C	183.1	11	24	807	4/45	33.63	4.41	45.79	-	11	4
Dasanayake,Don Dulaj M	123.1	21	23	470	5/47	20.43	3.82	32.13	3	15	3
Carew,Dayle H	185.2	56	23	485	6/40	21.09	2.62	48.35	2	4	-
Thanabalasingam,Suthangan K	168	18	23	532	4/52	23.13	3.17	43.83	-	13	3
Padmanabhan,Krishna	212.2	26	22	818	4/58	37.18	3.85	57.91	-	17	7
Motalla,Chaitanya	148.3	42	21	346	3/23	16.48	2.33	42.43	-	17	-
Hasan,Absaar S	125.4	20	21	474	4/50	22.57	3.77	35.90	-	18	6
Forrest,Lachlan	129.4	16	20	601	3/55	30.05	4.63	38.90	-	3	3
Calov,William J	155	25	19	616	5/32	32.42	3.97	48.95	1	20	3
Patel,Neel P	90	6	17	351	5/42	20.65	3.90	31.76	1	8	-
Humphreys, Jared H	149	33	17	466	4/10	27.41	3.13	52.59	-	9	2
Meppem,Ryan J	134.5	14	16	486	3/14	30.38	3.60	50.56	-	6	12
Karthikeyan,Vibhu-Sadayappan	153.2	24	16	603	4/42	37.69	3.93	57.50	-	7	9
Yogeswaran,Thanusraj	73.3	17	15	215	5/9	14.33	2.93	29.40	1	5	-
Jayavarapu,Adhvay N R	93.2	12	15	354	3/15	23.60	3.79	37.33	-	9	2
Sissian-Turnbull,Oliver E	45	10	14	146	6/22	10.43	3.24	19.29	1	3	-
Bhandari, Danny	79.4	29	14	209	5/29	14.93	2.62	34.14	1	2	1
Ho,Gavin T	82	6	14	368	3/25	26.29	4.49	35.14	-	8	2
Pavey, Jamie	99.5	13	14	468	3/38	33.43	4.69	42.79	-	2	1
Crofts,Aaron M	124.4	24	13	466	2/28	35.85	3.74	57.54	-	11	4
McCarthy, Hayden D	156.1	27	13	508	3/22	39.08	3.25	72.08	-	8	-
Kaushik,Shubham	84	10	12	333	3/47	27.75	3.96	42.00	-	19	5
Worthington, Benjamin E	70	7	10	258	3/30	25.80	3.69	42.00	-	16	1
Dettman-Campbell, Michael C	89.1	21	10	263	4/44	26.30	2.95	53.50	-	7	2
Law,Mitchell T W	58	13	9	195	2/14	21.67	3.36	38.67	-	10	2
Rajesh, Athul	68.3	17	9	260	2/28	28.89	3.80	45.67	-	18	-
Green,Benjamin G F	18.2	4	8	67	6/26	8.38	3.65	13.75	1	1	-
Creer,Aidan J	53.4	6	8	218	2/9	27.25	4.06	40.25	-	9	18
Ahmed, Hammad	89	22	8	276	3/42	34.50	3.10	66.75	-	11	7
Liguory, Michael C	37.5	10	7	144	5/58	20.57	3.81	32.43	1	3	9
Scoble, Thomas J	61.4	12	7	198	5/41	28.29	3.21	52.86	1	6	1
Greenberg, Jake L	74.1	10	7	360	1/11	51.43	4.85	63.57	-	5	3
Surana,Krish	93.2	11	7	413	4/33	59.00	4.43	80.00	-	20	7
Hardwicke-Owen, Jack	17	3	6	54	2/8	9.00	3.18	17.00	-	2	2
Nathan,Max	39.3	8	6	106	2/10	17.67	2.68	39.50	-	2	2
Parkinson,William E	61	5	6	199	2/29	33.17	3.26	61.00	-	11	1
Hughes, Angus J	59	10	6	217	2/15	36.17	3.68	59.00	-	20	10
Stanish, Archie J F	60.5	8	6	280	4/30	46.67	4.60	60.83	-	27	3
Rodrigo, Hettiarachchige S C	54	11	5	174	2/41	34.80	3.22	64.80	-	3	-
Vallabhoju,Jay A	46	7	5	219	1/4	43.80	4.76	55.20	-	16	12

Tremain, Christopher P	17.3	3	4	70	3/34	17.50	4.00	26.25	_	1	_
Gandhi,Hirav M	47	8	4	216	2/14	54.00	4.60	70.50	-	7	1
Kostopoulos, Cooper	55	5	4	243	2/29	60.75	4.42	82.50	-	41	1
Goonaratne, Menuja	9	-	3	55	1/10	18.33	6.11	18.00	-	1	-
Finkelstein, Adam	12.1	1	3	83	3/14	27.67	6.82	24.33	-	7	1
Christian, Daniel T	11.4	-	3	93	2/42	31.00	7.97	23.33	-	2	-
Shah,Rishab	24	3	3	100	2/30	33.33	4.17	48.00	-	2	1
Herzberg,Zac H	35	2	3	150	2/30	50.00	4.29	70.00	-	3	8
Penugodu,Rohith C	54	13	3	159	1/23	53.00	2.94	108.00	-	-	3
Connolly,Tom E	7	-	2	19	2/13	9.50	2.71	21.00	-	-	1
Heapes,Jaxon J	10	2	2	44	2/44	22.00	4.40	30.00	-	2	-
Tuckfield, Hugo F	21	4	2	55	1/4	27.50	2.62	63.00	-	2	1
Duggal,Arunav	24	2	2	61	1/12	30.50	2.54	72.00	-	3	1
Karunasinghe, Vinod	10.1	1	2	66	1/14	33.00	6.49	30.50	-	5	4
Walker,William T G	14	-	2	74	1/23	37.00	5.29	42.00	-	1	-
Piyasiri,Lachlan J	18	-	2	104	2/35	52.00	5.78	54.00	-	2	4
Hield,Patrick J	18.5	2	2	115	1/10	57.50	6.11	56.50	-	15	1
Lupton,John C	9	2	1	15	1/15	15.00	1.67	54.00	-	2	-
Herzberg,Steven	10	3	1	23	1/23	23.00	2.30	60.00	-	-	-
Liyanage,Duvindu H	9	4	1	26	1/5	26.00	2.89	54.00	-	-	-
Stewart,Timothy J	9	1	1	29	1/29	29.00	3.22	54.00	-	-	1
McLean,Brandon J	5	-	1	30	1/10	30.00	6.00	30.00	-	2	-
Bowcock, Daniel S	10.2	-	1	35	1/15	35.00	3.39	62.00	-	2	-
Ottavio,Stefano	11	2	1	45	1/29	45.00	4.09	66.00	-	-	-
Viswasam,Tarik R	4	-	-	16	0/16	-	4.00	-	-	-	1
Ahmed, Mohammad I	3	-	-	12	0/12	-	4.00	-	-	3	-
Gavan, Joshua P	1	-	-	4	0/4	-	4.00	-	-	-	-
Williams, Charles D	3	-	-	13	0/13	-	4.33	-	-	-	-
Absent			2								
Extras				559							
Difference				8							

PARTNERSHIPS - Combined Club Statistics 2022/2023 (All Grades & Competitions - Grade, 1LO, T20C, MC, PG & GS)

Wkt	Rd	Opponent	Gr	Bat 1	Sc	Bat 2	Sc	P/S
1st	5	Sydney	3	Kakkireni,Himanshu	73	Bhandari, Danny	130	156
1st	7	Randwick-Petersham	2	Aravinthan,Raguvaran	75	Chauhan, Annay	93	156
1st	15	North Sydney	1	Gilkes,Matthew R	79	Attenborough, Jack R K	71	117
1st	1	Bankstown	5	Crofts, Aaron M	73	Piyasiri,Lachlan J	39	106
1st	LO2	Randwick-Petersham	1LO	Jamieson,Ethan C	43	Attenborough, Jack R K	79	105
2nd	5	Sydney	4	Connolly,Tom E	175	Viswasam,Tarik R	127*	284
2nd	8	Mosman	2	Chauhan, Annay	87	Hardwicke-Owen, Jack	103	178
2nd	6	Fairfield-Liverpool	1	Jamieson,Ethan C	78	Attenborough, Jack R K	123	168
2nd	3	Eastern Suburbs	1	Hassan,Suffan U	92	Gilkes,Matthew R	201*	148
2nd	4	Penrith	1	Attenborough, Jack R K	85	McLean,Hayden C	61	140
2nd	5	Sydney	3	Bhandari, Danny	130	Humphreys, Jared H	93	131
2nd	11	Northern Districts	1	Attenborough, Jack R K	56	Wolter,William S	103	105
3rd	10	Parramatta	2	Hardwicke-Owen, Jack	69	Wolter,William S	103	160
3rd	7	Randwick-Petersham	4	Siu,Daniel H	68	McCarthy, Hayden D	56	125
3rd	5	Sydney	5	Goonaratne,Menuja	62	Mehta,Tanmay	69	108
3rd	1	Bankstown	5	Siu,Daniel H	53	Ottavio,Stefano	52*	101
4th	5	Sydney	3	Ho,Gavin T	64	Low-McMahon, Joshua A	114*	136
4th	14	Manly Warringah	4	Mehta,Tanmay	94	Williams, Charles D	40	108
4th	13	Mosman	6	Ahmed,Mohammad I	71	Herzberg,Steven	65	103
5th	LO3	Mosman	1LO	McLean,Brandon J	39	Byrnes,Thomas A	57	104
6th	12	St.George	2	Thanabalasingam,Suthangan K	74	Low-McMahon, Joshua A	44	117
7th	6	Warringah	6	Vallabhoju,Jay A	63	Stanish, Archie J F	35	102
8th	13	Gordon	2	Greenberg, Jake L	57	Karthikeyan, Vibhu-Sadayappan	28	68
9th	4	Penrith	3	Carew,Dayle H	90*	Forrest,Lachlan	23*	65*
10th	5	Sydney	5	Motalla,Chaitanya	4	Coates-Grayson,Benjamin	37*	29

<u>PARTNERSHIPS - MOST PROLIFIC PARTNERS - Combined Club Statistics 2022/2023 (All Grades & Competitions - Grade,1LO,T20C,MC,TCC,PG & GS)</u>

Batsman 1	Batsman 2	Inns	NO	Runs	Avge	Highest P/Ship
Attenborough, Jack R K	Jamieson,Ethan C	10	0	556	55.60	168
Attenborough, Jack R K	Hassan,Suffan U	13	0	475	36.54	78
Chauhan, Annay	Hardwicke-Owen, Jack	7	0	442	63.14	178
Aravinthan, Raguvaran	Chauhan, Annay	6	0	286	47.67	156
Connolly,Tom E	Viswasam,Tarik R	1	0	284	284.00	284
Bhandari, Danny	Kakkireni,Himanshu	7	0	260	37.14	156
Attenborough, Jack R K	Grainger-Balding, Tyler P E	8	0	219	27.38	69
Hassan, Suffan U	McLean, Brandon J	9	0	202	22.44	74
Green, Benjamin G F	Hassan, Suffan U	5	2	195	65.00	67*
McCarthy, Hayden D	Parkinson,William E	5	0	194	38.80	98
Hardwicke-Owen, Jack	Wolter, William S	2	0	190	95.00	160
Attenborough, Jack R K	Green,Benjamin G F	6	0	175	29.17	95
Connolly, Tom E	Humphreys, Jared H	6	0	174	29.00	94
Goonaratne, Menuja	Mehta, Tanmay	3	0	173	57.67	108
Attenborough, Jack R K	Wolter, William S	3	0	170	56.67	105
Jesuthasan, Daniel R	McCarthy, Hayden D	2	0	167	83.50	94
Low-McMahon, Joshua A	Thanabalasingam,Suthangan K	3	0	165	55.00	117
Gilkes, Matthew R	Attenborough, Jack R K	3	0	162	54.00	117
Bhandari, Danny	Humphreys, Jared H	3	0	161	53.67	131
Attenborough, Jack R K	McLean, Hayden C	2	0	158	79.00	140
Attenborough, Jack R K	Byrnes,Thomas A	5	0	157	31.40	71
Ho,Gavin T	Low-McMahon, Joshua A	4	0	155	38.75	136

CAREER STATISTICS

The individual, team and partnership records published on the following pages are for those seasons since the clubs inception into the Sydney Grade Competition (1973/74). For records prior to this time, refer to the 1972/73 annual report, which was the last for the clubs affiliation in the Municipal & Shires Competition.

TOP CAREER STATISTICS

The table below outlines the minimum requirements that have been applied when printing the top career statistics on the following pages. When these minimum requirements have not been meet, the top 5 players have been published. Current players have been highlighted in **bold italic** type:

Competition / Grade	Batting (Runs)	Bowling (Wickets)	Fielding (Dismissals)						
Combined Competitions / Grades	5000 or 2000 current players **	300 or 100 for current players**	150 or 75 for current players**						
Combined 1 st Grade	3000 or 500 current players	150 or 50 current players	125 or 50 for current players						
Limited Over's Competitions	1000 or 500 current players	35 or 15 for current players	50 or 25 for current players						
1st Grade Twenty / 20	Top 5	Top 5	Top 5						
2 nd to 5 th Grades & Other Competitions	2000 or 1000 current players	125 or 50 for current players	50 or 25 for current players						
** Current players = have played at least one game this season									

QUALIFICATION CRITERIA FOR CLUB RECORDS

The following table outlines the requirements needed to hold club records. The top 10 player's who meet the criteria been listed in the Club Records section of this annual report. Records can be held by multiple players. Record information is based on the data that is currently available.

Competition / Grade	Batting	Bowling							
Two Day Competitions **	250 runs	15 wickets							
Limited (50) Over Competitions (1LO, PG, AWGS)	150 runs	8 wickets							
1st Grade Twenty / 20	100 runs	5 wickets							
** Records for 1 st Grade are a combination of the Two Day, 1LO & 1T20 competitions									

All available information relating to bowlers **Hat Tricks** and **10 wickets taken in a match** has been listed in the **Club Records** section of this annual report.

Note – where two teams have been entered into the same grade or competition, player statistics have been combined if a player has played in both teams.

DEFINITIONS

The following table provides explanation of what is included in each grouping or category in the Career Statistics section of this annual report:

All Grades & Shires	SCA + M&S + Other Competitions Combined + State Challenge
Sydney Cricket Association (SCA)	1st Grade to 5th Grade + 1st Grade Limited Overs + 1st Grade Twenty 20 + Poidevin Gray Shield + A.W.Green Shield
1 st Grade (Combined)	1 st Grade (Two Day Comp.) + 1 st Grade Limited Overs + 1 st Grade Twenty 20
1 st Grade Limited Overs (1LO)	All 1LO matches that form part of the 1 st Grade Limited Overs Competition.
1st Grade Twenty 20 (1T20)	All 1T20 matches that form part of the 1st Grade Twenty 20 Competition
Other Competitions (Combined)	City & Suburban (CS) + M & S D Grade (MSD) + Moore Park (MP) + Metropolitan Cup (MC) + Tim Creer Cup (TCC)

PARTNERSHIP RECORDS

Highest partnership for each wicket (per grade) have been listed, as well as; a) All other partnerships of +150 for two day competitions; b) All other partnerships of +100 for LO competitions; c) All other partnerships of +50 for 1T20 competition. Otherwise, the top two partnerships only for each wicket have been listed.

RETROSPECTIVE CHANGES DIARY

2007 – 1LO - The Sydney Cricket Association made the decision to combine the statistics for 1st grade two day and 1st grade limited over (50 over's) competitions for historical purposes. (Which was not done in the initial seasons following

the inception of the 1st grade limited over's competition in 92/93). As a result there are some changes to the records that have been published in past annual reports.

June 2010 – 1T20 – The Sydney Cricket Association made the decision to combine 1T20 statistics for the 2009/10 season with the other 1st grade competitions (as 1T20 games formed part of the 1st grade competition) As a result there are some changes to the data that was published in the 2009/10 annual report.

However, the inaugural season of the 1T20 (2008/09) still remains separate from the rest of the first grade statistics as it did not form part of the 1st grade competition that season, and was run as a separate tournament.

To be clear – 1T20 statistics from 2008/09 now contribute toward player 1T20 career statistics, combined season statistics for 08/09 and player combined career statistics, but **do not** contribute toward player 1st grade statistics.

2014 – 1T20 – The 1T20 competition for 2012/13 did not form part of the 1st Grade competition, did not contribute to club championship points, and therefore should not have contributed to player 1st Grade statistics.

Our statistics database has been updated and may lead to changes to certain players 1st Grade statistics.

August 2015 – 1T20 - The Sydney Cricket Association made the decision to combine the 1T20 statistics for seasons 08/09, 12/13, 13/14, & 14/15 with 1st grade two day and 1st grade limited over (50 over's) competitions for historical purposes. (Which was not done initially for those seasons). As a result, there are some changes to the records that have been published in past annual reports.

September 2016 – 1LO - The Sydney Cricket Association made the decision to include the Limited Overs Competitions played in the 1970s and 1980s (Rothmans Cup 1973/74 – 1976/76 & Limited Overs Competition 1985/86 – 1987/88) with player combined 1st Grade, 1LO and combined Grade Career statistics (statistics for these competitions were not previously recorded). As a result, there are some changes to the records that have been published in past annual reports.

INITIATIVES

The clubs statistics are in a constant state of review and improvement. Efforts to source and fully digitize scorebooks from past seasons continues. Any errors found when digitizing scorebooks have been correct which has resulted to some minor changes to certain player's career statistics.

In the spirit of continual update and improvement to our statistics and other historical information, please forward your information or comments to unswccsec@gmail.com

DARREN SUE HONORARY STATASTICIAN AND RECORD KEEPER





The above two are outstanding clubmen adding to the culture and fabric of our club for very different reasons...(L) **Chai Motalla** – here a happy 5s skipper vs St.George. A servant of the club and a real doer...**Don Dulaj Dasanayake** a genuine character, giving his own "spin" on Santa Clause at the clubs Christmas Party....

Photo (L) taken by: Mitch Law

ALL GRADES & SHIRES

ALL GRADES & SHIRES - BATTING							100
Name	Inn	NO	HS	Runs	Avg	50	100
Robson, James G	485	80	165*	13856	34.21	77	11
Martel, Jock B	402	25	212	10003	26.53	51	8
Taylor,Alexander J	502	44	123	9383	20.49	#	#
Livingstone, Gregory R	308	33	204*	9110	33.13	51	13
Bowcock,Daniel S	321	27	222	8439	28.70	50	5
Dixon,James S	399	41	139*	8200	22.91	39	5
Bhandari,Danny	329	25	185	8071	26.55	38	10
Dawson,David G	196	29	200*	7768	46.51	42	18
Carson,David J	293	34	173	7585	29.29	35	10
Jebb,David C	267	20	131	6351	25.71	32	6
Other Current Players:							
Christian,Daniel T	216	23	163*	5828	30.20	26	11
Attenborough,Jack R K	133	9	160*	4363	35.19	21	11
Thanabalasingam,Suthangan K	174	23	140	3515	23.28	13	3
Roach,Jack P	172	19	104*	3279	21.43	12	3
Ho,Gavin T	144	18	96*	3090	24.52	18	-
Gavan,Joshua P	115	6	144	2701	24.78	11	3
Byrnes,Thomas A	160	33	78	2512	19.78	11	-
McLean,Brandon J	123	22	114	2509	24.84	10	1
Gilkes,Matthew R	65	3	201*	2445	39.44	8	7
Wolter,William S	81	7	144	2256	30.49	13	4
Greenberg,Jake L	127	24	78	2249	21.83	10	-
Siu,Daniel H	74	10	103	1850	28.91	15	1
Scoble,Thomas J	108	32	82*	1719	22.62	10	-
Jamieson,Ethan C	66	4	100	1640	26.45	8	1
Kakkireni,Himanshu	77	1	103	1631	21.46	6	1
Hassan,Suffan U	64	10	116*	1564	28.96	7	2
Hardwicke-Owen, Jack	63	11	103	1397	26.87	6	2
Chauhan,Annay	45	2	103	1318	30.65	10	2
McLean,Hayden C	101	40	73*	1223	20.05	3	-
Howard,Oscar G H	71	10	79	1179	19.33	3	-
Redman, Andrew J	62	6	94*	1155	20.63	6	-
Finkelstein,Adam	65	18	88*	1127	23.98	6	-
Duggal,Arunav	40	2	124	1125	29.61	8	1
Williams, Charles D	63	6	64	1118	19.61	4	-
Connolly, Tom E	42	7	175	1058	30.23	2	2
McCarthy,Hayden D	40	6	105*	1037	30.50	6	1
Jayasekera,Kieran N	53	3	125	1020	20.40	4	1
Bascaran,Kabilan	103	20	38	1006	12.12	-	-
Goonaratne,Menuja	55	3	80	976	18.77	6	-
Indap,Rohan	49	3	113*	958	20.83	3	1
Crofts, Aaron M	64	12	73	932	17.92	1	-
Viswasam,Tarik R	40	4	127*	864	24.00	6	1
Tremain, Christopher P	61	17	81*	849	19.30	2	-
White, Declan O D	128	56	63*	840	11.67	1	-
Grainger-Balding,Tyler P E	39	6	71	833	25.24	6	-
Carew, Dayle H	55	16	90*	770	19.74	3	-
Karandeniya,Dinuk M	40	2	195	731	19.24	-	1
Lupton, John C	120	43	53*	729	9.47	1	-
Coates-Grayson,Benjamin	41	4	95	698	18.86	4	-
Meppem,Ryan J	33	9	63*	591	24.63	2	-
Karunasinghe, Vinod	41	6	99*	551	15.74	4	-
Kaushik,Shubham	37	5	103	543	16.97	-	1
Karthikeyan, Vibhu-Sadayappan	57	16	46	517	12.61	-	-
Stewart, Timothy J	39	8	44	499	16.10	-	-
, •							

ALL GRADES & SHIRES - BOWLING

Name	Wkts	Overs	Mdns	Runs	Avg	5wi	Best
Stark,Robert W	635	4218	1099	10587	16.67	30	8 - 16
Robinson, Greig G	630	4240	1072	11803	18.73	#	6 - 26
Garland, Geoffrey M	597	2388	444	8128	13.61	#	#
Dixon, James S	578	4894	1228	13382	23.15	15	5 - 31
Middleton, John Mck	475	2062	375	6598	13.89	#	#
Robson, James G	463	4443	1475	9241	19.96	8	6 - 26
Schofield, Philip J	445	1473	221	5528	12.42	#	#
Zehner, Eric J W	419	2819	463	10003	23.87	11	8 - 36
Livingstone, Stanley E	407	1436	99	7081	17.40	#	#

Career Statistics				UNSW C	icket Club An	nuai Repo	οπ 2022/2023
Clark,Glen A	391	2895	689	7601	19.44	11	9 - 18
Current Players:							
White, Declan O D	322	2072	300	7714	23.96	10	6 - 44
Christian, Daniel T	281	1769	252	6748	24.01	5	8 - 57
Lupton, John C	265	2055	462	5692	21.48	7	7 - 40
Bhandari,Danny	257	1955	432	6147	23.92	4	5 - 29
McLean,Hayden C	197	1521	281	5589	28.37	2	5 - 20
Tremain, Christopher P	190	971	166	3465	18.24	9	7 - 41
Thanabalasingam,Suthangan K	187	1278	141	4996	26.72	2	5 - 18
Law,Mitchell T W	160	931	154	3340	20.88	2	6 - 29
Scoble,Thomas J	128	852	127	3419	26.71	2	5 - 24
Ho,Gavin T	119	767	80	3225	27.10	1	5 - 48
Carew,Dayle H	98	769	183	2152	21.96	4	6 - 22
Karthikeyan, Vibhu-Sadayappan	97	59 <i>4</i>	99	2022	20.85	2	5 - 16
Crofts, Aaron M	93	637	123	2278	24.49	1	5 - 37
Greenberg, Jake L	79	627	84	2579	32.65	-	4 - 16
Ahmed,Hammad	75	442	96	1289	17.19	2	5 - 14
Calov,William J	73	568	111	2238	30.66	2	6 - 64
Forrest,Lachlan	70	460	68	1612	23.03	-	3 - 17
Motalla,Chaitanya	65	405	96	1043	16.05	1	5 - 12
Dasanayake,Don Dulaj M	62	281	44	963	15.53	3	5 - 47
Walker,Edward H G	61	326	53	1143	18.74	1	5 - 2
Jamieson,Ethan C	60	389	27	1711	28.52	1	5 - 23
Hardwicke-Owen, Jack	57	223	38	813	14.26	2	6 - 18
Grainger-Balding,Tyler P E	54	256	38	1174	21.74	-	4 - 25
Padmanabhan,Krishna	52	362	42	1402	26.96	-	4 - 20
Sissian-Turnbull,Oliver E	48	224	46	738	15.38	1	6 - 22
Finkelstein,Adam	48	246	42	923	19.23	-	4 - 16
McCarthy,Hayden D	47	317	42	1047	22.28	-	4 - 34
Tuckfield,Hugo F	42	319	59	1029	24.50	-	4 - 46
Kaushik,Shubham	39	235	49	786	20.15	1	6 - 20
Howard,Oscar G H	38	211	51	582	15.32	3	5 - 24
Meppem,Ryan J	37	241	20	900	24.32	1	6 - 27
McLean,Brandon J	36	312	29	1359	37.75	-	3 - 39
Dettman-Campbell,Michael C	34	206	40	616	18.12	-	4 - 19
Pavey,Jamie	34	203	23	866	25.47	-	4 - 18
Stewart,Timothy J	34	305	73	972	28.59	-	3 - 17
Walker,William T G	27	160	15	675	25.00	-	4 - 44
Nathan,Max	27	211	24	771	28.56	-	4 - 42
Kostopoulos,Cooper	27	234	27	858	31.78	-	4 - 35

ALL GRADES & SHIRES - DISMISSALS

Name	Catches	Stumpings	Total	Position
Neilan, Andrew M	231	70	301	Wicketkeeper
Dawson, David G	257	41	298	Wicketkeeper
Kovacs ,Michael	220	35	255	Wicketkeeper
Back,Michael	197	45	242	Wicketkeeper
Byrnes,Thomas A	194	37	231	Wicketkeeper
Barford, John P	190	33	223	Wicketkeeper
Robson, James G	220	-	220	•
Nikolovski, Richard	171	36	207	Wicketkeeper
Barrington,Clem H	137	68	205	Wicketkeeper
Sanders, Matthew R	146	45	191	Wicketkeeper
Other Current Players:				•
Bascaran,Kabilan	157	33	190	Wicketkeeper
Bhandari, Danny	145	-	145	•
Bowcock, Daniel S	111	-	111	
Williams, Charles D	95	13	108	Wicketkeeper
Roach, Jack P	98	-	98	•
Ho, Gavin T	83	-	83	
Christian, Daniel T	82	-	82	
Gilkes, Matthew R	76	5	81	
Jesuthasan,Daniel R	65	11	76	Wicketkeeper
Attenborough, Jack R K	66	3	69	•
Greenberg, Jake L	55	-	55	
White, Declan O D	55	-	55	
McLean,Brandon J	50	-	50	
Thanabalasingam,Suthangan K	45	-	45	
Scoble, Thomas J	45	-	45	
Brener, Jonathan R	31	12	43	Wicketkeeper
McLean, Hayden C	41	-	41	•
Redman, Andrew J	36	4	40	Wicketkeeper

39	-	39	
37	-	37	
35	-	35	
35	-	35	
28	5	33	Wicketkeeper
29	-	29	•
26	3	29	Wicketkeeper
27	-	27	•
27	-	27	
25	-	25	
24	-	24	
23	1	24	
23	-	23	
22	-	22	
21	-	21	
21	-	21	
20	-	20	
	37 35 35 28 29 26 27 27 25 24 23 23 22 21	37 - 35 - 35 - 28 5 29 - 26 3 27 - 25 - 24 - 23 1 23 - 22 2 21 - 21 - 21 - 21	37 - 37 35 - 35 28 5 33 29 - 29 26 3 29 27 - 27 27 - 27 25 - 25 24 - 24 23 1 24 23 - 23 22 - 22 21 - 21

NSW Premier Cricket Only (Formerly Sydney Grade)

NSW PREM	MIER CRICKE	<u>ET - BATTING</u>

Robson, James G 484 80 165* 13855 34.29 77 11 Livingstone, Gregory R 308 33 204* 9110 33.13 51 13 Martel, Jock B 350 16 212 8803 26.36 44 8 Bowcock, Daniel S 316 26 222 8233 28.39 48 5 Dixon, James S 399 41 139* 8200 22.91 39 5 Bhandari, Danny 329 25 185 8071 26.55 38 10 Dawson, David G 196 29 200* 7768 46.51 42 18 Carson, David J 292 34 173 7566 29.33 35 10 Jebb, David C 266 20 131 6244 25.38 32 5 Meagher, David P 229 31 154 6032 30.46 29 8 Other Current Players: 25 23 163* 5826 30.34 26 11
Martel, Jock B 350 16 212 8803 26.36 44 8 Bowcock, Daniel S 316 26 222 8233 28.39 48 5 Dixon, James S 399 41 139* 8200 22.91 39 5 Bhandari, Danny 329 25 185 8071 26.55 38 10 Dawson, David G 196 29 200* 7768 46.51 42 18 Carson, David J 292 34 173 7566 29.33 35 10 Jebb, David C 266 20 131 6244 25.38 32 5 Meagher, David P 229 31 154 6032 30.46 29 8 Other Current Players: Christian, Daniel T 215 23 163* 5826 30.34 26 11 Attenborough, Jack R K 132 8 160* 4245 34.23 21 10 Thanabalasingam, Suthangan K 174 23 140 3515 23.28 <t< td=""></t<>
Bowcock, Daniel S 316 26 222 8233 28.39 48 5 Dixon, James S 399 41 139* 8200 22.91 39 5 Bhandari, Danny 329 25 185 8071 26.55 38 10 Dawson, David G 196 29 200* 7768 46.51 42 18 Carson, David J 292 34 173 7566 29.33 35 10 Jebb, David C 266 20 131 6244 25.38 32 5 Meagher, David P 229 31 154 6032 30.46 29 8 Other Current Players: Christian, Daniel T 215 23 163* 5826 30.34 26 11 Attenborough, Jack R K 132 8 160* 4245 34.23 21 10 Thanabalasingam, Suthangan K 174 23 140 3515 23.28 13 3
Dixon, James S 399 41 139* 8200 22.91 39 5 Bhandari, Danny 329 25 185 8071 26.55 38 10 Dawson, David G 196 29 200* 7768 46.51 42 18 Carson, David J 292 34 173 7566 29.33 35 10 Jebb, David C 266 20 131 6244 25.38 32 5 Meagher, David P 229 31 154 6032 30.46 29 8 Other Current Players: Christian, Daniel T 215 23 163* 5826 30.34 26 11 Attenborough, Jack R K 132 8 160* 4245 34.23 21 10 Thanabalasingam, Suthangan K 174 23 140 3515 23.28 13 3
Bhandari, Danny 329 25 185 8071 26.55 38 10 Dawson, David G 196 29 200* 7768 46.51 42 18 Carson, David J 292 34 173 7566 29.33 35 10 Jebb, David C 266 20 131 6244 25.38 32 5 Meagher, David P 229 31 154 6032 30.46 29 8 Other Current Players: Christian, Daniel T 215 23 163* 5826 30.34 26 11 Attenborough, Jack R K 132 8 160* 4245 34.23 21 10 Thanabalasingam, Suthangan K 174 23 140 3515 23.28 13 3
Dawson, David G 196 29 200* 7768 46.51 42 18 Carson, David J 292 34 173 7566 29.33 35 10 Jebb, David C 266 20 131 6244 25.38 32 5 Meagher, David P 229 31 154 6032 30.46 29 8 Other Current Players: Christian, Daniel T 215 23 163* 5826 30.34 26 11 Attenborough, Jack R K 132 8 160* 4245 34.23 21 10 Thanabalasingam, Suthangan K 174 23 140 3515 23.28 13 3
Carson, David J 292 34 173 7566 29.33 35 10 Jebb, David C 266 20 131 6244 25.38 32 5 Meagher, David P 229 31 154 6032 30.46 29 8 Other Current Players: Christian, Daniel T 215 23 163* 5826 30.34 26 11 Attenborough, Jack R K 132 8 160* 4245 34.23 21 10 Thanabalasingam, Suthangan K 174 23 140 3515 23.28 13 3
Jebb, David C 266 20 131 6244 25.38 32 5 Meagher, David P 229 31 154 6032 30.46 29 8 Other Current Players: Christian, Daniel T 215 23 163* 5826 30.34 26 11 Attenborough, Jack R K 132 8 160* 4245 34.23 21 10 Thanabalasingam, Suthangan K 174 23 140 3515 23.28 13 3
Meagher, David P 229 31 154 6032 30.46 29 8 Other Current Players: Christian, Daniel T 215 23 163* 5826 30.34 26 11 Attenborough, Jack R K 132 8 160* 4245 34.23 21 10 Thanabalasingam, Suthangan K 174 23 140 3515 23.28 13 3
Other Current Players: 215 23 163* 5826 30.34 26 11 Attenborough, Jack R K 132 8 160* 4245 34.23 21 10 Thanabalasingam, Suthangan K 174 23 140 3515 23.28 13 3
Christian, Daniel T 215 23 163* 5826 30.34 26 11 Attenborough, Jack R K 132 8 160* 4245 34.23 21 10 Thanabalasingam, Suthangan K 174 23 140 3515 23.28 13 3
Attenborough, Jack R K 132 8 160* 4245 34.23 21 10 Thanabalasingam, Suthangan K 174 23 140 3515 23.28 13 3
Thanabalasingam, Suthangan K 174 23 140 3515 23.28 13 3
Roach, Jack P 168 19 104* 3207 21.52 12 3
Ho,Gavin T 131 16 77 2712 23.58 16 -
McLean,Brandon J 123 22 114 2509 24.84 10 1
Gilkes,Matthew R 65 3 201* 2445 39.44 8 7
Byrnes, Thomas A 152 32 78 2416 20.13 11 -
Wolter, William S 80 6 144 2256 30.49 13 4
Greenberg, Jake L 120 22 77 2084 21.27 9 -
Scoble,Thomas J 108 32 82* 1719 22.62 10 -
Jamieson,Ethan C 66 4 100 1640 26.45 8 1
Hassan,Suffan U 64 10 116* 1564 28.96 7 2
Kakkireni,Himanshu 70 1 103 1435 20.80 4 1
Chauhan, Annay 45 2 103 1318 30.65 10 2
Hardwicke-Owen, Jack 59 9 103 1267 25.34 6 1
McLean, Hayden C 101 40 73* 1223 20.05 3 -
Redman, Andrew J 60 6 94* 1147 21.24 6 -
Connolly,Tom E 42 7 175 1058 30.23 2 2
McCarthy,Hayden D 40 6 105* 1037 30.50 6 1
Jayasekera,Kieran N 53 3 125 1020 20.40 4 1
Williams, Charles D 59 6 64 1005 18.96 4 -
Indap,Rohan 49 3 113* 958 20.83 3 1
Crofts, Aaron M 64 12 73 932 17.92 1 -
Finkelstein, Adam 59 16 88* 920 21.40 4 -
Siu,Daniel H 38 2 87 864 24.00 6 -
Viswasam,Tarik R 39 3 127* 861 23.92 6 1
Tremain, Christopher P 61 17 81* 849 19.30 2 -
Grainger-Balding, Tyler P E 39 6 71 833 25.24 6 -
White Declan O D 124 54 63* 761 10.87 1 -
Duggal,Arunav 34 1 81 750 22.73 4 -
Carew, Dayle H 53 16 90* 748 20.22 3 -
Goonaratne, Menuja 43 2 80 722 17.61 4 -
Meppem,Ryan J 33 9 63* 591 24.63 2 -
Kaushik,Shubham 37 5 103 543 16.97 - 1

NSW PREMIER CRICKET - BOWLIN	<u>G</u>						
Name	Wkts	Overs	Mdns	Runs	Avg	5wi	Best
Stark,Robert William	635	4218	1099	10587	16.67	30	8 - 16
Dixon,James Stuart	578	4894	1228	13382	23.15	15	5 - 31
Robson, James George	463	4438	1474	9219	19.91	8	6 - 26
Robinson, Greig G	461	3658	969	9728	21.10	17	6 - 26
Zehner,Eric J W	392	2716	462	9589	24.46	9	7 - 46
Clark, Glen Alexander	388	2885	688	7570	19.51	11	9 - 18
Ray,Mark	335	2146	587	5806	17.33	16	8 - 46
Quinlin,David	322	2695	677	7444	23.12	12	7 - 19
Gregg,Michael J	319	2949	740	7554	23.68	7	7 - 40
White, Declan O D	318	2044	296	7630	23.99	10	6 - 44
Other Current Players:							
Christian, Daniel T	281	1769	252	6748	24.01	5	8 - 57
Bhandari,Danny	257	1955	432	6147	23.92	4	5 - 29
McLean,Hayden C	197	1521	281	5589	28.37	2	5 - 20
Tremain,Christopher P	190	971	166	3465	18.24	9	7 - 41
Thanabalasingam,Suthangan K	187	1278	141	4996	26.72	2	5 - 18
Law,Mitchell T W	160	931	154	3340	20.88	2	6 - 29
Scoble,Thomas J	128	852	127	3419	26.71	2	5 - 24
Ho,Gavin T	117	761	80	3173	27.12	1	5 - 48
Carew,Dayle H	98	769	183	2152	21.96	4	6 - 22
Crofts, Aaron M	93	637	123	2278	24.49	1	5 - 37
Karthikeyan,Vibhu-Sadayappan	85	550	88	1895	22.29	2	5 - 16
Greenberg, Jake L	74	596	77	2461	33.26	-	4 - 16
Calov, William J	73	568	111	2238	30.66	2	6 - 64
Forrest,Lachlan	62	430	63	1499	24.18	-	3 - 17
Jamieson,Ethan C	60	389	27	1711	28.52	1	5 - 23
Walker,Edward H G	58	318	52	1117	19.26	1	5 - 2
Ahmed,Hammad	55	363	76	1099	19.98	2	5 - 14
Grainger-Balding, Tyler P E	54	256	38	1174	21.74	-	4 - 25
Hardwicke-Owen,Jack	5 2	200	33	750	14.42	2	6 - 18
Padmanabhan,Krishna	52 52	362	42	1402	26.96	-	4 - 20
McCarthy,Hayden D	47	317	42	1047	22.28	-	4 - 34
Finkelstein,Adam	45	226	36	863	19.18	-	4 - 16
Kaushik,Shubham	39	235	49	786	20.15	1	6 - 20
Meppem,Ryan J	3 3 37	241	20	900	24.32	1	6 - 27
McLean,Brandon J	36	312	29	1359	37.75	-	3 - 39
Dasanayake,Don Dulaj M	35	199	2 3 27	756	21.60	3	5 - 47
Dettman-Campbell,Michael C	33	199 191	34	730 587	17.79	-	3 - 47 4 - 19
	33 27	114	34 20	401	14.85	1	4 - 19 6 - 22
Sissian-Turnbull,Oliver E	27 26	114 188	20 32	401 725	14.65 27.88	-	0 - 22 4 - 50
Drew, Aidan T							
Kostopoulos,Cooper	26	225	27	789	30.35	-	4 - 35 6 - 57
Hoey, Gavin A	24	159	20	638	26.58	1	6 - 57
Walker, William T G	24	154	12	663	27.63	-	4 - 44
Edwards, Samuel	24	172	16	698	29.08	1	5 - 37
Nathan,Max	23	190	21	713	31.00	-	4 - 42

NSW PREMIER CRICKET - DISMISSALS

Name	Catches	Stumpings	Total	Position
Neilan, Andrew M	231	70	301	Wicketkeeper
Dawson, David G	257	41	298	Wicketkeeper
Kovacs ,Michael	220	35	255	Wicketkeeper
Back, Michael	197	45	242	Wicketkeeper
Byrnes,Thomas A	190	37	227	Wicketkeeper
Robson, James G	220	-	220	•
Barford, John P	179	31	210	Wicketkeeper
Nikolovski,Richard	171	36	207	Wicketkeeper
Bascaran, Kabilan	157	33	190	Wicketkeeper
Sanders, Matthew R	144	45	189	Wicketkeeper
Other Current Players:				·
Bhandari, Danny	145	-	145	
Bowcock, Daniel S	110	-	110	
Williams, Charles D	94	13	107	Wicketkeeper
Roach, Jack P	94	-	94	•
Christian, Daniel T	82	-	82	
Gilkes, Matthew R	76	5	81	
Ho,Gavin T	78	-	78	
Jesuthasan,Daniel R	65	11	76	Wicketkeeper
Attenborough, Jack R K	65	2	67	•
Greenberg, Jake L	55	-	55	

White, Declan O D	52	_	52	
McLean,Brandon J	50	-	50	
Scoble, Thomas J	45	-	45	
Thanabalasingam,Suthangan K	45	-	45	
Brener, Jonathan R	30	12	42	Wicketkeeper
McLean,Hayden C	41	-	41	•
Redman, Andrew J	35	3	38	
Finkelstein,Adam	36	-	36	
Law,Mitchell T W	29	-	29	
Creer, Bailey A	26	3	29	Wicketkeeper
Crofts, Aaron M	27	-	27	•
Tremain, Christopher P	25	-	25	
Wolter, William S	24	-	24	
Hardwicke-Owen, Jack	21	-	21	

1ST GRADE CAREER STATISTICS (COMBINED FORMATS)

T GRADE (COMBINED FORMATS) - BATTING

Name	Inn	NO	HS	Runs	Avg	50	100
Robson, James G	324	42	124	8567	30.38	45	6
Dawson, David G	196	29	200*	7768	46.51	42	18
Livingstone, Gregory R	273	27	201*	7628	31.01	42	7
Carson,David J	242	31	173	6062	28.73	30	6
Creed,Murray W	130	16	169	5216	45.75	35	10
Chapman,Christopher J	200	25	124*	4669	26.68	21	3
Baker, James M	153	15	180*	4433	32.12	16	7
Ray,Mark	182	7	105	4243	24.25	24	1
Christian,Daniel T	153	17	161	4129	30.36	18	8
Gowland, Mitchell	160	6	198	4112	26.70	22	6
Other Current Players:							
Attenborough, Jack R K	81	4	123	2647	34.38	17	5
Gilkes,Matthew R	55	3	201*	2202	42.35	7	7
McLean,Brandon J	92	18	87	1787	24.15	8	-
Hassan, Suffan U	64	10	116*	1564	28.96	7	2
Scoble,Thomas J	72	16	82*	1310	23.39	8	-
Byrnes, Thomas A	73	13	78	1139	18.98	4	-
McLean,Hayden C	89	36	73*	1092	20.60	3	-
Jamieson,Ethan C	45	4	100	999	24.37	5	1
Thanabalasingam,Suthangan K	57	13	66	771	17.52	2	-
Tremain, Christopher P	50	15	81*	749	21.40	2	-
Wolter, William S	34	3	103	555	17.90	1	1
White, Declan O D	75	39	63*	487	13.53	1	-

1ST GRADE (COMBINED FORMATS) - BOWLING

Name	Wkts	Overs	Mdns	Runs	Avg	5wi	Best
Dixon,James Stuart	396	3575	891	9757	24.64	11	5 - 44
Ray,Mark	319	2146	587	5616	17.61	16	8 - 46
Lang,Timothy E	248	1826	384	5641	22.75	7	7 - 20
Grattan-Smith, Padriac J	244	1629	376	4859	19.91	8	8 - 44
White, Declan O D	224	1453	180	<i>5750</i>	25.67	8	6 - 44
Lawson, Geoffrey F	215	1585	425	3800	17.67	7	8 - 38
Pratt, Anthony D	199	1952	422	6265	31.48	7	6 - 43
Horley, Jonathon	197	1538	278	5212	26.46	7	7 - 71
Robson, James George	192	2143	678	4808	25.04	3	5 - 24
Day, James R F	179	1242	224	4410	24.64	3	5 - 26
Other Current Players:							
Christian, Daniel T	179	1169	138	4748	26.53	4	8 - 57
McLean, Hayden C	165	1287	226	4949	29.99	2	5 - 20
Tremain, Christopher P	163	855	150	3052	18.72	8	6 - 41
Scoble, Thomas J	72	487	62	2097	29.13	1	5 - 41
Padmanabhan,Krishna	52	362	42	1402	26.96	-	4 - 20
Thanabalasingam,Suthangan K	42	342	22	1686	40.14	-	4 - 26
Jamieson,Ethan C	38	243	18	1043	27.45	-	4 - 45
Grainger-Balding, Tyler P E	27	136	24	604	22.37	-	4 - 25

1ST GRADE (COMBINED FORMATS) - DISMISSALS

Name	Catches	Stumpings	Total	Position
Dawson,David G	257	41	298	Wicketkeeper
Neilan, Andrew M	193	47	240	Wicketkeeper

Back,Michael	152	32	184	Wicketkeeper
Robson, James G	166	-	166	·
Kovacs ,Michael	113	16	129	Wicketkeeper
Dixon,James S	112	_	112	•
Nott,Benjamin P J	100	12	112	Wicketkeeper
Ray,Mark	107	_	107	•
Livingstone, Gregory R	105	_	105	
Byrnes,Thomas A	94	10	104	Wicketkeeper
Other Current Players:				
Gilkes, Matthew R	62	4	66	
Christian,Daniel T	64	-	64	
Attenborough,Jack R K	45	-	45	
McLean,Brandon J	37	-	37	
McLean,Hayden C	36	-	36	
White, Declan O D	34	-	34	
Scoble,Thomas J	26	-	26	
Tremain,Christopher P	21	-	21	

1ST GRADE LIMITED-OVER CAREER STATISTICS

1ST GRADE LIMITED OVERS - BATTING

Name	Inn	NO	HS	Runs	Avg	50	100
Dawson,David G	46	9	126	1739	47.00	11	3
Carson, David J	62	7	99*	1518	27.60	10	-
Creed, Murray W	41	4	135*	1405	37.97	8	3
Gowland,Mitchell	44	1	114	1169	27.19	7	1
Christian,Daniel T	47	7	89	1063	26.58	6	-
Current Players:							
Attenborough,Jack R K	16	1	101	690	46.00	5	1
Gilkes,Matthew R	8	1	166*	502	71.71	1	3
Hassan,Suffan U	12	4	67	379	47.38	4	-
McLean,Brandon J	18	0	65	255	14.17	1	-
Byrnes,Thomas A	13	3	<i>57</i>	251	25.10	1	-
Scoble,Thomas J	13	3	58	217	21.70	1	-
Jamieson,Ethan C	6	1	98	212	42.40	1	-
McLean,Hayden C	18	8	26*	127	12.70	-	-

1ST GRADE LIMITED OVERS - BOWLING

Name	Wkts	Overs	Mdns	Runs	Avg	5wi	Best
Lang,Timothy E	62	377	51	1391	22.44	2	5 - 26
Day,James R F	61	343	40	1341	21.98	-	4 - 7
White, Declan O D	60	279	19	1299	21.65	3	5 - 32
Christian, Daniel T	48	286	19	1429	29.77	1	5 - 55
Salisbury,lan D K	41	133	23	341	8.32	2	5 - 17
Other Current Players:							
McLean,Hayden C	26	217	14	883	33.96	-	3 - 4 6
Tremain, Christopher P	22	113	7	490	22.27	-	4 - 45
Scoble,Thomas J	12	79	1	352	29.33	-	4 - 25
Grainger-Balding,Tyler P E	10	39	2	169	16.90	-	3 - 26

1ST GRADE LIMITED OVERS - DISMISSALS

Name	Catches	Stumpings	Total	Position
Dawson, David G	70	15	85	Wicketkeeper
Neilan, Andrew M	62	16	78	Wicketkeeper
Nikolovski,Richard	23	3	26	Wicketkeeper
Byrnes, Thomas A	23	1	24	·
Nott,Benjamin P J	19	4	23	Wicketkeeper
Other Current Players:				·
Gilkes,Matthew R	12	-	12	Wicketkeeper
Attenborough, Jack R K	8	-	8	•

1ST GRADE TWENTY20 CAREER STATISTICS

ST GRADE TWENTY20 - BATTING

OT GRADE TWENTIES BATTING									
Name	Inn	NO	HS	Runs	Avg	50	100		
Dawson,David G	37	5	88*	1189	37.16	9	-		
Attenborough, Jack R K	20	0	113	672	33.60	4	1		
McLean,Brandon J	28	10	54	557	30.94	2	-		
Wakim, Charles A	28	1	91	444	16.44	2	-		
Scoble,Thomas J	19	3	82*	378	23.63	3	-		

Other Current Players:							
Byrnes,Thomas A	21	6	37	211	14.07	-	-
Hassan,Suffan U	16	3	70	208	16.00	1	-
Christian,Daniel T	7	0	56	178	25.43	1	-
Jamieson,Ethan C	12	1	67	166	15.09	1	-
McLean,Hayden C	16	9	20*	140	20.00	-	-
Thanabalasingam,Suthangan K	17	5	53	137	11.42	1	-
Grainger-Balding, Tyler P E	6	0	71	111	18.50	1	-

1ST GRADE TWENTY20 - BOWLING

Name	Wkts	Overs	Mdns	Runs	Avg	5wi	Best
McLean,Hayden C	38	126	1	1024	26.95	-	3 - 15
Talay,Louis A	20	44	0	230	11.50	-	4 - 17
White, Declan O D	19	86	1	729	38.37	-	3 - 19
Scoble,Thomas J	15	54	0	498	33.20	-	3 - 26
Tremain,Christopher P	14	53	0	376	26.86	-	2 - 23
Other Current Players:							
Christian,Daniel T	11	25	1	156	14.18	-	3 - 15
Jamieson,Ethan C	11	27	1	159	14.45	-	3 - 9
Padmanabhan,Krishna	11	46	0	349	31.73	-	2 - 22

1ST GRADE TWENTY20 - DISMISSALS

Name	Catches	Stumpings	Total	Position
Dawson, David G	20	12	32	Wicketkeeper
Attenborough,Jack R K	16	-	16	•
Byrnes, Thomas A	11	2	13	Wicketkeeper
Wakim, Charles A	12	-	12	•
Walker, Nicholas J	11	-	11	
Other Current Players:				
White, Declan O D	10	-	10	
McLean, Hayden C	9	-	9	
McLean, Brandon J	8	-	8	

2ND GRADE CAREER STATISTICS

2ND GRADE - BATTING

Name	Inn	NO	HS	Runs	Avg	50	100
Bhandari, Danny	217	20	185	5727	29.07	27	8
Martel, Jock B	172	9	109	4106	25.19	22	2
Coots, Duncan G	97	5	148	3007	32.68	13	4
Elliott,Michael R	103	7	164	2772	28.88	8	7
Hayward, Matthew W	69	9	155	2223	37.05	8	5
Current Players:							
Thanabalasingam, Suthangan K	87	6	140	2067	25.52	11	2
Wolter, William S	43	3	144	1639	40.98	12	3
Chauhan, Annay	39	1	103	1131	29.76	8	2
Greenberg, Jake L	36	6	57	690	23.00	3	-
Ho, Gavin T	34	3	67	550	17.74	2	-
Hardwicke-Owen, Jack	15	0	103	405	27.00	1	1
Crofts, Aaron M	25	7	44*	354	19.67	-	-
Grainger-Balding, Tyler P E	10	3	68*	350	50.00	4	-

2ND GRADE - BOWLING

Z OKADE - DOWEING	14/14						
Name	Wkts	Overs	Mdns	Runs	Avg	5wi	Best
Clements, Andrew Paul Retford	185	1597	571	3250	17.57	7	6 - 20
Bhandari, Danny	172	1358	280	4338	25.22	3	5 - 36
Mullen,Mark D	150	900	212	2768	18.45	4	6 - 19
Pym,Richard E	145	985	171	3105	21.41	2	6 - 43
Zehner,Eric J W	141	978	171	3349	23.75	2	6 - 32
Current Players:							
Thanabalasingam, Suthangan K	108	707	91	2498	23.13	1	5 - 72
Calov, William J	54	397	67	1581	29.28	1	6 - 64
Ho,Gavin T	26	165	11	732	28.15	-	3 - 36
Scoble, Thomas J	26	246	50	850	32.69	1	5 - 24
Crofts, Aaron M	24	225	40	864	36.00	-	3 - 32

2ND GRADE - DISMISSALS

Name	Catches	Stumpings	Total	Position
Bhandari,Danny	104	-	104	
Kovacs ,Michael	78	11	89	Wicketkeeper
Morson, Michael	77	8	85	Wicketkeeper

				•
Bascaran,Kabilan	68	15	83	Wicketkeeper
Martel, Jock B	77	1	78	
Current Players:				
Greenberg, Jake L	21	-	21	
Ho,Gavin T	20	-	20	
Thanabalasingam,Suthangan K	19	-	19	
Wolter, William S	17	-	17	

3RD GRADE CAREER STATISTICS

3	RI	D (G	R/	٩D	E	-	В	A	Т	Г	11	1	G	

Name	Inn	NO	HS	Runs	Avg	50	100
Bowcock, Daniel S	180	15	106	4343	26.32	27	1
Dixon,James S	98	6	139*	2873	31.23	18	3
Meagher, David P	86	11	154	2364	31.52	13	2
Jebb,David C	101	9	128	2258	24.54	10	2
Jones, Clayton W	92	7	159	2240	26.35	13	1
Current Players:							
Bhandari, Danny	55	0	130	1244	22.62	7	1
Ho,Gavin T	40	4	70	1065	29.58	8	-
Kakkireni,Himanshu	34	0	103	753	22.15	3	1
Connolly, Tom E	22	3	103*	449	23.63	1	1
Jesuthasan,Daniel R	31	6	<i>45</i> *	447	17.88	-	-

3RD GRADE - BOWLING

Name	Wkts	Overs	Mdns	Runs	Avg	5wi	Best
Ingleson,John E	189	1336	339	3663	19.38	9	8 - 27
Appleton, Mark S	127	708	138	2443	19.24	1	6 - 4
Hetherington, William	112	724	212	1803	16.10	4	6 - 74
Robinson, Greig G	110	812	213	2197	19.97	5	6 - 27
Dennis, Gregory M	107	970	205	2856	26.69	1	5 - 44
Current Players:							
Ho, Gavin T	49	330	37	1339	27.33	-	4 - 60
Law,Mitchell T W	47	256	45	998	21.23	-	4 - 14
Bhandari, Danny	39	266	62	943	24.18	1	5 - 29
Walker,Edward H G	28	134	28	427	15.25	-	4 - 14
Karthikeyan, Vibhu-Sadayappan	28	164	32	520	18.57	-	4 - 4
Ahmed, Hammad	25	156	36	531	21.24	1	5 - 14
Forrest,Lachlan	19	130	17	580	30.53	-	3 - 55
Carew, Dayle H	17	136	49	344	20.24	1	6 - 40

3RD GRADE - DISMISSALS

Name	Catches	Stumpings	Total	Position
Bowcock, Daniel S	71	-	71	
Jesuthasan,Daniel R	57	10	67	Wicketkeeper
Bascaran, Kabilan	56	9	65	Wicketkeeper
Higgins, Oliver W	43	7	50	Wicketkeeper
Cummins, Damien	46	4	50	·
Coleman, Andrew J	48	2	50	
Other Current Players:				
Bhandari, Danny	29	-	29	
Ho, Gavin T	21	-	21	
Law, Mitchell T W	16	-	16	
Connolly,Tom E	12	-	12	
Edwards, Samuel	12	-	12	

4TH GRADE CAREER STATISTICS

4th GRADE - BATTING

Name	Inn	NO	HS	Runs	Avg	50	100
Jebb,David C	134	8	131	3429	27.21	19	3
Bowcock, Daniel S	85	5	145	2502	31.28	16	2
Robson, James G	72	17	149	2468	44.87	14	3
Martel, Jock B	57	2	212	2097	38.13	10	4
Fleming, Tallaesen	77	3	154	1941	26.23	8	5
Other Current Players:							
Finkelstein, Adam	35	8	60	625	23.15	3	-
Duggal, Arunav	24	1	81	617	26.83	3	-
Williams, Charles D	33	4	64	544	18.76	2	-
Siu,Daniel H	20	1	68	415	21.84	3	-

Viswasam,Tarik R	15	2	127*	394	30.31	3	1
Connolly,Tom E	5	0	175	282	56.40	-	1
Javasekera.Kieran N	8	0	125	267	33.38	-	1

4TH GRADE - BOWLING

Name	Wkts	Overs	Mdns	Runs	Avg	5wi	Best
Stark,Robert W	293	1999	562	4757	16.24	15	7 - 25
Robson,James G	160	1424	526	2484	15.53	2	6 - 26
Gregg,Michael J	114	974	254	2564	22.49	1	5 - 54
Lupton, John C	108	861	221	2249	20.82	4	7 - 40
Mag,Michael	106	813	197	2604	24.57	2	5 - 64
Current Players:							
Law,Mitchell T W	81	505	81	1742	21.51	2	6 - 29
Dasanayake,Don Dulaj M	32	155	21	596	18.63	3	5 - 4 7
Ahmed,Hammad	27	194	39	510	18.89	1	5 - 48
Carew,Dayle H	26	287	61	823	31.65	-	4 - 48
Finkelstein,Adam	23	128	19	483	21.00	-	3 - 14

4TH GRADE - DISMISSALS

Name	Catches	Stumpings	Total	Position
Barford, John P	98	20	118	Wicketkeeper
Sanders, Matthew Richard	75	26	101	Wicketkeeper
Hood, Philip J	63	16	79	Wicketkeeper
Roach, Jack P	54	-	54	•
Stark,Robert William	51	-	51	
Current Players:	42	4	46	Wicketkeeper
Williams, Charles D	34	7	41	Wicketkeeper
Finkelstein,Adam	30	-	30	•
Bowcock, Daniel S	26	-	26	

5TH GRADE CAREER STATISTICS

5TH GRADE - BATTING

Name	Inn	NO	HS	Runs	Avg	50	100
Epstein, Anthony	138	16	70*	2437	19.98	7	-
Robson, James George	59	14	165*	2135	47.44	14	2
Taylor, Alexander J	88	8	85	2118	26.48	9	-
James,Peter E	88	14	103	1692	22.86	3	1
Gerber, Simon B H	50	5	107	1517	33.71	9	2
Current Players:							
Bowcock, Daniel S	44	5	222	1297	33.26	5	2
Roach, Jack P	26	4	103	666	30.27	2	2
Siu,Daniel H	18	1	87	449	26.41	3	-
Goonaratne, Menuja	16	1	80	445	29.67	4	-
Kaushik,Shubham	23	1	103	418	19.00	-	1
Carew, Dayle H	23	8	63*	395	26.33	1	-
Coates-Grayson, Benjamin	26	3	60	394	17.13	1	-

5TH GRADE - BOWLING

Wkts	Overs	Mdns	Runs	Avg	5wi	Best
273	1711	440	4200	15.38	13	8 - 16
259	1644	265	5375	20.75	9	6 - 51
165	1438	358	3685	22.33	6	7 - 40
141	1112	363	2724	19.32	6	6 - 46
139	970	201	2736	19.68	5	6 - 18
54	327	73	904	16.74	3	6 - 22
35	196	44	635	18.14	1	6 - 20
20	79	17	267	13.35	1	6 - 22
19	136	38	313	16.47	-	3 - 23
17	98	18	311	18.29	-	4 - 19
	273 259 165 141 139 54 35 20 19	273 1711 259 1644 165 1438 141 1112 139 970 54 327 35 196 20 79 19 136	273 1711 440 259 1644 265 165 1438 358 141 1112 363 139 970 201 54 327 73 35 196 44 20 79 17 19 136 38	273 1711 440 4200 259 1644 265 5375 165 1438 358 3685 141 1112 363 2724 139 970 201 2736 54 327 73 904 35 196 44 635 20 79 17 267 19 136 38 313	273 1711 440 4200 15.38 259 1644 265 5375 20.75 165 1438 358 3685 22.33 141 1112 363 2724 19.32 139 970 201 2736 19.68 54 327 73 904 16.74 35 196 44 635 18.14 20 79 17 267 13.35 19 136 38 313 16.47	273 1711 440 4200 15.38 13 259 1644 265 5375 20.75 9 165 1438 358 3685 22.33 6 141 1112 363 2724 19.32 6 139 970 201 2736 19.68 5 54 327 73 904 16.74 3 35 196 44 635 18.14 1 20 79 17 267 13.35 1 19 136 38 313 16.47 -

5TH GRADE - DISMISSALS

OTTI CINADE - DIGINICOALO				
Name	Catches	Stumpings	Total	Position
MacFarlane, John D	70	8	78	Wicketkeeper
Barford, John P	66	10	76	Wicketkeeper
Epstein, Anthony	68	2	70	
Rudd, Jason	62	4	66	
Mitchell,Peter B	50	11	61	Wicketkeeper
Stanton, Murray J	42	19	61	Wicketkeeper

Current Players:				
Brener, Jonathan R	30	12	42	Wicketkeeper
Roach, Jack P	19	-	19	•
Bowcock,Daniel S	13	-	13	
Coates-Grayson,Benjamin	11	-	11	
Kaushik,Shubham	11	-	11	

POIDEVIN-GRAY SHIELD CAREER STATISTICS

Name	Inn	NO	HS	Runs	Avg	50	100
Christian, Daniel T	19	0	102	794	41.79	5	2
Attenborough, Jack R K	27	1	160*	735	28.27	2	2
Robson, Angus J	25	3	130*	704	32.00	5	1
Gowland, Mitchell	22	0	100	651	29.59	2	1
Hoare, Todd J	21	4	101	644	37.88	2	1
Other Current Players:							
Jamieson,Ethan C	16	0	68	449	28.06	2	-
Greenberg, Jake L	21	4	68*	340	20.00	1	-
Connolly, Tom E	8	4	34	163	40.75	-	-
Grainger-Balding.Tyler P E	10	2	35	154	19.25	-	-

POIDEVIN-GRAY SHIELD - BOWLING

Name	Wkts	Overs	Mdns	Runs	Avg	5wi	Best
Watson, Gregory G	51	207	58	515	10.10	6	5 - 23
Venianakis, John A	46	166	9	802	17.43	-	4 - 21
Christian, Daniel T	44	170	14	678	15.41	1	5 - 33
Fleming, Atticus	43	280	78	677	15.74	1	7 - 44
Atallah, Marcus A	40	228	28	814	20.35	-	4 - 20
Current Players:							
Jamieson, Ethan C	15	90	3	442	29.47	1	5 - 23
Grainger-Balding, Tyler P E	13	47	3	282	21.69	-	3 - 26
Karthikeyan, Vibhu-Sadayappan	13	58	2	291	22.38	-	3 - 13

POIDEVIN-GRAY SHIELD - DISMISSALS

Name	Catches	Stumpings	Total	Position
Neilan, Andrew M	19	13	32	Wicketkeeper
Byrnes, Thomas A	18	10	28	Wicketkeeper
Nikolovski,Richard	18	9	27	Wicketkeeper
Bascaran, Kabilan	20	4	24	Wicketkeeper
Wakim,Benjamin P	12	10	22	Wicketkeeper
Current Players:				
Attenborough,Jack R K	8	-	8	
Greenberg, Jake L	8	-	8	
Jamieson.Ethan C	7	-	7	

A.W.GREEN SHIELD CAREER STATISTICS

A.W.GREEN SHIELD - BATTING

Name	Inn	NO	HS	Runs	Avg	50	100
Jagot, Thomas A	24	6	108	763	42.39	5	1
Everitt, Nicholas L	19	2	105	651	38.29	2	2
Attenborough, Jack R K	15	2	116*	574	44.15	2	2
Christian, Daniel T	16	2	163*	561	40.07	3	1
Gillard, Joseph A	12	0	116	495	41.25	1	2
Current Players:							
McCarthy, Hayden D	14	2	105*	387	32.25	2	1
Worthington, Benjamin E	12	0	57	187	15.58	1	-
Rindani.Manav N	10	1	42*	122	13.56	-	-

A.W.GREEN SHIELD - BOWLING

Name	Wkts	Overs	Mdns	Runs	Avg	5wi	Best
Langdon, Andrew P	24	163	47	435	18.13	-	4 - 7
Venianakis, John A	23	124	22	362	15.74	-	4 - 22
Erickson, Jack A	23	177	19	636	27.65	-	3 - 21
Biradar, Akash	22	96	10	383	17.41	1	5 - 40
White, Declan O D	19	112	20	309	16.26	1	5 - 21
Greig,Tom A	19	97	7	357	18.79	-	4 - 35
Current Players:							

McCarthy,Hayden D	14	113	10	443	31.64	-	4 - 34
Worthington, Benjamin E	8	91	11	345	43.13	-	3 - 30

A.W.GREEN SHIELD - DISMISSALS

Name	Catches	Stumpings	Total	Position
Byrnes,Thomas A	13	3	16	Wicketkeeper
Wakim,Benjamin P	12	4	16	Wicketkeeper
Churchill,Zachary J	10	5	15	Wicketkeeper
Attenborough, Jack R K	12	2	14	Wicketkeeper
Jagot,Thomas A	13	-	13	•

OTHER COMPETITIONS CAREER STATISTICS

(CITY & SUBURBAN, SHIRES D GRADE, MOORE PARK, METROPOLITAN CUP, TIM CREER CUP)

NON NSW PREMIER COMPETITIONS - BATTING

Name	Inn	NO	HS	Runs	Avg	50	100
Tan,Jonathan J H	90	11	120*	2294	29.04	16	2
Jones,Andrew C	135	6	100	2210	17.13	8	1
Wickremasena,Ruchera	97	11	104	2131	24.78	10	1
Karmakar,Bikram P	101	5	109*	1567	16.32	4	1
Makin,Ryan W	68	11	78	1186	20.81	3	-
Current Players:							
Howard,Oscar G H	66	9	79	1100	19.30	2	-
Karandeniya,Dinuk M	32	2	195	634	21.13	-	1
Karunasinghe, Vinod	28	4	99*	466	19.42	4	-
Rajesh, Athul	20	4	101*	411	25.69	1	1
Gavan,Joshua P	6	0	144	375	62.50	1	2
Stewart, Timothy J	26	2	44	368	15.33	-	-
Penugodu,Rohith C	12	2	103	337	33.70	1	1
Gandhi,Hirav M	15	0	63	303	20.20	2	-
Ahmed,Mohammad I	16	0	71	263	16.44	1	-
Lupton,John C	20	7	53*	251	19.31	1	-
Coates-Grayson,Benjamin	9	1	95	246	30.75	3	-
Bowcock, Daniel S	5	1	79	206	51.50	2	-

NON NSW PREMIER COMPETITIONS - BOWLING

Name	Wkts	Overs	Mdns	Runs	Avg	5wi	Best
Garland, Matthew B J	152	1106	200	3741	24.61	3	6 - 19
Payne,Todd	124	637	31	1848	14.90	8	7 - 28
Wunsch, Anthony	113	751	120	2086	18.46	1	5 - 63
Phillips, Michael	113	657	116	2684	23.75	1	5 - 76
Autar,Ravi C	88	436	65	1565	17.78	2	5 - 23
Current Players:							
Howard,Oscar G H	37	202	50	537	14.51	3	5 - 24
Lupton, John C	27	213	34	681	25.22	-	4 - 32
Stewart, Timothy J	21	161	43	471	22.43	-	3 - 17
Karunasinghe, Vinod	20	187	28	704	35.20	-	2 - 19
Rajesh, Athul	18	120	27	363	20.17	-	4 - 14
Hughes,Angus J	16	109	15	389	24.31	-	4 - 17

NON NSW PREMIER COMPETITIONS - DISMISSALS

Name	Catches	Stumpings	Total	Position
Ward,Robert	64	6	70	Wicketkeeper
de Silva,Chaanuk A	44	15	59	Wicketkeeper
Whitton,Thomas B	36	21	57	Wicketkeeper
Hughes,David	36	8	44	Wicketkeeper
Stanton, Murray J	33	9	42	Wicketkeeper
Current Players:				•
Howard,Oscar G H	35	-	35	
Karandeniya,Dinuk M	22	4	26	Wicketkeeper
Stewart, Timothy J	14	2	16	Wicketkeeper
Rajesh,Athul	13	-	13	•
Lupton, John C	8	-	8	

CLUB RECORDS & TOP 10's (BY SEASON)

ALL GRADES (COMBINED)

luns	Name	Season	Mts	Inns	NO	HS	Avge	S/R	50s	100s	4s	6s
223	Phelps,Matthew J	1994 / 95	20	22	2	173	61.15	ua	6	2	ua	ua
139	Creed, Murray W	2004 / 05	24	26	6	169	56.95	56.03	4	4	116	14
1135	Attenborough, Jack R K	2022 / 23	27.5	29	0	123	39.14	73.46	11	1	122	18
108	Dawson, David G	2011 / 12	23	24	5	200*	58.32	70.30	4	4	128	1
072	Christian, Daniel T	2002 / 03	24	29	2	161	39.70	ua	6	3	127	14
001	Brook, Harry C	2018 / 19	21	24	4	100*	50.05	86.29	9	1	134	16
97	Creed, Murray W	2008 / 09	21	23	4	150*	52.47	65.94	5	4	95	12
961	Dawson, David G	2015 / 16	18	19	3	169	60.06	58.31	6	2	107	8
921	Gowland, Mitchell	2008 / 09	26	29	1	99	32.89	70.04	8	0	101	1
911	Christian, Daniel T	2003 / 04	24	26	0	120	35.04	ua	5	2	ua	u
904	Selman, Nicholas J	2017 / 18	15	16	3	146	69.54	59.75	4	4	75	1
396	Dawson, David G	2014 / 15	19	19	4	118	59.73	58.45	3	4	99	C
886	Jeffrey, Andrew D	2005 / 06	18	20	1	194	46.63	63.60	3	2	85	1
356	Lamb, Alexander	1999 / 00	18	20	3	111	50.35	ua	5	2	ua	u
350	Geddes,Benedict B A	2019 / 20	20	22	3	154	44.74	64.15	3	4	88	2
347	Dawson, David G	2012 / 13	19	21	3	146	47.06	61.20	5	1	96	3
840	Attenborough, Jack R K	2020 / 21	30	29	3	113	32.31	80.54	2	3	89	5
837	Byrnes, Joseph J	2013 / 14	17	17	1	127	52.31	54.60	3	4	105	2
334	Lang, Timothy E	2008 / 09	23	24	5	102*	43.89	77.22	6	1	84	2
315	Jackson, Connor S	2016 / 17	23	24	3	108*	38.81	51.61	4	1	84	7
315	Chapman, Christopher J	1974 / 75	28	33	4	87*	28.10	ua	5	0	ua	u

ALL GRADES COMBINED - BATTING AVERAGE

Avge	Name	Season	Mts	Inns	NO	HS	Runs	S/R	50s	100s	4s	6s
102.50	Hayward, Matthew W	2002 / 03	8	8	2	155	615	ua	2	3	77	4
98.33	Gilkes, Matthew R	2022 / 23	3.5	4	1	201*	295	127.16	1	1	28	15
93.00	Slater,Michael J	1996 / 97	2.5	3	0	126	279	ua	2	1	30	6
85.20	Robson, James G	2006 / 07	11	9	4	165*	426	76.48	3	1	50	3
81.63	Stamm, Jeremy	1997 / 98	14	14	6	201*	653	ua	4	3	ua	ua
80.00	Dejong,Steven	2001 / 02	4	4	0	119	320	ua	1	2	41	0
73.33	Siu,Daniel H	2019 / 20	9	11	5	88	440	49.33	5	0	62	0
72.60	Carson,David J	2010 / 11	7	7	2	116	363	61.42	0	2	40	2
72.13	Adams, Christopher J	2000 / 01	9	11	3	109*	577	66.94	2	3	81	3
70.75	Buddin, Terrance L	1978 / 79	3	5	1	102*	283	ua	2	1	ua	ua
69.80	Slater,Michael J	2001 / 02	5.5	6	1	111	349	ua	3	1	44	9
69.54	Selman, Nicholas J	2017 / 18	15	16	3	146	904	59.75	4	4	75	15
68.00	Robson, James G	1998 / 99	13	12	5	149	476	ua	2	1	ua	ua
66.20	Burden, Michael	1979 / 80	8	8	3	99	331	ua	2	0	ua	ua
65.17	Bell,David E	2001 / 02	6	6	-	104	391	Ua	3	1	40	2
65.08	Everitt, Nicholas L	2019 / 20	18.5	16	4	170	781	81.02	2	4	82	12
63.67	Livingstone, Gregory R	1991 / 92	15	14	2	204*	764	ua	4	3	ua	ua
63.56	Gerber,Simon B H	2005 / 06	12	12	3	132	572	55.86	3	2	75	0
63.40	Hudson,Blake D	2019 / 20	6	6	1	114*	317	55.81	0	2	33	0
61.15	Phelps,Matthew J	1994 / 95	20	22	2	173	1223	ua	6	2	ua	ua

ALL GRADES COMBINED - BOWLING AGGREGATE

Wkts	Name	Season	Mts	Overs	Mdns	Runs	Avge	S/R	Econ	B/B	5wi
64	Robson,Samuel D	2005 / 06	23.5	292.2	40	1162	18.16	27.41	66.25	6/28	3
58	Stark,Robert W	2001 / 02	15	344.5	124	743	12.81	35.67	35.91	7/25	4
55	Hetherington,William	1977 / 78	13	198.1	47	494	8.98	28.82	31.17	8/48	2
55	Stark,Robert W	2002 / 03	14	251.2	51	731	13.29	27.42	48.47	8/16	4
55	Ray,Mark	1980 / 81	17	447.1	179	784	14.25	48.78	29.22	5/23	4
55	Dixon, James S	1980 / 81	22	394	118	858	15.60	42.98	36.29	5/47	1
54	Watson, Gregory G	1975 / 76	27	265.3	61	702	13.00	39.31	33.07	ua	5
54	Dixon, James S	1981 / 82	21	373.1	120	822	15.22	41.46	36.71	5/40	4
54	Salisbury,lan D K	1998 / 99	15	326	68	853	15.80	36.22	43.61	6/37	4
54	Lang,Timothy E	2005 / 06	18	309.5	61	943	17.46	34.43	50.73	6/20	4
53	Merrell,Ralph W	1977 / 78	ua	205.7	15	793	14.96	31.08	48.15	6/51	4
53	Watkins,Phillip W	1974 / 75	15	200.5	27	887	16.74	30.28	54.32	7/22	4
52	Perger,Nigel	1982 / 83	16	343	99	872	16.77	39.58	42.37	6/58	4
52	Lang,Timothy E	2004 / 05	24	349.3	78	942	18.12	40.33	44.92	7/20	2
50	Lawson, Geoffrey F	1976 / 77	22	233.7	48	763	15.26	37.42	40.78	7/43	2
50	Tremain, Christopher P	2011 / 12	31	299.2	42	1093	21.86	35.92	60.86	5/61	1
49	Campbell,Steven G	1976 / 77	15	193.6	25	734	14.98	31.63	47.35	5/23	3
49	Ryan, Michael B	1980 / 81	11	351	103	862	17.59	42.98	40.93	6/48	2
49	Campbell,Steven G	1975 / 76	20	207.6	26	884	18.04	33.92	53.19	6/68	3
49	Brown, Craig A	1974 / 75	23	220.1	28	921	18.80	35.94	51.86	7/31	2
49	Langford-Smith, David	2002 / 03	19	314.5	53	1201	24.51	38.55	63.58	5/53	1

ALL GRADES COMBINED - BOWLING AVERAGE

Avge	Name	Season	Mts	Overs	Mdns	Wkts	Runs	S/R	Econ	B/B	5wi
4.94	Culhane, Daniel J	2006 / 07	7	42.2	12	17	84	14.94	33.07	8/14	1
5.86	Graham,David	1987 / 88	5	69	15	28	164	14.79	39.61	8/48	1
7.29	Agrawal,Kabir	2020 / 21	10	97.2	36	24	175	24.33	30.00	7/15	1
8.72	Gosling,Max	1980 / 81	6	42	ua	18	157	14.00	62.30	ua	ua
8.94	Manoosingh,Trevor R R	2012 / 13	6	122.4	38	32	286	23.00	38.86	6/12	4
8.98	Hetherington,William	1977 / 78	13	198.1	47	55	494	28.82	31.17	8/48	2

9.06	Radley,Kevin	1978 / 79	ua	60	16	17	154	28.24	32.08	5/32	1
9.33	Lawson, Geoffrey F	1980 / 81	8	129.1	41	24	224	32.29	28.90	7/48	2
9.80	Agrawal,Kakir	2019 / 20	14	123.3	25	40	392	18.53	52.83	6/46	1
10.17	March,Roger S	1975 / 76	9	93.2	10	23	234	32.43	31.37	ua	ua
10.31	Salisbury,lan D K	1999 / 00	12	174.2	45	36	371	29.06	35.47	7/55	3
10.63	Fuss,Gary P	2001 / 02	7	95.3	17	24	255	23.88	44.50	5/25	1
10.74	Dasanayake, Don D M	2020 / 21	14	87.2	16	23	247	22.78	47.17	4/1	0
11.22	Kishor,Kamal	2012 / 13	12	63.1	13	18	202	21.06	53.30	4/40	0
11.37	Sebesfi, Nicholas	1982 / 83	12	112	16	27	307	24.89	45.68	7/26	2
11.46	Robson, James G	1997 / 98	14	271	92	41	470	39.66	28.91	6/26	2
11.47	Stark,Robert W	1997 / 98	10	160	62	30	344	32.00	35.83	6/40	2
11.47	Martin, John	1988 / 89	11	71	16	15	172	28.40	40.38	4/17	0
11.55	Biradar,Akash	2019 / 20	13	149	44	33	381	27.09	42.67	5/18	1
11.75	Ahmed,Hammad	2019 / 20	7	92.3	22	20	235	27.75	42.33	3/10	0

ALL GRADES COMBINED - FIELDING & WICKET KEEPING

Catches	Name	Season	Mts	W/K	Name	Season	Mts	W/K	St.
Fielder)				Dis.				Catches	
23	Robson, James G	1975 / 76	27	55	Neilan, Andrew M	2004 / 05	23	40	15
23	Scoble,Thomas J	2019 / 20	25	51	Maladay,Lewin R	2015 / 16	17.5	47	4
21	Ray,Mark	1975 / 76	20	48	Dawson,David G	2011 / 12	23	43	5
20	Henry, James A	2009 / 10	18	47	Kovacs ,Michael	1994 / 95	19	43	4
19	Trimble,Peter W	1990 / 91	17	46	Neilan, Andrew M	2001 / 02	20	31	15
19	Gowland,Mitchell	2006 / 07	21	46	Sutton,Luke D	2002 / 03	18	41	5
18	March,Roger S	1977 / 78	30	45	Neilan, Andrew M	1999 / 00	24	34	11
18	Hamman,Rowan M K	1999 / 00	23	45	Coleman, Andrew J	2017 / 18	15	36	9
18	Britton, Christopher M	2002 / 03	18	43	Smith,Roger T	2002 / 03	21	39	4
18	Dixon, James S	1985 / 86	18	43	Neilan, Andrew M	2003 / 04	19	33	10
17	Ray,Mark	1975 / 76	16	43	Nikolovski,Richard	2007 / 08	19	40	3
17	Everett,Bruce	1982 / 83	14	42	Nikolovski,Richard	2006 / 07	15	36	6
17	Dillon,Andrew	1983 / 84	ua	42	Bascaran,Kabilan	2011 / 12	23	35	7
17	Barrow,Simon P	1985 / 86	ua	41	Smith,Roger T	2003 / 04	19	34	7
17	Sinclair,Peter	1989 / 90	12	41	Neilan, Andrew M	2005 / 06	18	36	5
17	Atallah,Marcus A	2016 / 17	24	39	Nikolovski,Richard	2005 / 06	25	23	16
17	Attenborough, Jack R K	2021 / 22	24	39	Dawson,David G	2014 / 15	19	26	13
17	Greenberg, Jake L	2022 / 23	21	37	Morson, Michael	1995 / 96	15	35	2
16	Brown, Craig A	1974 / 75	23	37	Neilan, Andrew M	1998 / 99	15	23	14
16	Smith,lan E	1976 / 77	16	36	Nikolovski,Richard	2004 / 05	20	29	7
16	Dixon,Peter	1981 / 82	20	36	Dawson,David G	2009 / 10	18	33	3
16	Robson, James G	1985 / 86	16	36	Dawson,David G	2012 / 13	19	35	1
16	Sinclair,Peter	1988 / 89	16	35	Dawson,David G	2013 / 14	18	31	4
16	Robson,Angus J	2011 / 12	23	35	Williams, Charles D	2018 / 19	17	33	2
16	Rogers, Thomas S	2013 / 14	25	•	•				

FIRST GRADE RECORDS

1ST GRADE (COMBINED) - BATTING AGGREGATE

Runs	Name	Season	Mts	Inns	NO	HS	Avge	S/R	50s	100s	4s	6s
1223	Phelps,Matthew J	1994 / 95	20	22	2	173	61.15	ua	6	2	ua	ua
1108	Dawson, David G	2011 / 12	23	24	5	200*	58.32	70.30	4	4	128	1
1102	Creed,Murray W	2004 / 05	23	25	6	169	58.00	56.11	4	4	112	14
997	Creed,Murray W	2008 / 09	21	23	4	150*	52.47	65.94	5	4	95	12
991	Attenborough, Jack R K	2022 / 23	21.5	23	0	123	43.09	70.18	10	1	104	15
961	Dawson, David G	2015 / 16	18	19	3	169	60.06	58.31	6	2	107	8
904	Selman, Nicholas J	2017 / 18	15	16	3	146	69.54	59.75	4	4	75	15
896	Dawson,David G	2014 / 15	19	19	4	118	59.73	58.45	3	4	99	0
886	Jeffrey,Andrew D	2005 / 06	18	20	1	194	46.63	63.60	3	2	85	10
847	Dawson,David G	2013 / 13	19	21	3	146	47.06	61.20	5	1	96	3

1ST GRADE (COMBINED) - BATTING AVERAGE

Avge	Name	Season	Mts	Inns	NO	HS	Runs	S/R	50s	100s	4s	6s
98.33	Gilkes, Matthew R	2022 / 23	3.5	4	1	201*	295	127.16	1	1	28	15
93.00	Slater, Michael J	1996 / 97	2.5	3	0	126	279	ua	2	1	30	6
72.13	Adams, Christopher J	2000 / 01	9	11	3	109*	577	66.94	2	3	81	3
69.80	Slater, Michael J	2001 / 02	5.5	6	1	111	349	ua	3	1	44	9
69.54	Selman, Nicholas J	2017 / 18	15	16	3	146	904	59.75	4	4	75	15
68.00	Creed, Murray W	2003 / 04	4	4	0	104	272	51.81	2	1	ua	ua
61.15	Phelps,Matthew J	1994 / 95	20	22	2	173	1223	ua	6	2	ua	ua
60.06	Dawson, David G	2015 / 16	18	19	3	169	961	58.31	6	2	107	8
59.73	Dawson, David G	2014 / 15	19	19	4	118	896	58.45	3	4	99	0
59.55	Robson,James G	1989 / 90	14	14	3	112*	655	ua	4	1	ua	ua

1ST GRADE (COMBINED) - BOWLING AGGREGATE

Wkts	Name	Season	Mts	Overs	Mdns	Runs	Avge	S/R	Econ	B/B	5wi
55	Ray,Mark	1980 / 81	17	447.1	179	784	14.25	48.78	1.75	5 - 23	4
54	Salisbury,lan D K	1998 / 99	15	326	68	853	15.80	36.22	2.62	6 - 37	4
54	Lang,Timothy E	2005 / 06	18	309.5	61	943	17.46	34.43	3.04	6 - 20	4
52	Perger,Nigel	1982 / 83	16	343	99	872	16.77	39.58	2.54	6 - 58	4
51	Lang,Timothy E	2004 / 05	23	340.3	77	922	18.08	40.06	2.71	7 - 20	2
49	Langford-Smith, David	2002 / 03	19	314.5	53	1201	24.51	38.55	3.81	5 - 53	1
48	Van der Sluys,Steven	1974 / 75	17	218.5	35	691	14.40	36.44	3.16	6 - 10	3
48	Ray,Mark	1981 / 82	14	370.4	134	762	15.88	46.33	2.06	8 - 46	4
48	Grattan-Smith,Padriac J	1975 / 76	19	232.2	50	829	17.27	38.71	3.57	ua	0
47	Stephen, Darren J	2002 / 03	18	286.1	60	1002	21.32	36.53	3.50	7 - 78	2

151 GRADE	(COMBINED) - BOWL	NG AVERA	GE									
Avge	Name	Seaso		s Overs	Mdns	Wkts	Runs	S/R	Eco	n E	B/B	5wi
9.33	Lawson, Geoffrey F	1980 / 8	81 8	129.1	41	24	224	32.29	1.73	3 7	– 48	2
10.31	Salisbury,lan D K	1999 / (00 12	174.2	45	36	371	29.06	2.13	3 7	- 55	3
11.88	Tremain, Christopher P	2013 /	14 11	149.4	28	41		21.90	3.25		– 41	5
12.28	Salisbury,lan D K	2004 / 0				32		29.03	2.54		– 43	1
12.73	Lawson, Geoffrey F	1979 / 8			11	15		31.87	2.40		– 38	1
12.82	Reed, Michael T	2012 /				33		27.73	2.77		– 16	0
12.90	Lawson, Geoffrey F	1978 / 1		88	14	20		35.20	2.93		– 33	1
13.13	Lawson, Geoffrey F	1977 / 1				24		43.46	2.42		ua	ua
13.94	Perger,Nigel	1981 / 8				17		35.59	2.35		ua	ua
14.25	Ray,Mark	1980 / 8	81 17	447.1	179	55	784	48.78	1.75	5	– 23	4
	(COMBINED) - FIELD											
Catches (Fielder)	Name	Season	Mts	W/K Dis.	Name		Sea	son	Mts		W/K atches	St.
21	Ray,Mark	1975 / 76	20	55	Neilan,Andr	ew M	2004	1 / 05	23		40	15
20	Henry, James A	2009 / 10	18	48	Dawson,Da			l / 12	23		43	5
18	Dixon, James S	1985 / 86	18	47	Kovacs ,Mic	chael	1994	/ 95	19		43	4
16	Robson, James G	1985 / 86	16	46	Sutton,Luke	: D	2002	2 / 03	18		41	5
15	Robson, James G	1980 / 81	17	43	Neilan,Andr	ew M	2003	3 / 04	19		33	10
15	Lang,Timothy E	2012 / 13	23	43	Nikolovski,F	Richard	2007	7 / 08	19		40	3
15	Gowland,Mitchell	2012 / 13	24	41	Neilan,Andr	ew M	200	5 / 06	18		36	5
15	Attenborough, Jack R K	2021 / 22	19	39	Dawson,Da			1 / 15	19		26	13
14	Martel, Jock B	1974 / 75	19	36	Dawson,Da		2009	7 / 10	18		33	3
14	Campbell,Steven G	1982 / 83	17	36	Dawson,Da			2 / 13	19		35	1
14	Carson,David J	2004 / 05	23	36	Byrnes, The	omas A	202	2 / 23	21		35	1
ST GRADE	(TWO DAY) - HIGHES	T SCORES										
Score	Name	Season	Balls	Mins	4s 6s	Oppone			Venue			
213*	Slater, Michael J	1999 / 00	197	235	30 4	St.Georg			Hurstvi			
201*	Livingstone, Gregory R	1985 / 86	ua	372	29 2	Waverley			Trumpe			
201*	Gilkes, Matthew R	2022 / 23	149	231	15 12		Suburbs				South	
200*	Dawson, David G	2011 / 12	237	323	32 0	Western			Village		0	
200	Gilkes,Matthew R	2020 / 21	203	285	15 10	Western				Phillips		
198	Gowland, Mitchell	2011 / 12	257	335	19 5	Parrama				igs Ova		
194	Jeffrey,Andrew D	2005 / 06	244	305	18 8		k-Petershar	n		nam Ov		
193	Slater, Michael J	2002 / 03	ua	372	19 3		Jniversity			Uni No) 1	
184 180*	Slater,Michael J Baker,James M	1991 / 92 1989 / 90	ua ua	ua 377	ua ua 15 0	Randwic	k ım-Marrickv	عاا	Coogee Village			
	1											
ST GRADE	(TWO DAY) - BEST B	OWLING										
Figures	Name		Season	Overs	s Opponei	nt			Venue			
8 / 38	Lawson, Geoffrey F		1979 / 80	17	Central C	Cumberland			Old Kin	gs Oval		
8 / 44	Grattan-Smith,Padria	o J	1984 / 85	28.1	Randwick	<			Coogee	Oval		
8 / 46	Ray,Mark		1981 / 82	32.1	Western	Suburbs			Pratten	Park		
8 / 57	Christian, Daniel T		2001 / 02	20	Penrith				Village	Green		
8 / 65	Heysen, David C H		2002 / 03	20	Bankstov				Village	Green		
7 / 20	Lang,Timothy E		2004 / 05	12.5		Itown-Camo	den		Raby 1			
7 / 21	Van der Sluys,Stever	I	1975 / 76	9	Mosman				Village			
7 / 43	Trafford,David		1994 / 95	14.3					Allan B		val	
7 / 48	Lawson, Geoffrey F		1980 / 81	23.4					Village			
7 / 54	Grattan-Smith,Padria	3 J	1976 / 77	20	Western	Suburbs			Village			
									- 5 -	Orccii		
	(TWO DAY) - BOWLIN								- 3 -	Orccii		
1976/77	5/18 & 4/33	VS.	Bankstown	ı			rattan-Smith	1		Orcen		
1981/82	5/18 & 4/33 8/46 & 5/21	VS. VS.	Bankstown Western S	ı		M.Ra	У	1				
1981/82 2001/02	5/18 & 4/33 8/46 & 5/21 8/57 & 2/22	VS. VS. VS.	Bankstown Western S Penrith	n Juburbs		M.Ray D.T.C	y hristian	1				
1981/82 2001/02 2002/03	5/18 & 4/33 8/46 & 5/21 8/57 & 2/22 3/40 & 7/78	VS. VS. VS. VS.	Bankstowr Western S Penrith Western S	uburbs uburbs		M.Ray D.T.C D.J.S	y hristian tephen	1		- CICCII		
1981/82 2001/02 2002/03 2012/13	5/18 & 4/33 8/46 & 5/21 8/57 & 2/22 3/40 & 7/78 5/16 & 5/25	VS. VS. VS. VS.	Bankstowr Western S Penrith Western S Randwick-	n Juburbs		M.Ray D.T.C D.J.S	y hristian	1		- Crecii		
1981/82 2001/02 2002/03 2012/13 ST GRADE	5/18 & 4/33 8/46 & 5/21 8/57 & 2/22 3/40 & 7/78 5/16 & 5/25	vs. vs. vs. vs. vs.	Bankstowr Western S Penrith Western S Randwick-	n Suburbs Suburbs Petersham		M.Ray D.T.C D.J.S C.P.T	y hristian tephen remain	1				
1981/82 2001/02 2002/03 2012/13	5/18 & 4/33 8/46 & 5/21 8/57 & 2/22 3/40 & 7/78 5/16 & 5/25	VS. VS. VS. VS.	Bankstowr Western S Penrith Western S Randwick-	uburbs uburbs	n	M.Ray D.T.C D.J.S C.P.T	y hristian tephen	1				
1981/82 2001/02 2002/03 2012/13 ST GRADE 2012/13	5/18 & 4/33 8/46 & 5/21 8/57 & 2/22 3/40 & 7/78 5/16 & 5/25	VS. VS. VS. VS. VS. VS.	Bankstown Western S Penrith Western S Randwick- ICKS	n Suburbs Suburbs Petersham	:n	M.Ray D.T.C D.J.S C.P.T	y hristian tephen remain	1		Green		
1981/82 2001/02 2002/03 2012/13 ST GRADE 2012/13	5/18 & 4/33 8/46 & 5/21 8/57 & 2/22 3/40 & 7/78 5/16 & 5/25 E (TWO DAY) - BOWLIN	VS. VS. VS. VS. VS. VS. VS. T TEAM SCO	Bankstowr Western S Penrith Western S Randwick- ICKS Campbellto	n Suburbs Suburbs Petersham	in .	M.Ray D.T.C D.J.S C.P.T	y hristian tephen remain			Green		
1981/82 2001/02 2002/03 2012/13 ST GRADE 2012/13 ST GRADE Total 8 / 422	5/18 & 4/33 8/46 & 5/21 8/57 & 2/22 3/40 & 7/78 5/16 & 5/25 E (TWO DAY) - BOWLIN 5/26 E (TWO DAY) - HIGHES Seas	vs. vs. vs. vs. vs. T TEAM SCC	Bankstowr Western S Penrith Western S Randwick- ICKS Campbelltd DRE Overs C	n suburbs suburbs Petersham own-Camdei Opponent Manly Warrin		M.Ray D.T.C D.J.S C.P.T	y hristian tephen remain F.Day Ven Villa	u e ge Gre	en	Green		
1981/82 2001/02 2002/03 2012/13 ST GRADE 2012/13 ST GRADE Total 8 / 422 417	5/18 & 4/33 8/46 & 5/21 8/57 & 2/22 3/40 & 7/78 5/16 & 5/25 E (TWO DAY) - BOWLIN 5/26 E (TWO DAY) - HIGHES Seas: 2015 / 2012 /	vs. vs. vs. vs. vs. IG - HAT TRI vs. T TEAM SCO	Bankstowr Western S Penrith Western S Randwick- ICKS Campbelltd DRE Overs C 96 M 141.4 S	n suburbs suburbs Petersham own-Camdel Opponent Manly Warrin Sydney	ngah	M.Ray D.T.C D.J.S C.P.T	y hristian tephen remain F.Day Ven Villa	ue	en	Green		
1981/82 2001/02 2002/03 2012/13 ST GRADE 2012/13 ST GRADE Total 8 / 422 417 5 / 400	5/18 & 4/33 8/46 & 5/21 8/57 & 2/22 3/40 & 7/78 5/16 & 5/25 E (TWO DAY) - BOWLIN 5/26 E (TWO DAY) - HIGHES Seas: 2015 / 2012 / dec 1997 /	vs. vs. vs. vs. iG - HAT TRI vs. T TEAM SCO on 16 13	Bankstowr Western S Penrith Western S Randwick- ICKS Campbellto DRE Overs C 96 M 141.4 S 100 M	n suburbs Petersham own-Camdel Dpponent Manly Warrin Bydney Manly Warrin	ngah	M.Ray D.T.C D.J.S C.P.T	y hristian tephen remain F.Day Ven Villa Villa Man	ue ge Gre ge Gre ly Ova	een een	Green		
1981/82 2001/02 2002/03 2012/13 ST GRADE 2012/13 ST GRADE Total 8 / 422 417 5 / 400 7 / 397	5/18 & 4/33 8/46 & 5/21 8/57 & 2/22 3/40 & 7/78 5/16 & 5/25 E (TWO DAY) - BOWLIN 5/26 E (TWO DAY) - HIGHES Seas 2015 / 2012 / dec 1997 / dec 2015 /	vs. vs. vs. vs. s. IG - HAT TRI vs. T TEAM SCO DD 16 13 98 16	Bankstowr Western S Penrith Western S Randwick- ICKS Campbellto DRE Overs C 96 M 141.4 S 100 M 87 E	n suburbs Petersham own-Camder Opponent Manly Warrin Sydney Manly Warrin Blacktown	ngah	M.Ray D.T.C D.J.S C.P.T	y hristian tephen remain F.Day Villa Villa Man Joe	u e ge Gre ge Gre ly Ova McAlee	een een I er Oval	Green		
1981/82 2001/02 2002/03 2012/13 ST GRADE 2012/13 ST GRADE Total 8 / 422 417 5 / 400 7 / 397 7 / 390	5/18 & 4/33 8/46 & 5/21 8/57 & 2/22 3/40 & 7/78 5/16 & 5/25 E (TWO DAY) - BOWLIN 5/26 E (TWO DAY) - HIGHES Seas: 2015 / 2012 / dec 1997 / dec 2015 / dec 2015 / dec 2015 /	vs. vs. vs. vs. IG - HAT TRI vs. T TEAM SCO DI 16 13 98 16 16	Bankstowr Western S Penrith Western S Randwick- ICKS Campbellte Overs 96 M 141.4 S 100 M 87 E 96 H	nuburbs Petersham own-Camdel Dpponent Manly Warrin Sydney Manly Warrin Blacktown Hawkesbury	ngah	M.Ray D.T.C D.J.S C.P.T	y hristian tephen remain F.Day Ven Villa Villa Man Joe Owe	ue ge Gre ge Gre ly Ova McAlee n Earle	een een I er Oval e Oval	Green		
1981/82 2001/02 2002/03 2012/13 ST GRADE 2012/13 ST GRADE Total 8 / 422 417 5 / 400 7 / 397 7 / 390 393	5/18 & 4/33 8/46 & 5/21 8/57 & 2/22 3/40 & 7/78 5/16 & 5/25 E (TWO DAY) - BOWLIN 5/26 E (TWO DAY) - HIGHES Sease 2015 / 2012 / dec 1997 / dec 2015 / dec 2015 / 2002 /	vs. vs. vs. vs. IG - HAT TRI vs. T TEAM SCO on 16 13 98 16 16 03	Bankstowr Western S Penrith Western S Randwick- ICKS Campbellto DRE Overs C 96 M 141.4 S 100 M 87 E 96 H 102.5 F	n suburbs suburbs Petersham own-Camdel Opponent Manly Warrin Slacktown dawkesbury Fairfield-Live	ngah ngah erpool	M.Ray D.T.C D.J.S C.P.T	y hristian tephen remain F.Day Villa Villa Man Joe Owe Villa	ue ge Gre ge Gre ly Ova McAlee n Earle ge Gre	een een l er Oval e Oval	Green		
1981/82 2001/02 2002/03 2012/13 ST GRADE 2012/13 ST GRADE Total 8 / 422 417 5 / 400 7 / 397 7 / 390 393 7 / 388	5/18 & 4/33 8/46 & 5/21 8/57 & 2/22 3/40 & 7/78 5/16 & 5/25 E (TWO DAY) - BOWLIN 5/26 E (TWO DAY) - HIGHES Seas 2015 / 2012 / dec 1997 / dec 2015 / 2002 / dec 2007 /	vs. vs. vs. vs. T TEAM SCO on 16 13 98 16 16 16 03	Bankstowr Western S Penrith Western S Randwick- ICKS Campbellto DRE Overs C 96 M 141.4 S 100 M 87 E 96 H 102.5 F 96 S	Deponent Manly Warrin Sydney Manly Warrin Hawkesbury Fairfield-Live	ngah ngah erpool	M.Ray D.T.C D.J.S C.P.T	Ven Tolan Ven Villa Villa Man Joe Owe Villa Villa	ue ge Gre ge Gre ly Ova McAlee n Earle ge Gre ge Gre	een leer Oval ee Oval een	Green		
1981/82 2001/02 2002/03 2012/13 ST GRADE 2012/13 ST GRADE Total 8 / 422 417 5 / 400 7 / 397 7 / 390 393 7 / 388 5 / 379	5/18 & 4/33 8/46 & 5/21 8/57 & 2/22 3/40 & 7/78 5/16 & 5/25 E (TWO DAY) - BOWLIN 5/26 E (TWO DAY) - HIGHES Seas 2015 / 2012 / dec 1997 / dec 2015 / 2002 / dec 2007 / dec 2007 / dec 2010 /	vs. vs. vs. vs. s. T TEAM SCC on 16 13 98 16 16 03 08	Bankstowr Western S Penrith Western S Randwick- ICKS Campbelltd DRE Overs C 96 M 141.4 S 100 M 87 E 96 F 102.5 F 96 S 92 S	Deponent Manly Warrin Blacktown Hawkesbury Fairfield-Live Bydney University Bydney Manly Warrin Blacktown Hawkesbury Fairfield-Live Bydney University Bydney University Bydney Bydney Bydney	ngah ngah erpool ersity	M.Ray D.T.C D.J.S C.P.T	Ven Ven Ven Villa Villa Man Joe Owe Villa Villa Drur	ue ge Gre ge Gre ly Ova McAlee n Earle ge Gre ge Gre nmoyn	een I er Oval ee Oval een een			
1981/82 2001/02 2002/03 2012/13 ST GRADE 2012/13 ST GRADE Total 8 / 422 417 5 / 400 7 / 397 7 / 390 393 7 / 388 5 / 379 5 / 378	5/18 & 4/33 8/46 & 5/21 8/57 & 2/22 3/40 & 7/78 5/16 & 5/25 E (TWO DAY) - BOWLIN 5/26 E (TWO DAY) - HIGHES Seas: 2015 / 2012 / dec 1997 / dec 2015 / 2002 / dec 2007 / dec 2010 / 2022 /	vs. vs. vs. vs. s. T TEAM SCC On 16 13 98 16 16 03 08 11	Bankstowr Western S Penrith Western S Randwick- ICKS Campbellto DRE Overs C 96 M 141.4 S 100 M 87 E 96 F 102.5 F 96 S 92 S 86.1 E	Deponent Manly Warrin Blacktown Hawkesbury Fairfield-Live Bydney Sydney Manly Warrin Blacktown Hawkesbury Fairfield-Live Bydney Eastern Sub	ngah ngah erpool ersity	M.Ray D.T.C D.J.S C.P.T	Ven F.Day Ven Villa Villa Man Joe Owe Villa Villa Villa Drur Dav	ge Grege Gre	een leer Oval een een een een een oval			
1981/82 2001/02 2002/03 2012/13 ST GRADE 2012/13 ST GRADE Total 8 / 422 417 5 / 400 7 / 397 7 / 390 393 7 / 388 5 / 379 5 / 378 7 / 376	5/18 & 4/33 8/46 & 5/21 8/57 & 2/22 3/40 & 7/78 5/16 & 5/25 E (TWO DAY) - BOWLIN 5/26 E (TWO DAY) - HIGHES Sease 2015 / 2012 / dec 2015 / dec 2015 / dec 2015 / 2002 / dec 2010 / 2002 / dec 2003 /	vs. vs. vs. vs. vs. vs. vs. lG - HAT TRI vs. T TEAM SCOON 16 13 98 16 16 03 08 11 223 04	Bankstowr Western S Penrith Western S Randwick- ICKS Campbellto DRE Overs C 96 M 141.4 S 100 M 87 E 96 F 102.5 F 96 S 92 S 86.1 E 96 S	Deponent Manly Warrin Blacktown Hawkesbury Fairfield-Live Bydney University Bydney Manly Warrin Blacktown Hawkesbury Fairfield-Live Bydney University Bydney University Bydney Bydney Bydney	ngah ngah erpool ersity	M.Ray D.T.C D.J.S C.P.T	Ven F.Day Ven Villa Villa Man Joe Owe Villa Villa Villa Drur Dav	ue ge Gre ge Gre ly Ova McAlee n Earle ge Gre ge Gre nmoyn	een leer Oval een een een een een oval			
1981/82 2001/02 2002/03 2012/13 ST GRADE 2012/13 ST GRADE Total 8 / 422 417 5 / 400 7 / 397 7 / 390 393 7 / 388 5 / 379 5 / 378 7 / 376 ST GRADE	5/18 & 4/33 8/46 & 5/21 8/57 & 2/22 3/40 & 7/78 5/16 & 5/25 E (TWO DAY) - BOWLIN 5/26 E (TWO DAY) - HIGHES Seas 2015 / 2012 / dec 1997 / dec 2015 / 2002 / dec 2007 / dec 2010 / 2022 / dec 2003 / E LIMITED OVERS - BA	vs. vs. vs. vs. vs. vs. s. vs. vs. liG - HAT TRI vs. T TEAM SCOON 16 13 98 16 16 03 08 11 23 04 TTING AGG	Bankstowr Western S Penrith Western S Randwick- ICKS Campbellto Deers 96 M 141.4 S 100 M 87 E 96 F 102.5 F 96 S 92 S 86.1 E 96 S	Deponent Manly Warrin Sydney Manly Warrin Blacktown Hawkesbury Fairfield-Live Sydney John Sydney Sydney Sydney Sydney Sydney Sydney St. George	ngah ngah erpool ersity	M.Ra D.T.C D.J.S C.P.T J.R.F	Ven Ven Ven Villa Villa Man Joe Owe Villa Drur Dav Villa	ge Gree ge Gree y Ova McAler n Earle ge Gre ge Gre mmoyn id Phil	een l eer Oval ee Oval een ee Oval lijps Sou	nth		
1981/82 2001/02 2002/03 2012/13 ST GRADE 2012/13 ST GRADE Total 8 / 422 417 5 / 400 7 / 397 7 / 390 393 7 / 388 5 / 379 5 / 378 7 / 376 ST GRADE Runs	5/18 & 4/33 8/46 & 5/21 8/57 & 2/22 3/40 & 7/78 5/16 & 5/25 E (TWO DAY) - BOWLIN 5/26 E (TWO DAY) - HIGHES Seas 2015 / 2012 / dec 2015 / dec 2015 / dec 2015 / 2002 / dec 2007 / dec 2010 / 2022 / dec 2003 / E LIMITED OVERS - BA	vs. vs. vs. vs. vs. vs. s. vs. vs. vs. liG - HAT TRI vs. T TEAM SCO on 16 13 98 16 16 03 08 11 23 04 TTING AGGI	Bankstowr Western S Penrith Western S Randwick- ICKS Campbellto DRE Overs C 96 M 141.4 S 100 M 87 E 96 S 96 S 92 S 86.1 E 96 S REGATE	Deponent Manly Warrin Blacktown Hawkesbury Fairfield-Live Bydney Sydney Sydney Lawkesbury Fairfield-Live Sydney St. George Inns N	ngah ngah erpool eersity burbs	M.Ray D.T.C D.J.S C.P.T J.R.F	Ven Ven Ven Villa Villa Man Joe Owe Villa Drur Dav Villa S/R	ge Gree ge Gree y Ova McAler n Earle ge Gre ge Gre mmoyn id Phil	een leer Oval eer Oval een ee Oval een lee Oval lijps Sou	oth 100s	4s 36	6s
1981/82 2001/02 2002/03 2012/13 ST GRADE 2012/13 ST GRADE Total 8 / 422 417 5 / 400 7 / 397 7 / 390 393 7 / 388 5 / 379 5 / 378 7 / 376 ST GRADE Runs 395	5/18 & 4/33 8/46 & 5/21 8/57 & 2/22 3/40 & 7/78 5/16 & 5/25 E (TWO DAY) - BOWLIN 5/26 E (TWO DAY) - HIGHES	vs. vs. vs. vs. vs. vs. s. vs. vs. vs. v	Bankstowr Western S Penrith Western S Randwick- ICKS Campbelltd DRE Overs C 96 M 141.4 S 100 M 87 E 96 F 102.5 F 96 S 92 S 86.1 E 96 S REGATE	Deponent Manly Warrin Blacktown Hawkesbury Fairfield-Live Bydney Manly Warrin Blacktown Hawkesbury Fairfield-Live Bydney Eastern Sub St. George	ngah ngah erpool eersity burbs	M.Ra; D.T.C D.J.S; C.P.T J.R.f	Ven F.Day Ven Villa Villa Man Joe Villa Villa Villa Villa Villa Villa Villa Villa S/R 83.51	ue ge Grege Grege Grege y Ova McAleten ge Grege Grege ge Grege Grege Grege Grege Grege	een I er Oval een een een een een een een een een ee	100s 2	36	5
1981/82 2001/02 2002/03 2012/13 IST GRADE 2012/13 IST GRADE Total 8 / 422 417 5 / 400 7 / 397 7 / 390 393 7 / 388 5 / 379 5 / 378 7 / 376 IST GRADE Runs 395 384	5/18 & 4/33 8/46 & 5/21 8/57 & 2/22 3/40 & 7/78 5/16 & 5/25 E (TWO DAY) - BOWLIN 5/26 E (TWO DAY) - HIGHES	VS. VS. VS. VS. VS. VS. T TEAM SCO DI 16 13 98 16 16 03 08 11 23 04 TTING AGG Season 2004 / 05 2006 / 07	Bankstowr Western S Penrith Western S Randwick- ICKS Campbellto Overs C 96 M 141.4 S 141.4 S 96 H 100.5 F 96 S 96 S 96 S 97 S 86.1 E 96 S 88.1 E 96 S	Deponent Manly Warrin Slacktown Hawkesbury Fairfield-Live Sydney Fastern Sub St. George Inns N: 7 2 7 11	ngah ngah erpool eersity burbs 10 HS 2 135* 1 149*	M.Ra; D.T.C D.J.S; C.P.T J.R.f Avge 79.00 64.00	y hristian tephen remain F.Day Ven Villa Villa Man Joe Owee Villa Villa Drur Dav Villa S/R 83.51 81.70	ue ge Grege Grege Grege y Ova McAleten ge Grege Grege ge Grege Grege Grege Grege Grege	een leer Oval eon eon een een een een een een eon een ee	100s 2 1	36 45	5 4
1981/82 2001/02 2002/03 2012/13 ST GRADE 2012/13 ST GRADE Total 8 / 422 417 5 / 400 7 / 397 7 / 390 393 7 / 388 5 / 379 5 / 378 7 / 376 ST GRADE Runs 395 384 349	5/18 & 4/33 8/46 & 5/21 8/57 & 2/22 3/40 & 7/78 5/16 & 5/25 E (TWO DAY) - BOWLIN 5/26 E (TWO DAY) - HIGHES Constant	vs. vs. vs. vs. vs. vs. vs. s. vs. vs. v	Bankstowr Western S Penrith Western S Randwick- ICKS Campbellto Overs 96 M 141.4 S 100 M 87 E 96 F 102.5 F 96 S 92 S 86.1 E 96 S 92 S REGATE Mts	Deponent Manly Warrin Blacktown Hawkesbury Fairfield-Live Bydney Manly Sydney Hawkesbury Fairfield-Live Sydney Live To Sydney To Sy	ngah ngah erpool eersity burbs 10 HS 2 135* 1 149* 1 120	M.Ra; D.T.C D.J.S; C.P.T J.R.f 79.00 64.00 87.25	Ventristian tephen remain F.Day Ven Villa Villa Man Joe Owe Villa Villa Drur Dav Villa S/R 83.51 81.70 ua	ue ge Grege Gre ge Gre McAlee n Earld ge Gre ge Gre nmoyn id <i>Phil</i>	een leer Oval e Oval een ee Oval dips Sou een 50s 1 2 2	100s 2 1 1	36 45 ua	5 4 ua
1981/82 2001/02 2002/03 2012/13 ST GRADE 2012/13 ST GRADE Total 8 / 422 417 5 / 400 7 / 397 7 / 390 393 7 / 388 5 / 379 5 / 378 7 / 376 ST GRADE Runs 395 384 349 325	5/18 & 4/33 8/46 & 5/21 8/57 & 2/22 3/40 & 7/78 5/16 & 5/25 E (TWO DAY) - BOWLIN 5/26 E (TWO DAY) - HIGHES	VS. VS. VS. VS. VS. VS. TEAM SCOON 16 13 98 16 16 03 08 11 23 04 TTING AGG Season 2004 / 05 2006 / 07 1994 / 95	Bankstowr Western S Penrith Western S Randwick-ICKS Campbellto Overs 96 141.4 5 100 M 87 96 96 S 86.1 96 S REGATE Mts 9 7	Deponent Manly Warrin Blacktown Hawkesbury Fairfield-Live Bydney Jastern Sub St. George Inns N 7 2 7 1 5 1 7 0	ngah ngah ngah erpool ersity burbs 135* 1 149* 1 120 0 79	M.Ra; D.T.C D.J.S; C.P.T J.R.f 400 64.00 87.25 46.43	Ventristian tephen remain F.Day Ven Villa Villa Man Joe Owe Villa Villa Drur Dav Villa S/R 83.51 81.70 ua 70.96	ue ge Gre ge Gre ge Gre n Earld ge Gre ge Gre ge Gre	een leer Oval eer Oval een lee Oval liips Sou een 50s 1 2 2 4	100s 2 1 1 0	36 45 ua 35	5 4 ua 1
1981/82 2001/02 2002/03 2012/13 ST GRADE 2012/13 ST GRADE Total 8 / 422 417 5 / 400 7 / 397 7 / 390 393 7 / 388 5 / 379 5 / 378 7 / 376 ST GRADE Runs 395 384 349	5/18 & 4/33 8/46 & 5/21 8/57 & 2/22 3/40 & 7/78 5/16 & 5/25 E (TWO DAY) - BOWLIN 5/26 E (TWO DAY) - HIGHES Constant	vs. vs. vs. vs. vs. vs. vs. s. vs. vs. v	Bankstowr Western S Penrith Western S Randwick- ICKS Campbellto DRE Overs C 96 M 141.4 S 100 M 87 E 96 F 102.5 F 96 S 92 S 86.1 E 96 S 92 S REGATE Mts	Deponent Manly Warrin Blacktown Hawkesbury Fairfield-Live Bydney Manly Warrin Blacktown Hawkesbury Fairfield-Live Bydney Inns N 7 2 7 1 5 1 7 0 7	ngah ngah erpool eersity burbs 10 HS 2 135* 1 149* 1 120	M.Ra; D.T.C D.J.S; C.P.T J.R.f 79.00 64.00 87.25	Ven villa Man Joe Owe Villa Villa Drur Dav Villa 83.51 81.70 ua 70.96 74.94	ue ge Gre ge Gre ge Gre n Earld ge Gre ge Gre ge Gre	een leer Oval e Oval een ee Oval dips Sou een 50s 1 2 2	100s 2 1 1	36 45 ua	5 4 ua
1981/82 2001/02 2002/03 2012/13 ST GRADE 2012/13 ST GRADE Total 8 / 422 417 5 / 400 7 / 397 7 / 390 393 7 / 388 5 / 379 5 / 378 7 / 376 ST GRADE Runs 395 384 349 325 302	5/18 & 4/33 8/46 & 5/21 8/57 & 2/22 3/40 & 7/78 5/16 & 5/25 E (TWO DAY) - BOWLIN 5/26 E (TWO DAY) - HIGHES C (1997) dec (2015) dec (2015) dec (2015) dec (2016) C (2002) dec (2007) dec (2010) C (2022) dec (2003) E LIMITED OVERS - BA Name C (Teed, Murray W C (Cooper, Tom L W Phelps, Matthew J Attenborough, Jack RM Dawson, David G	vs. vs. vs. vs. vs. vs. vs. vs. lG - HAT TRI vs. T TEAM SCO on 16 13 98 16 16 13 08 11 23 04 TTING AGG Season 2004 / 05 2006 / 07 1994 / 95 2022 / 23 2011 / 12	Bankstowr Western S Penrith Western S Randwick- ICKS Campbellto Deers 96 M 141.4 S 100 M 87 E 96 S 92 S 86.1 E 96 S REGATE Mts 9 7	Deponent Manly Warrin Sydney Manly Warrin Blacktown Hawkesbury Fairfield-Live Sydney Inns N 7 7 1 7 7 7 7 7 7 7 7 7 7	ngah ngah erpool ersity burbs 10 HS 2 135* 1 149* 1 120 0 79 3 102*	M.Ra; D.T.C D.J.S; C.P.T J.R.f 4000 64.00 87.25 46.43 75.50	Ven villa villa Drur Dav villa S/R 83.51 81.70 ua 70.96 74.94	ue ge Gre ge Gre y Ova McAlet n Earld ge Gre ge Gre ge Gre	een leer Oval eer Oval een een lee Oval liips Sou een 1 2 4 2	100s 2 1 0 1	36 45 ua 35 23	5 4 ua 1 0

ONOW CI	icket Club Annual Rep	0.1.2022.2020	'						Oldb I	ecoras & I	ор 100
280	Lang, Timothy E	2008 / 09	8 8	3 2	92*	46.6	7 80	.69 2	0	21	8
278	Dawson,David G	2017 / 18	4 4		126			.98 1	1	19	6
277	Clarence, Gregory W	2011 / 12	7 7		85*			.58 3	0	34	0
211	Clarence, Gregory W	2011/12	, ,	3	03	09.2	.5 /1	.50 5	U	34	U
1ST GRAD	E LIMITED OVERS - BA	TTING AVERAC	\$F								
	Name	Season	Mts	Inns N	10	HS R	uns	S/R 50	s 100s	4s	6s
Avge											
171.00	Gilkes,Matthew R	2019 / 20	2					40.16 0		20	4
158.00	Livingstone, Gregory R	1986 / 87	2	2			158	ua 0		18	1
153.00	Adams, Christopher J	2000 / 01	2	2				76.12 2	0	20	0
101.00	Dawson,David G	2014 / 15	4	4	2 1	08* 2	202 6	52.73 1	1	19	0
92.67	Dawson, David G	2017 / 18	4	4	1 '	126 2	278	78.98 1	1	19	6
87.67	Gilkes,Matthew R	2018 / 19	3	3	0 ′	137 2	263 1	06.91 0	2	30	4
87.25	Phelps,Matthew J	1994 / 95	5	5	1 '	120 3	349	ua 2	1	ua	ua
79.00	Creed, Murray W	2004 / 05	9					33.51 1		36	5
75.50	Dawson,David G	2011 / 12	7	7				74.94 2		23	0
75.00	Watson, Michael G	2001 / 02	5	5			300	ua 2		27	4
75.00	Watson, Michael G	2001702	3	5	1	100	500	ua 2	'	21	4
1ST GRAD	E LIMITED OVERS - HIG	HEST SCORE									
Score	Player Name	Season	Balls	Mins 4	ls 6s	Oppone	nt		Venue		
166*	•	2019 / 20	115		19 4					illips South	
	Gilkes,Matthew R									•	
149*	Cooper,Tom L W	2006 / 07	132		15 4				Hurstville		
137	Gilkes,Matthew R	2018 / 19	126		16 2		n Suburbs		Village G		
135*	Creed,Murray W	2004 / 05	143		10 3	St.Geor	_		Sutherlar		
127*	Livingstone, Gregory R	1986 / 87	ua	162	17 1	Petersh	am-Marric	kville	Petersha	m Oval	
126	Dawson, David G	2017 / 18	143	199	4 5	Norther	n District		Alan Dav	idson Oval	
123	Coots, Duncan	1992 / 93	ua	ua ı	ıa ua	Campbe	elltown		Village G	ireen	
120	Phelps,Matthew J	1994 / 95	ua		ıa ua				Ua		
118	Creed, Murray W	2008 / 09	128		7 2		Suburbs		Pratten F	Park	
114	Gowland, Mitchell	2007 / 08	127		I1 0	Sutherla			Village G		
	Johnana, Mittollell	_00, 700		.00		Junioni			v mage G	. 5511	
1ST GRAD	E LIMITED OVERS - BO	WLING AGGRE	GATE								
Wkts	Name	Season	Mts	Overs	Mdns	Runs	Avge	S/R	Econ	B/B	5wi
18	White, Declan O D	2022 / 23	7	54.3	4	258	14.33		4.73	5 - 32	2
18 16	·	2022 / 23 2004 / 05	9	54.3 78.2	4 10	258 273	1 4.33 17.06		4.73 3.49	5 - 32 4 - 22	0
	Day,James R F										
15	Salisbury,lan D K	2004 / 05	6	45.4	7	122	8.13	18.27	2.67	4 - 30	0
15	Day,James R	2007 / 08	6	44	2	207	13.80		4.70	4 - 7	0
14	Langford-Smith,David	2002 / 03	6	54.2	4	252	18.00		4.64	4 - 29	0
13	Reed,Michael T	2012 / 13	6	47.1	7	183	14.08	21.77	3.88	4 - 16	0
13	Lang,Timothy E	2005 / 06	7	65	13	223	17.15	30.00	3.43	5 - 26	1
13	Cox, Timothy D	2004 / 05	9	77.1	11	253	19.46	35.62	3.28	3 - 25	0
13	Talay,Louis A	2011 / 12	6	42.4	0	280	21.54	19.69	6.56	4 - 48	0
12	White, Declan O D	2015 / 16	4	38	3	155	12.92		4.08	5 - 54	1
12	Lang, Timothy E	2006 / 07	5	43	6	157	13.08		3.65	5 - 30	1
	Lang, minotify L	2000 / 01			U						
42	Poppott Joobuo M	2019 / 10	4		1						
12	Bennett, Joshua M	2018 / 19	4	34.2	1	161	13.42	17.67	4.69	4 - 57	0
12 12	Bennett, Joshua M Bennett, Joshua M	2018 / 19 2019 / 20	4 5		1 3			17.67			
12	Bennett,Joshua M	2019 / 20	5	34.2		161	13.42	17.67	4.69	4 - 57	0
12 1ST GRAD	Bennett, Joshua M E LIMITED OVERS - BO	2019 / 20 WLING AVERA	5 GE	34.2 40.2	3	161 215	13.42 17.92	17.67 20.17	4.69 5.33	4 - 57 4 - 30	0
12 1ST GRAD Avge	Bennett, Joshua M E LIMITED OVERS - BO Name	2019 / 20 WLING AVERA Season	5 GE Mts	34.2 40.2 Overs	3 Mdns	161 215 Wkts	13.42 17.92 Runs	17.67 20.17 S/R	4.69 5.33 Econ	4 - 57 4 - 30	0 0 5wi
12 1ST GRAD Avge 7.00	Bennett, Joshua M E LIMITED OVERS - BO Name Salisbury, lan D K	2019 / 20 WLING AVERA Season 1998 / 99	5 GE Mts 3	34.2 40.2 Overs 26	3 Mdns 5	161 215 Wkts 9	13.42 17.92 Runs 63	17.67 20.17 S/R 17.33	4.69 5.33 Econ 2.42	4 - 57 4 - 30 B/B 5 - 19	0 0 5wi
12 1ST GRAD Avge 7.00 7.22	Bennett, Joshua M E LIMITED OVERS - BO Name Salisbury, Ian D K Salisbury, Ian D K	2019 / 20 WLING AVERA Season 1998 / 99 1999 / 00	5 GE Mts 3 3	34.2 40.2 Overs 26 27.4	3 Mdns 5 5	161 215 Wkts 9 9	13.42 17.92 Runs 63 65	17.67 20.17 S/R 17.33 18.44	4.69 5.33 Econ 2.42 2.35	4 - 57 4 - 30 B/B 5 - 19 5 - 17	0 0 5wi 1 1
12 1ST GRAD Avge 7.00 7.22 8.13	Bennett, Joshua M E LIMITED OVERS - BO Name Salisbury, lan D K Salisbury, lan D K Salisbury, lan D K	2019 / 20 WLING AVERA Season 1998 / 99 1999 / 00 2004 / 05	5 GE Mts 3 3 6	34.2 40.2 Overs 26 27.4 45.4	3 Mdns 5 5 7	161 215 Wkts 9 9	13.42 17.92 Runs 63 65 122	17.67 20.17 S/R 17.33 18.44 18.27	4.69 5.33 Econ 2.42 2.35 2.67	4 - 57 4 - 30 B/B 5 - 19 5 - 17 4 - 30	0 0 5wi 1 1 0
12 1ST GRAD Avge 7.00 7.22 8.13 10.88	Bennett, Joshua M E LIMITED OVERS - BO Name Salisbury, Ian D K Salisbury, Ian D K Salisbury, Ian D K Salisbury, Ian D K Dixon, James S	2019 / 20 WLING AVERA Season 1998 / 99 1999 / 00 2004 / 05 1994 / 95	5 GE Mts 3 3 6 5	34.2 40.2 Overs 26 27.4 45.4 29	3 Mdns 5 5 7 7	161 215 Wkts 9 9 15 8	13.42 17.92 Runs 63 65 122 87	17.67 20.17 S/R 17.33 18.44 18.27 21.75	4.69 5.33 Econ 2.42 2.35 2.67 3.00	4 - 57 4 - 30 B/B 5 - 19 5 - 17 4 - 30 3 - 19	0 0 5wi 1 1 0 0
12 1ST GRAD Avge 7.00 7.22 8.13 10.88 11.30	Bennett, Joshua M E LIMITED OVERS - BO Name Salisbury, lan D K Salisbury, lan D K Salisbury, lan D K	2019 / 20 WLING AVERA Season 1998 / 99 1999 / 00 2004 / 05	5 GE Mts 3 3 6	34.2 40.2 Overs 26 27.4 45.4 29 23	5 5 7 7 3	161 215 Wkts 9 9	13.42 17.92 Runs 63 65 122 87 113	17.67 20.17 S/R 17.33 18.44 18.27	4.69 5.33 Econ 2.42 2.35 2.67	4 - 57 4 - 30 B/B 5 - 19 5 - 17 4 - 30 3 - 19 5 - 32	0 0 5wi 1 1 0 0
12 1ST GRAD Avge 7.00 7.22 8.13 10.88	Bennett, Joshua M E LIMITED OVERS - BO Name Salisbury, Ian D K Salisbury, Ian D K Salisbury, Ian D K Salisbury, Ian D K Dixon, James S	2019 / 20 WLING AVERA Season 1998 / 99 1999 / 00 2004 / 05 1994 / 95	5 GE Mts 3 3 6 5	34.2 40.2 Overs 26 27.4 45.4 29	3 Mdns 5 5 7 7	161 215 Wkts 9 9 15 8	13.42 17.92 Runs 63 65 122 87	17.67 20.17 S/R 17.33 18.44 18.27 21.75	4.69 5.33 Econ 2.42 2.35 2.67 3.00	4 - 57 4 - 30 B/B 5 - 19 5 - 17 4 - 30 3 - 19	0 0 5wi 1 1 0 0
12 1ST GRAD Avge 7.00 7.22 8.13 10.88 11.30	Bennett, Joshua M E LIMITED OVERS - BO Name Salisbury, Ian D K Salisbury, Ian D K Salisbury, Ian D K Dixon, James S Pym, Richard E	2019 / 20 WLING AVERA Season 1998 / 99 1999 / 00 2004 / 05 1994 / 95 1975 / 76	5 GE Mts 3 3 6 5 4	34.2 40.2 Overs 26 27.4 45.4 29 23	5 5 7 7 3	161 215 Wkts 9 9 15 8 10	13.42 17.92 Runs 63 65 122 87 113	17.67 20.17 S/R 17.33 18.44 18.27 21.75 18.40	4.69 5.33 Econ 2.42 2.35 2.67 3.00 4.91	4 - 57 4 - 30 B/B 5 - 19 5 - 17 4 - 30 3 - 19 5 - 32	0 0 5wi 1 1 0 0
12 1ST GRAD Avge 7.00 7.22 8.13 10.88 11.30 11.38	Bennett, Joshua M E LIMITED OVERS - BO Name Salisbury, lan D K Salisbury, lan D K Salisbury, lan D K Dixon, James S Pym, Richard E Salisbury, lan D K	2019 / 20 WLING AVERA Season 1998 / 99 1999 / 00 2004 / 05 1994 / 95 1975 / 76 1997 / 98	5 GE Mts 3 6 5 4 4	34.2 40.2 Overs 26 27.4 45.4 29 23 34	3 Mdns 5 5 7 7 7 3 6	161 215 Wkts 9 9 15 8 10 8	13.42 17.92 Runs 63 65 122 87 113 91	17.67 20.17 S/R 17.33 18.44 18.27 21.75 18.40 25.50	4.69 5.33 Econ 2.42 2.35 2.67 3.00 4.91 2.68	4 - 57 4 - 30 B/B 5 - 19 5 - 17 4 - 30 3 - 19 5 - 32 2 - 14	0 0 1 1 0 0 1
12 1ST GRAD Avge 7.00 7.22 8.13 10.88 11.30 11.38 11.64	Bennett, Joshua M E LIMITED OVERS - BO Name Salisbury, lan D K Salisbury, lan D K Salisbury, lan D K Dixon, James S Pym, Richard E Salisbury, lan D K van der Gugten, Timm	2019 / 20 WLING AVERA Season 1998 / 99 1999 / 00 2004 / 05 1994 / 95 1975 / 76 1997 / 98 2008 / 09	5 Mts 3 3 6 5 4 4 5	34.2 40.2 Overs 26 27.4 45.4 29 23 34 33.2	3 Mdns 5 7 7 3 6 2	161 215 Wkts 9 9 15 8 10 8 11	13.42 17.92 Runs 63 65 122 87 113 91 128	17.67 20.17 S/R 17.33 18.44 18.27 21.75 18.40 25.50 18.18	4.69 5.33 Econ 2.42 2.35 2.67 3.00 4.91 2.68 3.84	4 - 57 4 - 30 B/B 5 - 19 5 - 17 4 - 30 3 - 19 5 - 32 2 - 14 5 - 21	0 0 1 1 0 0 1 0
12 1ST GRAD Avge 7.00 7.22 8.13 10.88 11.30 11.38 11.64 11.78 11.89	Bennett, Joshua M E LIMITED OVERS - BO Name Salisbury, Ian D K Salisbury, Ian D K Salisbury, Ian D K Dixon, James S Pym, Richard E Salisbury, Ian D K van der Gugten, Timm Banham, Richard W Horley, Jonathon	2019 / 20 WLING AVERA Season 1998 / 99 1999 / 00 2004 / 05 1994 / 95 1975 / 76 1997 / 98 2008 / 09 2012 / 13 1992 / 93	5 GE Mts 3 3 6 5 4 4 5 5 3	34.2 40.2 Overs 26 27.4 45.4 29 23 34 33.2 39.2 27	3 Mdns 5 5 7 7 3 6 2 6 2	161 215 Wkts 9 9 15 8 10 8 11 9 9	13.42 17.92 Runs 63 65 122 87 113 91 128 106 107	17.67 20.17 S/R 17.33 18.44 18.27 21.75 18.40 25.50 18.18 26.22 18.00	4.69 5.33 Econ 2.42 2.35 2.67 3.00 4.91 2.68 3.84 2.69 3.96	4 - 57 4 - 30 B/B 5 - 19 5 - 17 4 - 30 3 - 19 5 - 32 2 - 14 5 - 21 4 - 12 6 - 37	0 0 5wi 1 1 0 0 1 0 1
12 1ST GRAD Avge 7.00 7.22 8.13 10.88 11.30 11.38 11.64 11.78	Bennett, Joshua M E LIMITED OVERS - BO Name Salisbury, Ian D K Salisbury, Ian D K Salisbury, Ian D K Dixon, James S Pym, Richard E Salisbury, Ian D K van der Gugten, Timm Banham, Richard W	2019 / 20 WLING AVERA Season 1998 / 99 1999 / 00 2004 / 05 1994 / 95 1975 / 76 1997 / 98 2008 / 09 2012 / 13	5 Mts 3 3 6 5 4 4 5 5	34.2 40.2 Overs 26 27.4 45.4 29 23 34 33.2 39.2	3 Mdns 5 5 7 7 3 6 2 6	161 215 Wkts 9 9 15 8 10 8 11 9	13.42 17.92 Runs 63 65 122 87 113 91 128 106	17.67 20.17 S/R 17.33 18.44 18.27 21.75 18.40 25.50 18.18 26.22	4.69 5.33 Econ 2.42 2.35 2.67 3.00 4.91 2.68 3.84 2.69	4-57 4-30 B/B 5-19 5-17 4-30 3-19 5-32 2-14 5-21 4-12	0 0 1 1 0 0 1 0 1 0
12 Avge 7.00 7.22 8.13 10.88 11.30 11.38 11.64 11.78 11.89 11.91	Bennett, Joshua M E LIMITED OVERS - BO Name Salisbury, Ian D K Salisbury, Ian D K Salisbury, Ian D K Dixon, James S Pym, Richard E Salisbury, Ian D K van der Gugten, Timm Banham, Richard W Horley, Jonathon	2019 / 20 WLING AVERA Season 1998 / 99 1999 / 00 2004 / 05 1994 / 95 1975 / 76 1997 / 98 2008 / 09 2012 / 13 1992 / 93 2012 / 13	5 GE Mts 3 3 6 5 4 4 5 5 3	34.2 40.2 Overs 26 27.4 45.4 29 23 34 33.2 39.2 27	3 Mdns 5 5 7 7 3 6 2 6 2	161 215 Wkts 9 9 15 8 10 8 11 9 9	13.42 17.92 Runs 63 65 122 87 113 91 128 106 107	17.67 20.17 S/R 17.33 18.44 18.27 21.75 18.40 25.50 18.18 26.22 18.00	4.69 5.33 Econ 2.42 2.35 2.67 3.00 4.91 2.68 3.84 2.69 3.96	4 - 57 4 - 30 B/B 5 - 19 5 - 17 4 - 30 3 - 19 5 - 32 2 - 14 5 - 21 4 - 12 6 - 37	0 0 1 1 0 0 1 0 1 0
12 Avge 7.00 7.22 8.13 10.88 11.30 11.38 11.64 11.78 11.89 11.91	Bennett, Joshua M E LIMITED OVERS - BO Name Salisbury, Ian D K Salisbury, Ian D K Salisbury, Ian D K Dixon, James S Pym, Richard E Salisbury, Ian D K van der Gugten, Timm Banham, Richard W Horley, Jonathon Day, James R F	2019 / 20 WLING AVERA Season 1998 / 99 1999 / 00 2004 / 05 1994 / 95 1975 / 76 1997 / 98 2008 / 09 2012 / 13 1992 / 93 2012 / 13 ST BOWLING	5 GE Mts 3 3 6 5 4 4 5 5 3	34.2 40.2 Overs 26 27.4 45.4 29 23 34 33.2 39.2 27	3 Mdns 5 5 7 7 3 6 2 6 2	161 215 Wkts 9 9 15 8 10 8 11 9 9 11	13.42 17.92 Runs 63 65 122 87 113 91 128 106 107	17.67 20.17 S/R 17.33 18.44 18.27 21.75 18.40 25.50 18.18 26.22 18.00	4.69 5.33 Econ 2.42 2.35 2.67 3.00 4.91 2.68 3.84 2.69 3.96	4 - 57 4 - 30 B/B 5 - 19 5 - 17 4 - 30 3 - 19 5 - 32 2 - 14 5 - 21 4 - 12 6 - 37	0 0 1 1 0 0 1 0 1 0
12 1ST GRAD Avge 7.00 7.22 8.13 10.88 11.30 11.38 11.64 11.78 11.89 11.91 1ST GRAD Figures	Bennett, Joshua M E LIMITED OVERS - BO Name Salisbury, Ian D K Salisbury, Ian D K Salisbury, Ian D K Dixon, James S Pym, Richard E Salisbury, Ian D K van der Gugten, Timm Banham, Richard W Horley, Jonathon Day, James R F E LIMITED OVERS - BES Name	2019 / 20 WLING AVERA Season 1998 / 99 1999 / 00 2004 / 05 1994 / 95 1975 / 76 1997 / 98 2008 / 09 2012 / 13 1992 / 93 2012 / 13 ST BOWLING	5 Mts 3 3 6 5 4 4 5 5 3 6 Season	34.2 40.2 Overs 26 27.4 45.4 29 23 34 33.2 39.2 27 42 Overs	3 Mdns 5 5 7 7 7 3 6 2 6 2 7	161 215 Wkts 9 9 15 8 10 8 11 9 9 11	13.42 17.92 Runs 63 65 122 87 113 91 128 106 107	17.67 20.17 S/R 17.33 18.44 18.27 21.75 18.40 25.50 18.18 26.22 18.00	4.69 5.33 Econ 2.42 2.35 2.67 3.00 4.91 2.68 3.84 2.69 3.96 3.12	4 - 57 4 - 30 B/B 5 - 19 5 - 17 4 - 30 3 - 19 5 - 32 2 - 14 5 - 21 4 - 12 6 - 37 4 - 56	0 0 1 1 0 0 1 0 1 0
12 1ST GRAD Avge 7.00 7.22 8.13 10.88 11.30 11.38 11.64 11.78 11.89 11.91 1ST GRAD Figures 6 / 37	Bennett, Joshua M E LIMITED OVERS - BO Name Salisbury, Ian D K Salisbury, Ian D K Salisbury, Ian D K Dixon, James S Pym, Richard E Salisbury, Ian D K van der Gugten, Timm Banham, Richard W Horley, Jonathon Day, James R F E LIMITED OVERS - BES Name Horley, Jonathon	2019 / 20 WLING AVERA Season 1998 / 99 1999 / 00 2004 / 05 1994 / 95 1975 / 76 1997 / 98 2008 / 09 2012 / 13 1992 / 93 2012 / 13 ST BOWLING	5 GE Mts 3 3 6 5 4 4 5 5 3 6 Season 1992 / 93	34.2 40.2 Overs 26 27.4 45.4 29 23 34 33.2 39.2 27 42 Overs	3 Mdns 5 5 7 7 3 6 2 6 2 7 Oppo	161 215 Wkts 9 9 15 8 10 8 11 9 9 11	13.42 17.92 Runs 63 65 122 87 113 91 128 106 107	17.67 20.17 S/R 17.33 18.44 18.27 21.75 18.40 25.50 18.18 26.22 18.00	4.69 5.33 Econ 2.42 2.35 2.67 3.00 4.91 2.68 3.84 2.69 3.96 3.12 Venue Village Gr	4 - 57 4 - 30 B/B 5 - 19 5 - 17 4 - 30 3 - 19 5 - 32 2 - 14 5 - 21 4 - 12 6 - 37 4 - 56	0 0 1 1 0 0 1 0 1 0
12 1ST GRAD Avge 7.00 7.22 8.13 10.88 11.30 11.38 11.64 11.78 11.89 11.91 1ST GRAD Figures 6/37 5/17	Bennett, Joshua M E LIMITED OVERS - BO Name Salisbury, Ian D K Salisbury, Ian D K Salisbury, Ian D K Dixon, James S Pym, Richard E Salisbury, Ian D K van der Gugten, Timm Banham, Richard W Horley, Jonathon Day, James R F E LIMITED OVERS - BES Name Horley, Jonathon Salisbury, Ian D K	2019 / 20 WLING AVERA Season 1998 / 99 1999 / 00 2004 / 05 1994 / 95 1975 / 76 1997 / 98 2008 / 09 2012 / 13 1992 / 93 2012 / 13 ST BOWLING	5 GE Mts 3 3 6 5 4 4 5 5 6 Season 1992 / 93 1999 / 00	34.2 40.2 Overs 26 27.4 45.4 29 23 34 33.2 39.2 27 42 Overs 10 10	3 Mdns 5 5 7 7 3 6 2 6 2 7 Oppo Camp	161 215 Wkts 9 9 15 8 10 8 11 9 9 11	13.42 17.92 Runs 63 65 122 87 113 91 128 106 107	17.67 20.17 S/R 17.33 18.44 18.27 21.75 18.40 25.50 18.18 26.22 18.00	4.69 5.33 Econ 2.42 2.35 2.67 3.00 4.91 2.68 3.84 2.69 3.96 3.12 Venue Village Gr Chatswood	4 - 57 4 - 30 B/B 5 - 19 5 - 17 4 - 30 3 - 19 5 - 32 2 - 14 5 - 21 4 - 12 6 - 37 4 - 56	0 0 1 1 0 0 1 0 1 0
12 1ST GRAD Avge 7.00 7.22 8.13 10.88 11.30 11.38 11.64 11.78 11.89 11.91 1ST GRAD Figures 6/37 5/17 5/19	Bennett, Joshua M E LIMITED OVERS - BO Name Salisbury, Ian D K Salisbury, Ian D K Salisbury, Ian D K Dixon, James S Pym, Richard E Salisbury, Ian D K van der Gugten, Timm Banham, Richard W Horley, Jonathon Day, James R F E LIMITED OVERS - BE Name Horley, Jonathon Salisbury, Ian D K Salisbury, Ian D K	2019 / 20 WLING AVERA Season 1998 / 99 1999 / 00 2004 / 05 1994 / 95 1975 / 76 1997 / 98 2008 / 09 2012 / 13 1992 / 93 2012 / 13 ST BOWLING	5 GE Mts 3 3 6 5 4 4 5 5 5 3 6 Season 1992 / 93 1999 / 00 1998 / 99	34.2 40.2 Overs 26 27.4 45.4 29 23 34 33.2 39.2 27 42 Overs 10 10 6	3 Mdns 5 5 7 7 3 6 2 6 2 7 Oppo Camp Gordo Banks	161 215 Wkts 9 9 15 8 10 8 11 9 9 11	13.42 17.92 Runs 63 65 122 87 113 91 128 106 107 131	17.67 20.17 S/R 17.33 18.44 18.27 21.75 18.40 25.50 18.18 26.22 18.00	4.69 5.33 Econ 2.42 2.35 2.67 3.00 4.91 2.68 3.84 2.69 3.96 3.12 Venue Village Gr Chatswood Bankstow	4 - 57 4 - 30 B/B 5 - 19 5 - 17 4 - 30 3 - 19 5 - 32 2 - 14 5 - 21 4 - 12 6 - 37 4 - 56	0 0 1 1 0 0 1 0 1 0
12 1ST GRAD Avge 7.00 7.22 8.13 10.88 11.30 11.38 11.64 11.78 11.91 1ST GRAD Figures 6/37 5/17 5/19 5/21	Bennett, Joshua M E LIMITED OVERS - BO Name Salisbury, Ian D K Salisbury, Ian D K Salisbury, Ian D K Dixon, James S Pym, Richard E Salisbury, Ian D K van der Gugten, Timm Banham, Richard W Horley, Jonathon Day, James R F E LIMITED OVERS - BES Name Horley, Jonathon Salisbury, Ian D K Salisbury, Ian D K Salisbury, Ian D K Van der Gugten, Timm	2019 / 20 WLING AVERA Season 1998 / 99 1999 / 00 2004 / 05 1994 / 95 1975 / 76 1997 / 98 2008 / 09 2012 / 13 1992 / 93 2012 / 13 ST BOWLING	5 GE Mts 3 3 6 5 4 4 5 5 3 6 Season 1992 / 93 1999 / 00 1998 / 99 2008 / 09	34.2 40.2 Overs 26 27.4 45.4 29 23 34 33.2 39.2 27 42 Overs 10 6 8	3 Mdns 5 7 7 3 6 2 6 2 7 Oppo Camp Gordc Banks Weste	161 215 Wkts 9 9 15 8 10 8 11 9 11 belitown	13.42 17.92 Runs 63 65 122 87 113 91 128 106 107 131	17.67 20.17 S/R 17.33 18.44 18.27 21.75 18.40 25.50 18.18 26.22 18.00	4.69 5.33 Econ 2.42 2.35 2.67 3.00 4.91 2.68 3.84 2.69 3.96 3.12 Venue Village Gr Chatswood Bankstow Pratten Pa	4 - 57 4 - 30 B/B 5 - 19 5 - 17 4 - 30 3 - 19 5 - 32 2 - 14 5 - 21 4 - 12 6 - 37 4 - 56	0 0 1 1 0 0 1 0 1 0
12 1ST GRAD Avge 7.00 7.22 8.13 10.88 11.30 11.38 11.64 11.78 11.89 11.91 1ST GRAD Figures 6/37 5/17 5/19 5/21 5/26	Bennett, Joshua M E LIMITED OVERS - BO Name Salisbury, Ian D K Salisbury, Ian D K Salisbury, Ian D K Dixon, James S Pym, Richard E Salisbury, Ian D K van der Gugten, Timm Banham, Richard W Horley, Jonathon Day, James R F E LIMITED OVERS - BES Name Horley, Jonathon Salisbury, Ian D K Salisbury, Ian D K van der Gugten, Timm Lang, Timothy E	2019 / 20 WLING AVERA Season 1998 / 99 1999 / 00 2004 / 05 1994 / 95 1975 / 76 1997 / 98 2008 / 09 2012 / 13 1992 / 93 2012 / 13 ST BOWLING	5 GE Mts 3 3 6 5 4 4 5 5 3 6 Season 1992 / 93 1999 / 00 1998 / 99 2008 / 09 2005 / 06	34.2 40.2 Overs 26 27.4 45.4 29 23 34 33.2 39.2 27 42 Overs 10 10 6 8 9	3 Mdns 5 5 7 7 3 6 2 6 2 7 Oppo Camp Gordo Banks Weste North	161 215 Wkts 9 9 15 8 10 8 11 9 11 hent belitown on em Suburbs Sydney	13.42 17.92 Runs 63 65 122 87 113 91 128 106 107 131	17.67 20.17 S/R 17.33 18.44 18.27 21.75 18.40 25.50 18.18 26.22 18.00	4.69 5.33 Econ 2.42 2.35 2.67 3.00 4.91 2.68 3.84 2.69 3.96 3.12 Venue Village Gr Chatswoo Bankstow Pratten Pi Village Gr	4 - 57 4 - 30 B/B 5 - 19 5 - 17 4 - 30 3 - 19 5 - 32 2 - 14 5 - 21 4 - 12 6 - 37 4 - 56	0 0 1 1 0 0 1 0 1 0
12 1ST GRAD Avge 7.00 7.22 8.13 10.88 11.30 11.38 11.64 11.78 11.89 11.91 1ST GRAD Figures 6 / 37 5 / 17 5 / 19 5 / 21 5 / 26 5 / 26	Bennett, Joshua M E LIMITED OVERS - BO Name Salisbury, Ian D K Salisbury, Ian D K Salisbury, Ian D K Salisbury, Ian D K Dixon, James S Pym, Richard E Salisbury, Ian D K van der Gugten, Timm Banham, Richard W Horley, Jonathon Day, James R F E LIMITED OVERS - BES Name Horley, Jonathon Salisbury, Ian D K Salisbury, Ian D K van der Gugten, Timm Lang, Timothy E Connolly, Joshua J	2019 / 20 WLING AVERA Season 1998 / 99 1999 / 00 2004 / 05 1994 / 95 1975 / 76 1997 / 98 2008 / 09 2012 / 13 1992 / 93 2012 / 13 ST BOWLING	5 GE Mts 3 6 5 4 4 5 5 3 6 Season 1992 / 93 1999 / 00 1998 / 99 2008 / 09 2005 / 06 2014 / 15	34.2 40.2 Overs 26 27.4 45.4 29 23 34 33.2 39.2 27 42 Overs 10 10 6 8 9 10	Mdns 5 5 7 7 3 6 2 6 2 7 Oppo Camp Gordc Banks Weste North Camp	161 215 Wkts 9 9 15 8 10 8 11 9 11 nent belitown in trown ern Suburbs Sydney belitown-C	13.42 17.92 Runs 63 65 122 87 113 91 128 106 107 131	17.67 20.17 S/R 17.33 18.44 18.27 21.75 18.40 25.50 18.18 26.22 18.00	4.69 5.33 Econ 2.42 2.35 2.67 3.00 4.91 2.68 3.84 2.69 3.96 3.12 Venue Village Gr Chatswood Bankstow Pratten Pr Village Gr Raby 1	4 - 57 4 - 30 B/B 5 - 19 5 - 17 4 - 30 3 - 19 5 - 32 2 - 14 5 - 21 4 - 12 6 - 37 4 - 56	0 0 1 1 0 0 1 0 1 0
12 1ST GRAD Avge 7.00 7.22 8.13 10.88 11.30 11.38 11.64 11.78 11.89 11.91 1ST GRAD Figures 6 / 37 5 / 17 5 / 19 5 / 26 5 / 26 5 / 30	Bennett, Joshua M E LIMITED OVERS - BO Name Salisbury, Ian D K Salisbury, Ian D K Salisbury, Ian D K Dixon, James S Pym, Richard E Salisbury, Ian D K van der Gugten, Timm Banham, Richard W Horley, Jonathon Day, James R F E LIMITED OVERS - BE: Name Horley, Jonathon Salisbury, Ian D K Salisbury, Ian D K van der Gugten, Timm Lang, Timothy E Connolly, Joshua J Lang, Timothy E	2019 / 20 WLING AVERA Season 1998 / 99 1999 / 00 2004 / 05 1994 / 95 1975 / 76 1997 / 98 2008 / 09 2012 / 13 1992 / 93 2012 / 13 ST BOWLING	5 GE Mts 3 3 6 5 4 4 5 5 5 3 6 Season 1992 / 93 1999 / 00 1998 / 99 2005 / 06 2014 / 15 2006 / 07	34.2 40.2 Overs 26 27.4 45.4 29 23 34 33.2 39.2 27 42 Overs 10 6 8 9 10 10	Mdns 5 5 7 7 3 6 2 6 2 7 Oppo Camp Gordo Banks Weste North Camp	161 215 Wkts 9 9 15 8 10 8 11 9 9 11 ment belltown in ctown cto	13.42 17.92 Runs 63 65 122 87 113 91 128 106 107 131	17.67 20.17 S/R 17.33 18.44 18.27 21.75 18.40 25.50 18.18 26.22 18.00	4.69 5.33 Econ 2.42 2.35 2.67 3.00 4.91 2.68 3.84 2.69 3.96 3.12 Venue Village Gr Chatswood Bankstow Pratten Par Raby 1 Pratten Par	4 - 57 4 - 30 B/B 5 - 19 5 - 17 4 - 30 3 - 19 5 - 32 2 - 14 5 - 21 4 - 12 6 - 37 4 - 56 reen d Oval n Oval ark reen ark	0 0 1 1 0 0 1 0 1 0
12 1ST GRAD Avge 7.00 7.22 8.13 10.88 11.30 11.38 11.64 11.78 11.89 11.91 1ST GRAD Figures 6/37 5/17 5/19 5/21 5/26 5/26 5/30 5/32	Bennett, Joshua M E LIMITED OVERS - BO Name Salisbury, Ian D K Salisbury, Ian D K Salisbury, Ian D K Dixon, James S Pym, Richard E Salisbury, Ian D K van der Gugten, Timm Banham, Richard W Horley, Jonathon Day, James R F E LIMITED OVERS - BES Name Horley, Jonathon Salisbury, Ian D K Salisbury, Ian D K Van der Gugten, Timm Lang, Timothy E Connolly, Joshua J Lang, Timothy E Pym, Richard E	2019 / 20 WLING AVERA Season 1998 / 99 1999 / 00 2004 / 05 1994 / 95 1975 / 76 1997 / 98 2008 / 09 2012 / 13 1992 / 93 2012 / 13 ST BOWLING	5 GE Mts 3 3 6 5 4 4 5 5 5 3 6 Season 1992 / 93 1999 / 00 1998 / 99 2008 / 09 2005 / 06 2014 / 15 2006 / 07 1975 / 76	34.2 40.2 Overs 26 27.4 45.4 29 23 34 33.2 39.2 27 42 Overs 10 6 8 9 10 10 8	Mdns 5 5 7 7 3 6 2 6 2 7 Oppo Camp Gordo Banks Weste North Camp Weste Peters	161 215 Wkts 9 9 15 8 10 8 11 9 9 11 ment belitown belitown belitown ben Suburbs Sydney belitown-Cern Suburbs scham-Marri	13.42 17.92 Runs 63 65 122 87 113 91 128 106 107 131	17.67 20.17 S/R 17.33 18.44 18.27 21.75 18.40 25.50 18.18 26.22 18.00	4.69 5.33 Econ 2.42 2.35 2.67 3.00 4.91 2.68 3.84 2.69 3.96 3.12 Venue Village Gr Chatswood Bankstow Pratten Povillage Gr Raby 1 Pratten Povillage Gr	4 - 57 4 - 30 B/B 5 - 19 5 - 17 4 - 30 3 - 19 5 - 32 2 - 14 5 - 21 4 - 12 6 - 37 4 - 56	0 0 0 5wi 1 1 0 0 1 0 1 0 1 0 0
12 1ST GRAD Avge 7.00 7.22 8.13 10.88 11.30 11.38 11.64 11.78 11.89 11.91 1ST GRAD Figures 6/37 5/17 5/19 5/26 5/26 5/30 5/32 5/32	Bennett, Joshua M E LIMITED OVERS - BO Name Salisbury, lan D K Salisbury, lan D K Salisbury, lan D K Dixon, James S Pym, Richard E Salisbury, lan D K van der Gugten, Timm Banham, Richard W Horley, Jonathon Day, James R F E LIMITED OVERS - BES Name Horley, Jonathon Salisbury, lan D K van der Gugten, Timm Lang, Timothy E Connolly, Joshua J Lang, Timothy E Pym, Richard E White, Declan O D	2019 / 20 WLING AVERA Season 1998 / 99 1999 / 00 2004 / 05 1994 / 95 1975 / 76 1997 / 98 2008 / 09 2012 / 13 1992 / 93 2012 / 13 ST BOWLING	5 GE Mts 3 6 5 4 4 5 5 3 6 Season 1992 / 93 1999 / 00 1998 / 99 2008 / 09 2005 / 06 2014 / 15 2006 / 07 1975 / 76 2022 / 23	34.2 40.2 Overs 26 27.4 45.4 29 23 34 33.2 39.2 27 42 Overs 10 6 8 9 10 10 8 10 10 8	Mdns 5 5 7 7 7 3 6 2 6 2 7 Oppo Camp Gordo Banks Weste North Camp Weste Peters	Wkts 9 9 15 8 10 8 11 9 9 11 nent belitown on Stown ern Suburbs Sydney belitown-C ern Suburbs sham-Marri matta	13.42 17.92 Runs 63 65 122 87 113 91 128 106 107 131	17.67 20.17 S/R 17.33 18.44 18.27 21.75 18.40 25.50 18.18 26.22 18.00	4.69 5.33 Econ 2.42 2.35 2.67 3.00 4.91 2.68 3.84 2.69 3.96 3.12 Venue Village Gr Chatswood Bankstow Pratten Pavillage Gr Raby 1 Pratten Pavillage Gr Povid Ph	4 - 57 4 - 30 B/B 5 - 19 5 - 17 4 - 30 3 - 19 5 - 32 2 - 14 5 - 21 4 - 12 6 - 37 4 - 56	0 0 0 5wi 1 1 0 0 1 0 1 0 1 0 0
12 1ST GRAD Avge 7.00 7.22 8.13 10.88 11.30 11.38 11.64 11.78 11.91 1ST GRAD Figures 6/37 5/17 5/19 5/21 5/26 5/26 5/30 5/32 5/32 5/32	Bennett, Joshua M E LIMITED OVERS - BO Name Salisbury, Ian D K Salisbury, Ian D K Salisbury, Ian D K Dixon, James S Pym, Richard E Salisbury, Ian D K van der Gugten, Timm Banham, Richard W Horley, Jonathon Day, James R F E LIMITED OVERS - BES Name Horley, Jonathon Salisbury, Ian D K van der Gugten, Timm Lang, Timothy E Connolly, Joshua J Lang, Timothy E Pym, Richard E White, Declan O D White, Declan O D	2019 / 20 WLING AVERA Season 1998 / 99 1999 / 00 2004 / 05 1994 / 95 1975 / 76 1997 / 98 2008 / 09 2012 / 13 1992 / 93 2012 / 13 ST BOWLING	5 GE Mts 3 3 6 5 4 4 5 5 5 3 6 Season 1992 / 93 1999 / 00 1998 / 99 2008 / 09 2005 / 06 2014 / 15 2006 / 07 1975 / 76 2022 / 23 2022 / 23	34.2 40.2 Overs 26 27.4 45.4 29 23 34 33.2 39.2 27 42 Overs 10 10 6 8 9 10 10 8 10 9.3	Mdns 5 5 7 7 3 6 2 6 2 7 Oppo Camp Gordc Banks Weste North Camp Wester Peters Parra Sydne	Wkts 9 9 15 8 10 8 11 9 11 nent belitown on stown em Suburbs Sydney belitown-C sham-Marri matta ey Univers	13.42 17.92 Runs 63 65 122 87 113 91 128 106 107 131	17.67 20.17 S/R 17.33 18.44 18.27 21.75 18.40 25.50 18.18 26.22 18.00	4.69 5.33 Econ 2.42 2.35 2.67 3.00 4.91 2.68 3.84 2.69 3.12 Venue Village Gr Chatswoo Bankstow Pratten Pavil Pavil Protection Pro	4 - 57 4 - 30 B/B 5 - 19 5 - 17 4 - 30 3 - 19 5 - 32 2 - 14 5 - 21 4 - 12 6 - 37 4 - 56 Teen and Oval n Oval ark reen ark reen ark reen ark reen ark	0 0 0 5wi 1 1 0 0 1 0 1 0 1 0 0
12 1ST GRAD Avge 7.00 7.22 8.13 10.88 11.30 11.38 11.64 11.78 11.89 11.91 1ST GRAD Figures 6/37 5/17 5/19 5/26 5/26 5/30 5/32 5/32	Bennett, Joshua M E LIMITED OVERS - BO Name Salisbury, lan D K Salisbury, lan D K Salisbury, lan D K Dixon, James S Pym, Richard E Salisbury, lan D K van der Gugten, Timm Banham, Richard W Horley, Jonathon Day, James R F E LIMITED OVERS - BES Name Horley, Jonathon Salisbury, lan D K van der Gugten, Timm Lang, Timothy E Connolly, Joshua J Lang, Timothy E Pym, Richard E White, Declan O D	2019 / 20 WLING AVERA Season 1998 / 99 1999 / 00 2004 / 05 1994 / 95 1975 / 76 1997 / 98 2008 / 09 2012 / 13 1992 / 93 2012 / 13 ST BOWLING	5 GE Mts 3 6 5 4 4 5 5 3 6 Season 1992 / 93 1999 / 00 1998 / 99 2008 / 09 2005 / 06 2014 / 15 2006 / 07 1975 / 76 2022 / 23	34.2 40.2 Overs 26 27.4 45.4 29 23 34 33.2 39.2 27 42 Overs 10 6 8 9 10 10 8 10 10 8	Mdns 5 5 7 7 7 3 6 2 6 2 7 Oppo Camp Gordo Banks Weste North Camp Weste Peters	Wkts 9 9 15 8 10 8 11 9 11 nent belitown on stown em Suburbs Sydney belitown-C sham-Marri matta ey Univers	13.42 17.92 Runs 63 65 122 87 113 91 128 106 107 131	17.67 20.17 S/R 17.33 18.44 18.27 21.75 18.40 25.50 18.18 26.22 18.00	4.69 5.33 Econ 2.42 2.35 2.67 3.00 4.91 2.68 3.84 2.69 3.12 Venue Village Gr Chatswoo Bankstow Pratten Pavil Pavil Protection Pro	4 - 57 4 - 30 B/B 5 - 19 5 - 17 4 - 30 3 - 19 5 - 32 2 - 14 5 - 21 4 - 12 6 - 37 4 - 56	0 0 0 5wi 1 1 0 0 1 0 1 0 1 0 0
12 1ST GRAD Avge 7.00 7.22 8.13 10.88 11.30 11.38 11.64 11.78 11.89 11.91 1ST GRAD Figures 6/37 5/17 5/19 5/21 5/26 5/30 5/32 5/32 5/32 5/32	Bennett, Joshua M E LIMITED OVERS - BO Name Salisbury, Ian D K Salisbury, Ian D K Salisbury, Ian D K Dixon, James S Pym, Richard E Salisbury, Ian D K van der Gugten, Timm Banham, Richard W Horley, Jonathon Day, James R F E LIMITED OVERS - BE: Name Horley, Jonathon Salisbury, Ian D K van der Gugten, Timm Lang, Timothy E Connolly, Joshua J Lang, Timothy E Pym, Richard E White, Declan O D White, Declan O D Calov, William J	2019 / 20 WLING AVERA Season 1998 / 99 1999 / 00 2004 / 05 1994 / 95 1975 / 76 1997 / 98 2008 / 09 2012 / 13 1992 / 93 2012 / 13 ST BOWLING	5 GE Mts 3 3 6 5 4 4 5 5 5 3 6 Season 1992 / 93 1999 / 00 1998 / 99 2008 / 09 2005 / 06 2014 / 15 2006 / 07 1975 / 76 2022 / 23 2022 / 23 2022 / 23	34.2 40.2 Overs 26 27.4 45.4 29 23 34 33.2 39.2 27 42 Overs 10 6 8 9 10 10 8 10 9.3 6.5	Mdns 5 5 7 7 3 6 2 6 2 7 Oppo Camp Gordc Banks Weste North Camp Wester Peters Parra Sydne	Wkts 9 9 15 8 10 8 11 9 11 nent belitown on stown em Suburbs Sydney belitown-C sham-Marri matta ey Univers	13.42 17.92 Runs 63 65 122 87 113 91 128 106 107 131	17.67 20.17 S/R 17.33 18.44 18.27 21.75 18.40 25.50 18.18 26.22 18.00	4.69 5.33 Econ 2.42 2.35 2.67 3.00 4.91 2.68 3.84 2.69 3.12 Venue Village Gr Chatswoo Bankstow Pratten Pavil Pavil Protection Pro	4 - 57 4 - 30 B/B 5 - 19 5 - 17 4 - 30 3 - 19 5 - 32 2 - 14 5 - 21 4 - 12 6 - 37 4 - 56 Teen and Oval n Oval ark reen ark reen ark reen ark reen ark	0 0 0 5wi 1 1 0 0 1 0 1 0 1 0 0
12 1ST GRAD Avge 7.00 7.22 8.13 10.88 11.30 11.38 11.64 11.78 11.89 11.91 1ST GRAD Figures 6/37 5/17 5/19 5/21 5/26 5/26 5/30 5/32 5/32 5/32 1ST GRAD	Bennett, Joshua M E LIMITED OVERS - BO Name Salisbury, Ian D K Salisbury, Ian D K Salisbury, Ian D K Dixon, James S Pym, Richard E Salisbury, Ian D K van der Gugten, Timm Banham, Richard W Horley, Jonathon Day, James R F E LIMITED OVERS - BES Name Horley, Jonathon Salisbury, Ian D K van der Gugten, Timm Lang, Timothy E Connolly, Joshua J Lang, Timothy E Pym, Richard E White, Declan O D White, Declan O D Calov, William J	2019 / 20 WLING AVERA Season 1998 / 99 1999 / 00 2004 / 05 1994 / 95 1975 / 76 1997 / 98 2008 / 09 2012 / 13 1992 / 93 2012 / 13 ST BOWLING	5 GE Mts 3 3 6 5 4 4 5 5 5 3 6 Season 1992 / 93 1999 / 00 1998 / 99 2008 / 09 2005 / 06 2014 / 15 2006 / 07 1975 / 76 2022 / 23 2022 / 23 ET KEEPIN	34.2 40.2 Overs 26 27.4 45.4 29 23 34 33.2 39.2 27 42 Overs 10 6 8 9 10 10 8 10 9.3 6.5	Mdns 5 5 7 7 3 6 2 6 2 7 Oppo Camp Gordo Banks Weste North Camp Weste Peters Parra Sydn Mosn	Wkts 9 9 15 8 10 8 11 9 9 11 ment belitown on strown ern Suburbes Sydney belitown-Cern Suburbes sham-Marri matta ey Univers oan	13.42 17.92 Runs 63 65 122 87 113 91 128 106 107 131	17.67 20.17 S/R 17.33 18.44 18.27 21.75 18.40 25.50 18.18 26.22 18.00 22.91	4.69 5.33 Econ 2.42 2.35 2.67 3.00 4.91 2.68 3.84 2.69 3.96 3.12 Venue Village Gr Chatswood Bankstow Pratten Pavid Ph David Ph David Ph	4 - 57 4 - 30 B/B 5 - 19 5 - 17 4 - 30 3 - 19 5 - 32 2 - 14 5 - 21 4 - 12 6 - 37 4 - 56 Teen and Oval n Oval n Oval ark reen ark responses re	0 0 0 5wi 1 1 0 0 1 0 1 0 1 0
12 1ST GRAD Avge 7.00 7.22 8.13 10.88 11.30 11.38 11.64 11.78 11.89 11.91 1ST GRAD Figures 6/37 5/17 5/19 5/26 5/26 5/30 5/32 5/32 5/32 5/32 1ST GRAD Catches	Bennett, Joshua M E LIMITED OVERS - BO Name Salisbury, Ian D K Salisbury, Ian D K Salisbury, Ian D K Dixon, James S Pym, Richard E Salisbury, Ian D K van der Gugten, Timm Banham, Richard W Horley, Jonathon Day, James R F E LIMITED OVERS - BE: Name Horley, Jonathon Salisbury, Ian D K van der Gugten, Timm Lang, Timothy E Connolly, Joshua J Lang, Timothy E Pym, Richard E White, Declan O D White, Declan O D Calov, William J	2019 / 20 WLING AVERA Season 1998 / 99 1999 / 00 2004 / 05 1994 / 95 1975 / 76 1997 / 98 2008 / 09 2012 / 13 1992 / 93 2012 / 13 ST BOWLING	5 GE Mts 3 3 6 5 4 4 5 5 5 3 6 Season 1992 / 93 1999 / 00 1998 / 99 2008 / 09 2005 / 06 2014 / 15 2006 / 07 1975 / 76 2022 / 23 2022 / 23 ET KEEPIN	34.2 40.2 Overs 26 27.4 45.4 29 23 34 33.2 39.2 27 42 Overs 10 10 6 8 9 10 10 9 10 8 10 9 10 10 6 8 9 10 10 10 10 10 10 10 10 10 10	Mdns 5 5 7 7 3 6 2 6 2 7 Oppo Camp Gordc Banks Weste North Camp Wester Peters Parra Sydne	Wkts 9 9 15 8 10 8 11 9 9 11 ment belitown on strown ern Suburbes Sydney belitown-Cern Suburbes sham-Marri matta ey Univers oan	13.42 17.92 Runs 63 65 122 87 113 91 128 106 107 131	17.67 20.17 S/R 17.33 18.44 18.27 21.75 18.40 25.50 18.18 26.22 18.00	4.69 5.33 Econ 2.42 2.35 2.67 3.00 4.91 2.68 3.84 2.69 3.12 Venue Village Gr Chatswoo Bankstow Pratten Pavil Pavil Protection Pro	## 4 - 57 ## 4 - 30 ## 5 - 19 ## 5 - 17 ## - 30 ## 3 - 19 ## 5 - 32 ## 2 - 14 ## 5 - 21 ## - 12 ## 6 - 37 ## - 56 ## Geen ## d Oval ## n Oval ## ark ## reen ## ark ## reen ## illips South ## illips South ## illips South ## W/K	0 0 0 5wi 1 1 0 0 1 0 1 0 1 0 0
12 1ST GRAD Avge 7.00 7.22 8.13 10.88 11.30 11.38 11.64 11.78 11.89 11.91 1ST GRAD Figures 6/37 5/17 5/19 5/21 5/26 5/26 5/30 5/32 5/32 5/32 1ST GRAD	Bennett, Joshua M E LIMITED OVERS - BO Name Salisbury, Ian D K Salisbury, Ian D K Salisbury, Ian D K Dixon, James S Pym, Richard E Salisbury, Ian D K van der Gugten, Timm Banham, Richard W Horley, Jonathon Day, James R F E LIMITED OVERS - BES Name Horley, Jonathon Salisbury, Ian D K van der Gugten, Timm Lang, Timothy E Connolly, Joshua J Lang, Timothy E Pym, Richard E White, Declan O D White, Declan O D Calov, William J	2019 / 20 WLING AVERA Season 1998 / 99 1999 / 00 2004 / 05 1994 / 95 1975 / 76 1997 / 98 2008 / 09 2012 / 13 1992 / 93 2012 / 13 ST BOWLING	5 GE Mts 3 3 6 5 4 4 5 5 5 3 6 Season 1992 / 93 1999 / 00 1998 / 99 2008 / 09 2005 / 06 2014 / 15 2006 / 07 1975 / 76 2022 / 23 2022 / 23 ET KEEPIN	34.2 40.2 Overs 26 27.4 45.4 29 23 34 33.2 39.2 27 42 Overs 10 6 8 9 10 10 8 10 9.3 6.5	Mdns 5 5 7 7 3 6 2 6 2 7 Oppo Camp Gordo Banks Weste North Camp Weste Peters Parra Sydn Mosn	Wkts 9 9 15 8 10 8 11 9 9 11 ment belitown on strown ern Suburbes Sydney belitown-Cern Suburbes sham-Marri matta ey Univers oan	13.42 17.92 Runs 63 65 122 87 113 91 128 106 107 131	17.67 20.17 S/R 17.33 18.44 18.27 21.75 18.40 25.50 18.18 26.22 18.00 22.91	4.69 5.33 Econ 2.42 2.35 2.67 3.00 4.91 2.68 3.84 2.69 3.96 3.12 Venue Village Gr Chatswood Bankstow Pratten Pavid Ph David Ph David Ph	4 - 57 4 - 30 B/B 5 - 19 5 - 17 4 - 30 3 - 19 5 - 32 2 - 14 5 - 21 4 - 12 6 - 37 4 - 56 Teen and Oval n Oval n Oval ark reen ark responses re	0 0 0 5wi 1 1 0 0 1 0 1 0 1 0
12 1ST GRAD Avge 7.00 7.22 8.13 10.88 11.30 11.38 11.64 11.78 11.89 11.91 1ST GRAD Figures 6/37 5/17 5/19 5/26 5/26 5/30 5/32 5/32 5/32 5/32 1ST GRAD Catches	Bennett, Joshua M E LIMITED OVERS - BO Name Salisbury, Ian D K Salisbury, Ian D K Salisbury, Ian D K Dixon, James S Pym, Richard E Salisbury, Ian D K van der Gugten, Timm Banham, Richard W Horley, Jonathon Day, James R F E LIMITED OVERS - BES Name Horley, Jonathon Salisbury, Ian D K van der Gugten, Timm Lang, Timothy E Connolly, Joshua J Lang, Timothy E Pym, Richard E White, Declan O D White, Declan O D Calov, William J	2019 / 20 WLING AVERA Season 1998 / 99 1999 / 00 2004 / 05 1994 / 95 1975 / 76 1997 / 98 2008 / 09 2012 / 13 1992 / 93 2012 / 13 ST BOWLING	5 GE Mts 3 3 6 5 4 4 5 5 5 3 6 Season 1992 / 93 1999 / 00 1998 / 99 2008 / 09 2005 / 06 2002 / 23 2022 / 23 2022 / 23 ET KEEPIN Mts	34.2 40.2 Overs 26 27.4 45.4 29 23 34 33.2 39.2 27 42 Overs 10 10 6 8 9 10 10 9 10 8 10 9 10 10 6 8 9 10 10 10 10 10 10 10 10 10 10	Mdns 5 5 7 7 3 6 2 6 2 7 Oppo Camp Gordd Banks Weste North Camp Weste Peters Parra Sydne Mosn	Wkts 9 9 15 8 10 8 11 9 9 11 ment belitown on strown ern Suburbes Sydney belitown-Cern Suburbes sham-Marri matta ey Univers oan	13.42 17.92 Runs 63 65 122 87 113 91 128 106 107 131	17.67 20.17 S/R 17.33 18.44 18.27 21.75 18.40 25.50 18.18 26.22 18.00 22.91	4.69 5.33 Econ 2.42 2.35 2.67 3.00 4.91 2.68 3.84 2.69 3.96 3.12 Venue Village Gr Chatswood Bankstow Pratten Pavid Ph David Ph David Ph	## 4 - 57 ## 4 - 30 ## 5 - 19 ## 5 - 17 ## - 30 ## 3 - 19 ## 5 - 32 ## 2 - 14 ## 5 - 21 ## - 12 ## 6 - 37 ## - 56 ## Geen ## d Oval ## n Oval ## ark ## reen ## ark ## reen ## illips South ## illips South ## illips South ## W/K	0 0 0 5wi 1 1 0 0 1 0 1 0 1 0
12 IST GRAD Avge 7.00 7.22 8.13 10.88 11.30 11.38 11.64 11.78 11.89 11.91 IST GRAD Figures 6/37 5/17 5/19 5/26 5/30 5/32 5/32 5/32 5/32 IST GRAD Catches (Fielder) 9	Bennett, Joshua M E LIMITED OVERS - BO Name Salisbury, Ian D K Salisbury, Ian D K Salisbury, Ian D K Salisbury, Ian D K Dixon, James S Pym, Richard E Salisbury, Ian D K van der Gugten, Timm Banham, Richard W Horley, Jonathon Day, James R F E LIMITED OVERS - BES Name Horley, Jonathon Salisbury, Ian D K Salisbur	2019 / 20 WLING AVERA Season 1998 / 99 1999 / 00 2004 / 05 1994 / 95 1975 / 76 1997 / 98 2008 / 09 2012 / 13 1992 / 93 2012 / 13 ST BOWLING LDING & WICK Seaso	5 GE Mts 3 3 6 5 4 4 4 5 5 5 3 6 Season 1992 / 93 1999 / 00 1998 / 99 2008 / 09 2005 / 06 2014 / 15 2006 / 07 1975 / 76 2022 / 23 2022 / 23 2022 / 23 ET KEEPIN Mts	34.2 40.2 Overs 26 27.4 45.4 29 23 34 33.2 39.2 27 42 Overs 10 10 6 8 9 10 10 8 9 10 10 8 9 10 10 8 9 10 10 8 9 10 10 8 9 10 10 10 8 9 10 10 10 10 10 10 10 10 10 10	Mdns 5 5 7 7 3 6 2 6 2 7 Oppo Camp Gordc Banks Weste North Camp Weste Peters Parra Sydn Mosn Name	Wkts 9 9 15 8 10 8 11 9 11 ment belitown on em Suburbs Sydney belitown-Cem Suburbs sham-Marri matta ey Univers an	13.42 17.92 Runs 63 65 122 87 113 91 128 106 107 131	17.67 20.17 S/R 17.33 18.44 18.27 21.75 18.40 25.50 18.18 26.22 18.00 22.91	4.69 5.33 Econ 2.42 2.35 2.67 3.00 4.91 2.68 3.84 2.69 3.96 3.12 Venue Village Gr Chatswoo Pratten Pi Village Gr Raby 1 Pratten Pi	## 4 - 57 ## 4 - 30 ## 5 - 19 ## 5 - 17 ## 4 - 30 ## 3 - 19 ## 5 - 21 ## 5 - 21 ## 5 - 21 ## 5 - 21 ## - 12 ## 6 - 37 ## - 56 ## 6 een ## 6 d Oval ## n Oval ## ark ## eeen ## ark ## eeen ## illips South ## illips South ## W/K Catches ## 21	0 0 0 5wi 1 1 0 0 1 0 1 0 1 0 0
12 1ST GRAD Avge 7.00 7.22 8.13 10.88 11.30 11.38 11.64 11.78 11.89 11.91 1ST GRAD Figures 6 / 37 5 / 17 5 / 19 5 / 26 5 / 30 5 / 32 5 / 32 5 / 32 5 / 32 1ST GRAD Catches (Fielder) 9 5	Bennett, Joshua M E LIMITED OVERS - BO Name Salisbury, Ian D K Salisbury, Ian D K Salisbury, Ian D K Salisbury, Ian D K Dixon, James S Pym, Richard E Salisbury, Ian D K van der Gugten, Timm Banham, Richard W Horley, Jonathon Day, James R F E LIMITED OVERS - BES Name Horley, Jonathon Salisbury, Ian D K Salisbury, Ian D K van der Gugten, Timm Lang, Timothy E Connolly, Joshua J Lang, Timothy E Pym, Richard E White, Declan O D White, Declan O D Calov, William J E LIMITED OVERS - FIE Name Henry, James A Dixon, James S	2019 / 20 WLING AVERA Season 1998 / 99 1999 / 00 2004 / 05 1994 / 95 1975 / 76 1997 / 98 2008 / 09 2012 / 13 1992 / 93 2012 / 13 ST BOWLING LDING & WICK Seaso	5 GE Mts 3 3 6 5 4 4 4 5 5 5 3 6 Season 1992 / 93 1999 / 00 1998 / 99 2005 / 06 2014 / 15 2006 / 07 1975 / 76 2022 / 23 2022 / 23 2022 / 23 2022 / 23 ET KEEPIN Mts 10 5 86 4	34.2 40.2 Overs 26 27.4 45.4 29 23 34 33.2 39.2 27 42 Overs 10 10 6 8 9 10 10 8 9 10 10 8 9 10 10 8 9 10 10 8 9 10 10 8 9 10 10 10 8 9 10 10 10 10 10 10 10 10 10 10	Mdns 5 5 7 7 3 6 2 6 2 7 Oppo Camp Gordct Banks Weste North Camp Weste Peters Parra Sydnim Mosn Nami	Wkts 9 9 15 8 10 8 11 9 9 11 ment belltown in strown ern Suburbs Sydney belltown-Cern Suburbs sham-Marri matta ey Univers an	13.42 17.92 Runs 63 65 122 87 113 91 128 106 107 131	17.67 20.17 S/R 17.33 18.44 18.27 21.75 18.40 25.50 18.18 26.22 18.00 22.91	4.69 5.33 Econ 2.42 2.35 2.67 3.00 4.91 2.68 3.84 2.69 3.96 3.12 Venue Village Gr Chatswood Bankstow Pratten Pr Village Gr Raby 1 Pratten Pr Village Gr Raby 1 Pratten Pr Village Gr David Ph David Ph David Ph David Ph David Ph	## 4 - 57 ## 4 - 30 ## 5 - 19 ## 5 - 17 ## - 30 ## 3 - 19 ## 5 - 21 ## - 12 ## 6 - 37 ## - 56 ## d Oval ## oval ## ark ## een ## illips South ## illips South ## W/K Catches ## 21 ## 13	0 0 0 5wi 1 1 0 0 1 0 1 0 1 0 0 1 0 0 1 0 0 5 5 5 5
12 1ST GRAD Avge 7.00 7.22 8.13 10.88 11.30 11.38 11.64 11.78 11.89 11.91 1ST GRAD Figures 6/37 5/17 5/19 5/26 5/30 5/32 5/32 5/32 5/32 1ST GRAD Catches (Fielder) 9 5 5	Bennett, Joshua M E LIMITED OVERS - BO Name Salisbury, Ian D K Salisbury, Ian D K Salisbury, Ian D K Salisbury, Ian D K Dixon, James S Pym, Richard E Salisbury, Ian D K van der Gugten, Timm Banham, Richard W Horley, Jonathon Day, James R F E LIMITED OVERS - BES Name Horley, Jonathon Salisbury, Ian D K Salisbury, Ian D K Van der Gugten, Timm Lang, Timothy E Connolly, Joshua J Lang, Timothy E Pym, Richard E White, Declan O D White, Declan O D Calov, William J E LIMITED OVERS - FIE Name Henry, James A Dixon, James S Pratt, Anthony D	2019 / 20 WLING AVERA Season 1998 / 99 1999 / 00 2004 / 05 1994 / 95 1975 / 76 1997 / 98 2008 / 09 2012 / 13 1992 / 93 2012 / 13 ST BOWLING LDING & WICK Seaso 2009 / 1985 / 8 1987 / 8	5 GE Mts 3 3 6 5 4 4 5 5 5 3 6 Season 1992 / 93 1999 / 00 1998 / 99 2005 / 06 2014 / 15 2006 / 07 1975 / 76 2022 / 23	34.2 40.2 Overs 26 27.4 45.4 29 23 34 33.2 39.2 27 42 Overs 10 10 6 8 9 10 10 8 10 10 8 9 10 10 10 6 8 9 10 10 10 8 10 10 10 10 10 10 10 10 10 10	Mdns 5 5 7 7 3 6 2 6 2 7 Oppo Camp Gordo Banks Weste North Camp Weste Peters Parra Sydne Mosn Name	Wkts 9 9 15 8 10 8 11 9 9 11 ment belitown betown	13.42 17.92 Runs 63 65 122 87 113 91 128 106 107 131	17.67 20.17 S/R 17.33 18.44 18.27 21.75 18.40 25.50 18.18 26.22 18.00 22.91 Season	4.69 5.33 Econ 2.42 2.35 2.67 3.00 4.91 2.68 3.84 2.69 3.96 3.12 Venue Village Gr Chatswood Bankstow Pratten Pr Village Gr Raby 1 Pratten Pr Village Gr Raby 1 Pratten Pr Village Gr David Ph David Ph David Ph David Ph David Ph To David Ph David Ph David Ph	## 4 - 57 ## 4 - 30 ## 5 - 19 ## 5 - 17 ## - 30 ## 3 - 19 ## 5 - 21 ## - 12 ## 6 - 37 ## - 56 ## d Oval ## oval ## oval ## oval ## oval ## ark ## een ## illips South ## illips South ## illips South ## W/K Catches ## 21 ## 13 ## 12	0 0 0 5wi 1 1 0 0 1 0 1 0 1 0 0 1 0 0 1 0 0 5 5 5 5
12 1ST GRAD Avge 7.00 7.22 8.13 10.88 11.30 11.38 11.64 11.78 11.89 11.91 1ST GRAD Figures 6/37 5/17 5/19 5/21 5/26 5/26 5/30 5/32 5/32 5/32 5/32 1ST GRAD Catches (Fielder) 9 5 5	Bennett, Joshua M E LIMITED OVERS - BO' Name Salisbury, Ian D K Salisbury, Ian D K Salisbury, Ian D K Salisbury, Ian D K Dixon, James S Pym, Richard E Salisbury, Ian D K van der Gugten, Timm Banham, Richard W Horley, Jonathon Day, James R F E LIMITED OVERS - BE: Name Horley, Jonathon Salisbury, Ian D K van der Gugten, Timm Lang, Timothy E Connolly, Joshua J Lang, Timothy E Pym, Richard E White, Declan O D White, Declan O D Calov, William J E LIMITED OVERS - FIE Name Henry, James A Dixon, James S Pratt, Anthony D Salisbury, Ian D K	2019 / 20 WLING AVERA Season 1998 / 99 1999 / 00 2004 / 05 1994 / 95 1975 / 76 1997 / 98 2008 / 09 2012 / 13 1992 / 93 2012 / 13 ST BOWLING LDING & WICK Seaso 2009 / 1985 / 1987 / 1999	5 GE Mts 3 3 6 5 4 4 5 5 5 3 6 Season 1992 / 93 1999 / 00 1998 / 99 2008 / 09 2005 / 06 2014 / 15 2006 / 07 1975 / 76 2022 / 23 2022 / 23 2022 / 23 ET KEEPIN n Mts 10 5 36 4 38 2 20 3	34.2 40.2 Overs 26 27.4 45.4 29 23 34 33.2 39.2 27 42 Overs 10 10 6 8 9 10 10 8 10 10 8 10 10 8 10 10 8 10 10 10 10 10 10 10 10 10 10	Mdns 5 5 7 7 3 6 2 6 2 7 Oppo Camp Gordo Banks Weste North Camp Weste Peters Parra Sydne Mosn Name	Wkts 9 9 15 8 10 8 11 9 9 11 Inent belitown Intown Intow	13.42 17.92 Runs 63 65 122 87 113 91 128 106 107 131	17.67 20.17 S/R 17.33 18.44 18.27 21.75 18.40 25.50 18.18 26.22 18.00 22.91 Season 2011 / 12 2004 / 05 2005 / 06 2003 / 04	4.69 5.33 Econ 2.42 2.35 2.67 3.00 4.91 2.68 3.84 2.69 3.96 3.12 Venue Village Gr Chatswood Bankstow Pratten Political Pitter Political Pitt	## 4 - 57 ## 4 - 30 ## 5 - 19 ## 5 - 17 ## - 30 ## 3 - 19 ## 5 - 21 ## - 32 ## 2 - 14 ## 5 - 21 ## - 12 ## 6 - 37 ## - 56 ## d Oval ## oval ## oval ## oval ## ark ## een ## ark ## een ## ark ## een ## willips South ## illips South ## W/K Catches ## 21 ## 13 ## 12 ## 11	5wi 1 1 0 0 1 0 1 0 0 0 1 0 0 0 1 0 0 0 1 0 0 0 0 1 0 0 0 0 0 1 0 0 0 0 0 1 0
12 1ST GRAD Avge 7.00 7.22 8.13 10.88 11.30 11.38 11.64 11.78 11.89 11.91 1ST GRAD Figures 6/37 5/17 5/19 5/21 5/26 5/32 5/32 5/32 5/32 1ST GRAD Catches (Fielder) 9 5 5 5	Bennett, Joshua M E LIMITED OVERS - BO' Name Salisbury, Ian D K Salisbury, Ian D K Salisbury, Ian D K Salisbury, Ian D K Dixon, James S Pym, Richard E Salisbury, Ian D K van der Gugten, Timm Banham, Richard W Horley, Jonathon Day, James R F E LIMITED OVERS - BES Name Horley, Jonathon Salisbury, Ian D K Salisbury, Ian D K van der Gugten, Timm Lang, Timothy E Connolly, Joshua J Lang, Timothy E Pym, Richard E White, Declan O D White, Declan O D Calov, William J E LIMITED OVERS - FIE Name Henry, James A Dixon, James S Pratt, Anthony D Salisbury, Ian D K Danenbergsons, Karl	2019 / 20 WLING AVERA Season 1998 / 99 1999 / 00 2004 / 05 1994 / 95 1975 / 76 1997 / 98 2008 / 09 2012 / 13 1992 / 93 2012 / 13 ST BOWLING LDING & WICK Seaso 2009 / 1985 /: 1999 / 1920	5 GE Mts 3 3 6 5 4 4 5 5 5 3 6 Season 1992 / 93 1999 / 00 1998 / 99 2008 / 09 2005 / 06 2014 / 15 2006 / 07 1975 / 76 2022 / 23 2022 / 23 2022 / 23 ET KEEPIN n Mts 10 5 86 4 88 2 00 3 03 6	34.2 40.2 Overs 26 27.4 45.4 29 23 34 33.2 39.2 27 42 Overs 10 10 6 8 9 10 10 8 10 9 10 10 6 8 9 10 10 10 8 10 10 10 10 10 10 10 10 10 10	Mdns 5 5 7 7 7 3 6 2 6 2 7 Oppo Camp Gordo Banks Weste North Camp Weste Peters Parra Sydn Mosn Name Daws Neila Neila Neila Nikol	Wkts 9 9 15 8 10 8 11 9 11 ment belitown on Suburbs Sydney belitown-C orn Suburbs sham-Marri matta ey Univers nan e son,David C n,Andrew M n,Andrew M n,Andrew M ovski,Richa	13.42 17.92 Runs 63 65 122 87 113 91 128 106 107 131	17.67 20.17 S/R 17.33 18.44 18.27 21.75 18.40 25.50 18.18 26.22 18.00 22.91 Season 2011 / 12 2004 / 05 2005 / 06 2003 / 04 2008 / 09	4.69 5.33 Econ 2.42 2.35 2.67 3.00 4.91 2.68 3.84 2.69 3.96 3.12 Venue Village Gr Chatswood Bankstow Pratten Pavid Ph David Ph	## 4 - 57 ## 4 - 30 ## 5 - 19 ## 5 - 17 ## - 30 ## 3 - 19 ## 5 - 32 ## 2 - 14 ## 5 - 21 ## 5 - 21 ## - 12 ## 6 - 37 ## - 56 ## 6 Oval ## n Oval ## ark ## reen ## ark ## reen ## illips South ## illips South ## illips South ## 21 ## 13 ## 12 ## 11 ## 13	0 0 0 5wi 1 1 0 0 1 0 1 0 1 0 0 1 0 0 1 0 0 5 8 8 8 8 8 8 8 8 8 8 8 8 8 8 8 8 8
12 1ST GRAD Avge 7.00 7.22 8.13 10.88 11.30 11.38 11.64 11.78 11.89 11.91 1ST GRAD Figures 6/37 5/17 5/19 5/26 5/26 5/30 5/32 5/32 5/32 5/32 5/32 5/32 5/32 5/5 ST GRAD Catches (Fielder) 9 5 5 5 5	Bennett, Joshua M E LIMITED OVERS - BO Name Salisbury, Ian D K Dixon, James S Pym, Richard E Salisbury, Ian D K van der Gugten, Timm Banham, Richard W Horley, Jonathon Day, James R F E LIMITED OVERS - BES Name Horley, Jonathon Salisbury, Ian D K Salisbury, Ian D K van der Gugten, Timm Lang, Timothy E Connolly, Joshua J Lang, Timothy E Pym, Richard E White, Declan O D White, Declan O D Calov, William J E LIMITED OVERS - FIE Name Henry, James A Dixon, James S Pratt, Anthony D Salisbury, Ian D K Danenbergsons, Karl Salisbury, Ian D K	2019 / 20 WLING AVERA Season 1998 / 99 1999 / 00 2004 / 05 1994 / 95 1975 / 76 1997 / 98 2002 / 13 1992 / 93 2012 / 13 ST BOWLING LDING & WICK Seaso 2009 / 1985 / 1987 / 1999 / 1987 / 1999 / 12002 / 12004 /	5 GE Mts 3 3 6 5 4 4 4 5 5 5 3 6 Season 1992 / 93 1999 / 00 1998 / 99 2008 / 09 2005 / 06 2014 / 15 2006 / 07 2022 / 23 2022 / 23 2022 / 23 ET KEEPIN n Mts 10 5 36 4 88 2 20 3 36 6 55 6	34.2 40.2 Overs 26 27.4 45.4 29 23 34 33.2 39.2 27 42 Overs 10 10 6 8 9 10 10 8 9 10 10 8 9 10 10 5 6 8 9 10 10 10 10 10 10 10 10 10 10	Mdns 5 5 7 7 3 6 2 6 2 7 Oppo Camp Gordo Banks Weste North Camp Weste Peters Parra Sydn Mosn Nam Nam Daws Neila Neila Neila Nikol Daws	Wkts 9 9 15 8 10 8 11 9 9 11 ment belitown on Suburbs Sydney belitown-Cern Suburbs sham-Marri matta ey Univers an n,Andrew M ovski,Richa son,David C	13.42 17.92 Runs 63 65 122 87 113 91 128 106 107 131	17.67 20.17 S/R 17.33 18.44 18.27 21.75 18.40 25.50 18.18 26.22 18.00 22.91 Season 2011 / 12 2004 / 05 2005 / 06 2003 / 04 2008 / 09 2009 / 10	4.69 5.33 Econ 2.42 2.35 2.67 3.00 4.91 2.68 3.84 2.69 3.96 3.12 Venue Village Gr Chatswoo Bankstow Pratten Pi Village Gr Raby 1	## 4 - 57 ## 4 - 30 ## 5 - 19 ## 5 - 17 ## - 30 ## 3 - 19 ## 5 - 32 ## 2 - 14 ## 5 - 21 ## - 12 ## 6 - 37 ## - 56 ## do Oval ## oval	0 0 0 5wi 1 1 0 0 1 0 1 0 1 0 0 1 0 0 1 0 0 1 0 0
12 1ST GRAD Avge 7.00 7.22 8.13 10.88 11.30 11.38 11.64 11.78 11.89 11.91 1ST GRAD Figures 6/37 5/17 5/19 5/26 5/30 5/32 5/32 5/32 5/32 1ST GRAD Catches (Fielder) 9 5 5 5 5	Bennett, Joshua M E LIMITED OVERS - BO Name Salisbury, Ian D K Salisbury, Ian D K Salisbury, Ian D K Salisbury, Ian D K Dixon, James S Pym, Richard E Salisbury, Ian D K van der Gugten, Timm Banham, Richard W Horley, Jonathon Day, James R F E LIMITED OVERS - BES Name Horley, Jonathon Salisbury, Ian D K Salisbury, Ian D C Connolly, Joshua J Lang, Timothy E Pym, Richard E White, Declan O D White, Declan O D Calov, William J E LIMITED OVERS - FIE Name Henry, James A Dixon, James S Pratt, Anthony D Salisbury, Ian D K Danenbergsons, Karl Salisbury, Ian D Jeffrey, Andrew D	2019 / 20 WLING AVERA Season 1998 / 99 1999 / 00 2004 / 05 1994 / 95 1975 / 76 1997 / 98 2008 / 09 2012 / 13 1992 / 93 2012 / 13 ST BOWLING LDING & WICK Seaso 2009 / 1985 / ; 1987 / ; 1987 / ; 2002 / / 2004 / (2005 /)	5 GE Mts 3 3 6 5 4 4 4 5 5 5 3 6 Season 1992 / 93 1999 / 00 1998 / 99 2005 / 06 2014 / 15 2006 / 07 1975 / 76 2022 / 23 2022 / 23 2022 / 23 ET KEEPIN n Mts 10 5 36 4 38 2 00 3 3 3 6 6 6 6 7	34.2 40.2 Overs 26 27.4 45.4 29 23 34 33.2 39.2 27 42 Overs 10 10 6 8 9 10 10 8 9 10 10 8 9 10 10 10 8 9 10 10 10 8 9 10 10 10 10 10 10 10 10 10 10	Mdns 5 5 7 7 3 6 2 6 2 7 Oppo Camp Gordc Banks Weste North Camp Weste Peters Parra Sydn Mosn Nam Neila Neila Neila Nikol Daws Neila Nikol Daws Neila	Wkts 9 9 15 8 10 8 11 9 9 15 11 9 11 ment belitown on stown on Suburbs Sydney belitown-Cern Suburbs Sydney belitown-Cern Suburbs on, Andrew M on, Andrew M ovski, Richa son, David C on, Andrew M	13.42 17.92 Runs 63 65 122 87 113 91 128 106 107 131	17.67 20.17 S/R 17.33 18.44 18.27 21.75 18.40 25.50 18.18 26.22 18.00 22.91 Season 2011 / 12 2004 / 05 2005 / 06 2003 / 04 2008 / 09 2009 / 10 2006 / 07	4.69 5.33 Econ 2.42 2.35 2.67 3.00 4.91 2.68 3.84 2.69 3.96 3.12 Venue Village Gr Chatswood Bankstow Pratten Pi Village Gr Raby 1	## A - 57 ## A - 30 ## B/B 5 - 19 5 - 17 4 - 30 3 - 19 5 - 32 2 - 14 5 - 21 4 - 12 6 - 37 4 - 56 ## B/B Feen	5wi 1 1 0 0 1 0 1 0 1 0 1 0 1 0 1 0 1 0 1
12 1ST GRAD Avge 7.00 7.22 8.13 10.88 11.30 11.38 11.64 11.78 11.89 11.91 1ST GRAD Figures 6 / 37 5 / 17 5 / 19 5 / 26 5 / 30 5 / 32 5 / 32 5 / 32 1ST GRAD Catches (Fielder) 9 5 5 5 5 5 5 5	Bennett, Joshua M E LIMITED OVERS - BO Name Salisbury, Ian D K Dixon, James S Pym, Richard E Salisbury, Ian D K van der Gugten, Timm Banham, Richard W Horley, Jonathon Day, James R F E LIMITED OVERS - BES Name Horley, Jonathon Salisbury, Ian D K Salisbury, Ian D K van der Gugten, Timm Lang, Timothy E Connolly, Joshua J Lang, Timothy E Pym, Richard E White, Declan O D White, Declan O D Calov, William J E LIMITED OVERS - FIE Name Henry, James A Dixon, James S Pratt, Anthony D Salisbury, Ian D K Danenbergsons, Karl Salisbury, Ian D Jeffrey, Andrew D Gowland, Mitchell	2019 / 20 WLING AVERA Season 1998 / 99 1999 / 00 2004 / 05 1994 / 95 1975 / 76 1997 / 98 2008 / 09 2012 / 13 1992 / 93 2012 / 13 ST BOWLING LDING & WICK Seaso 2009 / 1985 / 6 1997 / 98 2008 / 09 2012 / 13 2012 / 13	5 GE Mts 3 3 6 5 4 4 4 5 5 5 3 6 Season 1992 / 93 1999 / 00 1998 / 99 2005 / 06 2014 / 15 2006 / 07 1975 / 76 2002 / 23 2022 / 23 2022 / 23 2022 / 23 2022 / 23 2022 / 23 2023 / 25 2023 / 25 2026 / 25 2008 / 09	34.2 40.2 Overs 26 27.4 45.4 29 23 34 33.2 39.2 27 42 Overs 10 10 6 8 9 10 10 8 9 10 10 8 9 10 10 8 9 10 10 10 8 9 10 10 10 10 10 10 10 10 10 10	Mdns 5 5 7 7 3 6 2 6 2 7 Oppo Camp Gordc Banks Weste North Camp Weste Peters Parra Sydne Mosn Nam Neila Neila Nikol Daws Neila Nikol Daws Neila Nikol	Wkts 9 9 15 8 10 8 11 9 9 11 ment belltown in strown ern Suburbs Sydney belltown-Cern Suburbs sham-Marri matta ey Univers an e son,David (n,Andrew M n,Andrew M ovski,Richa son,David (n,Andrew M ovski,Richa	13.42 17.92 Runs 63 65 122 87 113 91 128 106 107 131 S amden S ckville	17.67 20.17 S/R 17.33 18.44 18.27 21.75 18.40 25.50 18.18 26.22 18.00 22.91 Season 2011 / 12 2004 / 05 2003 / 04 2008 / 09 2009 / 10 2006 / 07 2007 / 08	4.69 5.33 Econ 2.42 2.35 2.67 3.00 4.91 2.68 3.84 2.69 3.96 3.12 Venue Village Gr Chatswood Bankstow Pratten Pr Village Gr Raby 1	## 4 - 57 ## 4 - 30 ## 5 - 19 ## 5 - 17 ## - 30 ## 3 - 19 ## 5 - 21 ## - 12 ## 6 - 37 ## - 56 ## ark ## een ## ark ## een ## illips South ## W/K Catches ## 21 ## 13 ## 12 ## 11 ## 13 ## 11 ## 12 ## 10	5wi 1 1 0 0 1 0 1 0 1 0 1 0 1 0 1 0 2
12 1ST GRAD Avge 7.00 7.22 8.13 10.88 11.30 11.89 11.91 1ST GRAD Figures 6/37 5/17 5/19 5/21 5/26 5/30 5/32 5/32 5/32 5/32 5/32 1ST GRAD Catches (Fielder) 9 5 5 5 5 5 5 5	Bennett, Joshua M E LIMITED OVERS - BO Name Salisbury, Ian D K Salisbury, Ian D K Salisbury, Ian D K Salisbury, Ian D K Dixon, James S Pym, Richard E Salisbury, Ian D K van der Gugten, Timm Banham, Richard W Horley, Jonathon Day, James R F E LIMITED OVERS - BE: Name Horley, Jonathon Salisbury, Ian D K van der Gugten, Timm Lang, Timothy E Connolly, Joshua J Lang, Timothy E Pym, Richard E White, Declan O D White, Declan O D Calov, William J E LIMITED OVERS - FIE Name Henry, James A Dixon, James S Pratt, Anthony D Salisbury, Ian D K Danenbergsons, Karl Salisbury, Ian D K Danenbergsons, Karl Salisbury, Ian D Gowland, Mitchell Tremain, Christopher	2019 / 20 WLING AVERA Season 1998 / 99 1999 / 00 2004 / 05 1994 / 95 1975 / 76 1997 / 98 2008 / 09 2012 / 13 1992 / 93 2012 / 13 ST BOWLING LDING & WICK Seaso 2009 / 1985 / 8 1987 / 8 1999 / 1 2002 / 0 2004 / 0 2005 / 0 2008 / P 2011 / P	5 GE Mts 3 3 6 5 4 4 5 5 5 3 6 Season 1992 / 93 1999 / 00 1998 / 99 2005 / 06 2014 / 15 2006 / 07 1975 / 76 2022 / 23 2022 / 23 2022 / 23 2022 / 23 2022 / 23 203 6 0 6 0 6 7 0 9 8 12 7	34.2 40.2 Overs 26 27.4 45.4 29 23 34 33.2 39.2 27 42 Overs 10 10 6 8 9 10 10 8 10 10 8 10 10 10 8 10 10 10 8 10 10 10 10 10 10 10 10 10 10	Mdns 5 5 7 7 3 6 2 6 2 7 Oppo Camp Gordo Banks Weste North Camp Weste Peters Parra Sydne Mosn Nam Neila	Wkts 9 9 15 8 10 8 11 9 9 11 Inent belltown In Suburbs Sydney belltown-Cern Suburbs Sydney belltown-Cern Suburbs In Andrew I	13.42 17.92 Runs 63 65 122 87 113 91 128 106 107 131 s amden s ckville	17.67 20.17 S/R 17.33 18.44 18.27 21.75 18.40 25.50 18.18 26.22 18.00 22.91 Season 2011 / 12 2004 / 05 2005 / 06 2003 / 04 2008 / 09 2009 / 10 2006 / 07 2007 / 08 2012 / 13	4.69 5.33 Econ 2.42 2.35 2.67 3.00 4.91 2.68 3.84 2.69 3.96 3.12 Venue Village Gr Chatswood Bankstow Pratten Pr Village Gr Raby 1	## 4 - 57 ## 4 - 30 ## 5 - 19 ## 5 - 17 ## - 30 ## 3 - 19 ## 5 - 21 ## - 12 ## 6 - 37 ## - 56 ## 6 - 37 ## - 56 ## 6 - 37 ## - 56 ## 6 - 37 ## - 56 ## 6 - 37 ## - 56 ## 6 - 37 ## - 56 ## 6 - 37 ## - 56 ## 6 - 37 ## - 56 ## 6 - 37 ## - 56 ## 6 - 37 ## - 56 ## 6 - 37 ## - 56 ## 6 - 37 ## - 56 ## 6 - 37 ## - 56 ## 6 - 37 ## - 56 ## 6 - 37 ## - 56 ## 6 - 37 ## - 56 ## 6 - 37 ## - 56 ## 7 - 30 ## 7 -	5wi 1 1 0 0 1 0 1 0 0 1 0 0 1 0 0 1 0 0 1 0 0 1 0 0 1 0 0 1 0 0 1 0 0 0 1 0
12 1ST GRAD Avge 7.00 7.22 8.13 10.88 11.30 11.89 11.91 1ST GRAD Figures 6/37 5/17 5/19 5/21 5/26 5/32 5/32 5/32 5/32 1ST GRAD Catches (Fielder) 9 5 5 5 5 5 5 5	Bennett, Joshua M E LIMITED OVERS - BO' Name Salisbury, Ian D K Salisbury, Ian D K Salisbury, Ian D K Salisbury, Ian D K Dixon, James S Pym, Richard E Salisbury, Ian D K van der Gugten, Timm Banham, Richard W Horley, Jonathon Day, James R F E LIMITED OVERS - BE: Name Horley, Jonathon Salisbury, Ian D K van der Gugten, Timm Lang, Timothy E Connolly, Joshua J Lang, Timothy E Pym, Richard E White, Declan O D White, Declan O D Calov, William J E LIMITED OVERS - FIE Name Henry, James A Dixon, James S Pratt, Anthony D Salisbury, Ian D K Danenbergsons, Karl Salisbury, Ian D Jeffrey, Andrew D Gowland, Mitchell Tremain, Christopher Lang, Timothy E	2019 / 20 WLING AVERA Season 1998 / 99 1999 / 00 2004 / 05 1994 / 95 1975 / 76 1997 / 98 2008 / 09 2012 / 13 1992 / 93 2012 / 13 ST BOWLING LDING & WICK Seaso 2009 / 1985 / 1 1987 / 8 2008 / 09 2002 / (2004 / 0) 2005 / (2008 / 0) P 2011 / 2012 / (2012 / 0)	5 GE Mts 3 3 6 5 4 4 5 5 5 3 6 Season 1992 / 93 1999 / 00 1998 / 99 2008 / 09 2005 / 06 2014 / 15 2006 / 07 1975 / 76 2022 / 23 2022 / 23 2022 / 23 ET KEEPIN n Mts 10 5 36 4 38 2 00 3 3 3 6 6 6 7 09 8 12 7 13 6	34.2 40.2 Overs 26 27.4 45.4 29 23 34 33.2 39.2 27 42 Overs 10 10 6 8 9 10 10 8 10 9.3 6.5 G W/K Dis. 15 14 13 12 12 10 9	Mdns 5 5 7 7 3 6 2 6 2 7 Camp Gordo Banks Weste North Camp Weste Peters Parra Sydne Mosn Nam Daws Neila Neila Neikol Daws Neikol Daws Kova	Wkts 9 9 15 8 10 8 11 9 9 15 11 Pent belltown Hotown Hotow	13.42 17.92 Runs 63 65 122 87 113 91 128 106 107 131	17.67 20.17 S/R 17.33 18.44 18.27 21.75 18.40 25.50 18.18 26.22 18.00 22.91 Season 2011 / 12 2004 / 05 2005 / 06 2003 / 04 2008 / 09 2009 / 10 2006 / 07 2007 / 08 2012 / 13 1994 / 95	4.69 5.33 Econ 2.42 2.35 2.67 3.00 4.91 2.68 3.84 2.69 3.96 3.12 Venue Village Gr Chatswood Bankstow Pratten Pr Village Gr Raby 1 Pratten Pr Village Gr David Ph David Ph David Ph David Ph 5 7 7 8 5 7 7 5 4	## 4 - 57 ## 4 - 30 ## 5 - 19 ## 5 - 17 ## - 30 ## 3 - 19 ## 5 - 32 ## 2 - 14 ## 5 - 21 ## - 12 ## 6 - 37 ## - 56 ## Geen ## ark ## reen ## ark ## reen ## ark ## reen ## ## ## ## ## ## ## ## ## ## ## ## ##	5wi 1 1 0 0 1 0 1 0 0 1 0 0 1 0 0 1 0 0 1 0 0 1 0 0 1 0 0 1 0 0 1 0 0 0 1 0
12 1ST GRAD Avge 7.00 7.22 8.13 10.88 11.30 11.89 11.91 1ST GRAD Figures 6/37 5/17 5/19 5/21 5/26 5/30 5/32 5/32 5/32 5/32 5/32 1ST GRAD Catches (Fielder) 9 5 5 5 5 5 5 5	Bennett, Joshua M E LIMITED OVERS - BO Name Salisbury, Ian D K Salisbury, Ian D K Salisbury, Ian D K Salisbury, Ian D K Dixon, James S Pym, Richard E Salisbury, Ian D K van der Gugten, Timm Banham, Richard W Horley, Jonathon Day, James R F E LIMITED OVERS - BE: Name Horley, Jonathon Salisbury, Ian D K van der Gugten, Timm Lang, Timothy E Connolly, Joshua J Lang, Timothy E Pym, Richard E White, Declan O D White, Declan O D Calov, William J E LIMITED OVERS - FIE Name Henry, James A Dixon, James S Pratt, Anthony D Salisbury, Ian D K Danenbergsons, Karl Salisbury, Ian D K Danenbergsons, Karl Salisbury, Ian D Gowland, Mitchell Tremain, Christopher	2019 / 20 WLING AVERA Season 1998 / 99 1999 / 00 2004 / 05 1994 / 95 1975 / 76 1997 / 98 2008 / 09 2012 / 13 1992 / 93 2012 / 13 ST BOWLING LDING & WICK Seaso 2009 / 1985 / 1 1987 / 8 2008 / 09 2002 / (2004 / 0) 2005 / (2008 / 0) P 2011 / 2012 / (2012 / 0)	5 GE Mts 3 3 6 5 4 4 5 5 5 3 6 Season 1992 / 93 1999 / 00 1998 / 99 2008 / 09 2005 / 06 2014 / 15 2006 / 07 1975 / 76 2022 / 23 2022 / 23 2022 / 23 ET KEEPIN n Mts 10 5 36 4 38 2 00 3 3 3 6 6 6 7 09 8 12 7 13 6	34.2 40.2 Overs 26 27.4 45.4 29 23 34 33.2 39.2 27 42 Overs 10 10 6 8 9 10 10 8 10 10 8 10 10 10 8 10 10 10 8 10 10 10 10 10 10 10 10 10 10	Mdns 5 5 7 7 3 6 2 6 2 7 Camp Gordo Banks Weste North Camp Weste Peters Parra Sydne Mosn Nam Daws Neila Neila Neikol Daws Neikol Daws Kova	Wkts 9 9 15 8 10 8 11 9 9 11 Inent belltown In Suburbs Sydney belltown-Cern Suburbs Sydney belltown-Cern Suburbs In Andrew I	13.42 17.92 Runs 63 65 122 87 113 91 128 106 107 131	17.67 20.17 S/R 17.33 18.44 18.27 21.75 18.40 25.50 18.18 26.22 18.00 22.91 Season 2011 / 12 2004 / 05 2005 / 06 2003 / 04 2008 / 09 2009 / 10 2006 / 07 2007 / 08 2012 / 13	4.69 5.33 Econ 2.42 2.35 2.67 3.00 4.91 2.68 3.84 2.69 3.96 3.12 Venue Village Gr Chatswood Bankstow Pratten Pr Village Gr Raby 1	## 4 - 57 ## 4 - 30 ## 5 - 19 ## 5 - 17 ## - 30 ## 3 - 19 ## 5 - 21 ## - 12 ## 6 - 37 ## - 56 ## 6 - 37 ## - 56 ## 6 - 37 ## - 56 ## 6 - 37 ## - 56 ## 6 - 37 ## - 56 ## 6 - 37 ## - 56 ## 6 - 37 ## - 56 ## 6 - 37 ## - 56 ## 6 - 37 ## - 56 ## 6 - 37 ## - 56 ## 6 - 37 ## - 56 ## 6 - 37 ## - 56 ## 6 - 37 ## - 56 ## 6 - 37 ## - 56 ## 6 - 37 ## - 56 ## 7 - 30 ## 7	5wi 1 1 0 0 1 0 1 0 0 1 0 0 1 0 0 1 0

1ST GRADE LIMITED OVERS	- HIGHEST TEAM SCORE
-------------------------	----------------------

Total	Season	Overs	Opponent	Venue
6 / 314	2018 / 19	50	Western Suburbs	Village Green
7 / 301	2000 / 01	50	Petersham-Marrickville	Village Green
7 / 289	2006 / 07	50	Manly Warringah	Village Green
6 / 289	2007 / 08	50	Sutherland	Village Green
7 / 285	2022 / 23	48	Mosman	David Phillips South
2 / 282	2011 / 12	50	Penrith	Village Green
5 / 279	2004 / 05	50	St.George	Sutherland Oval
3 / 277	2014 / 15	49.1	Blacktown	Village Green
277	2004 / 05	49.5	Randwick-Petersham	Village Green
4 / 277	2006 / 07	50	St.George	Hurstville Oval

1ST GRADE TWENTY 20 - BATTING AGGREGATE

Runs	Name	Season	Mts	Inns	NO	HS	Avge	S/R	50s	100s	4s	6s
294	Attenborough, Jack R K	2020 / 21	9	7	-	113	42.00	150.00	1	1	38	5
216	Dawson,David G	2014 / 15	4	4	1	88*	72.00	124.86	2	0	22	0
206	Scoble,Thomas J	2020 / 21	9	8	1	66	29.43	156.06	2	0	17	13
203	Attenborough, Jack R K	2022 / 23	5	5	0	58	40.60	139.04	2	0	20	9
182	Dawson,David G	2012 / 13	5	5	1	44	45.50	100.55	0	0	19	1
179	Selman, Nicholas J	2017 / 18	4	4	1	82	59.67	120.95	2	0	15	5
177	Byrnes, Joseph J	2017 / 18	4	4	1	87*	59.00	125.33	2	0	17	4
169	Dawson,David G	2018 / 19	4	4	0	60	42.25	118.20	3	0	15	1
165	Wakim, Charles A	2014 / 15	4	4	0	91	41.25	114.58	1	0	14	1

1ST GRADE TWENTY 20 - BATTING AVERAGE

Avge	Name	Season	Mts	Inns	NO	HS	Runs	S/R	50s	100s	4s	6s
104.00	Scriven, Jack A L	2017 / 18	4	4	3	76*	104	179.31	1	0	6	7
72.00	Dawson, David G	2014 / 15	4	4	1	88*	216	124.86	2	0	22	0
67.00	Dawson, David G	2015 / 16	3	3	1	79*	134	122.94	2	0	11	3
59.67	Selman, Nicholas J	2017 / 18	4	4	1	82	179	120.95	2	0	15	5
59.00	Byrnes, Joseph J	2017 / 18	4	4	1	87*	177	125.53	2	0	17	4
45.50	Dawson, David G	2012 / 13	5	5	1	44	182	100.55	0	0	19	1

1ST GRADE TWENTY 20 - HIGHEST SCORE

Score	Name	Season	Balls	Mins	4s	6s	Opponent	Venue
113	Attenborough, Jack R K	2020 / 21	61	72	14	3	Eastern Suburbs	David Phillips South
91	Wakim, Charles A	2014 / 15	66	71	7	1	Newcastle	Village Green
88*	Dawson, David G	2014 / 15	66	76	13	0	Sutherland	Glenn McGrath Oval
87*	Byrnes, Joseph J	2017 / 18	58	72	9	3	Illawarra	Alan Davidson Oval
82*	Scoble, Thomas J	2021 / 22	58	58	4	5	Randwick-Petersham	Coogee Oval
82	Selman, Nicholas J	2017 / 18	63	74	6	4	Gordon	Chatswood Oval

1ST GRADE TWENTY 20 - BOWLING AGGREGATE

Wkts	Name	Season	Mts	Overs	Mdns	Runs	Avge	S/R	Econ	B/B	5wi
11	Isherwood, Adrian J	2020 / 21	9	30.4	0	199	18.09	16.73	6.49	3 - 19	0
10	Turner, Jake M	2014 / 15	4	14	0	92	9.20	8.40	6.57	4-18	0
10	McLean, Hayden C	2020 / 21	9	25.4	0	195	19.50	15.40	7.60	3 - 24	0
8	Talay,Louis A	2011 / 12	5	13.4	0	75	9.38	10.25	5.49	4 - 17	0
8	Talay,Louis A	2010 / 11	4	16	0	79	9.88	12.00	4.94	3 - 13	0
8	Day,James R F	2012 / 13	6	22	2	120	15.00	16.50	5.45	3 - 17	0

1ST GRADE TWENTY 20 - BOWLING AVERAGE

Avge	Name	Season	Mts	Overs	Mdns	Wkts	Runs	S/R	Econ	B/B	5wi
6.71	Reed, Michael T	2012 / 13	4	13	0	7	47	11.14	3.62	3 - 7	0
9.20	Turner,Jake M	2014 / 15	4	14	0	10	92	8.40	6.57	4 - 18	0
9.38	Talay,Louis A	2011 / 12	5	13.4	0	8	75	10.25	5.49	4 - 17	0
9.60	Christian, Daniel T	2020 / 21	3	10	1	5	48	12.00	4.80	2 - 12	0
9.67	Jamieson,Ethan C	2021 / 22	6	11	1	6	58	11.00	5.27	3 - 9	0

1ST GRADE TWENTY 20 - BEST BOWLING

Figures	Name	Season	Overs	Opponent	Venue
4/3	McNeil, James L	2012 / 13	3	Northern Districts	Village Green
4/8	Henry, James A	2010 / 11	2.3	Blacktown	Joe McAleer Oval
4 / 17	Talay,Louis A	2011 / 12	4	Bankstown	Village Green
4 / 18	Turner,Jake M	2014 / 15	4	Newcastle	Village Green
4 / 19	Towers,Steven J	2008 / 09	3.3	Bankstown	Bankstown Oval
4 / 19	Bloomfield,Djali M R	2019 / 20	3.3	Gordon	David Phillips South

1ST GRADE TWENTY 20 - FIELDING & WICKET KEEPING

Catches	Name	Season	Mts	W/K	Name	Season	Mts	W/K	St.
(Fielder)				Dis.				Catches	
7	Attenborough, Jack R K	2021 / 22	6	8	Dawson, David G	2011 / 12	5	6	2
5	Wakim, Charles A	2012 / 13	6	7	Byrnes,Thomas A	2020 / 21	8	6	1
5	White,Declan O D	2021 / 22	5	5	Dawson,David G	2012 / 13	5	4	1
4	Towers,Steven J	2008 / 09	3	5	Dawson,David G	2014 / 15	4	2	3
4	Ali,Aadil M	2015 / 16	2	4	Dawson,David G	2017 / 18	4	1	3
4	Wakim, Charles A	2016 / 17	4		•				
4	Scoble,Thomas J	2019 / 20	4						
4	Attenborough,Jack R K	2020 / 21	9						
4	Scoble,Thomas J	2020 / 21	9						
4	McLean,Brandon J	2022 / 23	6						

1ST GRADE TWENTY 20 - HIGHEST TEAM SCORE

Total	Season	Overs	Opponent	Venue

Village Green Village Green

5 / 265	2020 / 21	20	Eastern Suburbs	David Phillips South
4 / 236	2018 / 19	20	Eastern Suburbs	Waverley Oval
6 / 184	2012 / 13	20	Sydney	Goddard Park
7 / 180	2022 / 23	20	Mosman	David Phillips South
3 / 179	2014 / 15	20	Newcastle	Village Green
4 / 177	2017 / 18	20	Mosman	Alan Border Oval
5 / 176	2015 / 16	20	Illawarra	North Dalton Park
6 / 175	2011 / 12	20	Campbelltown-Camden	Raby 1
4 / 170	2019 / 20	17	Mosman	Allan Border Oval
7 / 169	2020 / 21	20	Mosman	Allan Border Oval

ND GRAI	DE - BATTING AGGREGATE	=										
Runs	Name	Season	Mts	Inns	NO	HS	Avge	S/R	50s	100s	4s	6s
847	Lamb, Alexander	1999 / 00	17	19	3	111	52.94	ua	5	2	109	0
706	Coots, Duncan G	1990 / 91	16	19	0	148	37.16	ua	2	2	ua	ua
694	Richardson, Timothy S	2005 / 06	16	18	2	129	43.38	55.12	3	2	87	0
660	Bhandari,Danny	1999 / 00	15	17	1	185	41.25	ua	5	1	61	1
649	Coots, Duncan G	1999 / 00	17	18	2	106	40.56	ua	5	1	65	0
622	Jackson, Connor S	2016 / 17	15	16	3	108	* 47.85	51.96	3	1	74	6
615	Hayward, Matthew W	2002 / 03	8	8	2	155	102.50	ua	2	3	77	4
549	Sutton,Luke D	1998 / 99	12	14	1	117	42.23	ua	1	2	43	0
548	Atallah, Marcus A	2015 / 16	13	14	0	100	39.14	57.32	3	1	76	2
546	Bhandari,Danny	2016 / 17	15	16	2	101	* 39.00	57.72	2	2	45	0
ID GRAI	DE - BATTING AVERAGE											
Avge	Name	Season	Mts	Inns	NO	HS	Runs	S/R	50s	100s	4s	6
131.50	Byrnes,Joseph J	2016 / 17	3	3	1	171	263	75.79	1	1	40	(
122.00	Livingstone, Gregory R	1991 / 92	4	4	1	204*	366	ua	2	2	ua	u
102.50	Hayward, Matthew W	2002 / 03	8	8	2	155	615	ua	2	3	77	4
82.25	Carson, David J	2010 / 11	6	6	2	116	329	61.96	0	2	35	2
81.25	Hamman,Rowan M K	1999 / 00	4	5	1	91	325	ua	3	0	40	2
75.00	Elliott, Michael R	2002 / 03	4	4	0	164	300	ua	0	2	40	1
69.00	Byrnes, Joseph J	2017 / 18	4	5	0	109	345	67.91	3	1	34	(
66.80	Wakim, Benjamin P	2012 / 13	4	5	0	160	334	66.93	1	1	43	4
65.50	Shaw.Andrew C	1990 / 91	4	4	0	129	262	ua	1	1	ua	U
65.50	Hayward, Matthew W	1994 / 95	5	5	1	149	262	ua	1	1	ua	U
ND GRAI	DE - HIGHEST SCORE											
Score	Player Name	Season	Balls	Mins	4s	6s	Opponent			Venue		
207*	Creed,Murray W	2010 / 11	277	336	28	1	Sydney Univ	ersity		Village	Green	
204*	Livingstone, Gregory R	1991 / 92	ua	ua	ua	ua	St. George	•		ua		
193	Day,Benjamin M	2001 / 02	298	368	23	1	Fairfield-Liverpool			Village	Green	
185	Bhandari, Danny	1999 / 00	ua	260	19	0	Balmain				Green	
171	Eades,Glen	1989 / 90	ua	ua	ua	ua	Manly Warringah			ua		
171	Byrnes, Joseph J	2016 / 17	214	253	28	0	Hawkesbury				Earle O	/al
168*	Churchill,Zachary J	2012 / 13	347	400	12	1	Campbelltow			Raby 1		
166*	Wakim,Benjamin P	2013 / 14	196	238	24	0	Fairfield-Live			,	Green	
166	Watt,Michael	1978 / 79	ua	ua	ua	ua	Balmain			Ua	2.30	
164	Elliott Michael D	2002 / 03	112	246	23	3	Sydnov I Iniv	oroit.		Villago	0	

2ND GRADE	- BOWLING	AGGREGATE
ZIND GIVADE	- DOMELING	ACCINEDATE

Elliott,Michael R

Richardson, Timothy S

164

164

Wkts	Name	Season	Mts	Overs	Mdns	Runs	Avge	S/R	Econ	B/B	5wi
50	Watkins,Phillip W	1974 / 75	11	167.5	25	726	14.52	26.82	4.33	7 - 22	4
47	March,Roger S	1977 / 78	30	238.4	47	702	14.94	40.60	2.94	7 - 55	1
45	Campbell,Steven G	1976 / 77	12	175.6	22	667	14.82	31.24	3.80	5 - 23	3
44	Clements, Andrew P R	1990 / 91	17	366.3	139	745	16.93	49.98	2.03	6 - 20	3
39	Mullen,Mark D	1997 / 98	14	196	56	580	14.87	30.15	2.96	6 - 45	2
38	Clark,Glen A	1984 / 85	15	269	74	658	17.32	42.47	2.45	9 - 18	2
38	Watkins,Phillip W	1975 / 76	15	198.4	30	716	18.84	41.79	3.61	6 - 44	2
37	Gallop,David J	1992 / 93	13	275.4	69	720	19.46	44.70	2.61	5 - 50	1
35	Gainsford, David J A	1992 / 93	13	249.1	55	627	17.91	42.71	2.52	6 - 45	1
35	Pym,Richard E	1982 / 83	16	236	48	636	18.17	40.46	2.69	6 - 43	1

246

249

23 3

27

Balmain Sydney University Fairfield-Liverpool

ua 250

2002 / 03

2006 / 07

2ND GRADE - BOWLING AVERAGE

Avge	Name	Season	Mts	Overs	Mdns	Wkts	Runs	S/R	Econ	B/B	5wi
8.47	Tremain, Christopher P	2010 / 11	3	47.4	11	15	127	19.07	2.66	7 - 41	1
12.13	Robinson, Greig G	1977 / 78	8	111	21	24	291	37.00	2.62	5 - 27	1
13.19	Kirkwood, Geoffrey	1979 / 80	9	166.5	49	31	409	32.29	2.45	5 - 34	2
13.26	Cox,Bradley S	2002 / 03	7	108.3	42	19	252	34.26	2.32	7 - 61	2
13.29	Wijeratne, Asoka H	1976 / 77	15	91.6	26	21	279	34.95	3.04	4 - 9	0
13.56	Perger,Nigel	1981 / 82	3	81	15	16	217	30.38	2.68	6 - 39	1
13.61	Clements, Andrew P R	1991 / 92	15	233.3	91	33	449	42.45	1.92	5 - 27	1
14.11	Shah,Jwalit	2011 / 12	7	71.4	11	19	268	22.63	3.74	7 - 94	1
14.50	Kirkwood, Geoffrey	1974 / 75	7	66	11	16	232	33.00	3.52	5 - 59	1
14.52	Watkins,Phillip W	1974 / 75	11	167.5	25	50	726	26.82	4.33	7 - 22	4

2ND GRADE - BEST BOWLING

Figures	Name	Season	Overs	Opponent	venue
9 / 18	Clark,Glen A	1984 / 85	ua	Randwick	Ua
8 / 58	Hayward, Matthew W	1993 / 94	ua	Mosman	Ua
8 / 84	Debello,Steven	1988 / 89	ua	Penrith	Ua
7 / 22	Watkins,Phillip W	1974 / 75	11	Randwick	Village Green
7 / 26	Buddin,Terrance L	1975 / 76	12.3	Sydney DCC	Village Green

7 / 55 7 / 57 7 / 61	Tremain,Christopher P March,Roger S Trafford,David Cox,Bradley S Price ,Stephen		2010 / 11 1977 / 78 1993 / 94 2002 / 03 1979 / 80	23.4 18 ua 24 ua	Sydney Petersham-Marrickville Gordon Campbelltown-Camden Gordon	Village Green Ua Ua Village Green Ua
2ND GRADE	E - BOWLING - 10 WICK	ETS IN A	MATCH			
1974/75	6/51 & 5/49	VS.	Western Suburbs			P.W.Watkins
1974/75	6/47 & 4/39	VS.	Sydney DCC			P.W.Watkins
1975/76	6/44 & 4/72	VS.	Northern Districts			C.A.Brown
1981/82	6/39 & 4/62	VS.	Sutherland			N.Perger
1984/85	9/18 & 4/53	VS.	Randwick			G.A.Clark
1990/91	5/67 & 4/39	VS.	Petersham-Marrickvill	le		A.P.R.Clements
2011/12	6/38 & 4/32	vs.	Mosman			R.C.Close
2ND GRADE	E - BOWLING - HAT TRIC	CKS				
1977/78	3 ?	VS.	Waverley			G.G.Robinson
1996/97	7 5/33	VS.	North Sydney			D.J.Stephen
2006/07	7 5/64 (20)	VS.	Mosman	(F	Rawson Oval)	C.M.Thomas
2016/17	7 4/5 (3.1)	VS.	Fairfield-Liverpool	(Ľ	David Phillips South)	B.A.Chaplin
OND ODADI	FIELDING & WICKET	KEEDIN	•			

2ND GRADE - FIELDING & WICKET KEEPING

Catches	Name	Season	Mts	W/K	Name	Season	Mts	W/K	St.
(Fielder)				Dis.				Catches	
19	Trimble,Peter W	1990 / 91	17	34	Maladay,Lewin R	2015 / 16	10.5	31	3
18	March,Roger S	1977 / 78	ua	34	Bascaran,Kabilan	2020 / 21	15	27	7
17	Everett,Bruce	1982 / 83	14	33	Mitchell,Peter B	1999 / 00	18	30	3
15	Martel, Jock B	1979 / 80	13	32	Morson, Michael	1997 / 98	14	27	5
15	Sinclair,Peter	1989 / 90	12	31	Nott,Benjamin P J	1994 / 95	15	30	1
13	Smith,lan E	1978 / 79	16	31	Morson, Michael	1995 / 96	12	29	2
13	Trimble,Peter W	1991 / 92	14	28	Kovacs ,Michael	1987 / 88	13	25	3
13	Greenberg, Jake L	2022 / 23	14.5	28	McCormick,Sam A	2016 / 17	16.5	24	4
12	Buddin, Terrance L	1976 / 77	14	27	Deegan, Christopher	1977 / 78	15	27	0
12	Leahy,Mark C	2002 / 03	16	26	Deegan,Paul G	1979 / 80	13	20	6
				26	Smith,Roger T	2004 / 05	12	20	6

2ND GRADE - HIGHEST TEAM SCORE

Total		Season	Overs	Opponent	Venue
471		1978 / 79	ua	Balmain	ua
7 / 402	Dec	2022 / 23	81	Fairfield-Liverpool	David Phillips South
6 / 398		2015 / 16	83.3	Western Suburbs	Village Green
5 / 393	dec	2013 / 14	96	Fairfield-Liverpool	Village Green
9 / 393	Dec	2019 / 20	103	Western Suburbs	David Phillips South
8 / 390	dec	2016 / 17	87.5	Hawkesbury	Owen Earle Oval
7 / 386	dec	2002 / 03	100	Blacktown	Village Green
8 / 383	Dec	2000 / 01	92.4	Sutherland	Village Green
8 / 378	dec	2010 / 11	96	Sydney University	Village Green
371		2001 / 02	99.1	Fairfield-Liverpool	Village Green
9 / 371	dec	2009 / 10	90.1	Fairfield-Liverpool	Village Green

THIRD GRADE RECORDS

3RD GRADE - BATTING AGGREGATE

Runs	Name	Season	Mts	Inns	NO	HS	Avge	S/R	50s	100s	4s	6s
625	Meagher, David P	1988 / 89	14	16	0	154	39.06	ua	3	1	ua	ua
583	Dixon, James S	1998 / 99	14	16	0	109	36.44	ua	4	1	ua	ua
577	Livingstone, Gregory R	1994 / 95	13	14	3	114	52.45	ua	3	3	ua	ua
570	Pratt,David T	1978 / 79	16	18	2	100	35.63	ua	2	1	ua	ua
561	Pratt, Anthony D	2001 / 02	11	14	2	138	46.75	ua	2	2	73	7
510	Jones, Clayton W	1984 / 85	15	19	2	64	30.00	ua	4	0	ua	ua
504	Bowcock, Daniel S	2007 / 08	14	13	1	85	42.00	67.47	6	0	61	5
500	Meagher, David P	1987 / 88	11	13	0	126	38.46	ua	2	1	ua	ua
499	Bowcock, Daniel S	1999 / 00	15	14	2	74	41.58	ua	5	0	ua	ua
477	Dixon, James S	2005 / 06	11	11	2	139*	53.00	95.21	3	2	67	10

3RD GRADE - BATTING AVERAGE

Avge	Name	Season	Mts	Inns	NO	HS	Runs	S/R	50s	100s	4s	6s
53.00	Dixon,James S	2005 / 06	11	11	2	139*	477	95.21	3	2	67	10
52.45	Livingstone, Gregory R	1994 / 95	13	14	3	114	577	ua	3	3	ua	ua
51.00	Jackson, Connor S	2014 / 15	7	7	1	81*	306	70.18	3	0	40	2
48.50	Robb,Elvin	1986 / 87	6	7	1	106	291	ua	1	1	ua	ua
48.38	Kellaway,lan	1982 / 83	ua	11	3	101*	387	ua	1	2	ua	Ua
48.29	Jones, Clayton W	1982 / 83	ua	7	0	159	338	ua	1	1	ua	Ua
48.00	Patel, Ankit	2017 / 18	6.5	7	0	99	336	75.68	4	0	42	3
47.33	Mohideen,Sohail A	2001 / 02	8	8	2	99	284	ua	2	0	29	1
46.75	Pratt,Anthony D	2001 / 02	11	14	2	138	561	ua	2	2	73	7
46.67	Ferrara,Daniel	2016 / 17	7	7	1	80*	280	43.01	3	0	29	1

3RD GRADE - HIGHEST SCORE

Score	Name	Season	Balls	Mins	4s	6s	Opponent	Venue
197	Foster,lan C	2003 / 04	209	255	34	0	North Sydney	North Sydney No 2
163	Coots,Duncan G	1988 / 89	ua	ua	ua	ua	Sydney University	ua
159	Jones,Clayton W	1982 / 83	ua	ua	ua	ua	Central Cumberland	ua
155	Deegan, Christopher	1979 / 80	ua	ua	ua	ua	Manly Warringah	ua
154*	McDonald,Gavin S	2001 / 02	ua	ua	17	0	Randwick-Petersham	Snape Park
154	Meagher,David P	1988 / 89	ua	ua	ua	ua	Mosman	ua

153	Carson,Peter W	2002 / 03	ua	198	21	5	Western Suburbs	Blick Oval
151*	McNeil, James L	2009 / 10	201	250	21	1	Hawkesbury	Bensons Lane 3
142*	Tilley,Nathan J	2018 / 19	223	303	21	0	Bankstown	Jensen Park
139*	Dixon, James S	2005 / 06	128	161	24	2	Campbelltown-Camden	David Phillips North

3RD GRADE - BOWLING AGGREGATE

Wkts	Name	Season	Mts	Overs	Mdns	Runs	Avge	S/R	Econ	B/B	5wi
46	Stephen, Darren J	2004 / 05	11	207.5	42	592	12.87	27.11	2.85	7 - 19	2
41	Hetherington,William	1980 / 81	11.5	233	79	505	12.32	34.10	2.17	6 - 74	2
41	Appleton,Mark S	2015 / 16	14	174	39	535	13.05	25.46	3.07	6 - 4	1
40	Bolton, John	1979 / 80	ua	247.3	61	642	16.05	37.13	2.59	9 - 28	2
38	McBarron,Graeme	1979 / 80	ua	214	65	487	12.82	33.79	2.28	5 - 37	2
34	Ingleson,John E	1978 / 79	15	228	52	653	19.21	53.65	2.86	6 - 34	2
32	Garland, Geoffrey M	1975 / 76	ua	106	19	362	11.31	26.50	3.42	5 - 11	2
31	Robinson, Greig G	1983 / 84	ua	206	67	517	16.68	39.87	2.51	5 - 34	2
30	Hoy,Mark	1984 / 85	10	210	66	543	18.10	42.00	2.59	6 - 63	1

3RD GRADE - BOWLING AVERAGE

Avge	Name	Season	Mts	Overs	Mdns	Wkts	Runs	S/R	Econ	B/B	5wi
6.13	Ingleson,John E	1976 / 77	2	32	10	16	98	16.00	3.06	7 - 41	2
8.47	Biradar,Akash	2019 / 20	6	68.2	23	17	144	24.12	2.11	5 – 18	1
9.62	Clements, Andrew P R	1987 / 88	6	115	35	21	202	32.86	1.76	5 - 25	3
9.87	Appleton,Mark S	2011 / 12	6	50.5	13	15	148	20.33	2.91	3 - 18	0
11.31	Garland, Geoffrey M	1975 / 76	ua	106	19	32	362	26.50	3.42	5 - 11	2
11.40	Robinson, Greig G	1984 / 85	5	84.4	31	15	171	33.87	2.02	6 - 27	2
12.32	Hetherington,William	1980 / 81	11.5	233	79	41	505	34.10	2.17	6 - 74	2
12.35	Walker,Edward H G	2022 / 23	8	85	22	20	247	25.50	2.91	4 – 14	0
12.82	McBarron,Graeme	1979 / 80	ua	214	65	38	487	33.79	2.28	5 - 37	2
12.87	Stephen.Darren J	2004 / 05	11	207.5	42	46	592	27.11	2.85	7 - 19	2

3RD GRADE - BEST BOWLING

Figures	Name	Season	Overs	Opponent	Venue
9 / 28	Bolton, John	1979 / 80	ua	Southern Districts	ua
8 / 27	Ingleson,John E	1975 / 76	ua	Sydney DCC	ua
7 / 16	Towers,Steven J	2007 / 08	12	Mosman	Rawson Oval
7 / 19	Stephen, Darren J	2004 / 05	13.3	Campbelltown-Camden	Raby 2
7 / 25	Thomas,Russell J	1998 / 99	ua	Parramatta	ua
7 / 26	Ingleson,John E	1974 / 75	12.5	Waverley	Trumper Park
7 / 27	Culhane, Daniel J	1996 / 97	ua	Petersham-Marrickville	Marrickvile Oval
7 / 37	Buddin,Terrance L	1975 / 76	ua	Manly Warringah	ua
7 / 38	Price ,Stephen	1979 / 80	ua	Manly Warringah	ua
7 / 41	Ingleson, John E	1976 / 77	ua	Manly Warringah	ua

3RD GRADE - BOWLING - 10 WICKETS IN A MATCH

1975/76	5/47 & 5/26	VS.	Nepean	M.N.Bryce
1976/77	5/29 & 4/28	VS.	Sydney	J.E.Ingleson
1979/80	5/27 & 5/48	VS.	Central-Cumberland	J.Sands
1986/87	6/32 & 4/59	VS.	Fairfield-Liverpool	A.P.R.Clements

3RD GRADE - BOWLING - HAT TRICKS

_					
	1979/80	5/21	VS.	Macquarie University	J.Bolton

3RD GRADE - FIELDING & WICKET KEEPING

Catches (Fielder)	Name	Season	Mts	W/K Dis.	Name	Season	Mts	W/K Catches	St.
16	Smith,lan E	1976 / 77	15	30	Bascaran,Kabilan	2011 / 12	14	26	4
15	Pratt, David T	1979 / 80	ua	25	Cummins,Damien	1987 / 88	12	25	0
12	Jones, Clayton W	1977 / 78	ua	24	Heil,Cameron L	1996 / 97	14	23	1
12	Dillon,Andrew	1983 / 84	ua	22	Smith,Roger T	2003 / 04	11	17	5
12	Darmody,Leon	1984 / 85	16	22	Jesuthasan, Daniel R	2021 / 22	14	18	4
12	Dixon, James S	1998 / 99	14	22	Jesuthasan, Daniel R	2022 / 23	10	16	6
12	Bowcock, Daniel S	2006 / 07	12	21	Higgins,Oliver W	2002 / 03	10	18	3
11	Lamb, Alexander	1997 / 98	ua	21	Coleman, Andrew J	2019 / 20	10	20	1
11	Pratt, Anthony D	2000 / 01	13	20	Coleman, Andrew J	2018 / 19	13	19	1
				19	Cummins,Damien	1988 / 89	12	15	4
				19	Nikolovski, Richard	2004 / 05	11	15	4

3RD GRADE - HIGHEST TEAM SCORE

Total		Season	Overs	Opponent	Venue	
4 / 486	Dec	2022 / 23	72	Sydney	Alexandria Park	
9 / 386		2004 / 05	91	Fairfield-Liverpool	David Phillips South	
363		2004 / 05	80.3	Gordon	David Phillips South	
359		2003 / 04	79.3	North Sydney	North Sydney 2	
357		2002 / 03	81.4	Western Suburbs	Blick Oval	
357		2005 / 06	73.4	Bankstown	Grahame Thomas Oval	
6 / 356	dec	2006 / 07	80	North Sydney	David Phillips North	
8 / 354	dec	2005 / 06	77	Campbelltown-Camden	David Phillips North	
4 / 342		1982 / 83	ua	Mosman	ua	
7 / 337	dec	2014 / 15	80	Parramatta	David Phillips South	

FOURTH GRADE RECORDS

4TH GRADE - BATTING AGGREGATE

Runs	Name	Season	Mts	Inns	NO	HS	Avge	S/R	50s	100s	4s	6s
767	Martel, Jock B	1989 / 90	14	15	2	212	59.00	ua	4	3	ua	ua

rtel,Jock B rson,Peter W IGHEST SCORE me rtel,Jock B	1988 / 89 2009 / 10 Season 1989 / 90	5 12 Balls	5 12 Mins ua	0 3 4s		263 461 ponent	na 76.20 V	2 1 enue	0 2	na 58		na 3
rrtel, Jock B rson, Peter W	1988 / 89 2009 / 10	12	12	3	152*	461	76.20	1				
rtel,Jock B rson,Peter W	1988 / 89											
rtel,Jock B	1988 / 89											
		5	5	0	98	263	na	2	0	na		na
									_			
amm,Jeremy	1997 / 98	12	12	5	117*	394	na	3	1	na		na
rtel,Jock B	1989 / 90	14	15	2	212	767	na	4	3	na		na
bson,James G	1995 / 96	11	11	4	104*	418	na	1	1	na		na
nsen,Mark A	2011 / 12	5	6	1	108	301	58.56	1	1	48		1
bson,James G	1998 / 99	13	12	5	149	476	na	2	1	na		na
rbury,Stephen A	1991 / 92	4	4	0	126	316	na	1	2	na		na
eritt,Nicholas L	2019 / 20	7.5	7	2	170	406	74.63	1	2	44		8
rmody,Damen P	1997 / 98	5	6	1	132*	409	na	1	2	na		na
ırn,Scott W R	2012 / 13	3	4	2	152*	354	59.00	1	2	46		2
me	Season	Mts	Inns	NO	HS	Runs	S/R	50:	s 100s	4s		6s
ATTING AVERAGE												
b,David C	2	2001 / 02	14	15	2	85*	37.85	ua	4	0	55	(
b,David C	2	2002 / 03	15	17	1	70	30.94	ua	3	0	59	•
ckett,John	•	1982 / 83	na	15	1	127	36.21	ua	3	1	ua	u
rland,Geoffrey M	•	1980 / 81	15	18	1	87	31.29	ua	4	0	ua	u
rtel,Jock B	•	1990 / 91	14	15	0	196	36.13	ua	2	1	ua	u
es,Clayton W	•	1987 / 88	14	15	2	123	43.38	ua	3	1	ua	u
liams,Alexander J	•	1998 / 99	15	17	2	99*	40.53	ua	5	0	ua	u
bson,James G	•	1996 / 97	na	18	2	71	39.25	ua	7	0	ua	u
chell,Peter B		1996 / 97	na	15	1	98	44.86	ua	1	0	ua	u
x 10p 10 s						ONG	IVV CITCKET	Club	Alliuai Ne	port 2	0221	202
	oson, James G iams, Alexander J es, Clayton W tel, Jock B land, Geoffrey M kett, John b, David C b, David C ATTING AVERAGE me rn, Scott W R rmody, Damen P eritt, Nicholas L rbury, Stephen A oson, James G onsen, Mark A oson, James G rtel, Jock B	chell, Peter B soon, James G iams, Alexander J es, Clayton W tel, Jock B land, Geoffrey M skett, John b, David C b, David C ATTING AVERAGE me Season rn, Scott W R mody, Damen P eritt, Nicholas L chury, Stephen A 1991 / 92 soon, James G 1998 / 99 nsen, Mark A 2011 / 12 20son, James G 1995 / 96 rtel, Jock B 1989 / 90	chell,Peter B 1996 / 97 chord, James G 1996 / 97 chord, James G 1996 / 97 chord, James G 1998 / 99 cs,Clayton W 1987 / 88 tel,Jock B 1990 / 91 chell,Jock B 1990 / 91 chell,Jock B 1980 / 81 chell,Jock B 1980 / 81 chell,Jock B 1980 / 81 chell,Jock B 1980 / 92 chell,Jock B 1980 / 97 chell,Jock B 1986 / 97 chell,Jock B 1996 / 97 chell,Jock B 1986 / 99 chell,Jock B 1986 / 90 chell,Jock B 1986 / 90 chell,Jock B 1986 / 97 chell,Jock B 1986	chell,Peter B 1996 / 97 na ison, James G 1996 / 97 na ison, James G 1998 / 99 15 es, Clayton W 1987 / 88 14 1990 / 91 14 ison, Geoffrey M 1980 / 81 15 ison, James G 2002 / 03 15 ison, James G 2001 / 02 14 ison, Scott W R 2012 / 13 3 4 mody, Damen P 1997 / 98 5 6 eritt, Nicholas L 2019 / 20 7.5 7 thury, Stephen A 1991 / 92 4 4 20son, James G 1998 / 99 13 12 ison, James G 1998 / 99 13 12 ison, James G 1995 / 96 11 11 retel, Jock B 1989 / 90 14 15	chell, Peter B 1996 / 97 na 15 choll, Peter B 1996 / 97 na 18 choll, All 1998 / 99 15 17 ces, Clayton W 1987 / 88 14 15 ces, Clayton W 1980 / 81 15 17 ces, Clayton W 1980 / 81 15 18 choll, Jock B 1990 / 91 14 15 choll, Jock B 1990 / 91 14 15 choll, Jock B 1989 / 90 14 choll, Jock B 1989 / 90 choll, Jock B 1989 / 9	chell,Peter B 1996 / 97 na 15 1 choson,James G 1996 / 97 na 18 2 ciams,Alexander J 1998 / 99 15 17 2 es,Clayton W 1987 / 88 14 15 2 etel,Jock B 1990 / 91 14 15 0 cland,Geoffrey M 1980 / 81 15 18 1 ckett,John 1982 / 83 na 15 1 cb,David C 2002 / 03 15 17 1 cb,David C 2001 / 02 14 15 2 ATTING AVERAGE me Season Mts Inns NO HS rn,Scott W R 2012 / 13 3 4 2 152* emitt,Nicholas L 2019 / 20 7.5 7 2 170 chury,Stephen A 1991 / 92 4 4 0 126 coson,James G 1998 / 99 13 12 5 149 coson,James G 1998 / 99 13 12 5 149 coson,James G 1995 / 96 11 11 4 104* rtel,Jock B 1989 / 90 14 15 2 212	chell,Peter B 1996 / 97 na 15 1 98 soon,James G 1996 / 97 na 18 2 71 siams,Alexander J 1998 / 99 15 17 2 99* es.Clayton W 1987 / 88 14 15 2 123 tel.,Jock B 1990 / 91 14 15 0 196 land,Geoffrey M 1980 / 81 15 18 1 87 skett,John 1982 / 83 na 15 1 127 b,David C 2002 / 03 15 17 1 70 b,David C 2001 / 02 14 15 2 85* ATTING AVERAGE me Season Mts Inns NO HS Runs rn,Scott W R 2012 / 13 3 4 2 152* 354 rmody,Damen P 1997 / 98 5 6 1 132* 409 eritt,Nicholas L 2019 / 20 7.5 7 2 170 406 rbury,Stephen A 1991 / 92 4 4 0 126 316 soon,James G 1998 / 99 13 12 5 149 476 snsen,Mark A 2011 / 12 5 6 1 108 301 soon,James G 1998 / 90 14 15 2 212 767	chell,Peter B 1996 / 97 na 15 1 98 44.86 soon,James G 1996 / 97 na 18 2 71 39.25 siams,Alexander J 1998 / 99 15 17 2 99* 40.53 es,Clayton W 1987 / 88 14 15 2 123 43.38 ttel,Jock B 1990 / 91 14 15 0 196 36.13 land,Geoffrey M 1980 / 81 15 18 1 87 31.29 skett,John 1982 / 83 na 15 1 127 36.21 b,David C 2002 / 03 15 17 1 70 30.94 b,David C 2001 / 02 14 15 2 85* 37.85 ATTING AVERAGE me Season Mts Inns NO HS Runs S/R rn,Scott W R 2012 / 13 3 4 2 152* 354 59.00 rmody,Damen P 1997 / 98 5 6 1 132* 409 na entit,Nicholas L 2019 / 20 7.5 7 2 170 406 74.63 rbury,Stephen A 1991 / 92 4 4 0 126 316 na seen,James G 1998 / 99 13 12 5 149 476 na na seen,James G 1998 / 99 13 12 5 149 476 na na seen,Mark A 2011 / 12 5 6 1 108 301 58.56 boson,James G 1998 / 90 14 15 2 212 767 na retel,Jock B 1989 / 90 14 15 2 212 767 na	chell,Peter B 1996 / 97 na 15 1 98 44.86 ua soon,James G 1996 / 97 na 18 2 71 39.25 ua iams,Alexander J 1998 / 99 15 17 2 99* 40.53 ua es,Clayton W 1987 / 88 14 15 2 123 43.38 ua tel,Jock B 1990 / 91 14 15 0 196 36.13 ua land,Geoffrey M 1980 / 81 15 18 1 87 31.29 ua kett,John 1982 / 83 na 15 1 127 36.21 ua b,David C 2002 / 03 15 17 1 70 30.94 ua b,David C 2001 / 02 14 15 2 85* 37.85 ua ATTING AVERAGE me Season Mts Inns NO HS Runs S/R 50 rn,Scott W R 2012 / 13 3 4 2 152* 354 59.00 1 1 1 1 1 1 1 1 1 1 1 1 1 1 1 1 1 1	chell,Peter B	chell,Peter B	chell,Peter B

Score	Name	Season	Balls	Mins	4s	6s	Opponent	Venue
212	Martel, Jock B	1989 / 90	ua	ua	ua	ua	North Sydney	ua
196	Martel, Jock B	1990 / 91	ua	ua	ua	ua	Sydney University	David Phillips South
175	Connolly, Tom E	2022 / 23	182	183	30	1	Sydney	Birchgrove Oval
170	Everitt, Nicholas L	2019 / 20	168	208	13	7	North Sydney	Tunks Park
168	Hood,Philip J	2011 / 12	191	255	25	5	Hawkesbury	David Phillips South
165	Rea, Michael P	2009 / 10	177	ua	22	0	Hawkesbury	David Phillips North
158	Gerber,Simon B H	1997 / 98	ua	ua	ua	ua	St. George	ua .
154	Fleming, Tallaesen	2007 / 08	188	257	17	5	Blacktown	David Phillips North
152*	Carson,Peter W	2009 / 10	175	241	19	1	Fairfield-Liverpool	David Phillips North
152*	Murn,Scott W R	2012 / 13	223	290	20	1	Penrith	David Phillips South

4TH GRADE - BOWLING AGGREGATE

Wkts	Name	Season	Mts	Overs	Mdns	Runs	Avge	S/R	Econ	B/B	5wi
41	Robson, James G	1997 / 98	14	271	92	470	11.46	39.66	1.73	6 - 26	2
40	Robson, James G	1995 / 96	11	343	104	657	16.43	51.45	1.92	ua	ua
39	Stark,Robert W	1999 / 00	14	278.5	85	646	16.56	42.90	2.32	7 - 40	1
35	Stark,Robert W	1981 / 82	13	193.4	44	519	14.83	33.20	2.68	5 - 29	2
34	Lupton, John C	1991 / 92	9	177	45	451	13.26	31.24	2.55	7 - 40	3
34	Calver,Benjamin	1989 / 90	10	172.2	31	503	14.79	30.41	2.92	7 - 69	1
34	Robinson, Greig G	1988 / 89	12	202	35	577	16.97	35.65	2.86	ua	ua
34	Elliott,Andrew	1990 / 91	12	215.3	51	605	17.79	38.03	2.81	8 - 49	2
32	March,Roger S	1976 / 77	8	126.4	24	367	11.47	31.63	2.90	8 - 71	2
31	Robson, James G	1994 / 95	ua	362.5	163	497	16.03	70.23	1.37	ua	ua
31	Quinlin,David	1992 / 93	13	254	62	786	25.35	49.16	3.09	7 - 26	2

4TH GRADE - BOWLING AVERAGE

Avge	Name	Season	Mts	Overs	Mdns	Wkts	Runs	S/R	Econ	B/B	5wi
8.35	Lockett,Benjamin M	2001 / 02	3	66.5	14	20	167	20.05	2.50	6 - 39	2
10.17	March,Roger S	1975 / 76	9	93.2	10	23	234	32.43	2.51	ua	ua
10.71	Biradar,Akash	2020 / 21	7	58	4	17	182	20.47	3.14	5 - 32	1
11.44	Clark,Glen A	1977 / 78	6	72.4	16	16	183	36.25	2.52	6 - 50	1
11.462	Thomas,Russell J	2000 / 01	12	133.3	31	26	298	30.81	2.23	5 - 9	1
11.463	Robson, James G	1997 / 98	14	271	92	41	470	39.66	1.73	6 - 26	2
11.467	Stark,Robert W	1997 / 98	10	160	62	30	344	32.00	2.15	6 - 40	2
11.469	March,Roger S	1976 / 77	8	126.4	24	32	367	31.63	2.90	8 - 71	2
12.42	Hamwood, Mark	1990 / 91	5	99	23	19	236	31.26	2.38	6 - 40	2
12.57	Molesworth, David	1978 / 79	10	102	20	21	264	38.86	2.59	6 - 55	2

4TH GRADE - BEST BOWLING

Figures	Name	Season	Overs	Opponent	Venue
10 / 19	Besgrove,Peter J	1975 / 76	ua	Randwick	ua
8 / 49	Elliott, Andrew	1990 / 91	ua	Hawkesbury	ua
8 / 70	Gunewardhane, Yushan N A	2017 / 18	17	Randwick-Petersham	Petersham Oval
8 / 71	March,Roger S	1976 / 77	ua	Waverley	ua
7 / 25	Stark,Robert W	1996 / 97	ua	ua	ua
7 / 26	Quinlin,David	1992 / 93	ua	Hawkesbury	ua
7 / 40	Lupton, John C	1991 / 92	ua	Manly Warringah	ua
7 / 40	Stark,Robert W	1999 / 00	ua	ua	ua
7 / 48	Taylor,Lachlan R	1996 / 97	ua	ua	ua
7 / 54	Watson, Gregory G	1973 / 74	ua	Randwick	ua
7 / 54	Stark,Robert W	2002 / 03	18.1	Campbelltown-Camden	David Phillips North

4TH GRADE - BOWLING - 10 WICKETS IN A MATCH

1973/74	7/54 & 5/15	VS.	Randwick	G.G.Watson	
1975/76	10/19 & 5/29	VS.	Randwick	P.J.Besgrove	
1985/86	6/47 & 4/54	VS.	North Sydney	S.Debello	
1990/91	6/40 & 4/42	VS.	Waverley	M.Hamwood	
2001/02	5/42 & 6/39	VS.	Penrith	B.M.Lockett	
	•				

4TH	GRADE .	BOWLING	- HAT	TRICKS

1974/75	?	VS.	Randwick	R.G.J.Carr
2003/04	7/61	VS.	Northern Districts	R.W.Stark
2014/15	5/92	VS.	Manly Warringah	J.Webb
2015/16	4/6	VS.	Randwick-Petersham	S.L.S.Crichton
2019/20	6/29	Vs.	Blacktown	M.T.W.Law

4TH GRADE - FIELDING & WICKET KEEPING

Catches	Name	Season	Mts	W/K	Name	Season	Mts	W/K	St.
(Fielder)				Dis.				Catches	
14	Ho,Gavin T	2020 / 21	13	25	Barford, John P	1976 / 77	13	21	4
12	Epstein, Anthony	1973 / 74	18	25	Morson, Michael	1994 / 95	ua	18	7
12	Epstein, Anthony	1974 / 75	17	23	Higgins,Oliver W	2000 / 01	9	19	4
12	Robb,Elvin	1984 / 85	15	23	Searle,Paul B	2005 / 06	9	23	0
12	Martel, Jock B	1989 / 90	14	22	Back,Michael	1984 / 85	9	17	5
12	Stark,Robert W	1997 / 98	10	21	Cooper,Bruce	1987 / 88	11	14	7
12	Stark,Robert W	1998 / 99	12	21	Barford, John P	1975 / 76	16	13	8
12	Mag,Michael	2006 / 07	14	20	Kumanan,Athyban	2020 / 21	14	16	4
11	Merrell,Ralph W	1974 / 75	16	19	Sanders, Matthew R	2006 / 07	14	15	4
11	Holt, Gregory	1982 / 83	ua	18	Little,David A	1991 / 92	10	12	6
11	Roach, Jack P	2011 / 12	10	17	Barford,John P	1978 / 79	14	16	1
11	Rea, Michael P	2015 / 16	13	17	Sanders, Matthew R	1989 / 90	13	13	4

4TH GRADE - HIGHEST TEAM SCORE

Total		Season	Overs	Opponent	Venue
5 / 418	dec	2006 / 07	80	Mosman	Allan Border Oval
5 / 373		1990 / 91	ua	Sydney University	ua
6 / 366	dec	2018 / 19	80	Bankstown	David Phillips North
6 / 364		2019 / 20	80	North Sydney	Tunks Park
5 / 361	dec	2012 / 13	80	Penrith	David Phillips South
9 / 359	dec	2009 / 10	80	Blacktown	David Phillips North
3 / 352	dec	2009 / 10	71	Hawkesbury	David Phillips North
5 / 348	dec	2011 / 12	69	Hawkesbury	David Phillips South
2/347	dec	2022 / 23	69	Sydney	Birchgrove Oval
8 / 344		1983 / 84	ua	Gordon	ua

FIFTH GRADE RECORDS

5TH GRADE - BATTING AGGREGATE

Runs	Name	Season	Mts	Inns	NO	HS	Avge	S/R	50s	100s	4s	6s
590	Lindsay,Andrew	1996 / 97	ua	15	2	138	45.38	ua	4	1	ua	ua
550	Vonwiller, Christoph C	1996 / 97	ua	19	4	101*	36.67	ua	3	1	ua	ua
519	Robson, James G	2005 / 06	16	14	3	90	47.18	45.97	4	0	41	0
507	Robson, James G	2002 / 03	16	17	4	111*	39.00	ua	2	1	33	0
504	Epstein, Anthony	1981 / 82	13	18	0	59	28.00	ua	3	0	ua	ua
500	Sanders, Matthew R	1996 / 97	ua	14	1	72	38.46	ua	4	0	ua	ua
482	Taylor, Alexander J	1981 / 82	16	17	1	67	30.13	ua	4	0	ua	ua
444	Cutler, Jeffrey N	1976 / 77	12	19	2	101*	26.12	ua	1	1	ua	ua
436	Gerber,Simon B H	2002 / 03	13	15	1	92	31.14	ua	3	0	54	0
432	Epstein, Anthony	1977 / 78	14	19	3	70*	27.00	ua	2	0	ua	ua

5TH GRADE - BATTING AVERAGE

Avge	Name	Season	Mts	Inns	NO	HS	Runs	S/R	50s	100s	4s	6s
259.00	Stamm,Jeremy	1997 / 98	2	2	1	201*	259	na	1	1	na	na
133.00	Raffan, Neil G H	2007 / 08	2	2	0	148	266	52.26	0	2	34	0
85.20	Robson, James G	2006 / 07	11	9	4	165*	426	76.48	3	1	50	3
83.67	Bell,David E	2001 / 02	3	3	0	104	251	na	2	1	24	2
80.00	Dejong,Steven	2001 / 02	4	4	0	119	320	na	1	2	41	0
70.25	Goldsmith, David	1980 / 81	5	5	1	80	281	na	4	0	na	na
63.40	Robson, Angus J	2006 / 07	5	5	0	162	317	64.69	1	1	38	0
63.33	Zavos,Zachery	1997 / 98	7	7	1	101*	380	na	1	2	na	na
57.86	Madden,Keith	1980 / 81	11	12	5	78*	405	na	4	0	na	na
56.83	Gerber, Simon B H	1994 / 95	na	9	3	100	341	na	2	1	na	na

5TH GRADE - HIGHEST SCORE

Score	Name	Season	Balls	Mins	4s	6s	Opponent	Venue
222	Bowcock, Daniel S	1996 / 97	ua	185	35	2	North Sydney	David Phillips South
201*	Stamm, Jeremy	1997 / 98	ua	ua	ua	ua	Western Suburbs	David Phillips South
200	Azhar, Ashlee B	2003 / 04	ua	304	18	7	UTS Balmain	David Phillips South
195	Chandra,Sandeep	2000 / 01	ua	ua	ua	ua	ua	ua .
173	Martel, Jock B	1992 / 93	ua	ua	ua	ua	Hawkesbury	David Phillips North
167	Roper, Danniel	1985 / 86	ua	ua	ua	ua	Northern Districts	ua .
165*	Robson, James G	2006 / 07	230	238	25	2	Sutherland	Tonkin Park
162	Robson, Angus J	2006 / 07	209	239	22	0	Bankstown	David Phillips South
153*	Day,Phillip	1981 / 82	ua	ua	ua	ua	Central Cumberland	ua .
148	Raffan,Neil G H	2007 / 08	285	272	20	0	Sydney University	David Phillips South

5TH GRADE - BOWLING AGGREGATE

Wkts	Name	Season	Mts	Overs	Mdns	Runs	Avge	S/R	Econ	B/B	5wi
58	Stark,Robert W	2001 / 02	15	344.5	124	743	12.81	35.67	2.15	7 - 25	4
53	Merrell,Ralph W	1977 / 78	ua	205.7	15	793	14.96	31.08	3.85	6 - 51	4
43	Stark,Robert W	2002 / 03	12	214.1	44	634	14.74	29.88	2.96	8 - 16	3
41	Gregg,Michael J	1986 / 87	9	225	54	578	14.10	32.93	2.57	7 - 40	2
40	Hetherington, William	1977 / 78	8	130.1	28	265	6.63	26.03	2.04	8 - 48	2

40	Singh, Gurnoor	2017 / 18	13	186.2	32	616	15.40	27.95	3.31	6 - 46	3
40	Wiblin,S G	1974 / 75	13	180	26	698	17.45	36.00	3.88	6 - 69	1
39	McManis,Philip G	1976 / 77	6	128.7	20	488	12.51	26.44	3.79	7 - 35	3
35	Gale.Christopher	1981 / 82	12	261	65	647	18.49	44.74	2.48	ua	ua

5TH GRADE - BOWLING AVERAGE

Avge	Name	Season	Mts	Overs	Mdns	Wkts	Runs	S/R	Econ	B/B	5wi
5.24	Graham,David	1987 / 88	4	54	11	25	131	12.96	2.43	8 - 48	1
6.60	Perger,Nigel	1976 / 77	3	43	11	15	99	22.93	2.30	ua	ua
6.63	Hetherington,William	1977 / 78	8	130.1	28	40	265	26.03	2.04	8 - 48	2
8.96	Holt, Gregory	1981 / 82	7	88	22	26	233	20.31	2.65	6 - 46	3
9.39	Ryan, Michael B	1988 / 89	6	92	25	23	216	24.00	2.35	7 - 40	1
10.00	Vonwiller, Christoph C	1997 / 98	7	81.2	17	20	200	24.40	2.46	6 - 60	1
10.11	Haradasa, Derick K C	1975 / 76	7	109	16	27	273	32.30	2.50	6 - 38	3
10.56	Kaushik,Shubham	2020 / 21	9	73.2	21	18	190	24.44	2.59	6 - 20	1
10.74	Thompson,Patrick G	1978 / 79	4	63	14	19	204	26.53	3.24	7 - 40	2
11.47	Martin, John	1988 / 89	11	71	16	15	172	28.40	2.42	4 - 17	ua

5TH GRADE - BEST BOWLING

Figures	Name	Season	Overs	Opponent	Venue
8 / 16	Stark,Robert W	2002 / 03	14.5	Manly Warringah	David Phillips South
8 / 30	Hamilton,Steven	1976 / 77	ua	Northern Districts	ua
8 / 48	Hetherington,William	1977 / 78	ua	Central Cumberland	ua
8 / 48	Graham,David	1987 / 88	ua	North Sydney	ua
8 / 51	Newton,G	1982 / 83	ua	Southern Districts	ua
8 / 58	Stephen,Darren J	2003 / 04	29.2	Randwick-Petersham	Kensington Oval
7 / 19	Quinlin,David	1990 / 91	ua	Parramatta	ua
7 / 25	Stark,Robert W	2001 / 02	14	Parramatta	Coleman Oval
7 / 26	Varatharajan,Giri	1984 / 85	17	Waverley	ua
7 / 29	McKendry, Anthony T	1979 / 80	ua	North Sydney	ua

5TH GRADE - BOWLING - 10 WICKETS IN A MATCH

1975/76	6/42 & 5/46	VS.	Sydney University	D.K.C.Haradasa
1976/77	5b 7/36 & 3/25	VS.	North Sydney	P.W.Watkins
1977/78	5b 8/48 & 3/33	VS.	Central Cumberland(B)	W.Hetherington
1982/83	5a 8/51 & 4/43	VS.	Southern Districts	G.Newton
1996/97	6/20 & 4/18	VS.	?	J.Finlay
2001/02	7/34 & 7/25	VS.	Parramata	R.W.Stark

5TH GRADE - BOWLING - HAT TRICKS

1976/77 5/32 vs. ? N.Perger 1994/95 3/10 vs. ? R.W.Stark

5TH GRADE - FIELDING & WICKET KEEPING

Catches		_				_			
(Fielder)	Name	Season	Mts	W/K Dis.	Name	Season	Mts	W/K Catches	St.
12	Gonski,Steven	1976 / 77	11	45	Coleman, Andrew J	2017 / 18	15	36	9
11	Tinyow,D	1979 / 80	11	31	Barford, John P	1981 / 82	16	29	2
11	Madden,Keith	1981 / 82	15	29	Mitchell,Peter B	2002 / 03	16	23	6
11	Sheperd,Glen R	1997 / 98	12	28	Williams, Charles D	2020 / 21	14	23	5
11	Quinlin,David	2000 / 01	15	28	Brener, Jonathan R	2021 / 22	13	18	10
11	Stark,Robert W	2001 / 02	15	27	Williams, Charles D	2018 / 19	9	26	1
10	Joyce,John	1984 / 85	15	26	Sanders, Matthew R	1996 / 97	ua	22	4
10	Crowl,Samuel J	2005 / 06	11	26	Madden,Keith	1978 / 79	ua	21	5
10	Kargas,Evan	2005 / 06	9	25	Barford, John P	1977 / 78	12	22	3
10	Mulvenna, Daniel R	2015 / 16	9.5	24	MacFarlane, John D	1976 / 77	13	22	2

5TH GRADE - HIGHEST TEAM SCORE

THOTIE	51 1E/(III 0001(E				
	Season	Overs	Opponent	Venue	
	1996 / 97	ua	North Sydney	ua	
dec	1977 / 78	ua	Sutherland	ua	
	2005 / 06	138.4	Campbelltown-Camden	Village Green	
dec	2005 / 06	82	Sydney University	David Phillips South	
dec	1995 / 96	ua	Bankstown	ua	
dec	2002 / 03	88	Parramatta	David Phillips South	
dec	2006 / 07	80	Bankstown	David Phillips South	
dec	2018 / 19	80	Manly-Warringah	David Phillips North	
dec	2016 / 17	72	Hawkesbury	David Phillips North	
dec	1992 / 93	ua	Hawkesbury	David Phillips South	
	dec dec dec dec dec dec	dec 1996 / 97 dec 1977 / 78 2005 / 06 dec 2005 / 06 dec 1995 / 96 dec 2002 / 03 dec 2006 / 07 dec 2018 / 19 dec 2016 / 17	Season Overs 1996 / 97 ua dec 1977 / 78 ua 2005 / 06 138.4 dec 2005 / 06 82 dec 1995 / 96 ua dec 2002 / 03 88 dec 2006 / 07 80 dec 2018 / 19 80 dec 2016 / 17 72	Season Overs Opponent 1996 / 97 ua North Sydney dec 1977 / 78 ua Sutherland 2005 / 06 138.4 Campbelltown-Camden dec 2005 / 06 82 Sydney University dec 1995 / 96 ua Bankstown dec 2002 / 03 88 Parramatta dec 2006 / 07 80 Bankstown dec 2018 / 19 80 Manly-Warringah dec 2016 / 17 72 Hawkesbury	Season Overs Opponent Venue 1996 / 97 ua North Sydney ua dec 1977 / 78 ua Sutherland ua 2005 / 06 138.4 Campbelltown-Camden Village Green dec 2005 / 06 82 Sydney University David Phillips South dec 1995 / 96 ua Bankstown ua dec 2002 / 03 88 Parramatta David Phillips South dec 2006 / 07 80 Bankstown David Phillips South dec 2018 / 19 80 Manly-Warringah David Phillips North dec 2016 / 17 72 Hawkesbury David Phillips North

POIDEVIN-GRAY SHIELD RECORDS

POIDEVIN GRAY SHIELD - BATTING AGGREGATE

Runs	Name	Season	Mts	Inns	NO	HS	Avge	S/R	50s	100s	4s	6s
391	Attenborough, Jack RK	2019 / 20	7	7	1	160*	65.17	87.87	1	2	38	1
323	Cooper,Tom L W	2007 / 08	7	7	1	100*	53.83	102.54	2	1	45	7
320	Chapman, Christopher J	1975 / 76	5	6	1	121*	64.00	72.73	2	1	40	2
304	Christian, Daniel T	2002 / 03	5	5	0	102	60.80	99.35	1	2	42	2
299	Day,James R F	2005 / 06	8	8	2	75*	49.83	78.89	2	0	23	5
297	Brook,Harry C	2018 / 19	5	5	0	86	59.40	138.14	3	0	32	10
276	Lollback,Mark	1990 / 91	ua	8	0	73	34.50	ua	2	0	ua	ua
265	Dixon, James S	1980 / 81	5	6	0	65	44.17	ua	3	0	ua	ua
263	Cooper,Tom L W	2005 / 06	6	6	1	74*	52.60	110.50	2	0	42	4
263	McKay,Stuart W	2005 / 06	8	8	1	92	37.57	66.75	1	0	27	1

Avge	RAY SHIELD - BATTING Player Name	Season	Mts	Inns	NO		HS	Runs	S/R	50s	100	Os 4s	6s
163.00	Hoare,Todd J	1997 / 98	2	2	1		101	163	ua	1	100		ua
130.50	Robson,James G	1976 / 77	5	5	3		89	261		2	0		
				5 7	3 1		69 160*		ua		2		ua
65.17	Attenborough, Jack R K		7					391	87.87	1			1
64.00	Chapman, Christopher		5	6	1		121*	320	72.73	2	1		2
60.80	Christian, Daniel T	2002 / 03	5	5	0		102	304	99.35	1	2		2
59.40	Brook,Harry C	2018 / 19	5	5	0		86	297	138.14	3	0		10
56.25	Wakim,Charles A	2010 / 11	5	5	1		95*	225	119.05	3	0		2
54.67	Robson,Angus J	2010 / 11	4	4	1		130*	164	79.61	0	1		1
53.83	Cooper,Tom L W	2007 / 08	7	7	1	1	100*	323	102.54	2	1	45	7
52.75	Paine, Michael K	1993 / 94	5	5	1		92*	211	ua	1	0	ua	ua
DIDEVIN G	RAY SHIELD - HIGHEST	Γ SCORE											
Score	Name	Season	Balls	Mins	4s	6s	Oppone	ent		١	/enue		
171*	Hamman,Rowan M K	1998 / 99	ua	ua	ua	ua		Suburbs		L	ıa		
160*	Attenborough, Jack R I		147	184	14	0	St. Geor					hillips South	
130*	Robson, Angus J	2010 / 11	153	195	13	1	St.Georg	•			Hurstville	•	
127	Batchelor, Oliver R	2015 / 16	127	181	16	0		n Districts			/illage G		
123	Attenborough, Jack R I		142	172	15	1		/arringah			_	hillips South	
121*	Chapman, Christopher		159	176	19	0	Gordon	varringari				ood Oval	
120*	Williams, David L	1974 / 75	ua	236	8	1	Waverle				Naverle:		
114*	Elliott, Michael R	2000 / 01	ua	ua	10	4	St.Georg	_			/illage G		
110	Jacobs,Alan J	1973 / 74	ua	ua	ua	ua		University			/illage G	⊰reen	
109	Johnson, Andrew W	1993 / 94	ua	ua	ua	ua	Petersha	am-Marric	kville	ι	ıa		
•													
	RAY SHIELD - BOWLIN												
Wkts	Name	Season M	ts	Overs	Mdns	s	Runs	Avge	S/R	E	con	B/B	5wi
35	Watson, Gregory G	1975 / 76	7	123.1	33		301	8.60	28.14	2	2.44	ua	5
25	Brown, Craig A		7	82.4	13		292	11.68	26.40		3.54	7 - 31	2
23	Lawson, Geoffrey F		5	89.7	23		246	10.70	31.26		2.74	7 - 43	2
23	,		9	151	33		390	16.76	39.39		2.7 4 2.58	7 - 43 7 - 44	1
	Fleming,Atticus												
22	Robson,Samuel D		7	64	14		214	9.73	17.45		3.34	6 - 28	1
20	Sinclair,Peter		9	90	16		257	12.85	27.00		2.86	4 - 28	0
20	Fleming,Atticus		ıa	129	45		287	14.35	38.70		2.22	6 - 51	ua
18	Le Lievre,Hugh M J	2007 / 08	7	57.2	13		177	9.83	19.11	3	3.09	5 - 32	1
18	McCallum,Alistair	1988 / 89	9	91	21		271	15.06	30.33	2	2.98	5 - 57	1
17	White, Declan O D	2014 / 15	5	46.1	7		160	9.41	16.29	3	3.47	4 - 26	0
•													
DIDEVIN G	RAY SHIELD - BOWLIN	G AVERAGE											
Avge	Name	Seasor	1 M	ts 0	vers	Mdns	s Wkts	Runs	s S/R		Econ	B/B	5wi
7.00	Hamwood,Mark	1981 / 8			30.3	19	15	105	24.20		1.74	6 - 46	2
	· · · · · · · · · · · · · · · · · · ·				22.5		12	93				4 - 28	0
7.75	Medley,Ryan J	2007 / 0				0			11.42		4.07		
8.38	O'Brien,Stephen P	1985 / 8			24	ua	8	67	18.00		2.79	ua	ua
8.60	Watson, Gregory G	1975 / 7			23.1	33	35	301	28.14		2.44	ua	5
9.41	White, Declan O D	2014 / 1			16.1	7	17	160	16.29		3.47	4 - 26	0
9.73	Robson,Samuel D	2005 / 0	6	7	64	14	22	214	17.45	5	3.34	6 - 28	1
9.83	Le Lievre, Hugh M J	2007 / 0	8	7 5	57.2	13	18	177	19.11		3.09	5 - 32	1
10.60	Christian, Daniel T	1999 / 0	0	5	48	4	15	159	19.20)	3.31	5 - 33	1
10.70	Lawson, Geoffrey F	1976 / 7		5 8	39.7	23	23	246	31.26		2.74	7 - 43	2
11.00	Atallah,Marcus M	2016 / 1			57.5	13	15	165	23 13		2 85	4 – 20	0
	,	20.07											·
OIDEVIN G	RAY SHIELD - BEST BO	OWI ING											
Figures	Name	Season		Overs	Oppor	ent			V	enue			
	Brown, Craig A						Aprei planilla				Green		
7 / 31	, ,	1974 / 75		17			// Arrickville	;					
7 / 43	Lawson, Geoffrey F	1976 / 77		22			berland			CG No		S	
7 / 44	Fleming,Atticus	1988 / 89		20	Suther						hillips S	outh	
7 / 60	Lawson, Geoffrey F	1977 / 78		15	Randw						Green		
6 / 23	Medley,Ryan J	2008 / 09		9.3	Parran	natta			Vi	llage	Green		
6 / 28	Robson,Samuel D	2005 / 06		10	Penrith	1			Vi	llage	Green		
6 / 42	Robson, James G	1974 / 75		14.6	Randw	rick			Co	oogee	Oval		
6 / 46	Hamwood,Mark	1981 / 82		23	Sydne	y Univ	ersity		ua	_			
6 / 48	Ryan, Michael B	1980 / 81		20	Sydne				ua				
6 / 51	Fleming, Atticus	1989 / 90		ua	Manly				ua				
	. 3,				,		J- ·		30				
OIDEVING	RAY SHIELD - FIELDING	G & WICKFT KF	EPING										
Catches	Name	Season	Mts	W/K	Nan	no			Seasor	,	Mts	W/K	St.
(Fielder)	Hullio	Jeasuli	IVILS	Dis.	ivali				Jeasul	•	IVILO	Catches	Ji.
	Doboon Inno C	4075 / 70			K 111	alou ii Li	Dieber		2005 / 2	c			
10	Robson, James G	1975 / 76		14			i,Richard		2005 / 0		8	7	7
9	Martin, Timothy	1997 / 98		14			enjamin P		2008 / 0		6	7	7
9	Scoble,Thomas J	2019 / 20		13			drew M		1999 / 0		7	10	3
7	Brown, Craig A	1974 / 75	7	13	Niko	olovski	i,Richard		2004 / 0	5	7	11	2
7	Scolari,Peter L	1983 / 84	4	12	Mal	adav.L	_ewin R		2015 / 1	6	5	11	1
7	Robson,Samuel D	2005 / 06		12			tthew R		2017 / 1		7	11	1
	Chapman, Christopher			11			teven J		1975 / 7		4	10	1
6	Abbott, John	1988 / 89		11		,	lichael		1988 / 8		9	7	4
6											7	5	
6	· ·			10			avid R		1974 / 7			5 10	5
6 6	Sinclair,Peter	1988 / 89		10	Little	e,Davi	αA		1989 / 9	U	ua	1(1)	0
6 6 6	Sinclair,Peter Robson,Angus J	2011 / 12		_	A	^	alaan 8.5		00011-				
6 6	Sinclair,Peter			10			drew M		2001 / 0	2	5	6	4
6 6 6	Sinclair,Peter Robson,Angus J	2011 / 12		10 10	Smi	th,Rog	ger T		2003 / 0	2 4	5 4	6 9	4 1
6 6 6	Sinclair,Peter Robson,Angus J	2011 / 12		10	Smi	th,Rog				2 4	5	6	4
6 6 6	Sinclair,Peter Robson,Angus J Brook,Harry C	2011 / 12 2018 / 19	5	10 10	Smi	th,Rog	ger T		2003 / 0	2 4	5 4	6 9	4 1
6 6 6	Sinclair,Peter Robson,Angus J	2011 / 12 2018 / 19	5	10 10	Smi	th,Rog	ger T		2003 / 0 2013 / 1	2 4 4	5 4	6 9	4 1
6 6 6	Sinclair,Peter Robson,Angus J Brook,Harry C	2011 / 12 2018 / 19	5	10 10 10	Smi	th,Rog	ger T		2003 / 0	2 4 4	5 4	6 9	4 1
6 6 6 6 DIDEVIN G	Sinclair,Peter Robson,Angus J Brook,Harry C RAY SHIELD - HIGHEST Se	2011 / 12 2018 / 19 F TEAM SCORE	5	10 10 10 0	Smi Bas	th,Rog	ger T		2003 / 0 2013 / 1	2 4 4	5 4	6 9	4 1

8 / 314	2022 / 23	50	Gordon	Chatswood Oval
5 / 311	2005 / 06	50	North Sydney	North Sydney 2
7 / 307	2019 / 20	49.1	St. George	David Phillips South
5 / 290	2015 / 16	50	Northern Districts	Village Green
8 / 283	2008 / 09	50	Parramatta	Village Green
3 / 279	2010 / 11	50	St.George	Hurstville Oval
7 / 276	1990 / 91	ua	Western Suburbs	ua
9 / 271	2007 / 08	50	North Sydney	Village Green
9 / 262	2014 / 15	50	Gordon	Village Green

9 / 2 9 / 2		2007 / 08 2014 / 15		50 50	North Syd	ney			Village			
3/2	.02	2014 / 13		50	Gordon				village	Green		
A 14/	Caesa Care	D=4		_								
<u>A.W.</u>	GREEN SHIE	LD REC	ORD	<u>s</u>								
	N SHIELD - BATTING A	AGGREGATE										
Runs	Name	Season	Mts	Inns	NO	HS	Avge	S/R	50s	100s	4s	6s
410	Jagot,Thomas A	2011 / 12	9	9	2	108	58.57	73.74	3	1	46	7
365	Christian, Daniel T	1998 / 99	7	7	2	163*	73.00	ua	2	1	44	4
347	Everitt, Nicholas L	2019 / 20	7	7	1	105	57.83	89.90	1	2	33	4
327	Attenborough, Jack R		6	6	1	116*	65.40	84.28	0	2	35	2
288	Gillard, Joseph A	2020 / 21	7	7	-	108	41.14	53.43	1	1	10	2
287	Churchill,Zachary J	2011 / 12	9	9	3	61*	47.83	63.64	1	0	28	1
282	Robson,Angus J	2007 / 08	7	7	1	104*	47.00	57.55	2	1	33	0
278	Henry,Thomas J	2012 / 13	8	8	1	94	39.71	55.71	2	0	25	4
270	Everitt, Nicholas L	2020 / 21	7 7	7 7	1 1	77 124*	45.00	74.59	1 1	- 1	30 22	2
250	Gray,Scott	2008 / 09	1	1	1	124"	41.67	81.70	1	1	22	2
A W GREE	N SHIELD - BATTING A	VERAGE										
Name	Name	Season	Mts	Inns	NO	HS	Runs	S/R	50s	100s	4s	6s
73.00	Christian, Daniel T	1998 / 99		7	2	163*	365	ua	2	1	44	4
65.40	Attenborough, Jack R K			6	1	116*	327	84.28	0	5	35	2
58.57	Jagot, Thomas A	2011 / 12		9	2	108	410	73.74	3	1	46	7
57.83	Everitt, Nicholas L	2019 / 20		7	1	105	347	89.90	1	2	33	4
54.25	Erickson, Jack A	2011 / 12		7	3	119*	217	58.81	Ö	1	26	0
47.83	Churchill, Zachary J	2011 / 12		9	3	61*	287	63.64	1	0	28	1
47.00	Robson, Angus J	2017 / 12	7	7	1	104*	282	57.55	2	1	33	0
45.00	Everitt, Nicholas L	2020 / 21	7	7	1	77	270	74.59	1	-	30	-
43.30	Attenborough, Jack R K		6	6	1	83*	217	59.45	2	0	22	0
41.67	Gray,Scott	2008 / 09		7	1	124*	250	81.70	1	1	22	2
	0.4,,000.	20007.00	•	•	•			00	•	•		-
A.W.GREE	N SHIELD - HIGHEST S	SCORE										
Score	Name	Season	Balls	Mins	4s	6s Opp	onent		,	Venue		
163*	Christian, Daniel T	1998 / 99	151	206	21	0 Pete	ersham-M	arrickville	,	Village Gre	een	
124*	Gray,Scott	2008 / 09	130	168	13	0 Hav	vkesbury		,	Village Gre	een	
119*	Erickson, Jack A	2011 / 12	164	190	16	0 Gor	don		,	Village Gre	een	
116*	Attenborough, Jack R K	2017 / 18	141	193	11	1 Mos	sman			David Philli	ips North	
116	Gillard, Joseph A	2019 / 20	148	198	9	0 Blad	cktown			David Philli	ips South	
114	Attenborough, Jack R K	2017 / 18	116	168	13	1 Gor	don			David Philli	ips South	
108	Jagot, Thomas A	2011 / 12	137	175	15	1 Par	ramatta		,	Village Gre	en .	
108	Gillard, Joseph A	2020 / 21	140	190	5	2 Wes	stern Subi	urbs		David Philli		
105*	McCarthy, Hayden D	2021 / 22										
	Miccartify, Haydell D	2021122	152	180	8	0 Pen	ırith			David Philli	ips South	
105	Everitt, Nicholas	2019 / 20	119	180 155	8 10		ırith vkesbury			David Philli David Philli	•	
105	Everitt, Nicholas	2019 / 20	119								•	
105 A.W.GREE	Everitt,Nicholas N SHIELD - BOWLING	2019 / 20 AGGREGAT	119 E	155	10	1 Hav	vkesbury	0/2		David Philli	ips South	
105 A.W.GREE Wkts	Everitt, Nicholas N SHIELD - BOWLING Name	2019 / 20 AGGREGATI Season	119 E Mts	155 Overs	10 Mdns	1 Hav	vkesbury Avge	S/R	Econ	David Philli	ips South	5wi
A.W.GREE Wkts 16	Everitt, Nicholas N SHIELD - BOWLING Name Langdon, Andrew P	2019 / 20 AGGREGATI Season 1998 / 99	119 E Mts 7	155 Overs 79	10 Mdns 29	1 Hav Runs 171	Avge	29.63	Econ 2.16	David Philli	B/B	0
105 A.W.GREE Wkts 16 14	Everitt, Nicholas N SHIELD - BOWLING Name Langdon, Andrew P White, Declan O D	2019 / 20 AGGREGATI Season 1998 / 99 2012 / 13	119 E Mts 7 7	79 63.4	10 Mdns 29 16	1 Hav	Avge 10.69 8.86	29.63 27.29	Econ 2.16 1.95	David Philli 1	B/B 1 - 7 - 21	0
105 A.W.GREE Wkts 16 14 14	Everitt, Nicholas N SHIELD - BOWLING Name Langdon, Andrew P White, Declan O D Carr, Daniel J	2019 / 20 AGGREGATI Season 1998 / 99 2012 / 13 2012 / 13	119 Mts 7 7 7	79 63.4 53.2	10 Mdns 29 16 9	Runs 171 124 129	Avge 10.69 8.86 9.21	29.63 27.29 22.86	2.16 1.95 2.42	David Philli 1	B/B I - 7 - 21 I - 8	0 1 0
105 A.W.GREE Wkts 16 14 14 14	Everitt, Nicholas N SHIELD - BOWLING Name Langdon, Andrew P White, Declan O D Carr, Daniel J Medley, Ryan J	2019 / 20 AGGREGATI Season 1998 / 99 2012 / 13 2012 / 13 2004 / 05	119 E Mts 7 7 7 7	79 63.4 53.2 61.5	10 Mdns 29 16 9 18	Runs 171 124 129 161	Avge 10.69 8.86 9.21 11.50	29.63 27.29 22.86 26.50	Econ 2.16 1.95 2.42 2.60	David Philli 4 5 4 5	B/B I - 7 - 21 I - 8 - 16	0 1 0 1
105 A.W.GREE Wkts 16 14 14 14	N SHIELD - BOWLING Name Langdon,Andrew P White,Declan O D Carr,Daniel J Medley,Ryan J Bell Bird,Tom F	2019 / 20 AGGREGATI Season 1998 / 99 2012 / 13 2012 / 13 2004 / 05 2017 / 18	119 E Mts 7 7 7 7 7	79 63.4 53.2 61.5 61	10 Mdns 29 16 9 18 6	Runs 171 124 129 161 179	Avge 10.69 8.86 9.21 11.50 12.79	29.63 27.29 22.86 26.50 26.14	2.16 1.95 2.42 2.60 2.93	David Philli 1	B/B I - 7 - 21 I - 8 - 16 - 28	0 1 0 1 0
105 A.W.GREE Wkts 16 14 14 14 14 14	N SHIELD - BOWLING Name Langdon,Andrew P White,Declan O D Carr,Daniel J Medley,Ryan J Bell Bird,Tom F Parsons,Eriq L	2019 / 20 AGGREGATI Season 1998 / 99 2012 / 13 2012 / 13 2004 / 05 2017 / 18 2006 / 07	119 E Mts 7 7 7 7 7 7	79 63.4 53.2 61.5 61 61.2	10 Mdns 29 16 9 18 6 14	Runs 171 124 129 161 179 192	Avge 10.69 8.86 9.21 11.50 12.79 13.71	29.63 27.29 22.86 26.50 26.14 26.29	2.16 1.95 2.42 2.60 2.93 3.13	David Philli 1	B/B 1 - 7 - 21 1 - 8 - 16 - 28 - 27	0 1 0 1 0
105 A.W.GREE Wkts 16 14 14 14 14 14	Everitt, Nicholas IN SHIELD - BOWLING Name Langdon, Andrew P White, Declan O D Carr, Daniel J Medley, Ryan J Bell Bird, Tom F Parsons, Eriq L Venianakis, John A	2019 / 20 AGGREGATI Season 1998 / 99 2012 / 13 2012 / 13 2004 / 05 2017 / 18 2006 / 07 2012 / 13	119 E Mts 7 7 7 7 7 7 8	79 63.4 53.2 61.5 61 61.2 78.2	10 Mdns 29 16 9 18 6 14 13	Runs 171 124 129 161 179 192 206	Avge 10.69 8.86 9.21 11.50 12.79 13.71 14.71	29.63 27.29 22.86 26.50 26.14 26.29 33.57	2.16 1.95 2.42 2.60 2.93 3.13 2.63	David Philli 4 5 4 5 4 4 4	B/B 1 - 7 - 21 1 - 8 - 16 - 28 - 27 - 22	0 1 0 1 0 0
105 A.W.GREE Wkts 16 14 14 14 14 14 14	N SHIELD - BOWLING Name Langdon,Andrew P White,Declan O D Carr,Daniel J Medley,Ryan J Bell Bird,Tom F Parsons,Eriq L Venianakis,John A Matthews,Nolan G P	2019 / 20 AGGREGATI Season 1998 / 99 2012 / 13 2004 / 05 2017 / 18 2006 / 07 2012 / 13 2003 / 04	119 Mts 7 7 7 7 7 7 7 7	79 63.4 53.2 61.5 61 61.2 78.2 49.2	10 Mdns 29 16 9 18 6 14 13 13	Runs 171 124 129 161 179 192 206 233	Avge 10.69 8.86 9.21 11.50 12.79 13.71 14.71 16.64	29.63 27.29 22.86 26.50 26.14 26.29 33.57 21.14	2.16 1.95 2.42 2.60 2.93 3.13 2.63 4.72	David Philli 4 5 4 5 4 4 4 4	B/B 1 - 7 - 21 1 - 8 - 16 - 28 - 27 - 22 - 21	0 1 0 1 0 0 0
105 A.W.GREE Wkts 16 14 14 14 14 14 14 14 14	Everitt, Nicholas N SHIELD - BOWLING Name Langdon, Andrew P White, Declan O D Carr, Daniel J Medley, Ryan J Bell Bird, Tom F Parsons, Eriq L Venianakis, John A Matthews, Nolan G P Murphy, Sameer K	2019 / 20 AGGREGATI Season 1998 / 99 2012 / 13 2012 / 13 2004 / 05 2017 / 18 2006 / 07 2012 / 13 2003 / 04 2013 / 14	119 E Mts 7 7 7 7 7 7 7 7 7 7 7	79 63.4 53.2 61.5 61 61.2 78.2 49.2 69.1	10 Mdns 29 16 9 18 6 14 13 13 9	Runs 171 124 129 161 179 192 206 233 236	Avge 10.69 8.86 9.21 11.50 12.79 13.71 14.71 16.64 16.86	29.63 27.29 22.86 26.50 26.14 26.29 33.57 21.14 29.64	Econ 2.16 1.95 2.42 2.60 2.93 3.13 2.63 4.72 3.41	David Philli 4 5 4 5 4 4 4 4 4	B/B 1 - 7 - 21 1 - 8 - 16 - 28 - 27 - 22 - 21 - 28	0 1 0 1 0 0 0
105 A.W.GREE Wkts 16 14 14 14 14 14 14 14	N SHIELD - BOWLING Name Langdon,Andrew P White,Declan O D Carr,Daniel J Medley,Ryan J Bell Bird,Tom F Parsons,Eriq L Venianakis,John A Matthews,Nolan G P	2019 / 20 AGGREGATI Season 1998 / 99 2012 / 13 2012 / 13 2004 / 05 2017 / 18 2006 / 07 2012 / 13 2003 / 04 2013 / 14	119 Mts 7 7 7 7 7 7 7 7	79 63.4 53.2 61.5 61 61.2 78.2 49.2	10 Mdns 29 16 9 18 6 14 13 13	Runs 171 124 129 161 179 192 206 233	Avge 10.69 8.86 9.21 11.50 12.79 13.71 14.71 16.64	29.63 27.29 22.86 26.50 26.14 26.29 33.57 21.14	2.16 1.95 2.42 2.60 2.93 3.13 2.63 4.72	David Philli 4 5 4 5 4 4 4 4 4	B/B 1 - 7 - 21 1 - 8 - 16 - 28 - 27 - 22 - 21	0 1 0 1 0 0 0
105 A.W.GREE Wkts 16 14 14 14 14 14 14 14 14 14	Everitt, Nicholas N SHIELD - BOWLING Name Langdon, Andrew P White, Declan O D Carr, Daniel J Medley, Ryan J Bell Bird, Tom F Parsons, Eriq L Venianakis, John A Matthews, Nolan G P Murphy, Sameer K Kellaway, Nicholas D L	2019 / 20 AGGREGATI Season 1998 / 99 2012 / 13 2004 / 05 2017 / 18 2006 / 07 2012 / 13 2003 / 04 2013 / 14 2011 / 12	119 E Mts 7 7 7 7 7 7 7 7 7 7 7	79 63.4 53.2 61.5 61 61.2 78.2 49.2 69.1	10 Mdns 29 16 9 18 6 14 13 13 9	Runs 171 124 129 161 179 192 206 233 236	Avge 10.69 8.86 9.21 11.50 12.79 13.71 14.71 16.64 16.86	29.63 27.29 22.86 26.50 26.14 26.29 33.57 21.14 29.64	Econ 2.16 1.95 2.42 2.60 2.93 3.13 2.63 4.72 3.41	David Philli 4 5 4 5 4 4 4 4 4	B/B 1 - 7 - 21 1 - 8 - 16 - 28 - 27 - 22 - 21 - 28	0 1 0 1 0 0 0
A.W.GREE Wkts 16 14 14 14 14 14 14 14 14 14 14 14 A.W.GREE	Everitt, Nicholas N SHIELD - BOWLING Name Langdon, Andrew P White, Declan O D Carr, Daniel J Medley, Ryan J Bell Bird, Tom F Parsons, Eriq L Venianakis, John A Matthews, Nolan G P Murphy, Sameer K Kellaway, Nicholas D L	2019 / 20 AGGREGATI Season 1998 / 99 2012 / 13 2012 / 13 2004 / 05 2017 / 18 2006 / 07 2012 / 13 2003 / 04 2013 / 14 2011 / 12 AVERAGE	119 E Mts 7 7 7 7 7 7 7 9	79 63.4 53.2 61.5 61 61.2 78.2 49.2 69.1 88.3	10 Mdns 29 16 9 18 6 14 13 13 9 17	Runs 171 124 129 161 179 192 206 233 236 241	Avge 10.69 8.86 9.21 11.50 12.79 13.71 14.71 16.64 16.86 17.21	29.63 27.29 22.86 26.50 26.14 26.29 33.57 21.14 29.64 37.93	Econ 2.16 1.95 2.42 2.60 2.93 3.13 2.63 4.72 3.41 2.72	David Philli 4 5 4 5 4 4 4 4 2	B/B I - 7 - 21 I - 8 - 16 - 28 - 27 - 22 - 21 - 28 - 13	0 1 0 1 0 0 0 0 0
A.W.GREE Wkts 16 14 14 14 14 14 14 14 14 14 A.W.GREE Avge	Everitt, Nicholas N SHIELD - BOWLING Name Langdon, Andrew P White, Declan O D Carr, Daniel J Medley, Ryan J Bell Bird, Tom F Parsons, Eriq L Venianakis, John A Matthews, Nolan G P Murphy, Sameer K Kellaway, Nicholas D L N SHIELD - BOWLING Name	2019 / 20 AGGREGATI Season 1998 / 99 2012 / 13 2012 / 13 2004 / 05 2017 / 18 2006 / 07 2012 / 13 2003 / 04 2013 / 14 2011 / 12 AVERAGE Season	119 E Mts 7 7 7 7 7 7 7 9	Overs 79 63.4 53.2 61.5 61 61.2 78.2 49.2 69.1 88.3 Overs	10 Mdns 29 16 9 18 6 14 13 13 9 17	Runs 171 124 129 161 179 192 206 233 236 241	Avge 10.69 8.86 9.21 11.50 12.79 13.71 14.71 16.64 16.86 17.21	29.63 27.29 22.86 26.50 26.14 26.29 33.57 21.14 29.64 37.93	Econ 2.16 1.95 2.42 2.60 2.93 3.13 2.63 4.72 3.41 2.72	David Philli 4 5 4 5 4 4 4 4 2	B/B 1 - 7 - 21 1 - 8 - 16 - 28 - 27 - 22 - 21 - 28 - 13	0 1 0 1 0 0 0
A.W.GREE Wkts 16 14 14 14 14 14 14 14 14 A.W.GREE Avge 8.86	Everitt, Nicholas N SHIELD - BOWLING Name Langdon, Andrew P White, Declan O D Carr, Daniel J Medley, Ryan J Bell Bird, Tom F Parsons, Eriq L Venianakis, John A Matthews, Nolan G P Murphy, Sameer K Kellaway, Nicholas D L N SHIELD - BOWLING Name White, Declan O D	2019 / 20 AGGREGATI Season 1998 / 99 2012 / 13 2012 / 13 2004 / 05 2017 / 18 2006 / 07 2012 / 13 2003 / 04 2013 / 14 2011 / 12 AVERAGE Season 2012 / 13	119 E Mts 7 7 7 7 7 7 9 Mts 7 7 7 7 7 7 7 7 7 7 7 7 7 7 7 7 7 7 7	Overs 79 63.4 53.2 61.5 61 61.2 78.2 49.2 69.1 88.3 Overs 63.4	10 Mdns 29 16 9 18 6 14 13 13 9 17	Runs 171 124 129 161 179 192 206 233 236 241 Wkts 14	Avge 10.69 8.86 9.21 11.50 12.79 13.71 14.71 16.64 16.86 17.21 s Runs	29.63 27.29 22.86 26.50 26.14 26.29 33.57 21.14 29.64 37.93	Econ 2.16 1.95 2.42 2.60 2.93 3.13 2.63 4.72 3.41 2.72 Econ 1.9	David Philli 4 5 4 4 4 4 2	B/B 1-7 - 21 1-8 - 16 - 28 - 27 - 22 - 21 - 28 - 13 B/B 5 - 21	0 1 0 1 0 0 0 0 0 0 0 0
A.W.GREE Wkts 16 14 14 14 14 14 14 14 14 14 14 14 19 A.W.GREE Avge 8.86 9.21	Everitt, Nicholas N SHIELD - BOWLING Name Langdon, Andrew P White, Declan O D Carr, Daniel J Medley, Ryan J Bell Bird, Tom F Parsons, Eriq L Venianakis, John A Matthews, Nolan G P Murphy, Sameer K Kellaway, Nicholas D I N SHIELD - BOWLING Name White, Declan O D Carr, Daniel J	2019 / 20 AGGREGATI Season 1998 / 99 2012 / 13 2012 / 13 2004 / 05 2017 / 18 2006 / 07 2012 / 13 2003 / 04 2013 / 14 2011 / 12 AVERAGE Season 2012 / 13 2012 / 13	119 E Mts 7 7 7 7 7 7 7 9 Mts 7 7 7 7 7 7 7 7 7 7 7 7 7 7 7 7 7 7 7	79 63.4 53.2 61.5 61 61.2 49.2 69.1 88.3 Overs 63.4 53.2	10 Mdns 29 16 9 18 6 14 13 13 9 17	Runs 171 124 129 161 179 192 206 233 236 241 s Wkts 14 14	Avge 10.69 8.86 9.21 11.50 12.79 13.71 14.71 16.64 16.86 17.21 s Runs 124 129	29.63 27.29 22.86 26.50 26.14 26.29 33.57 21.14 29.64 37.93	Econ 2.16 1.95 2.42 2.60 2.93 3.13 2.63 4.72 3.41 2.72 Econ 1.9	David Philli 4 5 4 5 4 4 4 2	B/B 1 - 7 - 21 - 8 - 16 - 28 - 27 - 22 - 21 - 28 - 13 B/B 5 - 21 4 - 8	0 1 0 1 0 0 0 0 0 0 0 0
A.W.GREE Wkts 16 14 14 14 14 14 14 14 14 14 14 14 16 A.W.GREE Avge 8.86 9.21 10.69	Everitt, Nicholas N SHIELD - BOWLING Name Langdon, Andrew P White, Declan O D Carr, Daniel J Medley, Ryan J Bell Bird, Tom F Parsons, Eriq L Venianakis, John A Matthews, Nolan G P Murphy, Sameer K Kellaway, Nicholas D L N SHIELD - BOWLING Name White, Declan O D Carr, Daniel J Langdon, Andrew P	2019 / 20 AGGREGATI Season 1998 / 99 2012 / 13 2004 / 05 2017 / 18 2006 / 07 2012 / 13 2003 / 04 2013 / 14 2011 / 12 AVERAGE Season 2012 / 13 2012 / 13 2012 / 13 2019 / 99	119 E Mts 7 7 7 7 7 7 8 7 7 9 Mts 7 7 7 7 7 7 7 7 7 7 7 7 7 7 7 7 7 7 7	79 63.4 53.2 61.5 61 61.2 78.2 49.2 69.1 88.3 Overs 63.4 53.2 79	Mdns 29 16 9 18 6 14 13 13 9 17 Mdns 16 9 29	Runs 171 124 129 161 179 192 206 233 236 241 Wkts 144 16	Avge 10.69 8.86 9.21 11.50 12.79 13.71 14.71 16.64 16.86 17.21 s Runs 124 129 171	29.63 27.29 22.86 26.50 26.14 26.29 33.57 21.14 29.64 37.93 S/R 27.29 22.86 29.63	Econ 2.165 2.42 2.60 2.93 3.13 2.63 4.72 3.41 2.72 Econ 1.99 2.4 2.11	David Philli 4 5 4 5 4 4 4 2	B/B 1 - 7 - 21 1 - 8 - 16 - 28 - 27 - 22 - 21 - 28 - 13 B/B 5 - 21 4 - 8 4 - 7	0 1 0 1 0 0 0 0 0 0 0 0
A.W.GREE Wkts 16 14 14 14 14 14 14 14 14 14 14 15 A.W.GREE Avge 8.86 9.21 10.69 11.50	Everitt, Nicholas N SHIELD - BOWLING Name Langdon, Andrew P White, Declan O D Carr, Daniel J Medley, Ryan J Bell Bird, Tom F Parsons, Eriq L Venianakis, John A Matthews, Nolan G P Murphy, Sameer K Kellaway, Nicholas D L N SHIELD - BOWLING Name White, Declan O D Carr, Daniel J Langdon, Andrew P Medley, Ryan J	2019 / 20 AGGREGATI Season 1998 / 99 2012 / 13 2004 / 05 2017 / 18 2006 / 07 2012 / 13 2003 / 04 2013 / 14 2011 / 12 AVERAGE Season 2012 / 13 1998 / 99 2004 / 05	119 E Mts 7 7 7 7 7 7 8 7 7 9 Mts 7 7 7 7 7 7 7 7 7 7 7 7 7 7 7 7 7 7 7	79 63.4 53.2 61.5 61 61.2 78.2 49.2 69.1 88.3 Overs 63.4 53.2 79 61.5	Mdns 29 16 9 18 6 14 13 13 9 17 Mdns 16 9 29 18	Runs 171 124 129 161 179 192 206 233 236 241 S Wkts 14 14 14 16 14	Avge 10.69 8.86 9.21 11.50 12.79 13.71 14.71 16.64 17.21 S Runs 124 129 171 161	29.63 27.29 22.86 26.50 26.14 26.29 33.57 21.14 29.64 37.93 S/R 27.29 22.86 29.63 26.50	Econ 2.16 1.95 2.42 2.60 2.93 3.13 2.63 4.72 3.41 2.72 Eco 1.9 2.4 2.11 2.60	David Philli 4 5 4 4 4 4 2 Dn 5 2 6 0	B/B 1 - 7 - 21 1 - 8 - 16 - 28 - 27 - 22 - 21 - 28 - 13 B/B 5 - 21 4 - 8 4 - 7 5 - 16	0 1 0 1 0 0 0 0 0 0 0 0 0
A.W.GREE Wkts 16 14 14 14 14 14 14 14 14 14 15 A.W.GREE Avge 8.86 9.21 10.69 11.50 12.38	Everitt, Nicholas N SHIELD - BOWLING Name Langdon, Andrew P White, Declan O D Carr, Daniel J Medley, Ryan J Bell Bird, Tom F Parsons, Eriq L Venianakis, John A Matthews, Nolan G P Murphy, Sameer K Kellaway, Nicholas D L N SHIELD - BOWLING Name White, Declan O D Carr, Daniel J Langdon, Andrew P Medley, Ryan J Bryson, Matthew T	2019 / 20 AGGREGATI Season 1998 / 99 2012 / 13 2012 / 13 2004 / 05 2017 / 18 2006 / 07 2012 / 13 2003 / 04 2013 / 14 2011 / 12 AVERAGE Season 2012 / 13 2908 / 99 2004 / 05 2015 / 16	119 E Mts 7 7 7 7 7 8 7 7 9 Mts 7 7 5	79 63.4 61.2 78.2 69.1 88.3 Overs 63.4 53.2 69.1 59.1 80.3	10 Mdns 29 16 9 18 6 14 13 13 9 17 Mdns 16 9 29 18 4	Runs 171 124 129 161 179 192 206 233 236 241 s Wkts 14 14 16 14 16 14 8	Avge 10.69 8.86 9.21 11.50 12.79 13.71 14.71 16.64 17.21 s Runs 124 129 171 1661 99	29.63 27.29 22.86 26.50 26.14 26.29 33.57 21.14 29.64 37.93 S/R 27.29 22.86 29.63 26.50 20.13	Econ 2.16 1.95 2.42 2.60 2.93 3.13 2.63 4.72 3.41 2.72 Eco 1.9 2.4 2.11 2.6 3.6	David Philli 4 5 4 4 4 4 2 2 2 9 9	B/B 1-7 -21 1-8 -16 -28 -27 -22 -21 -28 -13 B/B 5-21 4-8 4-7 5-16 5-31	0 1 0 1 0 0 0 0 0 0 0 0 0
A.W.GREE Wkts 16 14 14 14 14 14 14 14 14 14 15 A.W.GREE Avge 8.86 9.21 10.69 11.50 12.38 12.44	Everitt, Nicholas N SHIELD - BOWLING Name Langdon, Andrew P White, Declan O D Carr, Daniel J Medley, Ryan J Bell Bird, Tom F Parsons, Eriq L Venianakis, John A Matthews, Nolan G P Murphy, Sameer K Kellaway, Nicholas D L N SHIELD - BOWLING Name White, Declan O D Carr, Daniel J Langdon, Andrew P Medley, Ryan J Bryson, Matthew T Tanner, Nivek D	2019 / 20 AGGREGATI Season 1998 / 99 2012 / 13 2012 / 13 2004 / 05 2017 / 18 2006 / 07 2012 / 13 2003 / 04 2013 / 14 2011 / 12 AVERAGE Season 2012 / 13 2012 / 13 2012 / 13 2012 / 13 2015 / 16 2015 / 16	119 E Mts 7 7 7 7 7 8 7 7 9 Mts 7 7 5 5 5	79 63.4 53.2 69.1 88.3 Overs 63.4 53.2 79 61.5 62.5 63.4 63.4 63.4 63.2	10 Mdns 29 16 9 18 6 14 13 13 9 17 Mdns 16 9 29 18 4 12	Runs 171 124 129 161 179 192 206 233 236 241 s Wkts 14 16 14 8 9	Avge 10.69 8.86 9.21 11.50 12.79 13.71 14.71 16.64 17.21 s Runs 124 129 171 161 99 112	29.63 27.29 22.86 26.50 26.14 26.29 33.57 21.14 29.64 37.93 S/R 27.29 22.86 29.63 26.50 20.13 29.33	Econ 2.16 1.95 2.42 2.60 2.93 3.13 2.63 4.72 3.41 2.72 Eco 1.9 2.4 2.11 2.63 3.60 2.5	David Philli 4 5 4 4 4 4 2	B/B 1 - 7 - 21 1 - 8 - 16 - 28 - 27 - 22 - 21 - 28 - 13 B/B 5 - 21 4 - 8 5 - 21 4 - 8 5 - 16 5 - 31 5 - 22	0 1 0 1 0 0 0 0 0 0 0 0 0 0 0
A.W.GREE Wkts 16 14 14 14 14 14 14 14 14 14 15 A.W.GREE Avge 8.86 9.21 10.69 11.50 12.38 12.44 12.63	Everitt, Nicholas N SHIELD - BOWLING Name Langdon, Andrew P White, Declan O D Carr, Daniel J Medley, Ryan J Bell Bird, Tom F Parsons, Eriq L Venianakis, John A Matthews, Nolan G P Murphy, Sameer K Kellaway, Nicholas D L N SHIELD - BOWLING Name White, Declan O D Carr, Daniel J Langdon, Andrew P Medley, Ryan J Bryson, Matthew T Tanner, Nivek D Duffy, Owen B	2019 / 20 AGGREGATI Season 1998 / 99 2012 / 13 2012 / 13 2004 / 05 2017 / 18 2006 / 07 2012 / 13 2003 / 04 2013 / 14 2011 / 12 AVERAGE Season 2012 / 13 2012 / 13 2012 / 13 2012 / 13 2015 / 16 2015 / 16 2011 / 12	119 E Mts 7 7 7 7 7 7 9 Mts 7 7 9	Overs 79 63.4 53.2 61.5 61 61.2 78.2 49.2 69.1 88.3 Overs 63.4 53.2 79 61.5 26.5 44 28.2	10 Mdns 29 16 9 18 6 14 13 13 9 17 Mdns 16 9 29 18 4 12 2	Runs 171 124 129 161 179 192 206 233 236 241 **Wkts** **I4 16 14 8 9 8	Avge 10.69 8.86 9.21 11.50 12.79 13.71 14.71 16.64 16.86 17.21 s Runs 124 129 171 161 99 112	29.63 27.29 22.86 26.50 26.14 26.29 33.57 21.14 29.64 37.93 S/R 27.29 22.86 29.63 26.50 20.13 29.33 21.25	Econ 2.16 1.95 2.42 2.60 2.93 3.13 2.63 4.72 3.41 2.72 Eco 1.9 2.4 2.11 2.63 3.63 3.53	David Philli 4 5 4 4 4 4 4 2	B/B 1 - 7 - 21 1 - 8 - 16 - 28 - 27 - 22 - 21 - 28 - 13 B/B 5 - 21 4 - 8 4 - 7 5 - 16 5 - 31 5 - 22 4 - 12	0 1 0 1 0 0 0 0 0 0 0 0 0 0 0 0
A.W.GREE Wkts 16 14 14 14 14 14 14 14 14 14 15 A.W.GREE 8.86 9.21 10.69 11.50 12.38 12.44 12.63 12.67	Everitt, Nicholas N SHIELD - BOWLING Name Langdon, Andrew P White, Declan O D Carr, Daniel J Medley, Ryan J Bell Bird, Tom F Parsons, Eriq L Venianakis, John A Matthews, Nolan G P Murphy, Sameer K Kellaway, Nicholas D L N SHIELD - BOWLING Name White, Declan O D Carr, Daniel J Langdon, Andrew P Medley, Ryan J Bryson, Matthew T Tanner, Nivek D Duffy, Owen B Jagot, Thomas A	2019 / 20 AGGREGATI Season 1998 / 99 2012 / 13 2004 / 05 2017 / 18 2006 / 07 2012 / 13 2003 / 04 2013 / 14 2011 / 12 AVERAGE Season 2012 / 13 2012 / 13 2012 / 13 2012 / 13 2015 / 16 2015 / 16 2011 / 12 2010 / 11	119 E Mts 7 7 7 7 7 7 8 7 7 7 7 7 7	79 63.4 53.2 61.5 61 61.2 78.2 49.2 69.1 88.3 Overs 63.4 53.2 79 61.5 26.5 44 28.2 43	Mdns 29 16 9 18 6 14 13 13 9 17 Mdns 16 9 29 18 4 12 2 11	Runs 171 124 129 161 179 192 206 233 236 241 Wkts 4 14 16 14 8 9 8 9	Avge 10.69 8.86 9.21 11.50 12.79 13.71 14.71 16.64 16.86 17.21 S Runs 124 129 171 161 99 112 101 114	29.63 27.29 22.86 26.50 26.14 26.29 33.57 21.14 29.64 37.93 S/R 27.29 22.86 29.63 26.50 20.13 29.33 21.25 28.67	Econ 2.16 1.95 2.42 2.60 2.93 3.13 2.63 4.72 3.41 2.72 Eco 1.9 2.4 2.11 2.6 3.6 2.5 3.5 2.6	David Philli 4 5 4 5 4 4 4 2	B/B 1 - 7 - 21 1 - 8 - 16 - 28 - 27 - 22 - 21 - 28 - 13 B/B 5 - 21 4 - 8 4 - 7 5 - 16 5 - 22 4 - 12 4 - 20	0 1 0 1 0 0 0 0 0 0 0 0 0 0 0 0 0 0 0 0
A.W.GREE Wkts 16 14 14 14 14 14 14 14 14 14 15 A.W.GREE Avge 8.86 9.21 10.69 11.50 12.38 12.44 12.63 12.67 12.79	Everitt, Nicholas N SHIELD - BOWLING Name Langdon, Andrew P White, Declan O D Carr, Daniel J Medley, Ryan J Bell Bird, Tom F Parsons, Eriq L Venianakis, John A Matthews, Nolan G P Murphy, Sameer K Kellaway, Nicholas D L N SHIELD - BOWLING Name White, Declan O D Carr, Daniel J Langdon, Andrew P Medley, Ryan J Bryson, Matthew T Tanner, Nivek D Duffy, Owen B Jagot, Thomas A Bell Bird, Tom F	2019 / 20 AGGREGATI Season 1998 / 99 2012 / 13 2004 / 05 2017 / 18 2006 / 07 2012 / 13 2003 / 04 2013 / 14 2011 / 12 AVERAGE Season 2012 / 13 2012 / 13 2012 / 13 2015 / 16 2015 / 16 2015 / 16 2015 / 16 2017 / 18	119 E Mts 7 7 7 7 7 7 7 7 7 7 7 7 7	79 63.4 53.2 61.5 61 61.2 78.2 49.2 69.1 88.3 Overs 63.4 53.2 79 61.5 26.5 44 28.2 43 61	Mdns 29 16 9 18 6 14 13 13 9 17 Mdns 4 12 2 11 6	Runs 171 124 129 161 179 192 206 233 236 241 s Wkts 14 16 14 8 9 8 9 14	Avge 10.69 8.86 9.21 11.50 12.79 13.71 14.71 16.64 16.86 17.21 s Runs 124 129 171 161 99 112 101 114 179	29.63 27.29 22.86 26.50 26.14 26.29 33.57 21.14 29.64 37.93 S/R 27.29 22.86 29.63 26.50 20.13 29.33 21.25 28.67 26.14	Econ 2.16 1.95 2.42 2.60 2.93 3.13 2.63 4.72 3.41 2.72 Eco 1.99 2.4 2.11 2.6 3.6 2.5 3.5 2.6 2.9	David Philli 4 5 4 5 4 4 4 4 2	B/B 1 - 7 - 21 1 - 8 - 16 - 28 - 27 - 22 - 21 - 28 - 13 B/B 5 - 21 4 - 8 4 - 7 5 - 16 5 - 31 5 - 22 4 - 12 4 - 20 4 - 28	0 1 0 1 0 0 0 0 0 0 0 0 0 0 0 0 0 0 0 0
A.W.GREE Wkts 16 14 14 14 14 14 14 14 14 14 15 A.W.GREE 8.86 9.21 10.69 11.50 12.38 12.44 12.63 12.67	Everitt, Nicholas N SHIELD - BOWLING Name Langdon, Andrew P White, Declan O D Carr, Daniel J Medley, Ryan J Bell Bird, Tom F Parsons, Eriq L Venianakis, John A Matthews, Nolan G P Murphy, Sameer K Kellaway, Nicholas D L N SHIELD - BOWLING Name White, Declan O D Carr, Daniel J Langdon, Andrew P Medley, Ryan J Bryson, Matthew T Tanner, Nivek D Duffy, Owen B Jagot, Thomas A	2019 / 20 AGGREGATI Season 1998 / 99 2012 / 13 2004 / 05 2017 / 18 2006 / 07 2012 / 13 2003 / 04 2013 / 14 2011 / 12 AVERAGE Season 2012 / 13 2012 / 13 2012 / 13 2012 / 13 2015 / 16 2015 / 16 2011 / 12 2010 / 11	119 E Mts 7 7 7 7 7 7 8 7 7 7 7 7 7	79 63.4 53.2 61.5 61 61.2 78.2 49.2 69.1 88.3 Overs 63.4 53.2 79 61.5 26.5 44 28.2 43	Mdns 29 16 9 18 6 14 13 13 9 17 Mdns 16 9 29 18 4 12 2 11	Runs 171 124 129 161 179 192 206 233 236 241 Wkts 4 14 16 14 8 9 8 9	Avge 10.69 8.86 9.21 11.50 12.79 13.71 14.71 16.64 16.86 17.21 S Runs 124 129 171 161 99 112 101 114	29.63 27.29 22.86 26.50 26.14 26.29 33.57 21.14 29.64 37.93 S/R 27.29 22.86 29.63 26.50 20.13 29.33 21.25 28.67	Econ 2.16 1.95 2.42 2.60 2.93 3.13 2.63 4.72 3.41 2.72 Eco 1.9 2.4 2.11 2.6 3.6 2.5 3.5 2.6	David Philli 4 5 4 5 4 4 4 4 2	B/B 1 - 7 - 21 1 - 8 - 16 - 28 - 27 - 22 - 21 - 28 - 13 B/B 5 - 21 4 - 8 4 - 7 5 - 16 5 - 22 4 - 12 4 - 20	0 1 0 1 0 0 0 0 0 0 0 0 0 0 0 0 0 0 0 0
A.W.GREE Wkts 16 14 14 14 14 14 14 14 14 14 15 A.W.GREE Avge 8.86 9.21 10.69 11.50 12.38 12.44 12.63 12.67 12.79 13.71	Everitt, Nicholas N SHIELD - BOWLING Name Langdon, Andrew P White, Declan O D Carr, Daniel J Medley, Ryan J Bell Bird, Tom F Parsons, Eriq L Venianakis, John A Matthews, Nolan G P Murphy, Sameer K Kellaway, Nicholas D L N SHIELD - BOWLING Name White, Declan O D Carr, Daniel J Langdon, Andrew P Medley, Ryan J Bryson, Matthew T Tanner, Nivek D Duffy, Owen B Jagot, Thomas A Bell Bird, Tom F	2019 / 20 AGGREGATI Season 1998 / 99 2012 / 13 2012 / 13 2004 / 05 2017 / 18 2006 / 07 2012 / 13 2003 / 04 2013 / 14 2011 / 12 AVERAGE Season 2012 / 13 2094 / 05 2015 / 16 2015 / 16 2011 / 12 2010 / 11 2017 / 18 2006 / 07	119 E Mts 7 7 7 7 7 7 7 7 7 7 7 7 7	79 63.4 53.2 61.5 61 61.2 78.2 49.2 69.1 88.3 Overs 63.4 53.2 79 61.5 26.5 44 28.2 43 61 61.2	Mdns 29 16 9 18 6 14 13 13 9 17 Mdns 4 12 2 11 6	Runs 171 124 129 161 179 192 206 233 236 241 s Wkts 14 16 14 8 9 8 9 14	Avge 10.69 8.86 9.21 11.50 12.79 13.71 14.71 16.64 16.86 17.21 s Runs 124 129 171 161 99 112 101 114 179	29.63 27.29 22.86 26.50 26.14 26.29 33.57 21.14 29.64 37.93 S/R 27.29 22.86 29.63 26.50 20.13 29.33 21.25 28.67 26.14 26.29	Econ 2.16 1.95 2.42 2.60 2.93 3.13 2.63 4.72 3.41 2.72 Eco 1.9 2.4 2.11 2.6 3.6 2.5 3.5 2.6 2.9 3.1	David Philli 4 5 4 5 4 4 4 4 2	B/B 1 - 7 - 21 1 - 8 - 16 - 28 - 27 - 22 - 21 - 28 - 13 B/B 5 - 21 4 - 8 4 - 7 5 - 16 5 - 31 5 - 22 4 - 12 4 - 20 4 - 28	0 1 0 1 0 0 0 0 0 0 0 0 0 0 0 0 0 0 0 0
A.W.GREE Wkts 16 14 14 14 14 14 14 14 14 14 15 A.W.GREE Avge 8.86 9.21 10.69 11.50 12.38 12.44 12.63 12.67 12.79 13.71	Everitt, Nicholas N SHIELD - BOWLING Name Langdon, Andrew P White, Declan O D Carr, Daniel J Medley, Ryan J Bell Bird, Tom F Parsons, Eriq L Venianakis, John A Matthews, Nolan G P Murphy, Sameer K Kellaway, Nicholas D L N SHIELD - BOWLING Name White, Declan O D Carr, Daniel J Langdon, Andrew P Medley, Ryan J Bryson, Matthew T Tanner, Nivek D Duffy, Owen B Jagot, Thomas A Bell Bird, Tom F Parsons, Eriq L	2019 / 20 AGGREGATI Season 1998 / 99 2012 / 13 2012 / 13 2004 / 05 2017 / 18 2006 / 07 2012 / 13 2003 / 04 2013 / 14 2011 / 12 AVERAGE Season 2012 / 13 2094 / 05 2015 / 16 2015 / 16 2011 / 12 2010 / 11 2017 / 18 2006 / 07	119 E Mts 7 7 7 7 7 8 7 7 9 Mts 7 7 7 7 7 7 7 7 7 7 7 7 7 7 7 7 7 7 7	79 63.4 53.2 61.5 61 61.2 78.2 49.2 69.1 88.3 Overs 63.4 53.2 79 61.5 26.5 44 28.2 43 61	Mdns 29 16 9 18 6 14 13 13 9 17 Mdns 16 9 29 18 4 12 2 11 6 14	Runs 171 124 129 161 179 192 206 233 236 241 s Wkts 14 16 14 8 9 8 9 14	Avge 10.69 8.86 9.21 11.50 12.79 13.71 14.71 16.64 16.86 17.21 s Runs 124 129 171 161 99 112 101 114 179	29.63 27.29 22.86 26.50 26.14 26.29 33.57 21.14 29.64 37.93 S/R 27.29 22.86 29.63 26.50 20.13 29.33 21.25 28.67 26.14 26.29	Econ 2.16 1.95 2.42 2.60 2.93 3.13 2.63 4.72 3.41 2.72 Eco 1.99 2.4 2.11 2.6 3.6 2.5 3.5 2.6 2.9	David Philli 4 5 4 5 4 4 4 4 2	B/B 1 - 7 - 21 1 - 8 - 16 - 28 - 27 - 22 - 21 - 28 - 13 B/B 5 - 21 4 - 8 4 - 7 5 - 16 5 - 31 5 - 22 4 - 12 4 - 20 4 - 28	0 1 0 1 0 0 0 0 0 0 0 0 0 0 0 0 0 0 0 0
A.W.GREE Wkts 16 14 14 14 14 14 14 14 14 14 15 A.W.GREE Avge 8.86 9.21 10.69 11.50 12.38 12.44 12.63 12.67 12.79 13.71 A.W.GREE	Everitt, Nicholas N SHIELD - BOWLING Name Langdon, Andrew P White, Declan O D Carr, Daniel J Medley, Ryan J Bell Bird, Tom F Parsons, Eriq L Venianakis, John A Matthews, Nolan G P Murphy, Sameer K Kellaway, Nicholas D L N SHIELD - BOWLING Name White, Declan O D Carr, Daniel J Langdon, Andrew P Medley, Ryan J Bryson, Matthew T Tanner, Nivek D Duffy, Owen B Jagot, Thomas A Bell Bird, Tom F Parsons, Eriq L	2019 / 20 AGGREGATI Season 1998 / 99 2012 / 13 2012 / 13 2004 / 05 2017 / 18 2006 / 07 2012 / 13 2003 / 04 2013 / 14 2011 / 12 AVERAGE Season 2012 / 13 2012 / 13 2012 / 13 2012 / 13 2015 / 16 2015 / 16 2011 / 12 2010 / 11 2017 / 18 2006 / 07 //LING	119 E Mts 7 7 7 7 7 8 7 7 9 Mts 7 7 7 7 7 7 7 7 7 7 7 7 7	79 63.4 53.2 61.5 61 61.2 78.2 49.2 69.1 88.3 Overs 63.4 53.2 79 61.5 26.5 44 28.2 43 61 61.2	Mdns 29 16 9 18 6 14 13 13 9 17 Mdns 16 9 29 18 4 12 2 11 6 14	Runs 171 124 129 161 179 192 206 233 236 241 S Wkts 14 14 16 16 14 8 9 8 9 14 14	Avge 10.69 8.86 9.21 11.50 12.79 13.71 14.71 16.64 17.21 s Runs 124 129 171 161 99 112 101 114 179 192	29.63 27.29 22.86 26.50 26.14 26.29 33.57 21.14 29.64 37.93 S/R 27.29 22.86 29.63 26.50 20.13 29.33 21.25 28.67 26.14 26.29	Econ 2.16 1.95 2.42 2.60 2.93 3.13 2.63 4.72 3.41 2.72 Eco 1.9 2.4 2.11 2.6 3.6 2.5 3.5 2.6 2.9 3.1	David Philli 4 5 4 4 4 4 4 2	B/B 1 - 7 - 21 1 - 8 - 16 - 28 - 27 - 22 - 21 - 28 - 13 B/B 5 - 21 4 - 8 4 - 7 5 - 16 5 - 31 5 - 22 4 - 12 4 - 20 4 - 28	0 1 0 1 0 0 0 0 0 0 0 0 0 0 0 0 0 0 0 0
A.W.GREE Wkts 16 14 14 14 14 14 14 14 14 14 15 A.W.GREE Avge 8.86 9.21 10.69 11.50 12.38 12.44 12.63 12.67 12.79 13.71 A.W.GREE Figures	Everitt, Nicholas N SHIELD - BOWLING Name Langdon, Andrew P White, Declan O D Carr, Daniel J Medley, Ryan J Bell Bird, Tom F Parsons, Eriq L Venianakis, John A Matthews, Nolan G P Murphy, Sameer K Kellaway, Nicholas D L N SHIELD - BOWLING Name White, Declan O D Carr, Daniel J Langdon, Andrew P Medley, Ryan J Bryson, Matthew T Tanner, Nivek D Duffy, Owen B Jagot, Thomas A Bell Bird, Tom F Parsons, Eriq L	2019 / 20 AGGREGATI Season 1998 / 99 2012 / 13 2004 / 05 2017 / 18 2006 / 07 2012 / 13 2003 / 04 2013 / 14 2011 / 12 AVERAGE Season 2012 / 13 2012 / 13 2012 / 13 2012 / 13 2015 / 16 2015 / 16 2015 / 16 2017 / 18 2006 / 07 //LING Season 2014 / 05 2015 / 16 2017 / 18 2000 / 07	119 E Mts 7 7 7 7 7 8 7 7 7 7 7 7 9 Mts 7 7 7 7 7 7 7 7 7 7 7 7 7	79 63.4 53.2 61.5 61 61.2 78.2 49.2 69.1 88.3 Overs 63.4 53.2 79 61.5 26.5 44 28.2 43 61 61.2 Overs	Mdns 29 16 9 18 6 14 13 13 9 17 Mdns 16 9 29 18 4 12 2 11 6 14 Oppo	Runs 171 124 129 161 179 192 206 233 236 241 s Wkts 14 16 14 8 9 8 9 14 14	Avge 10.69 8.86 9.21 11.50 12.79 13.71 14.71 16.64 16.86 17.21 S Runs 124 129 171 161 99 112 101 114 179 192	29.63 27.29 22.86 26.50 26.14 26.29 33.57 21.14 29.64 37.93 37.93 27.29 22.86 29.63 26.50 20.13 29.33 21.25 28.67 26.14 26.29	Econ 2.16 1.95 2.42 2.60 2.93 3.13 2.63 4.72 3.41 2.72 Eco 1.9 2.4 2.11 2.6 3.6 2.9 3.1 2.6 3.5 3.5 2.6 2.9 3.1	David Philli 4 5 4 4 4 4 4 2	B/B 1 - 7 - 21 1 - 8 - 16 - 28 - 27 - 22 - 21 - 28 - 13 B/B 5 - 21 4 - 8 4 - 7 5 - 16 5 - 31 5 - 22 4 - 12 4 - 20 4 - 28	0 1 0 1 0 0 0 0 0 0 0 0 0 0 0 0 0 0 0 0
A.W.GREE Wkts 16 14 14 14 14 14 14 14 14 14	Everitt, Nicholas N SHIELD - BOWLING Name Langdon, Andrew P White, Declan O D Carr, Daniel J Medley, Ryan J Bell Bird, Tom F Parsons, Eriq L Venianakis, John A Matthews, Nolan G P Murphy, Sameer K Kellaway, Nicholas D L N SHIELD - BOWLING Name White, Declan O D Carr, Daniel J Langdon, Andrew P Medley, Ryan J Bryson, Matthew T Tanner, Nivek D Duffy, Owen B Jagot, Thomas A Bell Bird, Tom F Parsons, Eriq L N SHIELD - BEST BOW Name Melnyk, Anthony B	2019 / 20 AGGREGATI Season 1998 / 99 2012 / 13 2004 / 05 2017 / 18 2006 / 07 2012 / 13 2003 / 04 2013 / 14 2011 / 12 AVERAGE Season 2012 / 13 2002 / 13 2012 / 13 2012 / 13 2015 / 16 2015 / 16 2011 / 12 2010 / 11 2017 / 18 2006 / 07 //LING Season 2014 /	119 E Mts 7 7 7 7 7 8 7 7 7 7 7 7 9 Mts 7 7 7 7 7 7 7 7 7 7 7 7 7	79 63.4 53.2 61.5 61 61.2 78.2 49.2 69.1 88.3 Overs 63.4 53.2 79 61.5 26.5 244 28.2 43 61 61.2 Overs	Mdns 29 16 9 18 6 14 13 13 9 17 Mdns 4 12 2 11 6 14 Oppo Weste Weste	Runs 171 124 129 161 179 192 206 233 236 241 s Wkts 14 16 14 8 9 8 9 14 14 14 ponent em Suburi	Avge 10.69 8.86 9.21 11.50 12.79 13.71 14.71 16.64 16.86 17.21 S Runs 124 129 171 161 99 112 101 114 179 192	29.63 27.29 22.86 26.50 26.14 26.29 33.57 21.14 29.64 37.93 37.93 27.29 22.86 29.63 26.50 20.13 29.33 21.25 28.67 26.14 26.29	Econ 2.16 1.95 2.42 2.60 2.93 3.13 2.63 4.72 3.41 2.72 Eco 1.9 2.4 2.11 2.6 3.6 2.9 3.1 2.6 3.5 3.5 2.6 2.9 3.1	David Philli 4 5 4 5 4 4 4 4 2	B/B 1 - 7 - 21 1 - 8 - 16 - 28 - 27 - 22 - 21 - 28 - 13 B/B 5 - 21 4 - 8 4 - 7 5 - 16 5 - 31 5 - 22 4 - 12 4 - 20 4 - 28	0 1 0 1 0 0 0 0 0 0 0 0 0 0 0 0 0 0 0 0
A.W.GREE Wkts 16 14 14 14 14 14 14 14 14 14	Everitt, Nicholas N SHIELD - BOWLING Name Langdon, Andrew P White, Declan O D Carr, Daniel J Medley, Ryan J Bell Bird, Tom F Parsons, Eriq L Venianakis, John A Matthews, Nolan G P Murphy, Sameer K Kellaway, Nicholas D L N SHIELD - BOWLING Name White, Declan O D Carr, Daniel J Langdon, Andrew P Medley, Ryan J Bryson, Matthew T Tanner, Nivek D Duffy, Owen B Jagot, Thomas A Bell Bird, Tom F Parsons, Eriq L N SHIELD - BEST BOW Name Melnyk, Anthony B Medley, Ryan J	2019 / 20 AGGREGATI Season 1998 / 99 2012 / 13 2004 / 05 2017 / 18 2006 / 07 2012 / 13 2003 / 04 2013 / 14 2011 / 12 AVERAGE Season 2012 / 13 2012 / 13 2012 / 13 2012 / 13 2015 / 16 2015 / 16 2015 / 16 2017 / 18 2006 / 07 //LING Season 2014 / 05 2015 / 16 2017 / 18 2000 / 07	119 E Mts 7 7 7 7 7 7 7 7 7 7 7 7 7	79 63.4 53.2 61.5 61 61.2 78.2 49.2 69.1 88.3 Overs 63.4 53.2 79 61.5 26.5 44 28.2 43 61 61.2 Overs	Mdns 29 16 9 18 6 14 13 13 9 17 Mdns 4 12 2 11 6 14 Oppo Wester North	Runs 171 124 129 161 179 192 206 233 236 241 s Wkts 44 16 14 8 9 8 9 14 14 14 0nent ern Suburlern Suburlern Suburlern Suburlern Suburlern	Avge 10.69 8.86 9.21 11.50 12.79 13.71 14.71 16.64 16.86 17.21 S Runs 124 129 171 161 99 112 101 114 179 192	29.63 27.29 22.86 26.50 26.14 26.29 33.57 21.14 29.64 37.93 27.29 22.86 29.63 26.50 20.13 29.33 21.25 28.67 26.14 26.29	Econ 2.16 1.95 2.42 2.60 2.93 3.13 2.63 4.72 3.41 2.72 Eco 1.9 2.4 2.11 2.6 3.6 2.5 3.5 2.6 2.9 3.1	David Philli 4 5 4 5 4 4 4 4 2	B/B 1 - 7 - 21 1 - 8 - 16 - 28 - 27 - 22 - 21 - 28 - 13 B/B 5 - 21 4 - 8 4 - 7 5 - 16 5 - 31 5 - 22 4 - 12 4 - 20 4 - 28	0 1 0 1 0 0 0 0 0 0 0 0 0 0 0 0 0 0 0 0
A.W.GREE Wkts 16 14 14 14 14 14 14 14 14 14 15 A.W.GREE Avge 8.86 9.21 10.69 11.50 12.38 12.44 12.63 12.67 12.79 13.71 A.W.GREE Figures 6/29 5/16 5/21	Everitt, Nicholas N SHIELD - BOWLING Name Langdon, Andrew P White, Declan O D Carr, Daniel J Medley, Ryan J Bell Bird, Tom F Parsons, Eriq L Venianakis, John A Matthews, Nolan G P Murphy, Sameer K Kellaway, Nicholas D L N SHIELD - BOWLING Name White, Declan O D Carr, Daniel J Langdon, Andrew P Medley, Ryan J Bryson, Matthew T Tanner, Nivek D Duffy, Owen B Jagot, Thomas A Bell Bird, Tom F Parsons, Eriq L N SHIELD - BEST BOW Name Melnyk, Anthony B Medley, Ryan J White, Declan O D	2019 / 20 AGGREGATI Season 1998 / 99 2012 / 13 2004 / 05 2017 / 18 2006 / 07 2012 / 13 2003 / 04 2013 / 14 2011 / 12 AVERAGE Season 2012 / 13 2012 / 13 2012 / 13 2015 / 16 2015 / 16 2015 / 16 2015 / 16 2017 / 18 2006 / 07 /LING Seaso	119 E Mts 7 7 7 7 7 7 8 7 7 9 Mts 7 7 7 7 7 7 7 7 7 7 7 7 7 7 7 7 7 7 7	79 63.4 53.2 61.5 61 61.2 78.2 49.2 69.1 88.3 Overs 63.4 79 61.5 26.5 44 28.2 43 61 61.2 Overs 10 9.4 12	Mdns 29 16 9 18 6 14 13 13 9 17 Mdns 4 12 2 11 6 14 Oppo Weste Weste North Camp	Runs 171 124 129 161 179 192 206 233 236 241 S Wkts 14 14 16 14 8 9 14 14 16 14 8 9 14 14 16 14 8 9 14 14 16 14 8 9 8 8 9 14 14 14 8 9 8 8 9 14 14 14 8 9 8 8 9 14 14 14 8 9 8 8 9 14 14 14 8 9 8 8 9 14 14 14 8 9 8 8 9 14 14 14 8 9 8 8 9 14 14 14 8 9 8 8 9 9 14 14 14 8 9 8 8 9 9 14 9 14	Avge 10.69 8.86 9.21 11.50 12.79 13.71 14.71 16.64 16.86 17.21 S Runs 124 129 171 161 99 112 101 114 179 192	29.63 27.29 22.86 26.50 26.14 26.29 33.57 21.14 29.64 37.93 27.29 22.86 29.63 26.50 20.13 29.33 21.25 28.67 26.14 26.29	Econ 2.16 1.95 2.42 2.60 2.93 3.13 2.63 4.72 3.41 2.72 Eco 1.9 2.4 2.11 2.6 3.6 2.5 3.5 2.6 2.9 3.1 enue ravid Philli llage Gre avid Philli llage Gre avid Philli	David Philli 4 5 4 5 4 4 4 4 2	B/B 1 - 7 - 21 1 - 8 - 16 - 28 - 27 - 22 - 21 - 28 - 13 B/B 5 - 21 4 - 8 4 - 7 5 - 16 5 - 31 5 - 22 4 - 12 4 - 20 4 - 28	0 1 0 1 0 0 0 0 0 0 0 0 0 0 0 0 0 0 0
A.W.GREE Wkts 16 14 14 14 14 14 14 14 14 14 14 15 A.W.GREE Avge 8.86 9.21 10.69 11.50 12.38 12.44 12.63 12.67 12.79 13.71 A.W.GREE Figures 6 / 29 5 / 16 5 / 21 5 / 22	Everitt, Nicholas N SHIELD - BOWLING Name Langdon, Andrew P White, Declan O D Carr, Daniel J Medley, Ryan J Bell Bird, Tom F Parsons, Eriq L Venianakis, John A Matthews, Nolan G P Murphy, Sameer K Kellaway, Nicholas D L N SHIELD - BOWLING Name White, Declan O D Carr, Daniel J Langdon, Andrew P Medley, Ryan J Bryson, Matthew T Tanner, Nivek D Duffy, Owen B Jagot, Thomas A Bell Bird, Tom F Parsons, Eriq L N SHIELD - BEST BOW Name Melnyk, Anthony B Medley, Ryan J White, Declan O D Tanner, Nivek D	2019 / 20 AGGREGATI Season 1998 / 999 2012 / 13 2004 / 05 2017 / 18 2006 / 07 2012 / 13 2003 / 04 2013 / 14 2011 / 12 AVERAGE Season 2012 / 13 1998 / 99 2004 / 05 2015 / 16 2015 / 16 2011 / 12 2010 / 11 2017 / 18 2006 / 07 /LING Seasi	119 E Mts 7 7 7 7 7 7 8 7 7 9 Mts 7 7 7 7 7 7 7 8 7 7 7 7 7 7 7 7 7 7 7	79 63.4 53.2 61.5 61 61.2 78.2 49.2 69.1 88.3 Overs 63.4 53.2 79 61.5 26.5 44 28.2 43 61 61.2 Overs 10 9.4 12 10	Mdns 29 16 9 18 6 14 13 13 9 17 Mdns 4 12 2 11 6 14 Oppo Weste Weste North Camp	Runs 171 124 129 161 179 192 206 233 236 241 s Wkts 14 14 16 16 14 8 9 8 9 14 14 16 17 19 19 19 19 19 19 19 19 19 19 19 19 19	Avge 10.69 8.86 9.21 11.50 12.79 13.71 14.71 16.64 16.86 17.21 S Runs 124 129 171 161 99 112 101 114 179 192	29.63 27.29 22.86 26.50 26.14 26.29 33.57 21.14 29.64 37.93 27.29 22.86 29.63 26.50 20.13 29.33 21.25 28.67 26.14 26.29	Econ 2.16 1.95 2.42 2.60 2.93 3.13 2.63 4.72 3.41 2.72 Eco 1.9 2.4 2.11 2.6 3.6 2.5 3.5 2.6 2.9 3.1 enue ravid Philli llage Gre avid Philli llage Gre avid Philli	David Philli 4 5 4 4 4 4 4 2	B/B 1 - 7 - 21 1 - 8 - 16 - 28 - 27 - 22 - 21 - 28 - 13 B/B 5 - 21 4 - 8 4 - 7 5 - 16 5 - 31 5 - 22 4 - 12 4 - 20 4 - 28	0 1 0 1 0 0 0 0 0 0 0 0 0 0 0 0 0 0 0

5 / 31	Bryson, Matthew T	2015 / 16	9	Penrith	Village Green
5 / 32	Webb,Alexander	2009 / 10	11	Gordon	Killara Oval
5 / 40	Biradar,Akash	2017 / 18	10	Western Suburbs	Pratten Park
5 / 51	Wilding, Mihkel	1997 / 98	11	Petersham-Marrickville	Marrickville Oval

A.W.GREEN SHIELD - BOWLING - HAT TRICKS

2012/13 | 5/21 vs. North Sydney D.O.D.White

Catches (Fielder)	Name	Season	Mts	W/K Dis.	Name	Season	Mts	W/K Catches	St.
7	Atallah, Thomas G	2006 / 07	7	16	Wakim,Benjamin P	2004 / 05	7	12	4
6	Winder,Adam	2003 / 04	7	15	Churchill,Zachary J	2011 / 12	9	10	5
6	Jagot,Thomas A	2011 / 12	9	11	Harold,Marc	2003 / 04	7	7	4
6	Maladay, Caelan D	2017 / 18	5	11	Attenborough, Jack R K	2017 / 18	6	9	2
6	Goldsmith, Harrison R	2017 / 18	7	10	Britton, Christopher M	1999 / 00	5	10	0
5	Hill,Joshua	1997 / 98	9	10	Radhakrishnan, Nikethan	2013 / 14	7	7	3
5	Phillips,Samual	2000 / 01	7	10	Byrnes, Thomas A	2016 / 17	6	8	2
5	Robson,Angus J	2007 / 08	7	9	McGilvray,A	1997 / 98	8	9	0
5	Gunewardhane,Y N A	2016 / 17	6	9	Tartak,Mark	1998 / 99	5	6	3
5	Forrest,Lachlan	2017 / 18	6	9	Patel,Ankit	2012 / 13	8	8	1
5	Allen, Nicholas O	2021 / 22	7	9	Fely,Benjamin L	2015 / 16	5	8	1

A.W.GREEN SHIELD - HIGHEST TEAM SCORE

Total	Season	Overs	Opponent	Venue	
5 / 283	1998 / 99	60	Petersham-Marrickville	Village Green	
8 / 281	2011 / 12	60	Campbelltown-Camden	David Phillips South	
2 / 272	2009 / 10	53.2	North Sydney	Village Green	
4 / 255	2019 / 20	50	Sydney University	Sydney University No 1	
6 / 250	2006 / 07	60	Sydney University	David Phillips North	
7 / 249	2008 / 09	60	Eastern Suburbs	Waverley Oval	
249	2012 / 13	59.5	Sydney	Village Green	
5 / 245	1998 / 99	60	Randwick	David Phillips South	
9 / 244	2007 / 08	60	North Sydney	David Phillips North	
8 / 243	1998 / 99	60	Western Suburbs	Blick Oval	
239	2017 / 18	50	Gordon	David Phillips South	

OTHER COMPETITIONS RECORDS

OTHER COMPETITIONS - BATTING AGGREGATE

Runs	Name	Season	Comp	Mts	Inns	NO	HS	Avge	S/R	50s	100s	4s	6s
698	Roberts, Matthew	1998 / 99	MP5	10	12	3	125*	77.56	ua	5	2	ua	ua
566	Weerakkody, Nivan	2005 / 06	MC	10	11	3	124	70.75	71.11	3	1	45	0
429	Robertson,Rodger W D	1981 / 82	CS	13	11	4	73*	61.29	ua	1	0	ua	ua
418	Ford,Aaron J	2009 / 10	MC	11	11	0	81	38.00	56.26	4	0	33	1
417	Tan,Jonathan J H	2017 / 18	MC	16	16	0	59	26.06	95.86	3	0	51	12
394	Marsden,Lachlan T	2011 / 12	MC	15	15	0	83	26.27	60.62	3	0	45	0
383	Hughes,David	1986 / 87	MSD	13	14	1	53	29.46	ua	1	0	ua	ua
381	Wickremasena,Ruchera	1999 / 00	MC	13	15	2	93*	29.31	ua	3	0	ua	ua
375	Duggal,Arunav	2019 / 20	MC	6.5	6	1	124	75.00	93.05	4	1	46	1
374	Jones, Andrew C	1994 / 95	MP3	12	12	1	82	34.00	ua	3	0	ua	ua

OTHER COMPETITIONS - BATTING AVERAGE

Avge	Name	Season	Comp	Mts	Inns	NO	HS	Runs	S/R	50s	100s	4s	6s
300.00	Mullen,Mark D	1990 / 91	MP3	ua	5	4	231*	300	ua	0	2	ua	ua
127.00	Campion,Warren	1993 / 94	MP1	ua	4	2	111*	254	ua	0	2	ua	ua
109.00	Siu,Daniel H	2019 / 20	MC	6.5	8	5	88	327	51.42	4	0	42	0
77.56	Roberts, Matthew	1998 / 99	MP5	10	12	3	125*	698	ua	5	2	ua	ua
76.25	Schirmer,Scott	1990 / 91	MP3	ua	6	2	83	305	ua	3	0	ua	ua
75.00	Duggal,Arunav	2019 / 20	MC	6.5	6	1	124	375	93.05	4	1	46	1
70.75	Weerakkody, Nivan	2005 / 06	MC	10	11	3	124	566	71.11	3	1	45	0
61.29	Robertson,Rodger WD	1981 / 82	CS	13	11	4	73*	429	ua	1	0	ua	ua
57.40	Garton,Sean J	2009 / 10	MC	5	5	0	139	287	73.40	2	1	30	1
50.86	Tan,Jonathan J H	2011 / 12	TCC	12	11	4	77*	356	83.96	4	0	45	5

OTHER COMPETITIONS - HIGHEST SCORE

Score	Name	Season	Comp	Balls	Mins	4s	6s	Opponent	Venue
231*	Mullen,Mark D	1990 / 91	MP3	ua	ua	ua	ua	Randwick	David Phillips South
223	Choudhury, Manas	2010 / 11	MC	245	ua	34	4	Penrith	David Phillips South
195	Karandeniya, Dinuk M	2020 / 21	MC	140	196	27	8	Georges River	David Phillips North
174*	Garry, Andrew	1996 / 97	MP3	ua	ua	ua	ua	Archers	ua
152*	Kesby, Donald	1991 / 92	MP2	ua	ua	ua	ua	ua	ua
152*	Ferguson,Stuart H	2000 / 01	MC	ua	ua	ua	ua	ua	ua
146	Maguire,Peter H	2013 / 14	MC	110	194	24	2	Western Suburbs	David Phillips North
144	Gavan, Joshua P	2013 / 14	MC	207	271	21	1	Western Suburbs	David Phillips North
139	Garton, Sean J	2009 / 10	MC	148	ua	18	1	Penrith	Rance Oval
136	Harris, Peter A	2004 / 05	MC	151	ua	21	0	South Sydney	David Phillips North

OTHER COMPETITIONS - BOWLING AGGREGATE

Wkts	Name	Season	Comp	Mts	Overs	Mdns	Runs	Avge	S/R	Econ	B/B	5wi
50	Taylor, Damien	1998 / 99	MP5	10	189	36	587	11.74	22.68	3.11	5 - 24	4
43	Payne,Todd	1999 / 00	MP2	10	199	ua	568	13.21	27.77	2.85	7 - 72	5
39	Phillips,Michael	1990 / 91	MP3	ua	171	34	646	16.56	26.31	3.78	ua	ua
37	Bell,David J	1986 / 87	MSD	16	249	77	529	14.30	40.38	2.12	4 - 41	0
37	Howard, Oscar G H	2015 / 16	MC	13	202.2	50	537	14.51	32.81	2.65	5 - 24	3
35	Acret, Anthony	1999 / 00	MC	11	162.2	31	464	13.26	27.83	2.86	4 - 26	0
35	Sharma, Prakhar	2017 / 18	MC	14	174.3	44	493	14.09	29.91	2.83	7 - 59	1

34	Agrawal,Kabir	2019 / 20	MC	10	88.3	17	271	7.97	15.62	3.06	6 - 46	1
34	Payne,Todd	1998 / 99	MP5	9	181	31	584	17.18	31.94	3.23	5 - 56	1
32	Manoosingh, Trevor R R	2012 / 13	MC	6	122.4	38	286	8.94	23.00	2.33	6 - 12	4
32	Payne,Todd	2000 / 01	MP2	11	165	ua	439	13.72	30.94	2.66	7 - 28	2
32	Hettiarachchi,Ravin M	2008 / 09	MC	9	109.1	8	441	13.78	20.47	4.04	5 - 20	1
31	Charlwood, Alexander G	2011 / 12	TCC	19	117	15	422	13.61	22.65	3.61	4 - 15	0

OTHER COMPETITIONS - BOWLING AVERAGE

Avge	Name	Season	Comp	Mts	Overs	Mdns	Wkts	Runs	S/R	Econ	B/B	5wi
4.94	Culhane, Daniel J	2006 / 07	MC	7	42.2	12	17	84	14.94	1.98	8 - 14	1
5.61	Agrawal,Kabir	2020 / 21	MC	6	53.2	21	18	101	17.78	1.89	7 - 15	1
7.48	Sebesfi, Nicholas	1982 / 83	CS	8	70	9	23	172	18.26	2.46	7 - 26	2
7.65	Balaguruswamy, Nishanth	2019 / 20	MC	8	78.5	20	23	176	20.57	2.23	5 – 18	1
7.97	Agrawal,Kabir	2019 / 20	MC	10	88.3	17	34	271	15.62	3.06	6 - 46	1
8.45	Dasanayake,Don D M	2020 / 21	MC	12	71.2	15	22	186	19.45	2.61	4 -1	0
8.72	Gosling,Maxwell	1980 / 81	CS	6	42	ua	18	157	14.00	3.74	ua	ua
8.74	Sample,Mark	1981 / 82	CS	9	73	22	19	166	23.05	2.27	5 - 23	1
8.94	Manoosingh, Trevor R R	2012 / 13	MC	6	122.4	38	32	286	23.00	2.33	6 - 12	4
9.50	Ahmad Hammad	2019 / 20	MC	6	79.3	20	20	190	23 85	2 39	3 - 10	0

OTHER COMPETITIONS - BEST BOWLING

Figures	Name	Season	Comp	Overs	Opponent	Venue
8 / 14	Culhane,Daniel J	2006 / 07	MC	8.2	Sydney University	David Phillips South
8 / 36	Zehner,Eric J W	1996 / 97	MP3	ua	ua	ua
7 / 15	Agrawal,Kabir	2020 / 21	MC	18	Randwick-Petersham	Snape Park
7 / 23	Schofield, Kenneth J	1974 / 75	CS	ua	Old Knox Grammarians	ua
7 / 26	Sebesfi, Nicholas	1982 / 83	CS	ua	Parramatta	ua
7 / 28	Payne,Todd	2000 / 01	MP2	ua	ua	ua
7 / 46	Holden,Thomas	1995 / 96	MP3	23	ua	ua
7 / 59	Sharma,Prakhar	2017 / 18	MC	19.1	Sydney University	David Phillips North
7 / 72	Payne,Todd	1999 / 00	MP5	ua	ua	ua .
6 / 12	Manoosingh, Trevor R R	2012 / 13	MC	7.2	Randwick-Petersham	Snape Park
6 / 14	Agrawal,Mukul	2000 / 01	MC	ua	ua	ua

OTHER COMPETITIONS - BOWLING - 10 WICKETS IN A MATCH

1996/97	M1	5/17 & 5/34	VS.	Woolpack W	olves	M.Z.Mag	
OTHER COMPET	TITIONS	- BOWLING - HAT TRICKS					
1986/87	SD	?		VS.	Canterbury	P.Warrington	
1987/88	M1	5/49		VS.	Baulkham Hills	C.Michie	
1995/96	M1	5/36		VS.	Woolpack Wolves	A.Cavill	
1999/00	MC	5/32 & 3/47		VS.	Roseville	M.S.Lucas	
1999/00	MC	?		VS.	?	M.Anderson	
2015/16	MC	5/24 (Double Hat Trick)		VS.	Sydney	O.G.H.Howard	
2020/21	MC	4/14		VS.	North West Sydney	A.Rajesh	

OTHER COMPETITIONS - FIELDING & WICKET KEEPING

Catches	Name	Season	Comp	Mts	W/K	Name	Season	Comp	Mts	W/K	St.
(Fielder)					Dis.					Catches	
10	Wunsch, Anthony	1990 / 91	MP3	ua	37	Hughes,David	1986 / 87	MSD	13	29	8
10	Maguire,Peter H	2012 / 13	TCC	8	31	Ward,Robert	1998 / 99	MP5	15	28	3
9	Wickremasena, Ruchera	1990 / 91	MP3	ua	23	Stanton, Murray J	2015 / 16	MC	14	16	7
9	Maguire,Peter H	2001 / 02	MC	12	21	Ward,Robert	2000 / 01	MP2	9	19	2
9	Howard, Oscar G H	2017 / 18	MC	15	19	de Silva, Chaanuk A	2013 / 14	TCC	12	12	7
8	Phillips, Michael	1991 / 92	MP2	ua	18	Ward,Robert	1999 / 00	MP5	12	17	1
8	Anderson, Timothy	1998 / 99	MP5	13	18	de Silva, Chaanuk A	2012 / 13	TCC	18	17	1
8	Smart, Timothy	1998 / 99	MP5	7	17	Hood, Phillip J	2017 / 18	MC	12	16	1
8	Taylor, Damien	1998 / 99	MP5	10	15	Tate, Benjamin D	2004 / 05	MC	12	13	2
8	Serov,Paul	2003 / 04	MC	12	15	Whitton, Thomas B	2008 / 09	MC	10	7	8
8	Weerakkody, Nivan	2005 / 06	MC	10	14	Stanton, Murray J	2012 / 13	MC	8	13	1
8	Hoque,Saief	2015 / 16	MC	11	13	Barford, John P	1985 / 86	MSD	ua	11	2
8	Agrawal,Kabir	2017 / 18	MC	16	13	Smith,Liam	2001 / 02	MC	11	11	2
8	Tan,Jonothan J H	2017 / 18	MC	16		•					
8	Goonaratne, Menuja	2020 / 21	MC	8							

OTHER COMPETITIONS - HIGHEST TEAM SCORE

Total		Season	Comp	Overs	Opponent	Venue
4 / 427		2020 / 21	MC	50	Georges River	David Phillips North
375		2005 / 06	MC	148	UTS Balmain	David Phillips North
366		2010 / 11	MC	76.5	Penrith	David Phillips South
4 / 360	dec	2013 / 14	MC	65.3	Western Suburbs	David Phillips North
9 / 356	dec	2004 / 05	MC	82	South Sydney	David Phillips North
8 / 355	dec	2012 / 13	MC	80	Randwick-Petersham	David Phillips South
9 / 335	dec	2011 / 12	MC	80	Blacktown	Whalan 2
333		2009 / 10	MC	75.3	Georges River	Bland Oval
327		2002 / 03	MC	74.3	Maccabi	Kensington Oval
5 / 324		2017 / 18	MC	45	Randwick-Petersham	David Phillips South

PARTNERSHIP RECORDS

Vkt	Season	Opponent	Venue	Bat 1	Score	Bat 2	Score	P/Shi
1st	2005/06	UTS-Balmain	Village Green	A.D.Jeffrey	146	M.W.O'Connor	112	259
	2016/17	Hawkesbury	Alan Davidson Oval	C.A.Wakim	106	J.A.Henry	115	210
	2009/10	Parramatta	Old Kings Oval	M.W.Creed	65	B.S.Dean	102	178
	1995/96	Fairfield-Liverpool	Rosedale Oval	M.J.Phelps	81	A.W.Johnson	154*	174
	2007/08	Eastern Suburbs	Village Green	M.Gowland	112	T.S.Richardson	84	171
	1988/89	North Sydney	Village Green	J.M.Baker	88	A.C.Shaw	103	170
	1997/98	Northern Districts	Asquith Park	J.S.Dixon	50	M.J.Slater	152	163
nd	2020/21	Western Suburbs	David Phillips South	M.R.Gilkes	200	S.U.Hassan	111	288
	1991/92	Randwick	Coogee Oval	M.J.Slater	184	G.R.Livingstone	126	253
	1999/00	St.George	Hurstville Oval	D.J.Carson	85	M.J.Slater	213*	251
	1997/98	Manly Warringah	Manly Oval	A.D.Pratt	121	M.J.Slater	149	246
	1992/93	Western Suburbs	Village Green	M.J.Slater	112	G.R.Livingstone	97	226
	2017/18	Parramatta	Old Kings Oval	N.J.Selman	97	J.A.Henry	153	226
	2016/17	North Sydney	North Sydney Oval	D.G.Dawson	100	J.A.Henry	95	188
	2017/18	Campbelltown-Camden	Alan Davidson Oval	D.G.Dawson	100	N.J.Selman	146	188
	1993/94	Mosman	Village Green	M.Boyer	85*	J.C.Young	97*	169
	2022/23	Fairfield-Liverpool	Rosedale Oval	E.C.Jamieson	78	J.R.K.Attenborough	123	168
	2015/16	Blacktown	Joe McAleer Oval	A.M.Ali	162	D.G.Dawson	87	166
	2001/02	Eastern Suburbs	Village Green	D.J.Carson	68	L.D.Sutton	122	165
	2011/12	Mosman	Rawson Oval	M.Gowland	77	D.G.Dawson	83	158
	1996/97	Manly Warringah	Village Green	M.W.Hayward	61	J.S.Dixon	103*	153
	1985/86	Campbelltown-Camden	IMB Park 1	J.M.Baker	88	D.P.Meagher	102	15
rd	2005/06	Sydney University	Village Green	D.T.Christian	135*	D.J.Carson	134*	273
Siu	2005/00	Manly Warringah	Village Green	C.A.Wakim	126	D.G.Dawson	169	25
	2013/10	Gordon	Village Green	D.G.Dawson	113	B.P.Wakim	152*	24
	2013/14	Sydney		C.A.Wakim	138*	D.G.Dawson	105*	226
			Drummoyne Oval		113		116*	219
	2020/21	Fairfield-Liverpool	Rosedale Oval	A.J.Isherwood		S.U.Hassan		
	1995/96	Campbelltown-Camden	Raby No 1	M.W.Hayward	75	J.C.Young	161	212
	1997/98	Campbelltown-Camden	David Phillips North	I.D.K.Salisbury	119*	M.J.Slater	106	21
	2003/04	Hawkesbury	Village Green	D.T.Christian	106	M.W.Creed	104	20
	1997/98	Western Suburbs	David Phillips North	I.D.K.Salisbury	100	B.P.J.Nott	130	19
	2002/03	Sydney University	Sydney Uni No 1	L.D.Sutton	84	M.J.Slater	193	19
	2015/16	Hawkesbury	Owen Earle Oval	D.G.Dawson	86	C.A.Wakim	108	17
	2007/08	Sydney University	Village Green	D.T.Christian	106	M.W.Creed	166	17
	1990/91	Campbelltown-Camden	Village Green	M.J.Slater	104	M.Crawley	89	16
	2008/09	Manly Warringah	Village Green	M.Gowland	77	M.W.Creed	137*	15
	1985/86	Parramatta	Village Green	G.R.Livingstone	83	J.G.Robson	80	15
	2013/14	Fairfield-Liverpool	Rosedale Oval	M.Gowland	73	D.G.Dawson	83*	15
:h	2005/06	Randwick-Petersham	Petersham Oval	A.D.Jeffrey	194	T.L.W.Cooper	92	26
	2006/07	Fairfield-Liverpool	Rosedale Oval	T.L.W.Cooper	109	J.R.F.Day	133	21
	2004/05	Northern Districts	Village Green	D.T.Christian	136	D.J.Carson	81*	192
	1984/85	Manly Warringah	Village Green	J.G.Robson	75*	S.Keers	97	16
	2002/03	Parramatta	Village Green	D.T.Christian	68	D.J.Carson	119	16
th	2003/04	Mosman	Village Green	M.R.Elliott	59	M.G.Watson	96	15
	2013/14	Sydney University	Village Green	J.R.F.Day	70	C.A.Wakim	117	15
th	1979/80	Sutherland	Sutherland Oval	P.Tout	140*	T.L.Buddin	93*	173
	2004/05	Mosman	Village Green	T.E.Lang	84	M.W.Creed	169	140
th	1995/96	Manly Warringah	Manly Oval	J.Horley	77	M.W.Hayward	89	14
	1983/84	Manly Warringah	Village Green	D.P.Meagher	91	J.S.Dixon	106*	139
h	2003/04	Western Suburbs	Village Green	M.R.Elliott	131*	E.J.W.Zehner	50*	142
u I			Pratten Park					13
	1986/87	Western Suburbs		G.R.Livingstone	119	A.D.Pratt	52	
th	2019/20	Sutherland	Glen McGrath Oval	T.Rahman	67	H.C.McLean	50*	12
	1983/84	Western Suburbs	Pratten Park	S.G.Campbell	57	N.Perger	54*	11
	2004/05	Manly Warringah	Village Green	C.Brown	90	E.J.W.Zehner	39*	111
th	2011/12	Western Suburbs	Village Green	C.P.Tremain	81*	D.G.Dawson	200*	188
	2008/09	Penrith	Village Green	T.E.Lang	102*	R.Nikolovski	21	92

Vkt	Season	Opponent	Venue	Bat 1	Score	Bat 2	Score	P/Ship
1st	2007/08	Sutherland	Village Green	D.J.Carson	79	M.Gowland	114	207
	2020/21	Parramatta	David Phillips South	S.U.Hassan	67	J.R.K.Attenborough	101	141
	2019/20	Hawkesbury	David Phillips South	J.R.K.Attenborough	30	M.R.Gilkes	166*	135
	2000/01	Campbelltown-Camden	Raby 1	D.J.Carson	56	T.S.Richardson	99	129
	2018/19	Western Suburbs	Village Green	H.C.Brook	64	M.R.Gilkes	137	121
	1975/76	Western Suburbs	Village Green	M.Ray	43	W.J.Rogers	86	108
	2022/23	Randwick-Petersham	David Phillips South	E.C.Jamieson	43	J.R.K.Attenborough	79	105
	2016/17	Penrith	Howell Oval	J.A.Henry	34	C.A.Wakim	90	104
nd	2017/18	Mosman	Allan Border Oval	N.J.Selman	98	D.G.Dawson	98*	182
	2009/10	Sydney	Village Green	M.W.Creed	75*	D.G.Dawson	73*	163*
	2004/05	UTS-Balmain	Drummoyne Oval	C.Brown	77*	M.W.O'Connor	68*	148*
	2001/02	Bankstown	Bankstown Oval	L.D.Sutton	53	T.S.Richardson	104*	131
	2000/01	Petersham-Marrickville	Village Green	D.J.Carson	95	C.J.Adams	55	124
	2000/01	Fairfield-Liverpool	Village Green	T.S.Richardson	48	C.J.Adams	98*	123
	2005/06	Hawkesbury	Village Green	M.W.Creed	37	A.D.Jeffrey	90	117
	1992/93	Campbelltown-Camden	Village Green	D.G.Coots	123	J.G.Robson	45	113
	1986/87	Petersham-Marrickville	Petersham Oval	G.Holt	61	G.R.Livingstone	127*	109
	2014/15	Blacktown	Village Green	C.A.Wakim	55	D.G.Dawson	108*	104
Brd	2008/09	St.George	Hurstville Oval	B.S.Dean	66	M.Gowland	94	163
	2011/12	Penrith	Village Green	G.W.Clarence	85*	D.G.Dawson	94*	162*
	2018/19	Gordon	Chatswood Oval	M.R.Gilkes	109	J.J.Byrnes	74	154
	1993/94	Western Suburbs	Pratten Park	M.J.Slater	84	G.Breusch	59	150

	2006/07	St.George	Hurstville Oval	M.W.Creed	62	T.L.W.Cooper	149*	138
	2018/19	Penrith	Howell Oval	H.C.Brook	85	J.J.Byrnes	53	135
	2002/03	North Sydney	Village Green	L.D.Sutton	33	M.J.Ślater	113	128
	2011/12	Northern Districts	Mark Taylor Oval	G.W.Clarence	54*	D.G.Dawson	74*	125*
	2004/05	Randwick-Petersham	Village Green	D.T.Christian	62	M.W.Creed	107	120
	2019/20	Hawkesbury	David Phillips South	W.S.Wolter	46*	M.R.Gilkes	166*	104*
4th	2008/09	Western Suburbs	Pratten Park	T.E.Lang	71	M.W.Creed	118	188
	2001/02	Western Suburbs	Village Green	D.J.Carson	61	M.G.Watson	108	125
	2017/18	Northern Districts	Alan Davidson Oval	J.A.L.Scriven	58	D.G.Dawson	126	114
	2017/18	Sutherland	Glenn McGrath Oval	J.A.L.Scriven	48	D.G.Dawson	44	101
	2006/07	St.George	Hurstville Oval	T.E.Lang	50	T.L.W.Cooper	149*	100
5th	2014/15	Hawkesbury	Village Green	N.J.Walker	43	M.Gowland	78	111
	2013/14	Campbelltown-Camden	Raby 1	D.G.Dawson	90	D.Bhandari	55	105
	2022/23	Mosman	David Phillips South	B.J.McLean	39	T.A.Byrnes	57	104
6th	2004/05	St.George	Sutherland Oval	T.E.Lang	64*	M.W.Creed	135*	150*
	2008/09	Blacktown	Village Green	S.L.Crichton	47	T.E.Lang	92*	116
	2007/08	Bankstown	Bankstown Oval	M.R.Elliott	78	D.J.Carson	43*	113
7th	2022/23	Mosman	David Phillips South	R.J.Meppem	55	K.Padmanabhan	51*	98
	2014/15	Sydney University	Sydney University 1	J.M.Turner	76	C.P.Tremain	26	86
8th	2003/04	Campbelltown-Camden	Village Green	D.J.Carson	99*	A.M.Neilan	44	79
	1985/86	Western Suburbs	Village Green	J.S.Dixon	26	P.W.Jourdain	50	63
9th	2007/08	Northern Districts	Village Green	M.C.Sykes	67	R.Nikolovski	21*	90
	2002/03	Hawkesbury	Bensons Lane 1	M.W.O'Connor	40*	D.Langford-Smith	44*	75*
10th	2000/01	Parramatta	Merrylands Oval	D.Langford-Smith	34	D.C.H.Heysen	20*	54
	2003/04	Manly Warringah	Manly Oval	A.M.Neilan	31	C.M.Thomas	14*	47

Note - Partnership information is not available from the following seasons: 1994/95 ,1995/96 ,1997/98 & 1998/99

FIRST GRADE - TWENTY20 (1T20

Wkt	Season	Opponent	Venue	Bat 1	Score	Bat 2	Score	P/Ship
1st	2017/18	Illawarra	Alan Davidson Oval	J.J.Byrnes	87*	N.J.Selman	68*	161*
	2012/13	Sydney	Goddard Park	M.Gowland	72	C.A.Wakim	60	132
	2020/21	St. George	Hurstville Oval	J.R.K.Attenborough	49	T.J.Scoble	61*	104
2nd	2021/22	Randwick-Petersham	Coogee Oval	J.R.K.Attenborough	60	T.J.Scoble	82*	131
	2020/21	Eastern Suburbs	David Phillips South	T.J.Scoble	66	J.R.K.Attenborough	113	117
	2020/21	Gordon	Chatswood	A.J.Isherwood	62	J.R.K.Attenborough	57	115
	2014/15	Newcastle	Village Green	C.A.Wakim	91	D.G.Dawson	49	104
3rd	2010/11	Blacktown	Joe McAleer Oval	J.A.Henry	44	D.G.Dawson	48*	85
	2021/22	Sydney	David Phillips South	J.R.K.Attenborough	39	E.C.Jamieson	67	79
4th	2014/15	Sutherland	Glenn McGrath Oval	B.P.Wakim	50*	D.G.Dawson	88*	110*
	2017/18	Mosman	Allan Border Oval	D.G.Dawson	68	J.A.L.Scriven	76*	108
5th	2015/16	Illawarra	North Dalton Park	N.J.Walker	46	R.du Plessis	29*	68
	2018/19	Manly-Warringah	Village Green	D.G.Dawson	60	T.Islam	39	59
6th	2016/17	Manly Warringah	Manly Oval	M.A.Atallah	67	T.G.Atallah	8	80
	2019/20	St. George	Hurstville Oval	V.A.Hreszczuk	15	S.K.Thanabalasingam	53	63
7th	2013/14	Randwick-Petersham	Coogee Oval	T.A.Jagot	20	N.J.Walker	48*	47
	2021/22	Mosman	Allan Border Oval	B.J.McLean	52	K.Padmanabhan	20	44
8th	2012/13	Campbelltown-Camden	North Sydney Oval	C.P.Tremain	56*	T.S.Rogers	39*	90*
	2018/19	Sydney	Drummoyne Oval	S.K.Thanabalasingam	43	H.C.McLean	20	51
9th	2008/09	Sutherland	Grahame Thomas Oval	R.T.Lyons	21	T.E.Lang	79*	46
	2010/11	Mosman	Village Green	W.Lindsay	13	N.J.Walker	23*	34
10th	2008/09	Sutherland	Grahame Thomas Oval	J.Webb	9	T.E.Lang	79*	28
	2011/12	Eastern Suburbs	Waverley Oval	L.A.Talay	6*	J.L.McNeil	30*	19*

	2016/17 1999/00	Hawkesbury	Owen Earle Oval					
1	1999/00		Owell Laile Oval	D.Bhandari	101	J.J.Byrnes	171	254
		Western Suburbs	David Phillips North	D.Bhandari	87	H.P.E.Nott	82	171
	2019/20	Hawkesbury	Owen Earle Oval	D.Bhandari	65	H.Kakkireni	76	161
2	2022/23	Randwick-Petersham	Petersham Oval	R.Aravinthan	74	A.Chauhan	93	156
	1992/93	Sutherland	Carringbah Oval	A.D.Pratt	130*	M.J.Phelps	118*	240*
1	1999/00	Balmain	Village Green	A.Lamb	104	D.Bhandari	185	234
2	2006/07	Hawkesbury	Village Green	S.W.McKay	95	M.C.Sykes	100	178
2	2022/23	Mosman	Allan Border Oval	A.Chauhan	87	J.Hardwiicke-Owen	103	178
	2006/07	Fairfield-Liverpool	Village Green	M.Gowland	66	T.S.Richardson	164	174
	1981/82	Sydney University	ua	A.H.Wijeratne	114	J.M.Baker	50	170
	2005/06	Randwick-Petersham	Village Green	T.S.Richardson	77	M.R.Elliott	105	167
	1986/87	Sydney University	ua	J.Sackett	55	J.Large	108	159
	2015/16	Gordon	Village Green	M.Gowland	80	O.R.Batchelor	65	150
	2017/18	Eastern Suburbs	David Phillips South	J.D.Fernandopulle	122	B.A.Chaplin	118*	220
	1998/99	Petersham-Marrickville	Village Green	A.W.Johnson	119	L.D.Sutton	117	219
	1989/90	Manly Warringah	Village Green	G.Eades	171	D.G.Coots	88	216
1	1992/93	Waverley	Village Green	M.W.Hayward	137*	G.Breusch	100*	166
1	1991/92	Penrith	Village Green	P.Sinclair	89	M.Boyer	129*	165
	2007/08	Western Suburbs	Pratten Park	W.Lindsay	91	J.Webb	145	165
	2022/23	Parramatta	Old Kings Oval	J.Hardwicke-Owen	69	W.S.Wolter	103	160
	1990/91	Petersham-Marrickville	Village Green	M.Boyer	81	A.C.Shaw	73	151
	1999/00	Campbelltown-Camden	Raby 1	D.G.Coots	72	D.Bhandari	87	150
	2012/13	Penrith	Village Green	T.A.Jagot	72	B.P.Wakim	160	226
	1990/91	Campbelltown-Camden	IMB Park 1	P.Sinclair	102	P.W.Trimble	129	202
	2015/16	Western Suburbs	Village Green	M.A.Atallah	100	B.J.McLean	114	191
	2014/13	Fairfield-Liverpool	Village Green	N.J.Walker	53	B.P.Wakim	166*	155
	2011/12	Mosman	Village Green	T.A.Jagot	61	C.A.Wakim	116	174
1	1985/86	North Sydney	North Sydney No2	M.Delgigante	61	P.L.Scolari	71	147
6th 2	2010/11	Northern Districts	Waitara Oval	H.G.Campbell	101	D.J.Carson	115*	182
	2002/03	Sydney University	Village Green	M.R.Elliott	164	M.W.Hayward	89*	161
2	2010/11	Penrith	Village Green	S.A.Gardner	71	D.J.Carson	116	154
7th 2	2002/03	Fairfield-Liverpool	Rosedale Oval	E.J.W.Zehner	93	M.W.Hayward	106*	167
1	1980/81	Gordon	Village Green	N.Perger	86	R.Campbell	69	151
8th 2	2002/03	St.George	Hurstville Oval	E.J.W.Zehner	73	M.W.Hayward	155	172
2	2006/07	Sutherland	Village Green	M.W.Hayward	93	G.W.Walker	86	158
9th 2	2006/07	North Sydney	North Sydney 2	M.Treuberg	60	R.Nikolovski	110	164

	2005/06	Western Suburbs	Pratten Park	A.D.Zell	92	C.M.Thomas	31*	93
10th	1999/00	St.George	Village Green	E.J.W.Zehner	72	T.F.Buckett	54*	124
	1985/86	Waverlev	ua	Patrick Crammond	73*	J.Sackett	48*	89*

Note - Partnership information is not available from the following seasons: 1993/94 , 1994/95

200	GR	 _

Wkt	Season	Opponent	Venue	Bat 1	Score	Bat 2	Score	P/Ship
1st	2004/05	Fairfield-Liverpool	David Phillips South	D.C.Jebb	128	S.D.Robson	85	174
2nd	1990/91	Parramatta	David Phillips	M.Boyer	120	N.M.Prattent	107*	204
3rd	2003/04	North Sydney	North Sydney No 2	M.W.Creed	110	I.C.Foster	197	250
4th	2001/02	Eastern Suburbs	David Phillips North	A.D.Pratt	108	A.W.Johnson	131*	212
5th	2005/06	Gordon	Beauchamp Park	A.J.O'Sullivan	84	M.S.Owers	70	141
6th	1983/84	Gordon	ua	P.Day	106	J.Sackett	88	179
7th	2002/03	Campbelltown-Camden	Raby No 2	R.A.Dooley	68	D.J.Stephen	69	128
8th	1993/94	Gordon	David Phillips South	M.Morson	72*	D.Quinlin	20*	100*
9th	1982/83	Sydney	ua	S.Price	42	A.Dillon	36	79
10th	1978/79	Sydney	ua	R.Campbell	99	T.G.Thompson	35*	88

FOURTH GRADE

Wkt	Season	Opponent	Venue	Bat 1	Score	Bat 2	Score	P/Ship
1st	1980/81	Balmain	ua	George MacDonald	95	G.M.Garland	51	165
2nd	2022/23	Sydney	Birchgrove Oval	T.E.Connolly	175	T.R.Viswasam	127*	284
3rd	1990/91	Sydney University	David Phillips South	J.B.Martel	196	D.C.Jebb	102*	196
4th	1990/91	Balmain	David Phillips South	J.Horley	131*	N.M.Prattent	70*	205*
5th	2006/07	Mosman	Allan Border Oval	S.J.Towers	101	H.A.Backmann	151*	195
6th	2011/12	Western Suburbs	Blick Oval	M.A.Hansen	108	J.R.Shankar	105*	185
7th	1982/83	Gordon	ua	J.E.Ingleson	92	M.Woodley	61	142
8th	2003/04	Randwick-Petersham	David Phillips North	P.B.Mitchell	47	D.W.Ross	58	113
9th	1989/90	North Sydney	David Phillips South	J.B.Martel	212*	G.G.Robinson	26*	100*
10th	1991/92	Mosman	Mosman Oval	S.A.Norbury	126	W.R.Saunders	15*	82

FIFTH GRADE

Wkt	Season	Opponent	Venue	Bat 1	Score	Bat 2	Score	P/Ship
1st	1991/92	Manly-Warringah	David Phillips North	C.W.Jones	81	R.McLachlan	95	188
	1994/95	Mosman	David Phillips South	S.B.H.Gerber	100	P.B.Searle	92	173
	2004/05	Eastern Suburbs	Snape Park	A.I.Stuart	81	M.Kulkarni	88	169
	1981/82	Sydney University (B)	ua	A.J.Taylor	79	D.Dixon	79	158*
2nd	2001/02	Eastern Suburbs	David Phillips South	S.Dejong	119	T.J.Thompson	98	214
	2001/02	Sutherland	David Phillips South	S.Dejong	88	D.E.Bell	79	173
	1985/86	Mosman	ua	J.O.Carmichael	100*	A.Steward	76*	171*
	2005/06	Campbelltown-Camden	Village Green	S.B.H.Gerber	107	C.J.Morris	91	170
	1994/95	Parramatta	David Phillips South	S.B.H.Gerber	78*	M.C.Leahy	88	169
3rd	1996/97	North Sydney	David Phillips South	C.C.Vonwiller	101*	D.S.Bowcock	222	289
	2003/04	UTS-Balmain	David Phillips South	A.B.Azhar	200	S.D.Robson	53*	220
	1981/82	Randwick	ua	J.Martin	100*	E.Robb	100	165
	1982/83	University of NSW (B)	ua	M.Delgigante	84	J.Martin	72	157
	2018/19	Campbelltown-Camden	Raby 3	D.H.Siu	86	R.A.Burinaga	90*	154
4th	1992/93	Bankstown	David Phillips North	R.Wickremasena	78	B.L.Christie	103*	173
	2001/02	Parramatta	Coleman Oval	M.W.Pigg	123	D.E.Bell	68	151
5th	1992/93	Hawkesbury	David Phillips North	D.J.Sue	69	J.B.Martel	173	213
	2003/04	Eastern Suburbs	David Phillips South	T.A.L.Hood	121*	S.D.Robson	52*	178*
	2005/06	Sydney University	David Phillips South	H.A.Bachmann	145	J.G.Robson	84	161
	2004/05	Fairfield-Liverpool	David Phillips North	H.A.Bachmann	110	J.G.Robson	74*	159
	1997/98	Gordon	ua	G.J.Harris	95	J.Stamm	58	153
6th	2002/03	Parramatta	David Phillips South	P.W.Carson	144	J.G.Robson	111	255
	1984/85	Sydney University	ua	M.Back	77	V.Popovich	67	150
7 th	2018/19	Manly-Warringah	David Phillips North	J.P.Roach	103	A.Finkelstein	88*	155
	2008/09	Northern Districts	Somerville Park	A.C.Jones	104*	S.D.Pearce	76*	148*
8th	2007/08	Sydney University	David Phillips South	N.G.H.Raffan	148	V.Jauregui	27*	133
	1996/97	Eastern Suburbs	ua	G.A.Clark	54*	M.Mag	50*	112*
9th	1980/81	University of NSW (A)	ua	L.Darmody	106*	S.Gibbs	25*	112*
	2010/11	Sydney	ELS Hall Park	B.K.Toms	12	B.M.Romano	55	73
	2014/15	Penrith	David Phillips North	R.A.Dooley	47	T.J.Stewart	30*	73
10th	1984/85	Sutherland	ua	D.J.Bell	73*	Gregory Clarke	18	84
	2017/18	Sydney University	David Phillips North	S.P.Selverajoo	26	M.S.Shamas	57*	75

POIDEVIN GRAY SHI	FI	n

Wkt	Season	Opponent	Venue	Bat 1	Score	Bat 2 Score		P/Ship
1st	1993/94	Waverley	Village Green	P.Urquhart	100	M.K.Paine	.K.Paine ua	
	2012/13	Northern Districts	Mark Taylor Oval	T.D.Gallop	65	A.J.Robson	70	145
	2015/16	Northern Districts	Village Green	A.M.Ali	71	O.R.Batchelor	127	144
	2007/08	007/08 North Sydney Village Green		M.Gowland	81	R.Flannigan	52	132
	2018/19	Manly-Warringah	Manly Oval	H.C.Brook	81	V.A.Hreszczuk	35	115
	1988/89	Campbelltown-Camden	ua	P.Sinclair	55	A.C.Shaw	61	110
	2014/15	Gordon	Village Green	J.J.Byrnes	56	R.B.Lawrence Jnr	45	101
	2016/17	Bankstown	Bankstown Oval	R.S.Patel	59	A.Patel	44	101
2nd	2005/06	North Sydney	North Sydney 2	S.W.McKay	92	T.L.W.Cooper	70	106
	2016/17	Campbelltown-Camden	Raby 1	R.S.Patel	71	M.A.Atallah	47	105
3rd	2010/11	St George	Hurstville Oval	J.L.McNeil	60	A.J.Robson	130*	155
	2012/13	Penrith	Village Green	T.S.Rogers	29*	A.J.Robson	98*	121*
	2007/08	Randwick-Petersham	Petersham Oval	T.L.W.Cooper	62	J.Webb	50	117
	2008/09	Mosman	Rawson Oval	B.S.Dean	49	R.J.Medley	69*	106
4th	2019/20	Manly Warringah	David Phillips South	J.R.K.Attenborough	123	T.A.Byrnes	51	134
	2019/20	Sydney	Drummoyne Oval	V.K.Saini	56	B.B.A.Geddes	102*	123
5th	2007/08	Sutherland	Village Green	T.L.W.Cooper	100*	H.M.J.Le Lievre	49*	119*
	2007/08	Sydney	Drummoyne Oval	T.L.W.Cooper	89	S.L.S.Crichton	22	85
6th	2004/05	Western Suburbs	David Phillips Nth	G.J.Pereira	52	S.W.McKay	36*	91
	2013/14	Sutherland	Glenn McGrath Oval	J.A.Venianakis	45	T.A.Jagot	103	80
7th	2004/05	Northern Districts	Waitara Oval	R.Nikolovski	44	S.D.Robson	79*	104
	2011/12	Sutherland	Village Green	T.D.Gallop	66	T.G.Atallah	43	97
8th	2019/20	St.George	David Phillips South	J.R.K.Attenborough	160*	J.L.Greenberg	68*	201*
	2012/13	Sydney University	Village Green	H.G.Nichols	57	S.W.R.Murn	62*	118
9th	2020/21	Manly Warringah	Manly Oval	A.Finkelstein	20*	J.Hardwicke-Owen	29	52
	2009/10	Sydney University	Sydney Uni. 1	S.G.Kostoglou	14	J.R.N.Brown	28*	39
10th	2003/04	Manly Warringah	Manly Oval	A.P.Langdon	16*	M.D.M.Smith	19	38
	2020/21	Mosman	David Phillips South	J.Hardwicke-Owen	47	A.Biradar	9*	38
	2015/16	Penrith	Howell Oval	D.O.D.White	15	H.C.McLean	20*	35

A.W.GREEN SHIELD

Wkt	Season	Opponent	Venue	Bat 1	Score	Bat 2	Score	P/Ship
1st	2020/21	Gordon	Killara Oval	B.A.Creer	68	J.A.Gillard	67	148
	2007/08	Randwick-Petersham	Village Green	M.J.Edwards	67	A.J.Robson	104*	141
	2008/09	Eastern Suburbs	Waverly Oval	D.Ferrara	55	J.Deacon	67	130
	2011/12	St.George	Village Green	J.Habib	74	O.B.Duffy	64	128
	2019/20	Blacktown	David Phillips South	W.P.Cameron	46	J.A.Gillard	116	113
	2011/12	Gordon	Killara Oval	O.B.Duffy	52	R.B.Lawrence Jnr	53	109
2nd	2009/10	North Sydney	Village Green	S.W.R.Murn	87	M.J.G.Sevior	101*	152
	2004/05	Bankstown	Jensen Park	H.A.Bachmann	71	S.D.Robson	103*	127
	2006/07	Sydney University	David Phillips North	A.Kemmery	88	A.J.Robson	45	116
	2016/17	Blacktown	David Phillips South	N.D.Tanner	46	J.R.K.Attenborough	66	100
3 rd	2017/18	Mosman	David Phillips North	J.L.Greenberg	50*	J.R.K.Attenborough	116*	151*
	2012/13	Sydney	Village Green	R.B.Lawrence Jnr	64	J.G.Lyras	71	132
	2002/03	Mosman	Village Green	S.D.Robson	33	C.Lawry	82	113
4 th	2019/20	Hawkesbury	David Phillips South	S.Ottavio	58	N.L.Everitt	105	132
	2011/12	Sutherland	Village Green	J.A.Jagot	82*	Z.J.Churchill	46*	127*
	1998/99	Petersham-Marrickville	Village Green	M.Wilding	39	D.T.Christian	163*	101
5th	2003/04	Campbelltown-Camden	Raby 1	R.Jayanetti	84	A.Winder	56	123
	1998/99	Randwick	David Phillips South	A.Allan	40	D.T.Christian	83*	87
6th	2004/05	UTS-Balmain	David Phillips South	T.van der Gugten	60	S.L.S.Crichton	76	127
	2006/07	Fairfield-Liverpool	Rosedale Oval	K.J.C.Emery	77	M.G.Phelps	47	127
	1998/99	Petersham-Marrickville	Village Green	D.T.Christian	163*	B.Wolrige	26*	91*
7th	2008/09	Hawkesbury	Village Green	S.Gray	124*	T.A.Jagot	18*	86*
	2002/03	Hawkesbury	Village Green	M.Brooks	35	P.Aley	37	71
8th	2006/07	Northern Districts	Village Green	T.G.Atallah	36	E.L.Parsons	18	56
	2009/10	Sydney University	St.Pauls College	T.C.Wakim	30	J.A.Erickson	22	50
9th	2011/12	Gordon	Village Green	D.O.D.White	19	J.A.Erickson	119*	59
	2009/10	Campbelltown-Camden	Village Green	G.T.Ho	50*	M.R.Hopper	15*	57*
10 th	2018/19	Randwick-Petersham	Petersham Oval	T.M.Wright	24*	E.H.G.Walker	22*	44*
	2002/03	Sutherland	Caringbah Oval	P.Windred	23	B.Bently	15*	39

Note - Partnership information is not available from the following seasons: 1999/00

Wkt	Season		Opponent	Suburban, Shires D Grac Venue	Bat 1	Score	Bat 2	Score	P/Ship
1st	2012/13	MC	Blacktown	David Phillips South	S.Kumar	59	T.G.Perera	84*	149
•	2013/14	TCC	Warringah	Frank Gray Oval	L.G.Peters	66	J.P.Gavan	112	146
	2019/20	MC		Marrickville Oval	D.H.Siu	53	D.J.Barber	93	145
	2019/20	MC	Georges River	Alexandria Park	D.M.Karandeniya	43*	D.H.Siu	44*	111*
	2006/07	MC	Hawkesbury	David Phillips South	A.C.Jones	5 9	V.Jauregui	55	110
	2015/16	MC	Georges River	Lance Hutchinson Oval	T.J.Stewart	22	J.M.Mellick	83	110
	1988/89	MP1	Sydney University	ua	A.J.Taylor	24	C.McIntosh	67	104
	2008/09	MC			,	37	N.Saleh	66	104
	2005/09	MC	Sydney University	St.Pauls College Castlewood	R.A.Dooley	54	A.C.Jones	100	104
			Holroyd-Hills		M.R.Kaye				
Ond	2011/12	TCC	North West Sydney	David Phillips South	B.P.Karmakar	27	G.T.Ho	96*	100
2 nd	2020/21	MC	Georges River	David Phillips North	B.Coates-Grayson	95	D.M.Karandeniya	195	244
	1994/95	MP3	Mascot	ua	A.C.Jones	72	C.Neal	100	171
	2020/21	MC	Gordon	Beauchamp Park	B.Coates-Grayson	54*	D.H.Siu	78*	130*
	2007/08	MC	Blacktown	Whalan 2	S.A.Butler	48	J.C.Mark	95	125
	2011/12	MC	Sydney	David Phillips South	S.A.D.Nguyen	47	L.T.Marsden	80	117
	2013/14	TCC	Mt.Pritchard-Sthn Dist.	David Phillips South	C.A.de Silva	104	T.G.Perera	44	115
	2015/16	MC	Gordon	David Phillips South	V.Karunasinghe	26	R.B.Lawrence Jnr	99	115
	2019/20	MC	Eastern Suburbs	Trumper Park	D.S.Bowcock	76	S.A.A.Huq	37	114
	2019/20	MC	Mosman	Alexandria Park	W.P.Cameron	38*	D.H.Siu	68*	111*
	2019/20	MC	Randwick-Petersham	Snape Park	T.Fleming	79	V.S.Kathikeyan	43*	109
	2005/06	MC	Randwick-Petersham	David Phillips North	S.K.Kalagara	116	N.Weerakkody	87*	106
	2015/16	MC	Hawkesbury	Owen Earle Oval	S.A.D.Nguyen	51	M.P.Rea	95	102
	2015/16	MC	Randwick-Petersham	David Phillips North	T.J.Stewart	30	S.A.D.Nguyen	79*	101
	2014/15	MC	North Sydney	David Phillips North	G.Araujo	32	M.Ali	93	100
3 rd	2013/14	MC	Western Suburbs	David Phillips North	J.P.Gavan	144	P.H.Maguire	146	223
	2018/19	MC	North West Sydney	David Phillips South	P.Dhanoa	102	R.Selvaratnam	87*	171
	2008/09	MC	Sydney	Jubilee Oval	R.M.Hettiarachchi	56	A.S.K.Sukumar	62	143
	2017/18	MC	Eastern Suburbs	David Phillips South	H.Kakkireni	76	D.H.Siu	103	143
	2015/16	MC	Gordon	David Phillips North	K.Muraleedaran	58	W.P.Maisey	89	118
	2017/18	MC	Mosman	Balmoral Oval	P.Dhanoa	42	N.R.A.Senaratna	89*	109
	2014/15	MC	Fairfield-Liverpool	David Phillips North	J.Mohan	30	S.A.D.Nguyen	80	107
	2020/21	MC	Warringah	David Phillips North	W.A.Thorp	35*	M.Goonaratne	66*	105*
	2012/13	TCC	South Sydney	Alan Davidson Oval	P.H.Maguire	48*	G.Araujo	53*	101*
4 th	1990/91	MP3	Randwick	ua	M.D.Mullen	231*	S.Schirmer	88	269
•	2002/03	MC	Burwood Briars	Ron Routley Oval	C.Anderson	85*	G.Spenceley	90*	173*
	2016/17	MC	Mosman	Balmoral Oval	J.Ng	53	J.R.K.Attenborough	118*	142
	2011/12	TCC	Lane Cove	Village Green	N.J.Williams	48*	S.A.D.Nguyen	111*	120*
	2006/07	MC	Randwick-Petersham	David Phillips South	R.A.Dooley	53	A.C.Jones	64	119
	1994/95	MP3	Waverley	ua	C.Neal	86	R.Wickremasena	36	113
	2001/02	MC	Fairfield-Liverpool	David Phillips South	P.Serov	34	D.J.Dunne	99	113
	2009/10	MC	Penrith	David Phillips South	S.Kumar	72	A.J.Ford	58	111
	2009/10	MC		Alexandria Park	M.I.Ahmed	71	S.Herzberg	65	103
	-		Mosman						
5 th	2003/04	MC MP3	South Sydney	Alan Davidson Oval	D.S.Schroder	67	M.S.Weise M.Simms	83	102 134
5	1990/91		Randwick Potersham	Ua David Phillips South	R.Wickremasena	u/a		u/a	_
	2004/05	MC	Randwick-Petersham	David Phillips South	J.J.H.Tan	70	B.D.Tate	80	126
	2017/18	MC	Penrith	Rance Oval	J.Ng M.Kulkorni	69	A.Sivarajah	63	110
	2005/06	MC	Penrith	Rance Oval	M.Kulkarni	61	J.J.H.Tan	65	101
6 th	2018/19	MC	Georges River	Bland Oval	J.J.H.Tan	91	D.L.Sidney	85	168
	2017/18	MC	Mosman	Balmoral Oval	A.Sivarajah	100*	N.R.A.Senaratna	89*	138*
	2017/18	MC	Randwick-Petersham	David Phillips South	A.Finkelstein	77*	J.Hardwicke-Owen	101*	132*
	2011/12	MC	Sydney University	David Phillips South	R.B.Lawrence Jnr	41	J.Habib	100	126
	2009/10	MC	Georges River	Bland Oval	L.J.Williams	53	A.J.Ford	79	123
	2004/05	MC	South Sydney	David Phillips North	P.A.Harris	136	M.S.Appleton	73	110
	2013/14	TCC	Mt.Pritchard-Sthn Dist.		R.W.Makin	31*	S.A.D.Nguyen	78*	105*
	2015/16	MC	Hawkesbury	Bensons Lane 2	C.S.Samarasinghe	54	R.W.Makin	68	100
7 th	1986/87	MSD	Canterbury	ua	S.Bell	69	J.Ross	55*	102
	2022/23	MC	Warringah	Alexandria Park	J.A.Vallabhoju	63	A.J.F.Stanish	35	102
8 th	1995/96	MP1	Woolpack Wolves	ua	C.C.Vonwiller	92*	A.Wunsch	43	123
	2016/17	MC	Randwick-Petersham	David Phillips North	T.J.Stewart	18	T.A.Greig	97	118
9 th	2008/09	MC	North Sydney	Tunks Park	E.L.Parsons	63	L.J.Williams	55*	111
-	2020/21	MC	Mosman (GF)	David Phillips South	O.E.Sissian-Turnbull	65	W.A.Thorp	77	107
10 th	2019/20	MC	Blacktown	Whalan No 2	A.Duggal	124	P.R.Parmar	53*	117
	2010/11	MC	Penrith	David Phillips South	M.Choudhury		P.Bhatia	20*	108

Note - Partnership Information is not available from the following seasons: 1973/74 - 1984/85 (CS), 1987/88, 1989/90, 1991/92, 1992/93, 1993/94, 1994/95, 1995/96, 1996/97, 1997/98 (MP), 1998/99, 1999/00, 2000/01 (MC)

The Way

Forward

It is our mission to be the most successful cricket club in NSW.

This will be achieved by promoting cricket in the community, encouraging team spirit and ensuring individuals reach their maximum potential.

Our club has a proud history of developing talent both on and off the cricket field.

www.unswcricket.com.au

www.facebook.com/UNSWCC/